### Acknowledgments

The International Association of Chiefs of Police (IACP) and the National Highway Traffic Safety Administration (NHTSA) would like to thank the following individuals for their contributions in updating and revising the DRE curricula.

Chuck Hayes, IACP
Ernie Floegel, IACP
Frank Kowaleski, Virginia Highway Safety Office
Wil Price, NHTSA
Jim Maisano, Norman, OK Police Department
Dan Mulleneaux, Phoenix, AZ Police Department
Doug Paquette, New York State Police
Don Decker, Marblehead, MA Police Department
Robert Martin, York Ontario, Canada Regional Police

# DRUG EVALUATION AND CLASSIFICATION TRAINING "THE DRUG RECOGNITION EXPERT SCHOOL"

ADMINISTRATOR'S GUIDE

**JANUARY 2010 EDITION** 

# TABLE OF CONTENTS

| A. | Purpose of this Document                            | 4  |  |  |  |  |
|----|---|----|--|--|--|--|
| В. | Overview of the Course                              | 6  |  |  |  |  |
| υ. | 1. For whom is the training intended?               |    |  |  |  |  |
|    | 2. What are the purposes of the course?             |    |  |  |  |  |
|    | 3. What will the students get out of this course?   |    |  |  |  |  |
|    | 4. What subject matter does the course cover?       |    |  |  |  |  |
|    | 5. What activities take place during the training?  |    |  |  |  |  |
|    | 6. How long does the training take?                 |    |  |  |  |  |
|    | The DRE School - Schedule                           |    |  |  |  |  |
|    | Alternate Schedule #1                               |    |  |  |  |  |
|    | Alternate Schedule #2                               |    |  |  |  |  |
|    | Alternate Schedule #3                               |    |  |  |  |  |
| C. | Overview of the Curriculum Package                  | 27 |  |  |  |  |
|    | 1. Instructor's Lesson Plans Manual                 |    |  |  |  |  |
|    | 2. Audio-Visual Aids                                | 28 |  |  |  |  |
|    | 3. Student's Manual                                 | 29 |  |  |  |  |
|    | 4. Set of Drug Evaluation Exemplars                 | 29 |  |  |  |  |
| D. | General Administrative Requirements                 | 30 |  |  |  |  |
|    | 1. Facility Requirements                            |    |  |  |  |  |
|    | 2. Special Instructional Equipment and Personnel    | 31 |  |  |  |  |
|    | 3. Instructor Qualifications                        | 31 |  |  |  |  |
|    | 4. Class Size Considerations.                       | 32 |  |  |  |  |
| E. | Course Planning and Preparation Requirements        | 33 |  |  |  |  |
| F. | Examinations of Students' Knowledge and Proficiency | 33 |  |  |  |  |
| G. | Follow-Up Requirements                              | 34 |  |  |  |  |
| Н. | Guidelines for Preparing Post-Course Evaluation3    |    |  |  |  |  |
| I. | Requests for Information, Assistance or Materials   |    |  |  |  |  |

#### A. Purpose of this Document

This Administrator's Guide provides an introduction to and an overview of the seven-day classroom training course on drug evaluation and classification. This course is perhaps better known as **The DRE School**. It is the second in a series of three stages of training that, collectively, prepare persons to serve as Drug Recognition Experts (DREs).

Throughout this manual, the term "DRE" is used to designate an individual who is specially-trained to conduct examinations of drug-impaired drivers. In some participating agencies, the term stands for "Drug Recognition Expert"; in others, it means "drug recognition evaluator", and in others, "drug recognition examiner". In addition, some agencies use the term "DRT" -- Drug Recognition Technician -- and others prefer "DRS" -- Drug Recognition Specialist. All of these and similar terms are acceptable and considered synonymous. But for this training program, the standard term is DRE.

It is worth repeating that this seven-day DRE School is neither the beginning nor the end of an officer's preparation to serve as a DRE. No one can be admitted to this course unless he or she has successfully completed the two-day program titled "Preliminary Training for Drug Evaluation and Classification" (the "PRE-School"), or demonstrates that he or she has mastered the subject-matter of that PRE-School via previous training and experience. And, the fact that an officer successfully completes this seven-day program does <u>not</u> qualify him or her to serve as a DRE. He or she still must complete the Certification Phase of training, a supervised on-the-job phase in which the trainee conducts examinations of persons suspected of drug impairment.

This seven-day course, then, is only the middle phase of DRE training. But it is a very important phase. It is during this phase that the student will learn to conduct systematic and standardized examinations of persons suspected of drug impairment to determine:

- (1) Whether the subject actually is impaired; and if so,
- (2) Whether the impairment is drug- or medically-related; and if drugs,
- (3) The broad category or combination of categories of drugs that is the likely cause of the observed impairment.

This Administrator's Guide is concerned only with the second phase of training. During this phase, the student becomes familiar with the various types of drugs that people use and -- too often -- abuse. The student learns how the different drugs affect people, and especially how they affect a person's ability to operate a vehicle. The student learns how the different drugs manifest their presence in an individual. In particular, the student learns how to examine a subject's eyes and vital signs to detect evidence of various kinds of drugs. By the time the student successfully completes the training, he or she is able to conduct a complete drug influence examination, and is able to describe the evidence that the examination will disclose to help determine if

the subject suffers a medical condition or if a subject is under the influence of a particular category or combination of categories of drugs.

This Administrator's Guide is intended to facilitate planning and implementation of the Drug Evaluation and Classification Classroom Training Program. The Guide overviews the 7-day course of instruction, and the documents and other materials that make up the curriculum package for the course. It describes course administrative requirements and offers guidelines for discharging those requirements satisfactorily. It outlines the preparatory work that must be accomplished by a law enforcement agency before the course can be offered to that agency's personnel. And, it outlines the follow-up work that should be undertaken to ensure that the highest possible quality of instruction continues to be delivered, during all phases of a DRE's training.

Before addressing the details of this classroom training in Drug Evaluation and Classification Program procedures, a few words are appropriate concerning the procedures themselves. In particular, it is important to make clear what the Drug Evaluation and Classification Program procedures are <u>not</u>:

- These procedures are <u>not</u> a field test, or a pre-arrest investigative tool. It is highly unlikely that they could be conducted with adequate care in an outdoors, scene-of-investigation setting. In any event, they are not designed to provide probable cause for a subject's arrest. Rather, they are a post-arrest investigative tool, intended for application to arrestees for whom there is at least some articulable suspicion of drug use or drug impairment.
- These procedures do <u>not</u>, generally speaking, disclose what <u>specific</u> drug or drugs the subject has used. That may seem to be a startling, and upsetting statement. Nevertheless, it is true. What the procedures <u>will</u> do, however, is to disclose (with reasonable accuracy) the broad category or combination of categories that produce distinguishable "signatures" visible to a qualified DRE. Some of the categories include relatively few individual drugs. Others include many drugs. The DRE can tell, usually, if a particular category is present. But except in special circumstances, he or she cannot tell which individual member of that category is the drug in question. Thus for example, a DRE usually will not be able to distinguish a person impaired by Diazepam from a person impaired by Secobarbital. Will not be able to tell the difference between a codeine-impaired subject and someone under the influence of Demerol. Won't see a difference between someone under the influence of peyote and someone under the influence of psilocybin.
- The procedures are <u>not</u> a substitute for chemical testing. Laboratory analysis of blood samples by qualified personnel remains an important step in the acquisition of evidence in drug-related cases. The drug evaluation and classification procedures provide articulable bases for requesting a subject to supply the urine or blood sample; guide the laboratory technicians toward the general categories of drugs they can expect to find in the sample; and, disclose important evidence to supplement the laboratory analysis. But the drug recognition expert does <u>not</u> eliminate the need for the laboratory technician.

None of the foregoing remarks is intended to lessen the importance of the drug evaluation and classification procedures. A cadre of skilled DREs definitely will enhance a department's ability to recognize and convict persons under the influence of drugs. The DRE is a very important "weapon" in law enforcement's anti-drug arsenal. But the DRE is not the entire arsenal.

One final word of introduction: the primary orientation of this course is toward <u>traffic</u> law enforcement. Without doubt, persons under the influence of drugs endanger society in many ways. But it is the danger they cause as drivers of motor vehicles that is of principal interest here. This course assumes that the DRE will devote his or her skills in large part to conducting examinations of suspected impaired drivers. This is not to say that the skills that this training seeks to develop do not have many non-traffic applications. Nevertheless, it is the traffic applications that will receive most of the student's attention.

#### B. Overview of the Course

#### 1. For whom is the training intended?

This training definitely is not intended for just anyone. The candidate DRE isn't just any police officer, but an officer who already has some very special knowledge and skills, and a very definite commitment to DWI and drug enforcement. And, that officer isn't employed by just any department. Instead, he or she works for a department that has taken pains to provide the command and logistics support needed to allow the DRE to function at maximum effectiveness. And the department has concrete proof of its commitment to deterring impaired driving. Finally, that department doesn't serve just any community or state. Instead, it operates in a jurisdiction that has a legal and political framework that is consistent with effective enforcement of drug-impaired driving violations.

The following lists the prerequisites and desirable characteristics of the students for whom this training is intended; of the departments that employ those students; and, of the communities served by those departments.

#### a. <u>Student Prerequisites</u>

To be considered a qualified candidate for this training, the proposed student must be a law enforcement officer or an employee of a public criminal justice agency or an institution providing law enforcement training, and must:

- o have achieved the learning objectives of the two-day PRE-School;
- o have demonstrated proficiency in the use of the Standardized Field Sobriety Tests (i.e., Horizontal Gaze Nystagmus, walk and turn and one leg stand);
- o have good communications skills, and a demonstrated ability to testify in court;

o be willing to continue to serve as a DRE for at least two years following completion of the training.

Of course, it is highly <u>desirable</u>, although not essential, that the proposed student have prior knowledge of drug symptomatology and experience in drug enforcement.

#### b. Departmental Prerequisites

To be considered qualified to submit students for this training, the interested law enforcement agency <u>must</u>:

- o have active drug enforcement and DWI enforcement programs;
- o be pro-active in training officers in Standardized Field Sobriety Testing; also, the training must be consistent with IACP/NHTSA guidelines, and the agency must maintain records of officers' Standardized Field Sobriety Testing enforcement activities;
- o have access to adequate chemical testing resources to support the Drug Evaluation and Classification Program, and ensure effective prosecution of drug-impaired subjects;
- o have adequate facilities and equipment to support the Drug Evaluation and Classification Examinations;
- o demonstrate the firm support and commitment of the chief law enforcement officer and other appropriate officials for the drug evaluation and classification program. Evidence of this support includes but is not limited to:
  - Willingness to conduct DRE training in a manner that complies fully with IACP/NHTSA curricula and guidelines.
  - Willingness to adopt IACP/NHTSA-approved DRE evaluation forms.
  - Willingness to authorize DREs and DRE candidates to devote sufficient time to the DRE function to develop and maintain proficiency.
  - Willingness to provide the services of qualified DRE instructors to assist IACP/NHTSA in training candidate DREs from other agencies.

#### c. <u>Legal and Political Prerequisites</u>

To be considered qualified to recommend a law enforcement agency for this training, a state or community <u>must</u> have laws or court-established precedents that:

- o specifically allow for the analysis of chemical samples obtained from persons suspected of impaired driving, to determine the presence and/or concentration of drugs other than alcohol;
- o allow the arresting officer or law enforcement agency to specify the chemical test or tests (e.g., blood, breath or urine) to be given to suspected impaired drivers;
- o specifically facilitate testing for drugs other than alcohol.

In addition, it is <u>desirable</u> that the state or community have laws that:

- o make the fact of the driver's refusal to submit to the test or tests admissible in court;
- o make it an offense to be under the influence of alcohol and/or illicit drugs, whether or not the person is operating a vehicle.

Furthermore, the state's or community's prosecutors must:

- o demonstrate a willingness to introduce Standardized Field Sobriety Test evidence in alcohol/drug cases;
- o express a willingness to participate in this training to become familiar with Drug Evaluation and Classification procedures and related information.

The state's or community's judges must:

- o demonstrate a willingness to accept and consider Standardized Field Sobriety Test evidence in alcohol/drug cases;
- o express a willingness to consider Drug Evaluation and Classification evidence in alcohol/drug cases.

Finally, it is desirable that the jurisdiction's political and community leaders express support for the Drug Evaluation and Classification Program.

#### 2. What are the purposes of the course?

The ultimate goal of this course is to help prevent crashes, deaths and injuries by improving enforcement of drug-impaired driving violations. It is not exactly clear how many drug-impaired drivers are on our nation's roads, or how many crashes they cause. But even the most conservative estimates indicate that these drivers kill thousands of Americans, and injure at least tens of thousands of others each year.

#### 3. What will the students get out of this course?

The classroom training course is designed to help the students achieve three broad goals, and eight specific learning objectives.

<u>Goals</u>: The student who successfully completes this phase of DRE training will be able to...

- ... distinguish if an individual is under the influence of a drug or drugs other than alcohol, or under the combined influence of alcohol and other drugs, or suffering from some injury or illness that produces signs similar to alcohol/drug impairment;
- ... identify the broad category or categories of drugs inducing the observable signs of impairment; and,
- ... progress to the Certification Phase of the training.

Objectives: In order to pass this course, the student must be able to...

- ... describe the involvement of drugs in impaired driving incidents;
- ... name the seven categories of drugs and recognize their effects;
- ... describe and properly administer the psychophysical and physiologic evaluations used in the drug evaluation and classification procedures;
- ... document the results of the drug evaluation and classification examination;
- ... properly interpret the results of the examination;
- ... prepare a narrative drug influence report;
- ... discuss appropriate procedures for testifying in typical Drug Evaluation and Classification cases; and,
- ... maintain an up-to-date relevant Curriculum Vitae (CV).

4. What subject matter does the course cover?

The course focuses primarily on two broad topics:

- (1) The examinations, observations, measurements, etc. that constitute the Drug Evaluation and Classification procedures.
- (2) The nature, effects, signs and symptoms of each of the seven categories of drugs, and of the combination of categories.

More specifically, the course provides formal presentations on:

- o Drugs in Society and in Motor Vehicle Operation.
- o Development and Effectiveness of the Drug Evaluation and Classification Program Procedures.
- o An Overview of Physiology and Drugs.
- o An Overview of the DEC Program Procedures.
- o Eye Examinations (Horizontal Gaze Nystagmus; Vertical Gaze Nystagmus; Lack of Convergence; Estimation of Pupil Size; Pupil Reaction to Light).
- o Vital Signs Examinations (Pulse Rate; Blood Pressure; Temperature)
- o The Physician's Desk Reference, and other reference materials.
- o The Seven Categories of Drugs (Central Nervous System Depressants; Central Nervous System Stimulants; Hallucinogens; Dissociative Anesthetics; Narcotic Analgesics; Inhalants; Cannabis).
- o Drug Combinations.
- o Narrative Arrest Report in Drug Evaluation Cases.
- o Case Preparation and Testimony.
- o Curriculum Vitae (C.V.) Preparation and Maintenance.

#### 5. What activities take place during the training?

Formal presentations, or lectures, occupy approximately one-half of the course. These presentations cover the content topics outlined earlier. The presentations are supplemented by DVD segments, and by reading material contained in the Student's Manual.

Most of the remainder of the course is devoted to demonstrations and hands-on practice of the Drug Evaluation and Classification procedures. Students repeatedly practice in teams, developing and sharpening their skills in administering eye examinations, vital signs examinations, and other components of the drug recognition expert's job. Students also participate in several test interpretation practice sessions, in which they review sample drug evaluation and classification reports and identify the category or categories of drugs responsible for the "evidence" described in the reports.

The remaining major activity is testing of the students' knowledge and proficiency. A written knowledge examination is administered, at the end of the course. A formal assessment of each student's skill in administering the Drug Evaluation and Classification procedures is conducted during the next-to-last session.

#### 6. How long does the training take?

This classroom training course occupies 7 training days. A typical schedule calls for each class day to begin at 8:00 am and conclude at 5:00 pm. A one-hour lunch period and hourly breaks of 10 minutes are accommodated in that schedule.

The course is divided into thirty-two (32) sessions. Of those, two are review sessions, conducted after normal class hours on the fourth and sixth days of the School. No student can progress to the Certification Phase of training until he or she has attended all mandatory sessions. In the event that some emergency causes a student to miss all or a portion of a session, after-hours tutoring must be conducted for that student prior to his or her enrollment in Certification training.

The titles, durations and sequence of the sessions are given below.

Session I

Introduction and Overview

(1 hour, 50 minutes)

Session II

Drugs in Society and in Motor Vehicle Operation (50 minutes)

Session III

Development and Effectiveness of the

**DEC Program** 

(50 minutes)

Session IV

Overview of Drug Recognition Expert Procedures (2 hours, 30 minutes)

Session V

Eye Examinations (1 hour, 45 minutes)

Session VI

Physiology & Drugs: An Overview (2 hours)

Session VII

Examination of Vital Signs (2 hours)

Session VIII

Demonstration of the Evaluation Sequence (1 hour, 20 minutes)

Session IX

Central Nervous System Depressants (1 hour, 45 minutes)

Session X

Central Nervous System Stimulants (1 hour, 45 minutes)

Session XI

Practice: Eye Examinations (1 hour)

Session XII

Alcohol Workshop (1 hour, 45 minutes)

Session XIII

Physician's Desk Reference and Other (30 minutes)

Reference Sources

Session XIV

Hallucinogens (1 hour, 45 minutes)

Session XV

Practice: Test Interpretation (45 minutes)

Session XVI

Dissociative Anesthetics (1 hour, 40 minutes)

Session XVII

Narcotic Analgesics (3 hours)

REVIEW SESSION

(Mid-Course Review) (2 hours, 30 minutes)

Session XVIII

Practice: Test Interpretation (45 minutes)

Session XIX

Inhalants (1 hour, 35 minutes)

Session XX

Practice: Vital Signs Examinations (50 minutes)

Session XXI

Cannabis (1 hour, 35 minutes)

Session XXII

Overview of Signs and Symptoms (1 hour)

Session XXIII

C.V. Preparation and Maintenance (50 minutes)

Session XXIV

Drug Combinations (1 hour, 50 minutes)

Session XXV

Practice: Test Interpretation (45 minutes)

Session XXVI

Preparing the Narrative Report (50 minutes)

Session XXVII

Practice: Test Administration (1 hour, 45 minutes)

Session XXVIII

Case Preparation and Testimony (1 hour 30 minutes)

REVIEW SESSION

Review of the DRE School (2 hours, 30 minutes)

Session XXIX

Classifying a Suspect (Role Play) (4 hours)

Session XXX

Transition to the Certification (2 hours, 30 minutes)

Phase of Training

NOTE: All sessions of this course are absolutely essential. No short-cuts are permissible.

A model schedule for the seven-day course is given on the next page.

Alternate Schedule #1 combines the Pre-School and Seven-Day School.

Alternate Schedule #2 combines the DWI Detection and Standardized Field Sobriety Testing, Pre-School, and Seven-Day School.

If you use Alternate Schedule #1 or #2, you will need to make copies of those schedules for the students.

# THE DRE SCHOOL - SCHEDULE (page 1)

| W         | WEDNESDAY   |           | THURSDAY  |                                | FRIDAY                           |
|-----------|---|-----------|---|--------------------------------|----------------------------------|
| 0800-0850 | 0800-0850 SESSION I: 0800-0850 SESSION V: (cont) Intro & Overview |           | 0800-0850   | SESSION IX: CNS<br>Depressants |                                  |
| 0850-0900 | BREAK   | 0850-0900 | BREAK   | 0850-0900                      | BREAK                            |
| 0900-1000 | SESSION I: (cont)   | 0900-1005 | SESSION VI:<br>Physiology & Drugs<br>(Overview)       | 0900-1000                      | SESSION IX: (cont)               |
| 1000-1010 | BREAK   | 1005-1015 | BREAK   | 1000-1010                      | BREAK                            |
| 1010-1030 | Pre-Test  | 1015-1110 | SESSION VI: (cont)                                    | 1010-1100                      | SESSION X: CNS<br>Stimulants     |
| 1030-1120 | SESSION II:<br>Drugs In<br>Society                                | 1110-1120 | BREAK   | 1100-1110                      | BREAK                            |
| 1120-1130 | BREAK   | 1120-1200 | SESSION VII: Vital<br>Signs                           | 1110-1200                      | SESSION X: (cont)                |
| 1130-1230 | SESSION III:<br>Development of<br>DEC Program                     | 1200-1300 | LUNCH   | 1200-1300                      | LUNCH                            |
| 1230-1330 | LUNCH   | 1300-1400 | SESSION VII: (cont)                                   | 1300-1400                      | SESSION XI: Eye<br>Examinations  |
| 1330-1440 | SESSION IV:<br>Overview of<br>DEC Procedures                      | 1400-1410 | BREAK   | 1400-1415                      | BREAK                            |
| 1440-1450 | BREAK   | 1410-1430 | SESSION VII: (cont)                                   | 1415-1700                      | SESSION XII: Alcohol<br>Workshop |
| 1450-1550 | SESSION IV:<br>(cont)   | 1430-1515 | SESSION VIII:<br>Demo's of the<br>Evaluation Sequence |                                |                                  |
| 1550-1600 | BREAK   | 1515-1530 | BREAK   |                                |                                  |
| 1600-1630 | SESSION IV:<br>(cont)   | 1530-1605 | SESSION VIII: (cont)                                  |                                |                                  |
| 1630-1730 | SESSION V:<br>Eye<br>Examinations                                 | 1605-1635 | QUIZ NUMBER ONE                                       |                                |                                  |

# THE DRE SCHOOL - SCHEDULE (page 2)

| MONDAY   | TUESDAY  | WEDNESDAY   | THURSDAY   |
|--|--|---|--|
| 0800-0830 SESSION  |  | 0800-0930 SESSION   |  |
| XIII: PDR &  | 0800-0820 QUIZ   | XXIV: Drug  |  |
| Other References   | NUMBER TWO   | Combinations  | 0800-1000 FINAL EXAM   |
| 0830-0915 SESSION XIV:   |  | 1005-1050 SESSION   |  |
| ** ** *  | 0820-0850 SESSION  | XXV:  | 1000 1017 PDF17  |
| Hallucinogens  | XVII: (cont.)  | Practice Test Interp.   | 1000-1015 BREAK<br>1015-1200 SESSION   |
| 0915-0930 BREAK  | 0850-0900 BREAK  | 1050-1100 BREAK   | 1015-1200 SESSION<br>XXIX:<br>Classifying a Suspect-Role<br>Play                       |
| and the arrangement  | 0900-0945 SESSION  | 1100-1150 SESSION   |  |
| 0930-1030 SESSION  | XVIII:   | XXVI:   | 1000 1000   LINGH  |
| XIV: (cont.)   | Practice Test Interp.  | Narrative Report  | 1200-1300 LUNCH<br>1300-1600   |
| 1030-1045 BREAK  | 0945-1020 SESSION<br>XIX:<br>Inhalants   | 1150-1210 QUIZ<br>NUMBER FOUR   | ADMINISTRATION OF<br>THE TEST<br>VALIDATION  |
| 1045-1130 SESSION XV:  |  |   | 1600-1630 SESSION  |
| Test   | 1000 1000 PDEAK  | 1910 1910 I UNCU  | XXX: Transition  |
| Interpretation  1130-1200 SESSION  XVI: Dissociative Anesthetics | 1020-1030 BREAK  1030-1130 SESSION   | 1210-1310 LUNCH 1310-1440 SESSION XXVII: Practice Test Administration | to Certification Training  1630-1700 Course Critique; Closing Remarks and Certificates |
| Dissociative Anestnetics   | XIX: (cont.)   | Administration  | Remarks and Certificates   |
| 1200-1300 LUNCH  | 1130-1145 BREAK  | 1440-1450 BREAK   |  |
| 1300-1410 SESSION<br>XVI: (cont.)                                | 1145-1300 SESSION XX:<br>Vital Signs<br>& Exams                                  | 1450-1535 SESSION<br>XXVIII: Case<br>Preparation and Testimony        |  |
| 1410 1400 PREAK  | 1900 1400 I HNGH   | 1505 1545 DDEAD   |  |
| 1410-1420 BREAK<br>1420-1515 SESSION<br>XVII:<br>Narcotics       | 1300-1400  | 1535-1545 BREAK<br>1545-1630 SESSION<br>XXVIII:<br>(cont.)            |  |
|  |  | 1630-1700 QUIZ  |  |
| 1515-1530 BREAK  1530-1630 SESSION XVII: (cont.)                 | 1530-1540 BREAK<br>1540-1640 SESSION<br>XXII:<br>Overview of Signs &<br>Symptoms | NUMBER FIVE  1700-1800 BREAK  |  |
| 1630-1730 SESSION  |  | 1800-2000 OPTIONAL<br>REVIEW -  |  |
| XVII: (cont.)  1730-1800 BREAK                                   | 1640-1650 BREAK<br>1650-1730 SESSION<br>XXIII: C.V.<br>Preparation & Maintenance | SESSION #2  |  |
| 1800-2030 OPTIONAL<br>REVIEW -<br>SESSION#1                      | 1730-1800 QUIZ<br>NUMBER<br>THREE  |   |  |

# ALTERNATE SCHEDULE #1 COMBINED PRE-SCHOOL AND 7-DAY SCHOOL

| Time            | Session Title                                | <b>D</b> - 7-day DRE School<br><b>P</b> - Pre-School | Duration |
|-----------------|--|--|----------|
| 8:00A - 10:00A  | Introduction and Overview                    | D  | 2hrs     |
| 10:00A - 11:00A | Drugs and Society                            | D  | 1hr      |
| 11:00A - 12:00P | Development and Effectiveness                | D  | 1hr      |
| 12:00P - 1:00P  | Lunch  |  | 1hr      |
| 1:00P - 3:30P   | Overview of DRE Classification<br>Procedures | D  | 2.5hrs   |
| 3:30P - 5:00P   | Psychophysical Tests                         | P  | 1.5hrs   |
|                 | END OF DAY                                   |  |          |
|                 |  |  |          |
| 8:00A - 11:00A  | Eye Examinations                             | D  | 3hrs     |
| 11:00A - 12:00P | Vital Signs                                  | D  | 1hr      |
| 12:00P - 1:00P  | Lunch  |  | 1hr      |
| 1:00P - 2:30P   | Vital Signs (cont.)                          | D  | 1.5hrs   |
| 2:30P - 4:00P   | Overview of Signs and Symptoms               | P  | 1.5hrs   |
| 4:00P - 5:00P   | Alcohol as a Drug                            | P  | 1hr      |
| END OF DAY      |  |  |          |
|                 |  |  |          |
| 8:00A - 9:30A   | Demonstration of the Evaluation<br>Sequence  | D  | 1.5hrs   |
| 9:30A - 12:00P  | Physiology of Drugs                          | D  | 2.5hrs   |
| 12:00P - 1:00P  | Lunch  |  | 1hr      |
| 1:00P - 2:30P   | Central Nervous System<br>Depressants        | D  | 1.5hrs   |
| 2:30P - 5:00P   | Alcohol Workshop<br>All Instructors          | P  | 2.5hrs   |
|                 | END OF DAY                                   |  |          |
|                 |  |  | i        |

| Time   | Session Title                              | D - 7-day DRE School<br>P - Pre-School | Duration |
|--|--|--|----------|
| 8:00A - 9:00A                                      | Central Nervous System Depressants (cont.) | D                                      | 1hr      |
| 9:00A - 11:30A                                     | Central Nervous System<br>Stimulants       | D                                      | 2.5hrs   |
| 11:30A - 12:00P                                    | Quiz Number One                            | D                                      | .5hr     |
| 12:00P - 1:00P                                     | Lunch                                      |  | 1hr      |
| 1:00P - 2:00P                                      | Eye Examinations                           | D                                      | 1hr      |
| 2:00P - 2:30P                                      | PDR and Other Drug References              | D                                      | .5hr     |
| 2:30P - 5:00P                                      | Review and Pre-School Final<br>Examination | Р                                      | 2.5hrs   |
|  | END OF DAY                                 |  |          |
|  |  |  |          |
| 8:00A - 10:00A                                     | Hallucinogens                              | D                                      | 2hrs     |
| 10:00A - 11:00A                                    | Practice Test Interpretation               | D                                      | 1hr      |
| 11:00A - 12:00P                                    | Dissociative Anesthetics                   | D                                      | 1hr      |
| 12:00P - 1:00P                                     | Lunch                                      |  | 1hr      |
| 1:00P - 2:00P                                      | Dissociative Anesthetics (cont.)           | D                                      | 1hr      |
| 2:00P - 4:00P Mid-Course Review All Instructors    |  | D                                      | 2hrs     |
|  | END OF DAY                                 |  |          |
|  |  |  |          |
| 8:00A - 11:00A                                     | Narcotic Analgesics                        | D                                      | 3hrs     |
| 11:00A - 12:00P                                    | Practice Test Interpretation               | D                                      | 1hr      |
| 12:00P - 1:00P Lunch                               |  |  | 1hr      |
| 1:00P - 2:00P                                      | Inhalants                                  | D                                      | 1hr      |
| 2:00P - 3:00P Practice Vital Signs All Instructors |  | D                                      | 1hr      |
| 3:00P - 4:00P                                      | Quiz Number Two                            | D                                      | .5hr     |
|  | END OF DAY                                 |  |          |

| Time   | Session Title   | D - 7-day DRE School<br>P - Pre-School | Duration |
|--|---|--|----------|
| 8:00A - 11:00A   | Cannabis  | D                                      | 3hrs     |
| 11:00A - 12:00P  | Overview of Signs and Symptoms                                  | D                                      | 1hr      |
| 12:00P - 1:00P   | Lunch   |  | 1hr      |
| 1:00P - 2:00P  | Drug Combinations   | D                                      | 1hr      |
| 2:00P - 2:30P  | Quiz Number Three   | D                                      | .5hr     |
| 2:30P - 5:00P  | Alcohol Workshop<br>All Instructors                             | D                                      | 2.5hrs   |
|  | END OF DAY  |  |          |
|  |   | T                                      | 1        |
| 8:00A - 9:00A  | Drug Combinations   | D                                      | 1hr      |
| 9:00A - 10:00A   | Practice Test Interpretation                                    | D                                      | 1hr      |
| 10:00A - 11:00A  | Preparing the Narrative Report                                  | D                                      | 1hr      |
| 11:00A - 12:00P  | 11:00A - 12:00P Practice Test Administration All Instructors    |  | 1hr      |
| 12:00P - 1:00P   | Lunch   |  | 1hr      |
| 1:00P - 2:30P  | Case Preparation and Testimony                                  | D                                      | 1.5hrs   |
| 2:30P - 3:00P  | Quiz Number Four  | D                                      | .5hr     |
| 3:00P - 5:00P  | Final Course Review<br>All Instructors                          | D                                      | 2hrs     |
|  | END OF DAY  |  |          |
|  |   | T                                      |          |
| 8:00A - 11:00A   | Final Examination All Instructors                               | D                                      | 3hrs     |
| 11:00A - 12:00P Transition to Certification D Training |   | D                                      | 1hr      |
| 12:00P - 1:00P   | 1:00P Lunch   |  | 1hr      |
| 1:00P - 3:00P  | 1:00P - 3:00P Classifying a Suspect (Role Play) All Instructors |  | 2hrs     |
| 3:00P - 4:00P  | 3:00P - 4:00P Graduation  |  | 2hrs     |

## ALTERNATE SCHEDULE #2 COMBINED DWI DETECTION AND STANDARDIZED FIELD SOBRIETY, PRE-SCHOOL AND 7-DAY SCHOOL

| WEEK ONE<br>Day One  | DURATION |
|--|----------|
| Block I - Introduction and Overview (merger of DWI Detection and SFST manual session I and the DRE manual session I)   | 2hrs     |
| SFST and DRE School Pre-tests  |          |
| Block 2 - Definition of drug and overview of the drug categories (modified Pre-School session I, Introduction and Overview)  | 1hr      |
| Block 3 - Detection and Deterrence (SFST manual session II)  | 1hr      |
| Block 4 - The Legal Environment (SFST manual session III)  | 45min    |
| Block 5 - Overview of Detection, Note-taking and Testimony (SFST manual session IV)  | 45min    |
| Block 6 - Phase One: Vehicle in Motion (SFST manual session V)   | 1hr      |
| Block 7 - Phase Two: Personal Contact (SFST manual session VI)   | 1hr      |
| Block 8 - Phase Three: Pre-Arrest Screening (SFST manual session VII)  | 30min    |
| DAY TWO  |          |
| Block 9 - Concepts and Principles of the SFST (SFST manual session VIII, segments A (development and validity) and B (types of nystagmus)  | 1hr      |
| <b>Block 10</b> - <i>Eye examinations</i> (Pre-School manual session IV, segments A (purposes of the eye examinations) and B 1, 2 and 3 (procedures and clues for HGN, VGN, and Lack of Convergence) | 1hr      |
| Block 11 - Psychophysical Tests (Pre-School manual session III, segments A and B, Romberg and Walk and Turn)   | 1hr      |
| Block 12 - Psychophysical Tests (Pre-School manual session III, segments C and D, One Leg Stand and Finger to Nose)  | 1hr      |
| Block 13 - SFST Battery Demonstrations (SFST manual session IX, plus Romberg and Finger to Nose, utilizing the DRE order)  | 1hr      |
| Block 14 - SFST Dry Run Practice (SFST manual session X, plus Romberg and Finger to Nose, in the DRE order)  | 1hr      |
| Block 15 - Alcohol Correlation Study #1 (merger of SFST manual session XI and Pre-School manual session V)   | 2hrs     |

| DAY THREE   | DURATION   |
|---|------------|
| Block 16 - Alcohol as a Drug (Pre-School manual session VIII)   | 2hrs       |
| Block 17 - Overview of Signs and Symptoms (Pre-School manual session VII)   | 1hr        |
| <b>Block 18</b> - <i>Eye Examinations</i> (Pre-School manual session IV, beginning with B4 (estimation of pupil size) through 5 (reaction to light)). | 1hr        |
| Block 19 - Drugs in Society and in Motor Vehicle Operation (DRE manual session II)  | 1hr        |
| Block 20 - Development and Effectiveness (DRE manual session III)   | 2hrs       |
| Block 21 - Review Session - SFST curriculum   | 1hr        |
| DAY FOUR  |            |
| Block 22 - SFST Course Final Examination (SFST manual session X)  | 30min      |
| Block 23 - Eye Examinations - Practice Session (merger of the practice sessions in DRE manual session XI and Pre-School manual session IV)            | 30min      |
| Block 24 - Examination of Vital Signs (merger of Pre-School manual session VI and DRE manual session VII)   | 3hrs       |
| Block 25 - Overview of Drug Evaluation and Classification Procedures (merger of Pre-School manual session II and DRE manual session IV)               | 1hr        |
| Block 26 - Demonstrations of the Evaluation Sequence (DRE manual session VIII)  | 2hrs       |
| Block 27 - Review Session - Pre-School Curriculum   | 1hr        |
| DAY FIVE  |            |
| Block 28 - Pre-School Final Examination (Pre-School manual session X)   | 30min      |
| Block 29 - Physiology and Drugs: An Overview  | 4hrs       |
| Block 30 - SFST Report Writing (SFST manual session XIII and SFST practice session)   | 1hr, 30min |
| Block 31 - Alcohol Correlation Study #2 (merger of Pre-School manual session V and SFST manual session XIV; includes SFST Proficiency Test)           | 2hrs       |
| WEEK TWO<br>DAY SIX   | DURATION   |
| Quiz #1   | 30min      |
|   |            |

| Block 32 - Physician's Desk Reference, CPS and Additional Resources (DRE manual session XIII)  | 2hrs        |
|--|-------------|
| <b>Block 33</b> - <i>Methods of Administration and Elimination</i> (Note: This is not a current standard manual session, but is an LAPD curriculum addition)                   | 30min       |
| Block 34 - Central Nervous System Depressants (DRE manual session IX)  | 2hrs        |
| Block 35 - Central Nervous System Stimulants (DRE manual session X)  | 3hrs        |
| DAY SEVEN  |             |
| Quiz #2  | 30min       |
| Block 36 - Hallucinogens (DRE manual session XIV)  | 2hrs        |
| Block 37 - Practice: Test Interpretation (DRE manual session XV)   | 1hr         |
| Block 38 - Dissociative Anesthetics - (DRE manual session XVI)   | 2hrs        |
| <b>Block 39</b> - Narcotic Analgesics (DRE manual session XVII, including examination of injection marks)  | 2hrs, 30min |
| DAY EIGHT  |             |
| Quiz #3  | 30min       |
| Block 40 - Inhalants (DRE manual session XIX)  | 1hr, 30min  |
| Block 41 - Practice: Test Interpretation (DRE manual session XVIII)  | 1hr         |
| Block 42 - Cannabis (DRE manual session XXI)   | 2hrs        |
| Block 43 - C.V. Preparation and Maintenance (DRE manual session XXIII)   | 1hr         |
| Block 44 - Practice: Vital Signs (DRE session XX)  | 30min       |
| Block 45 - Alcohol Correlation Study #3 (DRE manual session XII)   | 1hr, 30min  |
| DAY NINE   |             |
| Quiz #4  | 30min       |
| Block 46 - Overview of Signs and Symptoms (DRE manual session XXII)  | 1hr         |
| Block 47 - Drug Combinations (DRE manual session XXIV)   | 2hrs        |
| <b>Block 48</b> - Practice Session: Eye Examinations (Note: Students practice the pupil size examinations in this segment. There is no standard lesson plan for this segment.) | 1hr         |
|  |             |

| DAY NINE (cont)  |       |
|--|-------|
| Block 49 - Practice: Test Interpretation (DRE manual session XXV)  | 1hr   |
| Block 50 - Practice: Test Administration (DRE manual session XXVII)  | 30min |
| Block 51 - Review of the DRE School  | 2hrs  |
| Quiz #5 is also incorporated into this session.  |       |
| DAY TEN  |       |
| Block 52 - DRE School Final Examination (DRE manual session XXX)   | 1hr   |
| Block 53 - Preparing the Narrative Report (DRE manual session XXVI)  | 1hr   |
| Block 54 - Case Preparation and Testimony (DRE manual session XXVIII)  | 1hr   |
| Block 55 - Classifying a Suspect (Role Plays) (DRE manual session XXIX)  | 3hrs  |
| Block 56 - Transition to Certification Phase of Training (DRE manual session XXX)  | 1hr   |
| Block 57 - Graduation - Presentation of Certificates and Achievement Awards (Note: Course critiques are finished during this segment.) | 1hr   |

# ALTERNATE SCHEDULE #3 ACCELERATED DRE SCHOOL

|         |                   | W           | eek One                     |   |
|---------|-------------------|-------------|-----------------------------|---|
| Day     | Time              | Manual      | Session/Segment             | Title   |
| Monday  | (1) 1000 to 1200  | SFST<br>DRE | Session I<br>Session I      | Introduction & Overview (SFST Script and Matrix Handouts); student/instructor introductions |
|         | 1200 to 1300      |             |                             | SFST & DRE Pre-tests  |
|         | (2) 1300 to 1400  | Pre-School  | Session I                   | Introduction  |
|         | 1400 to 1500      |             |                             | Lunch Break   |
|         | (3) 1500 to 1545  | SFST        | Session II                  | Detection and Deterrence  |
|         | (4) 1545 to 1630  | SFST        | Session III                 | The Legal Environment   |
|         | (5) 1630 to 1730  | SFST        | Session IV                  | Overview of Detection, Note-<br>taking & Testimony  |
|         | (6) 1730 to 1815  | SFST        | Session V                   | Phase One: Vehicle in Motion & Explanation of Divided Attention Impairment                  |
|         | (7) 1815 to 1900  | SFST        | Session VI                  | Phase Two: Personal Contact   |
| Tuesday | (8) 1200 to 1230  | SFST        | Session VII                 | Phase Three: Pre-Arrest Screening (modified PBT Session)                                    |
|         | (9) 1230 to 1330  | SFST        | Session VIII/A, B           | Concepts and Principles of the SFST (development and types of nystagmus)                    |
|         | (10) 1330 to 1400 | Pre-School  | Session IV/A & B, 1, 2, & 3 | Eye Exams (Purpose of Eye examinations, procedures and clues for HGN, VGN and LOC)          |
|         | (11) 1400 to 1500 | Pre-School  | Session III/A & B           | Romberg & Walk and Turn   |
|         | (12) 1500 to 1600 | Pre-School  | Session III/C&D             | One Leg Stand & Finger to Nose  |
|         | 1600 to 1700      |             |                             | Lunch Break   |
|         | (13) 1700 to 1800 | SFST        | Session IX                  | SFST Test Battery Demonstrations (includes Romberg, Finger to Nose in DRE order)            |
|         | (14) 1800 to 1900 | SFST        | Session X                   | SFST "Dry Run" Practice<br>(includes Romberg, Finger to<br>Nose, in DRE order)              |

|           | (15) 1900 to 2100 | SFST<br>Pre-School | Session IX<br>Session V   | Alcohol Correlation Study #1 - coordinator; wrap-up; bartender; log; vitals |
|-----------|-------------------|--------------------|---------------------------|---|
| Wednesday | (16) 1000 to 1200 | Pre-School         | Session VIII              | Alcohol as a Drug (Magic<br>Mountain DVD alcohol driving<br>study)          |
|           | (17) 1200 to 1300 | Pre-School         | Session VII               | Overview of Signs and Symptoms (distribution of blank drug matrix)          |
|           | (18) 1300 to 1400 | Pre-School         | Session IV/B4, 5          | Eye Exams (pupil size & reaction to light)                                  |
|           | 1400 to 1500      |                    |                           | Lunch Break   |
|           | (19) 1500 to 1600 | DRE                | Session II                | Drugs in Society and Motor<br>Vehicle Operation                             |
|           | (20) 1600 to 1800 | DRE                | Session III               | Development and Effectiveness   |
|           | (21) 1800 to 1900 |                    |                           | SFST Review Session   |
| Thursday  | (22) 1000 to 1030 | SFST               | Session X                 | Final Examination   |
|           | (23) 1030 to 1100 | DRE<br>Pre-School  | Session XI<br>Session IV  | Eye Exams: Practice Session   |
|           | (24) 1100 to 1300 | Pre-School<br>DRE  | Session VI<br>Session VII | Examination of Vital Signs  |
|           | 1300 to 1400      |                    |                           | Vital Signs: Practice   |
|           | 1400 to 1500      |                    |                           | Lunch Break   |
|           | (25) 1500 to 1600 | Pre-School<br>DRE  | Session II<br>Session IV  | Overview: Drug Evaluation and<br>Classification Process (LETN &<br>Chevron) |
|           | (26) 1600 to 1800 | DRE                | Session VIII              | Demonstrations of the<br>Evaluation Sequence                                |
|           | (27) 1800 to 1900 |                    |                           | Pre-School Review Session   |
| Friday    | (28) 1200 to 1230 | Pre-School         | Session X                 | Final Examination   |
|           | (29) 1230 to 1530 | DRE                | Session VI                | Physiology and Drugs: An<br>Overview  |
|           | 1530 to 1630      |                    |                           | Lunch Break   |
|           | 1630 to 1730      |                    |                           | Physiology and Drugs:<br>Physiological Pursuit                              |

|           | (30) 1730 to 1800 | SFST                      | Session XIII                | Report Writing  |
|-----------|-------------------|---------------------------|-----------------------------|---|
|           | 1800 to 1900      |                           |                             | SFST Practice   |
|           | (31) 1900 to 2100 | Pre-School<br>SFST        | Session V<br>Session XIV    | Alcohol Correlation Study #2 & SFST Proficiency Test - coordinator; wrap-up; log; vitals; bartender |
|           |                   | We                        | eek Two                     |   |
| Day       | Time              | Manual                    | Session/Segment             | Title   |
| Monday    | 1000 to 1030      |                           |                             | DRE Quiz #1   |
|           | (32) 1030 to 1230 | DRE                       | Session XIII                | Physician's Desk Reference & Additional Resources   |
|           | (33) 1230 to 1330 | non-<br>manual<br>session |                             | Methods of Administration & Elimination   |
|           | (34) 1330 to 1400 | DRE                       | Session IX                  | CNS Depressants   |
|           | 1400 to 1500      |                           |                             | Lunch Break   |
|           | 1500 to 1630      | DRE                       | Session IX                  | continued   |
|           | (35) 1630 to 1900 | DRE                       | Session X                   | CNS Stimulants  |
| Tuesday   | 1000 to 1030      |                           |                             | DRE Quiz #2   |
|           | 1030 to 1130      | DRE                       | Session X/E                 | continued   |
|           | (36) 1130 to 1230 | DRE                       | Session XIV                 | Hallucinogens   |
|           | 1230 to 1300      | DRE                       | Session XIV                 | continued   |
|           | (37) 1300 to 1400 | DRE                       | Session XV                  | Practice: Test Interpretation<br>(includes Clinton Williams<br>evaluation)                          |
|           | 1400 to 1500      |                           |                             | Lunch Break   |
|           | (38) 1500 to 1600 | DRE                       | Session XVI                 | Dissociative Anesthetics  |
|           | 1600 to 1700      | DRE                       | Session XVI/E               | continued   |
|           | (39) 1700 to 1900 | DRE                       | Session XVII/<br>includes E | Narcotic Analgesics   |
| Wednesday | 1200 to 1230      |                           |                             | DRE Quiz #3   |
|           | 1230 to 1330      | DRE                       | Session XVII                | Injection Marks Examination   |
|           | (40) 1330 to 1430 | DRE                       | Session XIX                 | Inhalants   |

|          | (41) 1430 to 1530 | DRE                       | Session XVIII  | Practice: Test Interpretation   |
|----------|-------------------|---------------------------|----------------|---|
|          | (42) 1530 to 1700 | DRE                       | Session XXII   | Cannabis  |
|          | 1700 to 1800      |                           |                | Lunch Break   |
|          | (43) 1800 to 1900 | DRE                       | Session XXIII  | C.V. Preparation &<br>Maintenance   |
|          | (44) 1900 to 1930 | DRE                       | Session XX     | Practice: Vital Signs   |
|          | (45) 1930 to 2100 | DRE                       | Session XII    | Alcohol Correlation Study #3 -<br>coordinator; wrap-up; vitals;<br>bartender; log |
| Thursday | 1000 to 1030      |                           |                | DRE Quiz #4   |
|          | (46) 1030 to 1130 | DRE                       | Session XXII   | Overview of Signs & Symptoms  |
|          | (47) 1130 to 1330 | DRE                       | Session XXIV   | Drug Combinations   |
|          | (48) 1330 to 1430 | non-<br>manual<br>session |                | Practice: Eye Exams   |
|          | 1430 to 1530      |                           |                | Lunch Break   |
|          | (49) 1530 to 1630 | DRE                       | Session XXV    | Practice: Test Interpretation   |
|          | (50) 1630 to 1700 | DRE                       | Session XXVII  | Practice: Test Administration   |
|          | (51) 1700 to 1900 |                           |                | DRE Full Course Review "Your<br>Brain on DRE"                                     |
|          |                   |                           |                | DRE Quiz #5   |
| Friday   | (52) 1000 to 1100 |                           |                | Final Examination: DRE School   |
|          | (53) 1100 to 1200 | DRE                       | Session XXVI   | Preparing the Narrative Report  |
|          | (54) 1200 to 1300 | DRE                       | Session XXVIII | Case Preparation & Testimony  |
|          | 1300 to 1400      |                           |                | Lunch Break   |
|          | (55) 1400 to 1700 | DRE                       | Session XXIX   | Classifying a Suspect: Role<br>Plays - coordinator                                |
|          | (56) 1700 to 1800 | DRE                       | Session XXX    | Transition to the Certification<br>Phase of Training                              |
|          | (57) 1800 to 1900 |                           |                | Graduation: Presentation of<br>Certificates and Achievement<br>Awards             |

#### C. Overview of the Curriculum Package

In addition to this Administrator's Guide, the curriculum package for the classroom training program in DEC Program training consists of the following documents and materials:

- o Instructor's Lesson Plans Manual
- o Audio-Visual Aids
- o Student's Manual
- o Set of Drug Evaluation Exemplars

#### 1. Instructor's Lesson Plans Manual

The Instructor's Lesson Plans Manual is a complete and detailed blueprint of what the course covers and of how it is to be taught. It is organized into thirty-two modules, with each module corresponding to one of the training sessions.

Each module consists of a cover page, an outline page and the lesson plans themselves.

The cover page presents the module's (or session's) title and the estimated instructional time required to complete the module.

The outline page lists the specific performance objectives of the module, i.e., the capabilities that the participants will achieve once they have successfully completed the module. The outline page also lists the module's major content segments and the major types of learning activities that are employed during the module.

The lesson plans themselves are arranged in a standard, content/instructional notes format. The "content" of each page outlines <u>what</u> is to be taught. This content includes:

- o facts
- o concepts
- o procedural steps
- o rules and regulations
- o etc.

The "Instructional Notes" portion of each page specifies how the content is to be taught. That is, it defines how the instructor is to present the material and involve the students in the presentation and ensure that they understand and assimilate the material. Typical entries under the "Instructional Notes" include:

o the approximate amount of time to be devoted to each major content segment

- o indications of what visual aids are to be used and when they are to be used
- o questions to be posed to students to involve them actively in the presentation
- o indications of points requiring special emphasis
- o guidelines for conducting particular demonstrations to clarify how drug examinations are to be performed
- o specifications of group exercises and other methods of involving students more actively in the lesson

The Instructor's Lesson Plans Manual serves, first, as a means of <u>preparing</u> the instructor to teach the course. He or she should review the entire set of lesson plans and become familiar with the content and develop a clear understanding of how the course "fits together". He or she is also expected to become thoroughly familiar with each module that he or she is assigned to teach, to prepare the visual aids, to assemble all "props" and other instructional equipment referenced in the lesson plans, and to augment the "instructional notes" as necessary to ensure that his or her own teaching style is applied to the content.

<u>Subsequently</u>, the Instructor's Lesson Plans Manual serves as an in-class reference document for the instructor, to help him or her maintain the sequence and pace of presentations and other learning activities.

It is worth emphasizing that the Instructor's Lesson Plans Manual does <u>not</u> contain the text of a speech. Although its outlines of content information are fairly well detailed and comprehensive, those outlines are <u>not</u> to be read verbatim to the participants. This training program is intended to be a dynamic, highly interactive learning experience in which the students are active participants. It should not be permitted to degenerate into a series of mere lectures.

#### 2. Audio-Visual Aids

Four types of audio-visuals are used in this course:

- o wall charts
- o dry-erase board/flip-chart presentations
- o "visuals" (PowerPoint)
- o DVDs

The wall charts are permanently-displayed items or information, intended to depict major themes and segments of the training. The wall charts should be handmade, using colored marker pens, on flip chart sheets. The text must be large enough so that they may be viewed from any seat in the classroom.

Wall charts should be placed high on the far left and right sides of the classroom's

front wall, or on the side walls, where they will be visible without distracting from the screen or dry-erase board.

The dry-erase board/flip chart presentations, as recommended in the lesson plans, are self-explanatory.

The "visuals" (PowerPoint slides) are simple displays of graphic and/or narrative material that emphasize key points and support the instructor's presentation. Each "visual" is numbered to indicate the session to which it belongs and its sequence within that session. For example, Visual VII-3 would be the third slide used in Session VII.

The DVDs consist of a number of segments that demonstrate the Drug Evaluation and Classification procedures, and that exhibit the kinds of evidence associated with various categories of drugs. These segments feature persons who are actually under the influence of various drugs.

#### 3. Student's Manual

The Student's Manual is the basic textbook and study source for the course. It provides a session-by-session summary of the subject matter, and a list of study topics to help the students assimilate the material.

<u>During</u> the course, the Student's Manual will be primarily useful for <u>previewing</u> the sessions, and for studying the subject matter in preparation for the final knowledge and proficiency examinations. <u>After</u> the classroom training is completed, the student will find that the manual is a useful reference document, especially during the Certification Phase of training.

Students are expected to be familiar with all of the contents of their Student Manual. Instructors must encourage the students to study the manual carefully as they progress through the school. Note: Students are expected to be able to answer the "topics for study" review questions that appear at the end of various sections of their Student Manual.

#### 4. Set of Drug Evaluation Exemplars

The exemplars are the documented results of simulated drug evaluation and classification examinations. A standardized reporting form is used for the exemplars. This is the same form that the students use as a test recording instrument when they practice administering and documenting the drug evaluation and classification examination.

The exemplars support learning activities that take place during eleven sessions:

Sessions IX, X, XIV, XVI, XVII, XIX, and XXI cover the seven individual drug categories. Several exemplars have been prepared for each session, to illustrate the kinds of clues that can be expected when the examination is conducted for a person under the influence of that category. For example,

the exemplars designed for Session IX illustrate the results of typical examinations of persons under the influence of CNS depressants.

These exemplars will be found in the Instructor's and Student's Manual.

- o Session XV, XVIII and XXV are "Test Interpretation Practice" sessions. Students work in small groups, reviewing exemplars and determining, from the documented "evidence" they contain, what category or categories of drugs are present in each case. These exemplars also will be found in the Student's Manual.
- Session XXIX is the "role play" practice session. Instructors serve as "test subjects". Students work in small groups, administering the entire drug influence evaluation to each instructor. Each instructor uses an exemplar to inform the students as to what data they should record at each stage of the evaluation. For example, as part of the evaluation, the students will actually measure blood pressure. The instructor will observe the students' technique and offer constructive criticism. The instructor will inquire as to the pressure readings that the students obtain. But, the instructor will tell the students to record the blood pressure readings documented on his or her assigned exemplar. Subsequently, the students must review their completed exemplars and determine what category or categories of drugs the instructor was "simulating". These exemplars are found at the end of the lesson plans for Session XXIX.

#### D. <u>General Administrative Requirements</u>

#### 1. Facility Requirements

Several types of facilities are needed to support this training. First, a standard classroom is required. This should provide comfortable seating and adequate desk/table space for each student, and should be equipped with a large screen, projectors, dry-erase boards and/or flip-charts and DVD players and monitors. All visuals should be readily and fully visible from all seating locations. The classroom should also provide adequate unobstructed space to allow the instructors to demonstrate examination procedures. A "U"-shaped seating arrangement is preferable for the classroom.

A large, open area also is needed to support the hands-on practice sessions. A gymnasium or similar facility will serve this need very well. Ideally, it should be possible to control the lighting in this practice facility to the point of total darkness, to demonstrate and practice key elements of the drug evaluation and classification procedures that take place in a darkroom.

A separate room must be available, ideally adjacent to the gymnasium or practice facility. This room will serve as the "staging area" for the volunteer drinkers who will participate in the alcohol workshop (Session XII).

Another separate room is recommended to serve as the instructors' "office", i.e., the place where they can prepare for their teaching assignments, store materials, etc.

#### 2. Special Instructional Equipment and Personnel

For the alcohol workshop, volunteer drinkers must be available. The volunteer drinkers cannot be members of the class. There should be one volunteer for every three or four students. For example, if there are 25 students in the class, there should be 7-9 volunteer drinkers. Sufficient alcohol, mixers, cups, napkins, ice, etc. must be provided. Adequate breath testing devices must be available to provide for monitoring volunteers' blood alcohol concentrations. At least three people must be assigned to monitor and escort the volunteers; ideally, each volunteer should have his or her own monitor.

Note: Every volunteer must read and sign the "Statement of Informed Consent" prior to receiving any alcohol. Any person who refuses to sign the Statement cannot serve as a volunteer drinker.

For the hands-on practice sessions involving eye examinations, at least one pupillometer and one onset angle template should be provided for every two students. Ideally, each student should have his or her own pupillometer and template. The pupillometer should be capable of measuring pupil diameters across the range from 1.0 mm to 9.0 mm, in one-half millimeter increments. The template should display angles between 30 and 50 degrees, in 5 degree increments.

For the hands-on practice sessions involving vital signs examinations, a sphygmomanometer and stethoscope must be provided for every three students. Ideally, each student should have his or her own. Also, it is desirable that several training stethoscopes be available. These are stethoscopes that have two sets of earpieces, and allow an instructor to monitor exactly what the student is hearing.

Each student should be provided with a penlight suitable for conducting the various eye examinations.

At the beginning of DRE training, it is essential that every student have his or her own full complement of DRE equipment. In addition, every student must have access to a PDR, and ideally should own a PDR.

#### 3. Instructor Qualifications

The principal instructors for this course must be IACP-credentialed Drug Recognition Expert Instructors. That means that they (1) hold currently-valid certificates as DREs; (2) have completed the IACP/NHTSA DRE Instructor Training Course; and, (3) have completed the required delivery of both classroom and certification training, under the supervision of teacher-trainers. Only a certified DRE instructor can credibly teach:

- o Session IV (Overview of Drug Evaluation and Classification Procedures)
- oSession V (Eye Examinations)
- o Session VIII (Demonstrations of the Evaluation Sequence)
- oThe segment entitled "Expected Results of the Evaluation" in Sessions IX, X, XIV, XVI, XVII, XIX XXI and XXIV (The sessions covering individual drug categories and combinations of categories)
- oThe hands-on practice sessions (Sessions XI, XX, XVIII and XXIX)
- oThe Test Interpretation Practice Sessions (Sessions XV, XVII and XXV)
- o Session XXVI (Narrative Drug Report)
- o Session XXIII (C.V. Preparation and Maintenance)

The above-listed sessions and segments constitute approximately 75% of the course.

A qualified DRE <u>could</u> instruct the remaining 25% of the course, as well. However, some agencies may wish to enlist instructors with special credentials for certain blocks of instruction. For example, a physician would be well qualified to teach Session VII (Examination of Vital Signs), and a prosecutor might be a good choice as the instructor for Session XXVIII (Case Preparation and Testimony), and for Session XXVI (Preparing the Narrative Report).

In addition to their occupational competencies, all instructors must be qualified teachers. They need to understand, and be able to apply, fundamental principles of instruction. Perhaps most importantly, they need to be competent <u>coaches</u>. Much of this classroom training is devoted to hands-on practice. The quality of coaching will have a major impact on the success of those practice sessions. It is <u>highly</u> recommended that every instructor be a graduate of the IACP/NHTSA DRE Instructor Training School.

For the hands-on practice sessions, there should be at least one instructor for every three students, to permit adequate monitoring and coaching.

#### 4. Class Size Considerations

The recommended maximum class size for this course is 25 students. Larger classes make it difficult to devote sufficient attention to each student to ensure that he or she develops examination skills to a level sufficient to progress to the Certification Phase. The preferred class size is 15-20 students.

#### E. Course Planning and Preparation Requirements

The fundamental preparatory step for any law enforcement agency desiring this training is to ensure that the agency and its community or state satisfy the prerequisites outlined in Section B, part 1 of this Administrator's Guide.

The next step is to select a cadre of <u>appropriate</u> candidate DREs. Make sure that each candidate satisfies the student prerequisites outlined in Section B.

The third step is to provide <u>preliminary</u> training to the candidate DREs. The IACP/NHTSA has developed a curriculum to support preliminary training for potential DREs. This training enables the candidates to become familiar with, and to start to develop skills in, the vital signs examinations and other elements of the drug evaluation and classification procedures.

The next step will be to schedule the class. States with well-established DEC Programs, including a cadre of experienced DRE instructors, are expected to plan and manage their own DRE Schools. However, they may be able to receive the services of additional (in-State and out-of-State) instructors, at IACP/NHTSA's expense. The IACP supplies manuals on-line for copying and other standard instructional materials at no charge. For States whose DEC Programs are new or developing, IACP/NHTSA assists with the planning and management of the Schools, and supplies most or all instructors.

In general, this classroom training course is conducted at facilities operated by the delivery agency or at other suitable locations. Departments are responsible for all costs associated with transporting their personnel to and from the training site, and for their lodging and subsistence during the training.

#### F. Examinations of Students' Knowledge and Proficiency

It is very important to test the students' knowledge and skill development. Testing in this course is conducted for two principle reasons: (1) to assess students' progress, and identify deficiencies that need correction; and, (2) as a learning activity for the students. Knowledge testing starts in the very first session of the course, when a PRE-Test is given. After the students have finished the PRE-Test, they can use it as a study guide throughout the course. Five formal quizzes also will be given. The first of these is given at the start of the third day of the school. The second quiz is given at the start of the fifth day, and the third quiz at the start of the sixth day. The fourth quiz is given at the end of the sixth day. The fifth quiz is given during the Optional Review Session that occurs during the evening of the sixth day. In addition, a self-study quiz is provided in the Student's Manual.

The most important knowledge test, of course, is the Final Examination. It is given on the final day of the School. The student must achieve a grade of at least 80% in order to progress to certification training. If a student fails the examination, the IACP International Standards permit one additional attempt. The additional attempt must be based on an examination approved for that purpose by the IACP, and cannot occur earlier than two weeks, nor later than four weeks, following completion of the DRE School.

A skill examination also occurs during the next-to-last session of the DRE School. That is the session in which the students will examine instructors who are "playing the roles" of drug-impaired person. A Proficiency Examination Checklist (found in Session XXX of this Manual) is used to evaluate the students' performance.

## G. Follow-Up Requirements

Upon completion of the classroom training, students will commence the Certification Phase, i.e., the application of drug evaluation and classification procedures in an actual enforcement context. During certification training, the students are supervised by certified DRE instructors. Under the IACP International Standards for certification, each student must participate in conducting at least 12 drug evaluations, at least six of which he or she must personally administer.

The student must also identify at least three of the seven drug categories in his or her evaluations. And, toxicologic specimens must be submitted from at least nine of the examined subjects, and analysis of those specimens must corroborate the student's opinion for at least 75% of the specimens submitted. Most importantly, the numbers and percentages cited here are minimum requirements: no student can be certified as a DRE until two instructors attest that he or she qualifies for certification.

The training delivery agency will compile the information needed to support an assessment of the classroom training each time it is conducted. This assessment will be based primarily on the (anonymous) Student's Critique Form, which appears in Session XXX of the Instructor's Lesson Plans Manual. Guidelines for preparing a post-course evaluation report based on the Student's Critique Form are covered in Section H.

### H. <u>Guidelines for Preparing Post-Course Evaluation</u>

A standard IACP/NHTSA participant's critique form is provided to document participant's initial ratings of course content and activities. The form is divided into eight parts:

- A. Workshop/Seminar Objectives
- B. Course Activities
- C. Course Design
- D. Topic Deletions
- E. Topic Additions

- F. Ability to Identify Drug Categories
- G. Overall Quality of the Course
- H. Quality of Instruction
- I. Final Comments or Suggestions

The following instructions are provided to guide review, analysis and interpretation of participant's comments:

#### Section A - Workshop/Seminar Objectives

Determine raw tabulation and percentages for each objective:

o If the "no"/"not sure" responses total 20% or more, some explanation should be provided. Assess the problem and explain or recommend changes as appropriate.

#### **Section B - Course Activities**

The rating choices are as follows:

- 1. Very Important
- 2. Somewhat Important
- 3. Un-Important
- 4. Not Sure

#### **Analysis Procedures**

- Step 1: Tabulate total number of responses in each category for each activity.
- Step 2: The following values should be applied:
  - o +2 for each "very important"
  - o 0 for each "somewhat important"
  - o -2 for each "un-important"
  - o -1 for each "not sure"
- Step 3: Determine total number of points for each activity.
- Step 4: Divide the totals by twice the number of votes (N).
- Step 5: The result is the final rating.

Any rating of +.5 or higher indicated the participant's consensus was that the activity (segment) was "very important".

If the rating is below +.2, some explanation should be provided...assess the reason(s) and explain or recommend changes as appropriate.

If the rating is below 0 there is a serious problem...assess the problem(s) and explain or recommend changes as appropriate.

#### Section C - Course Design

Determine raw tabulation and percentage for each statement.

Some comment or explanation should be provided if the inappropriate ("agree"/"disagree") or "not sure" responses exceed 20%.

#### Section D & E - Topic Deletion/Additions

Prepare a summary of responses for each section. Comment as appropriate.

#### Section F - Ability to Identify Drug Categories

Total the numerical ratings, and divide by the number of responding participants. That gives the average rating for the section, on the scale from 1 ("very confident") to 3 ("not confident"). Comment as appropriate.

#### Section G - Overall Quality of the Seminar

Total the numerical ratings, and divide by the number of responding participants. That gives the average rating for the seminar, on the scale from 1 ("poor") to 5 ("excellent"). Comment as appropriate.

#### **Section H - Quality of Instruction**

For each instructor, tabulate his or her numerical ratings, and divide by the number of responding participants. Comment as appropriate.

#### **Section I - Final Comments**

Prepare a summary of responses for each section. Comment as appropriate.

<u>NOTE</u>: A copy of the completed post course evaluation report should be collected by the DEC Program State Coordinator or his/her designee. These reports will be used to assist in determining what revisions are needed to the course curriculum in the future when periodic course reviews are conducted by the IACP/NHTSA.

#### I. Requests for Information, Assistance or Materials

Departments interested in this program should contact their state's Office of Highway Safety or the individual State DEC Program Coordinator. Formal requests for this training should come from the State Highway Safety Office, and should be directed to the cognizant NHTSA Regional Office and the IACP.

MID-COURSE REVIEW

#### MID-COURSE REVIEW

This is an after-normal-class-hours session that students are free to attend or not, but are encouraged to attend. Its principal purpose is to help solidify the knowledge and skills they have begun to acquire, from the Pre-School and from the first four days of the DRE School.

This session <u>must</u> be conducted in a highly interactive fashion. Don't simply present information or conduct demonstrations. Make the students do it. Ask questions, and call upon students to conduct the demonstrations that are required. Try to involve everybody, and convey your gratitude for the fact that they have attended this session.

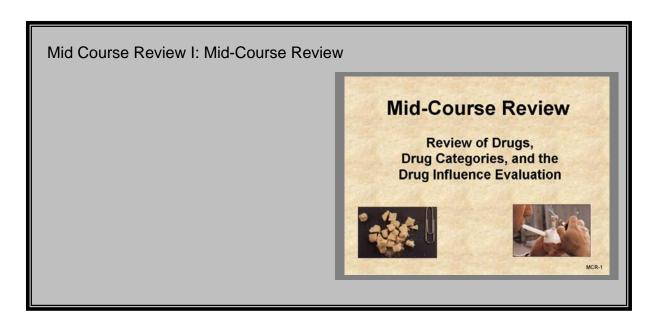
### CONTENT SEGMENTS

- A. Drugs, Drug Categories and the Drug Influence Evaluation
- B. Eyes and Vital Signs
- C. Physiology
- D. Questions and Answers

### LEARNING ACTIVITIES

- Instructor / Student Dialogues
- Student-Led Demonstrations

#### I. MID-COURSE REVIEW



## A. Drugs, Drug Categories, and the Drug Influence Evaluation

Define the word "drug."

• Any substance that, when taken into the human body, can impair the ability of the person to operate a vehicle safely.

Name the seven drug categories.

• CNS Depressants, CNS Stimulants, Hallucinogens, Dissociative Anesthetics, Narcotic Analgesics, Inhalants, and Cannabis

Name the six subcategories of Depressants.

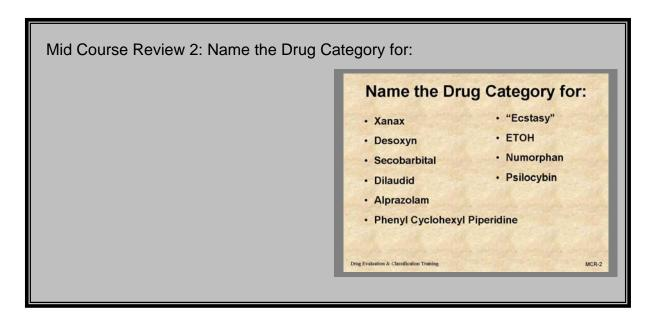
Barbiturates, Non-Barbiturates, Anti-Anxiety Tranquilizers, Anti-Depressants, Anti-Psychotic Tranquilizers, and Combinations of the first five

Name three subcategories of CNS Stimulants.

• Cocaine, the Amphetamines, and "Others."

Name two sub-categories of Narcotic Analgesics.

Opiates and Synthetics



Identify the category for each of the listed drugs:

Xanax (Alprazolam)

• CNS Depressant (Anti-Anxiety)

Desoxyn

• CNS Stimulant

Secobarbital (Seconal)

• CNS Depressant (Barbiturate)

Dilaudid

Narcotic Analgesic

Alprazolam (Xanax)

• CNS Depressant (Anti-Anxiety)

Phenyl Cyclohexyl Peperdine

• Dissociative Anesthetics

"Ecstasy" (MDMA)

Hallucinogen

#### ЕТОН

• CNS Depressant

## Numorphan

• Narcotic Analgesic

## Psilocybin

• Hallucinogen

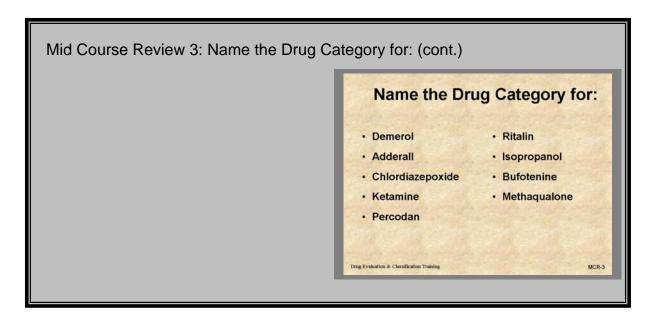
List the twelve components of the Drug Influence Evaluation in the proper sequence.

- Breath Alcohol Test
- Interview of Arresting Officer
- Preliminary Examination
- Eye Examinations
- Divided Attention Tests
- Vital Signs Examinations
- Darkroom Examinations
- Check for Muscle Tone
- Injection Sites Inspection
- Statement of Suspect
- Evaluator's Opinion
- Toxicological Examination

For demonstrations, allow students to refer to the standard Drug Influence Evaluation Form.

Be sure to provide appropriate positive feedback and constructive criticism of the demonstrators' performances.

- Demonstrate the Preliminary Examination.
- Demonstrate the Eye Examinations.
- Demonstrate the Administration of the Divided Attention Tests.
- Demonstrate the Vital Signs Examinations.
- Demonstrate the Darkroom Examinations.
- Demonstrate the Check for Muscle Tone and the inspection for Injection Sites.



Identify the category for each of the listed drugs:

### Demerol

• Narcotic Analgesic

# Adderall

• CNS Stimulant

# Chlordiazepoxide

• CNS Depressant

## Ketamine

• Dissociative Anesthetics

## Percodan

• Narcotic Analgesic

## Ritalin

CNS Stimulant

# Isopropanol

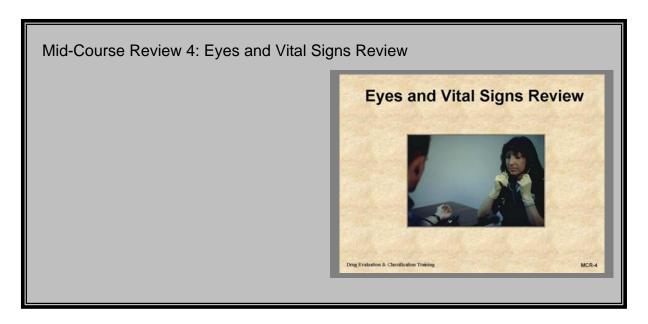
• CNS Depressant

### Bufotenine

Hallucinogen

## Methaqualone

• CNS Depressant



## B. Eyes and Vital Signs

Name the three clues of Horizontal Gaze Nystagmus.

 Lack of smooth pursuit, distinct and sustained nystagmus at maximum deviation, angle of onset

Demonstrate the check for "Lack of smooth pursuit."

Demonstrate the check for "Distinct and sustained nystagmus at maximum deviation."

• Ask the student demonstrator: How long should the eye be held at maximum deviation? (About four seconds)

Demonstrate the check for "Angle of Onset."

• Ask the student demonstrator: What is the formula that expresses the approximate relationships between BAC and Angle of Onset? (BAC = 50 – Angle of Onset)

Name the categories of drugs that will cause Horizontal Gaze Nystagmus.

CNS Depressants, Dissociative Anesthetics, Inhalants

Name the categories that will cause Vertical Gaze Nystagmus.

CNS Depressants, Dissociative Anesthetics, Inhalants

Demonstrate the check for Vertical Gaze Nystagmus.

Name the test that is always administered immediately after Vertical Gaze Nystagmus.

Lack of Convergence

Demonstrate the test for Lack of Convergence.

Name the categories of drugs that usually will cause Lack of Convergence.

• CNS Depressants, Dissociative Anesthetics, Inhalants, Cannabis

Name the lighting conditions under which we make estimations of pupil size.

Room light, near-total darkness, direct light

Demonstrate the room light pupil size estimation procedure.

Demonstrate the near total darkness procedure.

Demonstrate the direct light procedure.

- Ask the student demonstrator: How large should the circle of light appear on the subject's face for the direct-light check? (Approximately the same as the eye socket)
- Ask the student demonstrator: How long should the light be shined directly into the subject's eye? (Fifteen seconds)

Name the other things a DRE looks for while shining the light directly into the subject's eye.

Pupil reaction to light and rebound dilation

How quickly must the pupil start to constrict if it is considered to exhibit normal reaction to light?

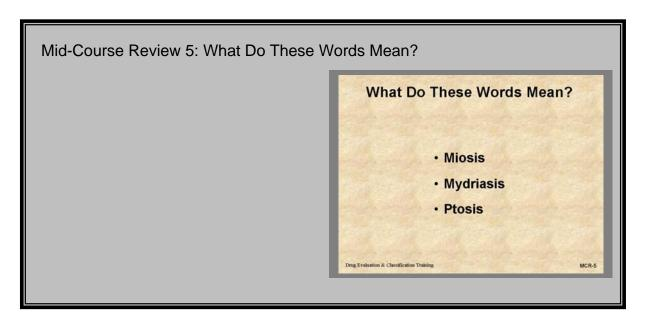
Within one second

Define Rebound Dilation.

 A period of pupillary constriction followed by a period of pupillary dilation where the pupil steadily increases in size and does not return to its original constricted size.

State the normal ranges of pupil size for the three lighting conditions.

- Room light: 2.5 5.0 mm.
- Near Total Darkness: 5.0 8.5 mm.
- Direct Light: 2.0 4.5 mm.



Define each of the listed terms:

Miosis

• Abnormally constricted pupils

Mydriasis

Abnormally dilated pupils

**Ptosis** 

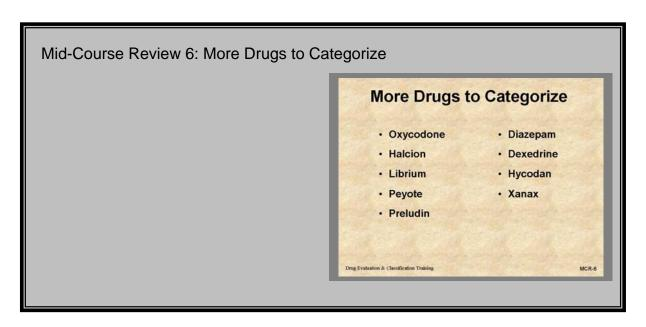
Droopy eyelids

What kinds of drugs will cause dilation of the pupils?

• CNS Stimulants, Hallucinogens, Cannabis (although sometimes only slight dilation, if any)

What kinds of drugs will cause constriction?

Narcotic Analgesics



Identify the category for each of the listed drugs:

# Oxycodone

• Narcotic Analgesic

## Halcion

• CNS Depressant

## Librium

• CNS Depressant

# Peyote

Hallucinogen

## Preludin

• CNS Stimulant

# Diazepam

• CNS Depressant

### Dexedrine

• CNS Stimulant

## Hycodan

Narcotic Analgesic

#### Xanax

CNS Depressant

Define "Pulse."

- The expansion and relaxation of an artery, generated by the pumping action of the heart.
  - o (Also acceptable: the expansion and relaxation of an artery, caused by the surging flow of blood)

Define "Pulse Rate."

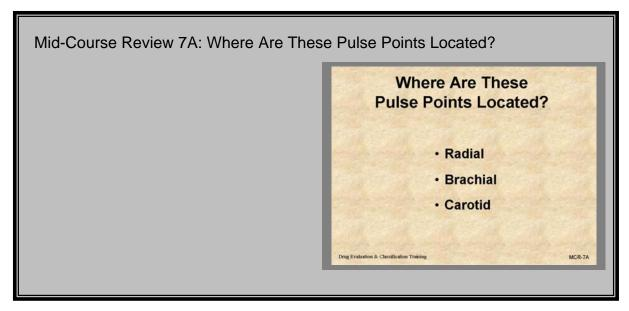
The number of pulsations in an artery per minute

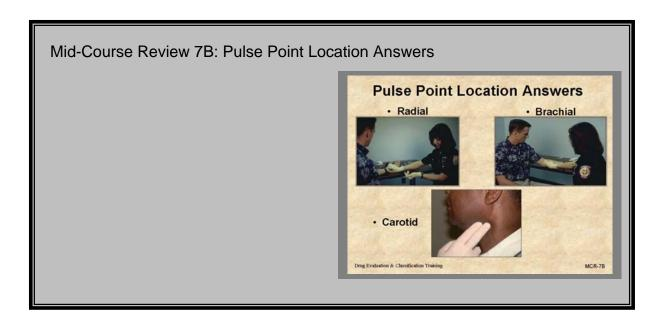
Define "Artery."

• A strong, elastic blood vessel that carries blood from the heart to the body tissues.

Define "Vein."

• A blood vessel that carries blood back to the heart from the body tissues.





Identify the location of each listed pulse point:

#### Radial

• In the wrist, at the base of the thumb

#### Brachial

• In the crook of the arm

### Carotid

• In the neck, on either side of the Adam's Apple

Demonstrate a pulse measurement, using the left Radial pulse point.

State the normal range of adult human pulse rate.

60 - 90 beats per minute

Name the drug categories that usually cause elevated pulse rate.

 CNS Stimulants, Hallucinogens, Dissociative Anesthetics, Inhalants, Cannabis

Name the drug categories that usually cause lowered pulse rate.

• CNS Depressants, Narcotic Analgesics

Define "Blood Pressure."

The force exerted by blood on the walls of the arteries

How often does a person's blood pressure change?

• It is always changing, from instant to instant.

When does the blood pressure reach its highest value?

• When the heart is fully contracted, and blood is sent rushing into the arteries.

When does the blood pressure reach its lowest value?

• When the heart is fully expanded, just before it starts to contract for the next "pumping" action.

Name the two medical instruments that are used to measure blood pressure.

SPHYGOMANOMETER and STETHOSCOPE

Select a student to come to the dry erase board or flip-chart and print "SPHYGOMANOMETER" and "STETHOSCOPE."

Name the sounds that we hear through the stethoscope when we make a blood pressure measurement.

• KOROTKOFF SOUNDS

Select a student to come to the dry erase board or flip-chart and print "KOROTKOFF SOUNDS."

What does this "Hg" mean?

• Chemical symbol for the element Mercury; abbreviation for the Latin word Hydrargyrum, meaning "Mercury."

Print "Hg" on the dry erase board or flip-chart

In what units is blood pressure measured?

Millimeters of Mercury

Print "mm" on the dry erase board or flip-chart, right in front of the "Hg."

Suppose that, at some particular instant, a person has a blood pressure of 120 mmHg. What does that "120 mmHg" mean?

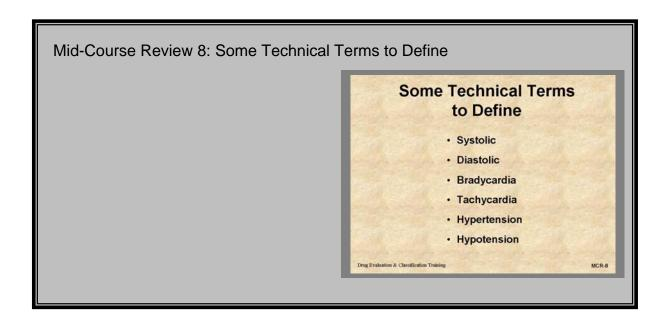
- It means the pressure would be strong enough to push a column of liquid Mercury up a glass tube to a height of 120 millimeters.
  - If one is available, display a Sphygomanometer that has a liquid mercury pressure gauge.

Name the types of drugs that usually cause a lowered blood pressure.

• CNS Depressants, Narcotic Analgesics, and the Anesthetic Gases subcategory of Inhalants

Name the types of drugs that elevate blood pressure.

 CNS Stimulants, Hallucinogens, Dissociative Anesthetics, Cannabis, and the other two subcategories (Volatile Solvents and Aerosols) of Inhalants



State the meaning of each of the listed terms:

Systolic

The highest value of blood pressure

### Diastolic

• The lowest value of blood pressure

## Bradycardia

• Abnormally slow heart rate, pulse rate below the normal range

## Tachycardia

Abnormally rapid heart rate, pulse rate above the normal range

## Hypertension

• Abnormally high blood pressure

# Hypotension

• Abnormally low blood pressure

State the normal range of systolic blood pressure.

• 120 - 140 mmHg

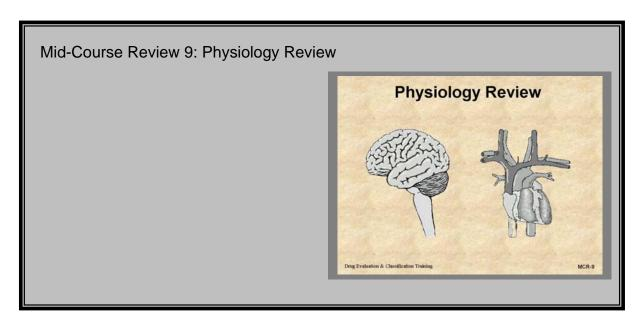
State the normal range of diastolic blood pressure.

• 70-90 mmHg

Demonstrate the measurement of blood pressure.

• Tell the student demonstrator to explain out loud everything he or she does to take blood pressure measurement.

# C. Physiology



Define "Physiology."

 Physiology is the branch of biology dealing with the functions and activities of life or living matter and the physical and chemical phenomena involved.

What is the expression we use to remember the names of the ten major body systems.

• MURDERS INC

Select a student to come to the dry erase board of flip-chart, and print "MURDERS INC" vertically.

What is M for?

• Muscular (have a student print out each name)

What is U for?

Urinary

What is R for?

• Respiratory (or, reproductive)

What is D for?

Digestive

What is E for?

Endocrine

What is R for?

• Reproductive (or, respiratory)

What is S for?

Skeletal

What is I for?

Integumentary

What is N for?

Nervous

What is C for?

Circulatory

State the word that means "dynamic balance involving levels of salts, water, sugars and other materials in the body's fluids."

Homeostasis

Which artery carries blood from the heart to the lungs?

Pulmonary

What is unique about the Pulmonary artery, compared to all other arteries?

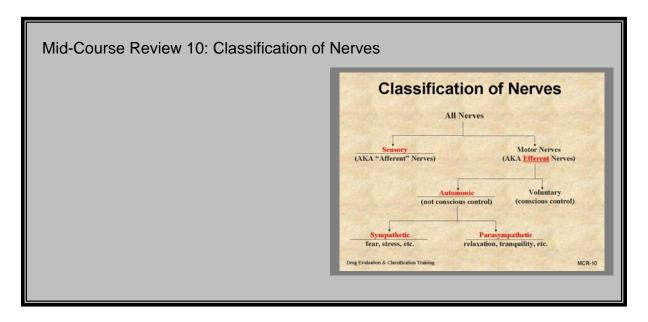
- It is the only artery that takes blood from the right side of the heart
- It is the only artery that carries deoxygenated blood (i.e., blood that is depleted of oxygen)

What are the Pulmonary veins?

• The veins that carry blood back to the heart from the lungs

What is unique about the Pulmonary veins?

- They are the only veins that bring blood to the left side of the heart
- They are the only veins that carry oxygenated blood

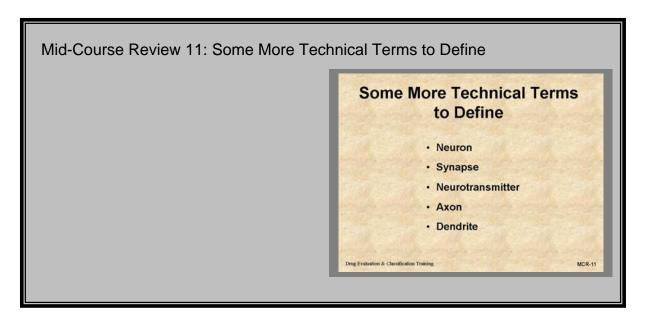


Name the various types of nerves:

Ask students to "fill in" the missing names

- Sensory nerves, carry messages to the brain.
  - o Also known as Afferent Nerves
- Motor nerves, carry messages from the brain.
  - o Also known as Efferent Nerves
- Voluntary nerves are motor nerves that carry messages to the muscles that we consciously control.
- Autonomic nerves are motor nerves that carry messages to the muscles and organs we do not consciously control.
- Sympathetic nerves are autonomic nerves that carry messages commanding the body to react to fear, stress, excitement, etc.
  - o Clarification: Sympathetic nerves carry the brain's "fire alarms" and "wake up calls"

- Parasympathetic nerves are autonomic nerves that carry messages to produce relaxed and tranquil activities.
  - Clarification: Parasympathetic nerves carry the brain's "all clear" and "at ease" messages



Define each of the listed terms:

### Neuron

• A nerve cell, the basic "building block" of a nerve

### Synapse

• The gap or space between two nerve cells

### Neurotransmitter

 A chemical that flows across the synapse, to carry a message from one neuron to the next

#### Axon

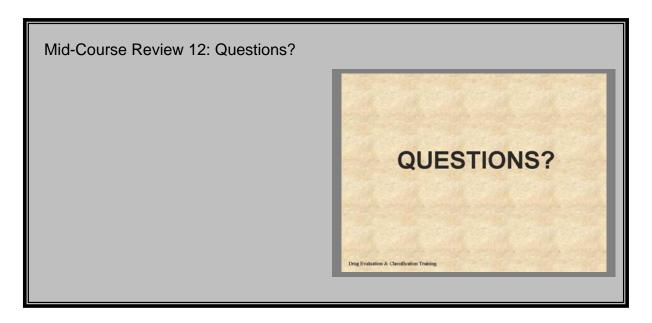
The end of a neuron that sends out the neurotransmitter

#### Dendrite

• The end of a neuron that receives the neurotransmitter

# D. Questions and Answers

Segment D can last as long as necessary.



Solicit and answer students' questions about anything covered thus far in their training.

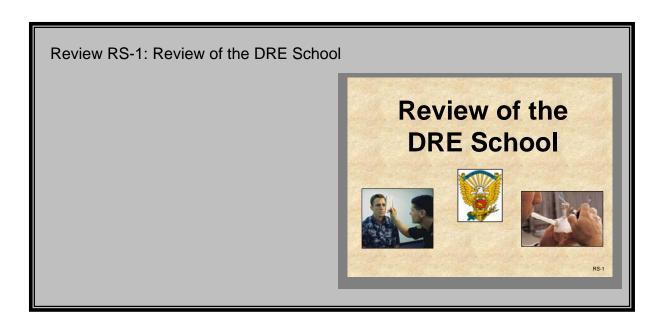
REVIEW OF THE DRE SCHOOL

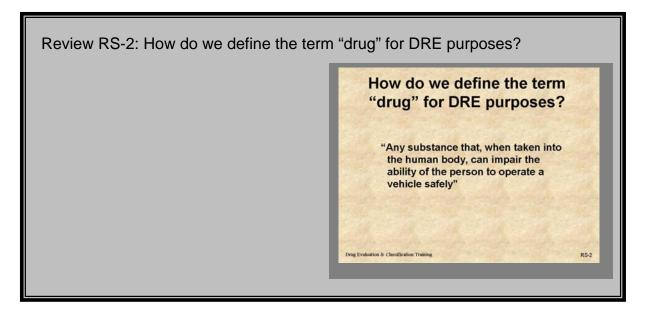
## **REVIEW SESSION**

The principal purpose of the Review Session is to help students prepare for the final written examination. The following questions and exercises can be posed to the class to cover all of the information that will be elicited on the final exam. Try to involve all of the students actively in these questions and exercises.

Remind the students that they have a thirty-three question self test with answers in their participant manuals.

### I. REVIEW OF THE DRE SCHOOL



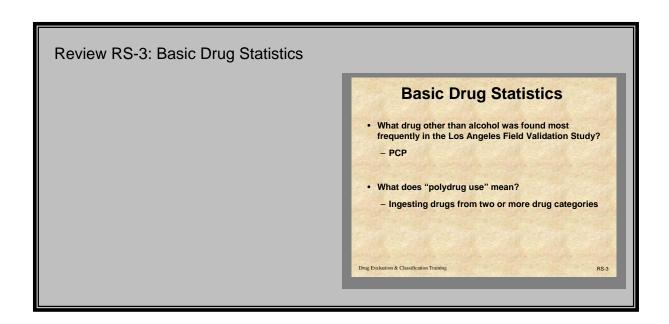


# Defining the term "drug"

How do we define the term "drug" for DRE purposes?

Key Points to Emphasize:

- any substance
- that impairs the ability to operate a vehicle



# Basic Drug Statistics

What percentage of DWI arrests involve drugs other than alcohol?

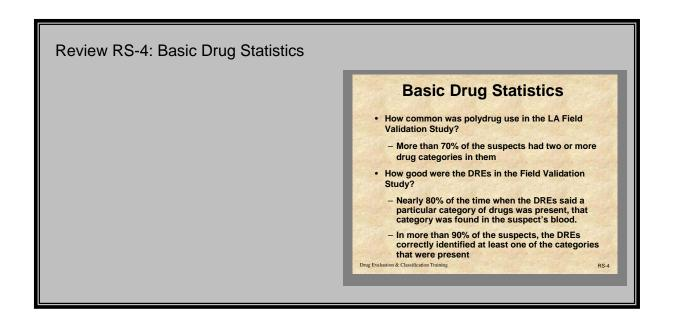
• LAPD Estimate: 10 – 20%

What drug other than alcohol was found most frequently in the Los Angeles Field Validation study?

PCP

What does "polydrug use" mean?

• Ingesting drugs from two or more drug categories.

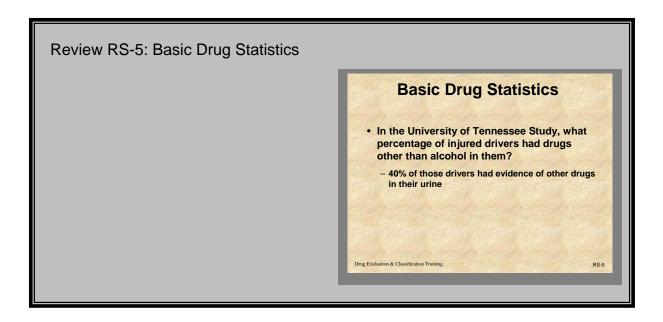


How common was polydrug use in the field validation study?

• 72% of the suspects had two or more drug categories in them.

How good were the DREs in the Field Validation study?

- Nearly 80% of the time when the DREs said a particular category of drugs was present, that category was found in the suspect's blood.
- In more than 90% of the suspects, the DREs correctly identified at least one of the categories that were present.

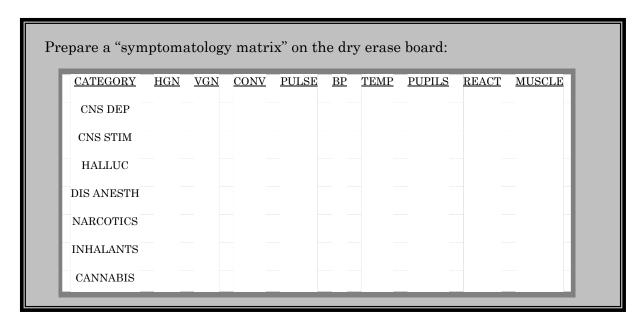


In the University of Tennessee study, what percentage of injured drivers had drugs other than alcohol in them?

• 40% of those drivers had evidence of other drugs in their urine.

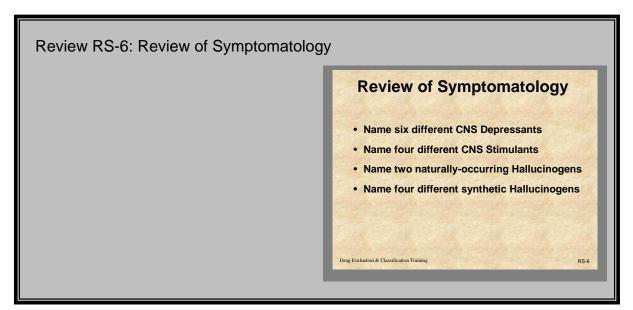
Solicit students' questions about drug statistics.

## Review of Symptomatology



Ask students to "fill in" the matrix by stating how each category will affect these major indicators of impairment.

Write students' responses on the dry erase board.



Name six different CNS Depressants.

• See chapter 9 for full list: Alcohol, Chloral Hydrate, Librium, Prozac, Secobarbital, Thorazine, Valium, Xanax

Name four different CNS Stimulants.

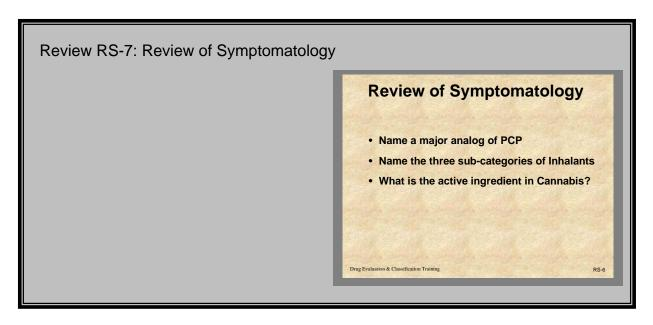
• Methamphetamine, Cocaine, Amphetamines, Ritalin

Name two naturally-occurring Hallucinogens.

• Peyote and Psilocybin

Name four different synthetic Hallucinogens.

• LSD, MDMA, MDA, TMA, STP, DMT



Name a major analog of PCP.

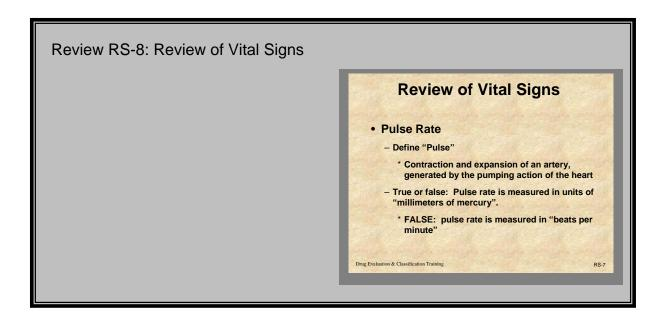
Ketamine

Name the three sub-categories of Inhalants.

Anesthetic gases, Aerosols, Volatile Solvents

What is the active ingredient in Cannabis?

• △9 – THC



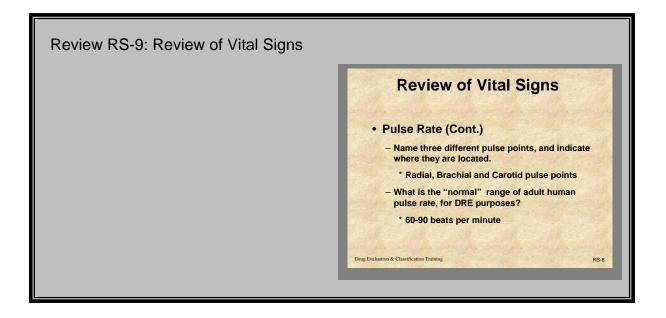
# Review of Vital Signs

Define "Pulse."

• Contraction and expansion of an artery, generated by the pumping action of the heart.

True or False: Pulse rate is measured in units of "millimeters of mercury."

• FALSE: pulse rate is measured in "beats per minute."

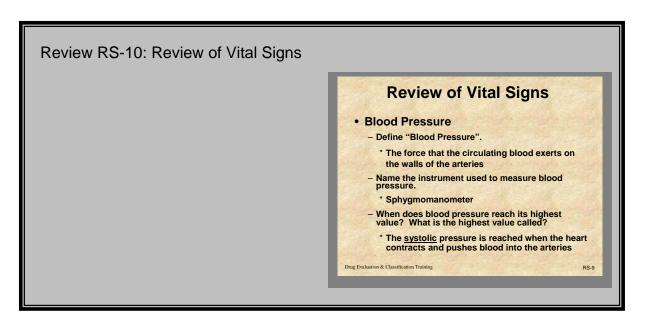


Name three different pulse points, and indicate where they are located.

 Make sure the students point out the Radial, Brachial, and Carotid pulse points.

What is the "normal" range of adult human pulse rate, for DRE purposes.

• 60-90 beats per minute.



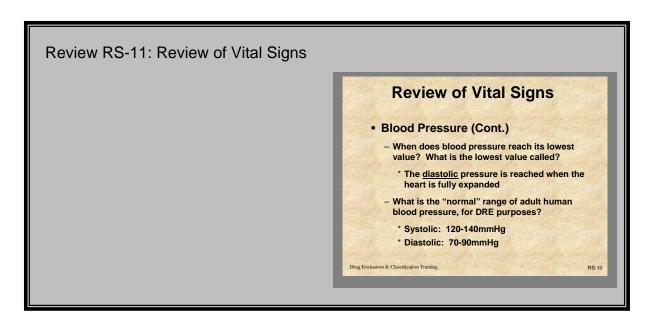
Define "Blood Pressure."

• The force that the circulating blood exerts on the walls of the arteries.

Name the instrument used to measure blood pressure.

• SPHYGMOMANOMETER: Ask a student to spell this, and write the correct spelling on the dry-erase board or flip chart.

Ask a student to spell this, and write the correct spelling on the dry-erase board or flip chart.



When does blood pressure reach its highest value? What is the highest value called?

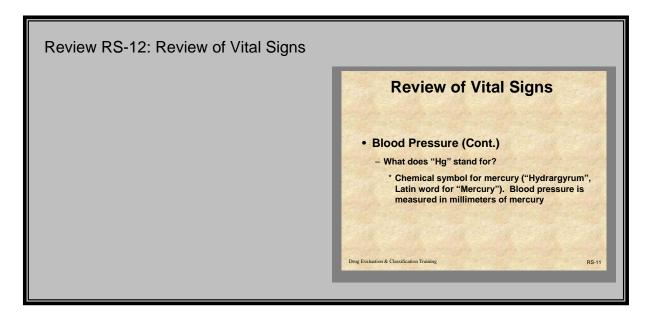
 The systolic pressure is reached when the heart contracts and pushes blood into the arteries.

When does blood pressure reach its lowest value? What is the lowest value called?

• The diastolic pressure is reached when the heart is fully expanded.

What is the "normal" range of adult human blood pressure, for DRE purposes?

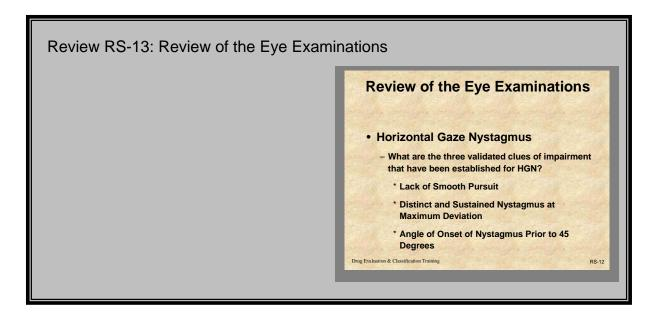
Systolic: 120 – 140
 Diastolic: 70 – 90



What does "Hg" stand for?

• Chemical symbol for mercury ("Hydrargyrum," latin word for "Mercury"). B/P is measured in millimeters of mercury.

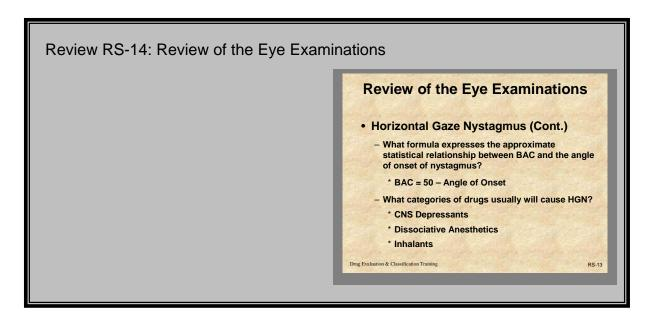
Solicit students' questions about vital signs.



## Review of the Eye Examinations

What are the three validated clues of impairment that have been established for HGN?

- Lack of Smooth Pursuit
- Distinct and Sustained Nystagmust at Maximum Deviation
- Angle of Onset prior to 45 Degrees



What formula expresses the approximate statistical relationship between BAC and onset angle?

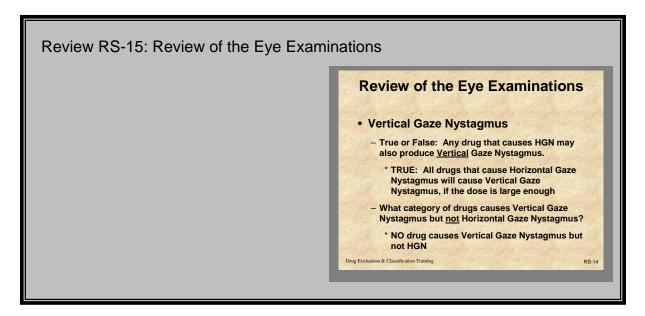
• BAC = 50 -Angle of onset

What categories of drugs usually will cause HGN?

CNS Depressants, Dissociative Anesthetics, Inhalants

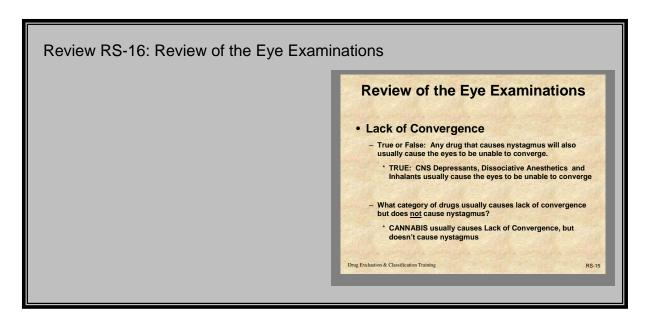
True or False: Any drug that causes HGN may also cause Vertical Gaze Nystagmus.

• TRUE: all drugs that cause Horizontal Gaze Nystagmus will cause Vertical Gaze Nystagmus, if the dose is large enough.



What category of drugs causes Vertical Gaze Nystagmus but not Horizontal Gaze Nystagmus?

No drug causes Vertical Gaze Nystagmus but not HGN.



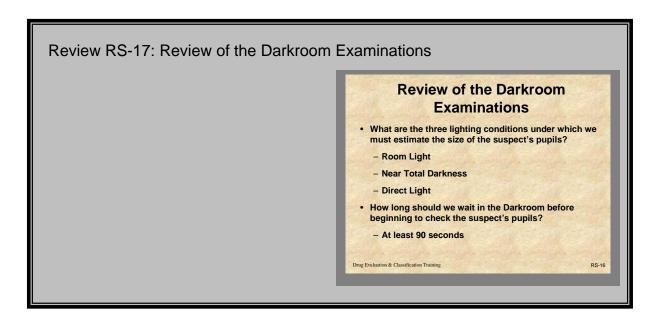
True or False: Any drug that causes nystagmus will also usually cause the eyes to be unable to converge?

• TRUE: CNS Depressants, Dissociative Anesthetics, and Inhalants usually cause the eyes to be unable to converge.

What category of drugs usually causes Lack of Convergence but does not cause nystagmus?

 CANNABIS usually causes Lack of Convergence, but doesn't cause nystagmus.

Solicit students' questions about the eye examinations.

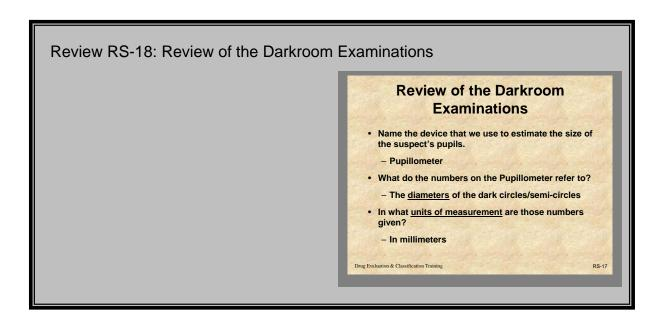


What are the three lighting conditions under which we must estimate the size of the suspect's pupils?

• Room Light, Near Total Darkness, Direct Light

How long should we wait in the Darkroom before beginning to check the suspect's pupils?

• At least 90 seconds



Name the device that we use to estimate the size of the suspect's pupils.

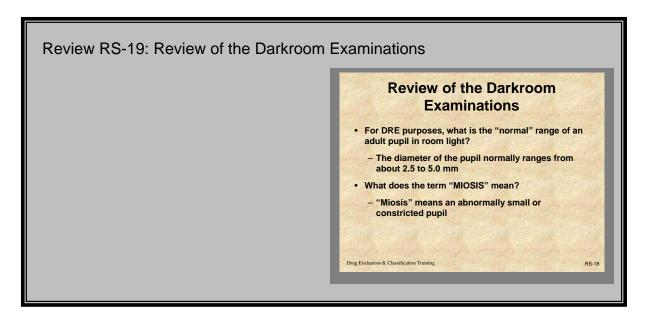
Pupillometer

What do the numbers on the Pupillometer refer to?

The diameters of the dark circles/ semi circles.

In what units of measurement are those numbers given?

• In millimeters

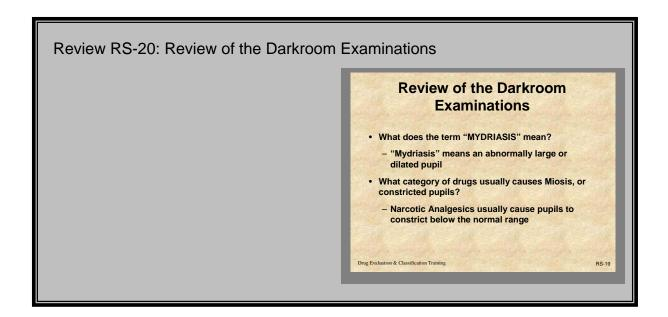


For DRE purposes, what is the "normal" range of the size of an adult human's pupil in room light?

• The diameter of the pupil normally ranges from about 2.5 to 5.0 mm.

What does the term "MIOSIS" mean?

• "Miosis" means an abnormally small or constricted pupil.

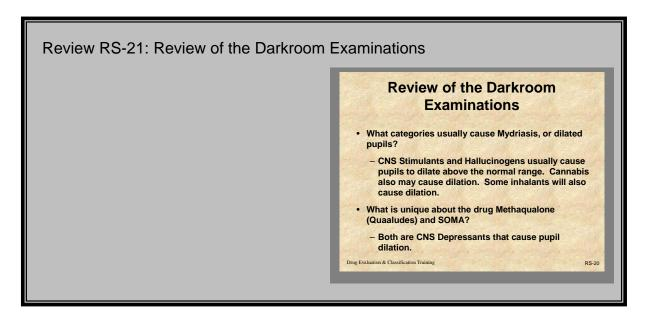


What does the term "MYDRIASIS" mean?

• "Mydriasis" means an abnormally large or dilated pupil.

What category of drugs usually causes Miosis, or constricted pupils?

• Narcotic Analgesics usually cause pupils to be constricted below the normal range.



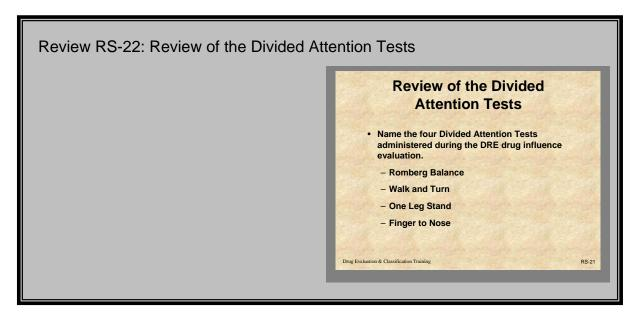
What categories usually cause Mydriasis, or dilated pupils?

 CNS Stimulants and Hallucinogens usually cause pupils to be dilated above the normal range. Cannabis also may cause dilation. Some inhalants will also cause dilation.

What is unique about the drug "Methaqualone" and SOMA?

Methagualone and Soma are CNS Depressants that cause pupil dilation.

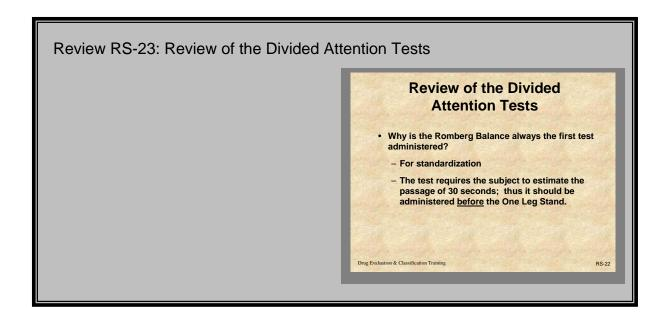
Solicit students' questions about the darkroom exams.



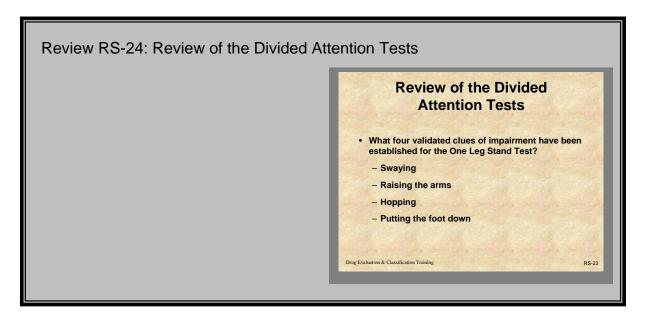
## Review of the Divided Attention Tests

Name the four Divided Attention Tests administered during the DRE Examination.

• Romberg Balance, Walk and Turn, One Leg Stand, Finger to Nose

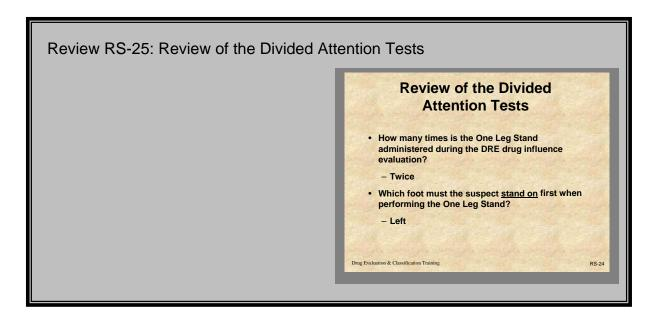


- For standardization
- The test requires the subject to estimate the passage of 30 seconds; thus, it should be administered before the One Leg Stand.



Four validated clues of impairment have been established for the One Leg Stand test; name them.

• Swaying, raising the arms, hopping, putting the foot down

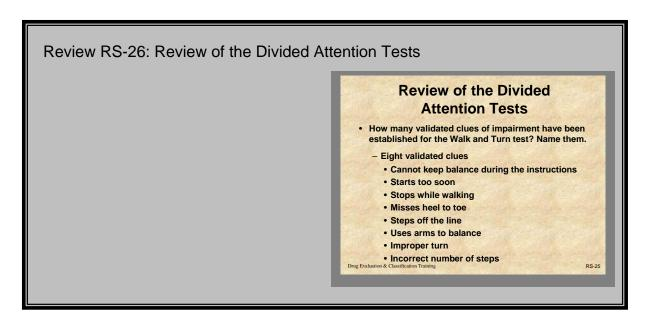


How many times is One Leg Stand administered during the DRE drug influence evaluation?

Twice

Which foot must the suspect stand on first when performing the One Leg Stand?

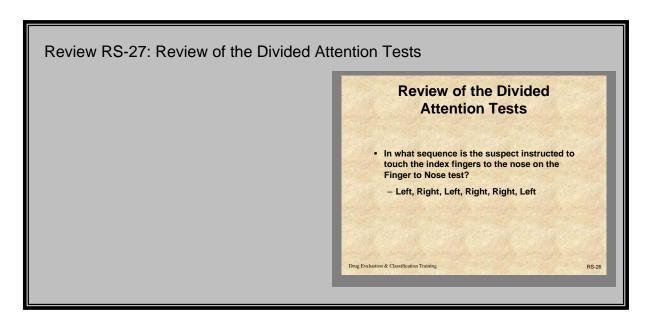
Left



How many validated clues of impairment have been established for the Walk and Turn test? Name them.

• cannot keep balance during the instructions.

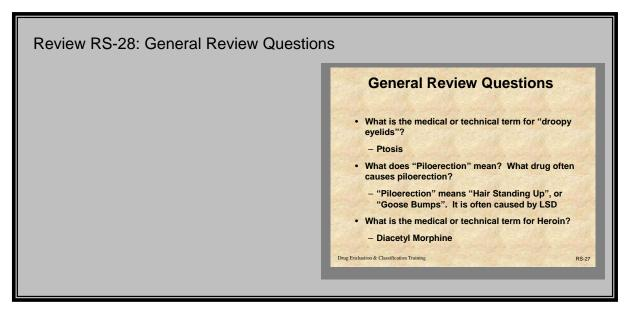
- starts too soon
- stops while walking
- misses heel-to-toe
- steps off the line
- uses arms to balance
- improper turn
- incorrect number of steps



In what sequence is the suspect instructed to touch the index fingers to the nose on the Finger to Nose test?

• Left, right, left, right, right, left

Solicit students' questions about the divided attention tests.



### General Review Questions

What is the medical or technical term for "droopy eyelids?"

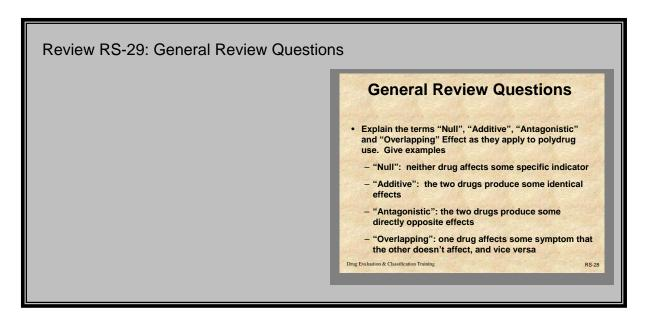
Ptosis

What does "Piloerection" mean? What drug often causes piloerection?

- Piloerection" means "Hair Standing Up," or "Goose Bumps."
- Often caused by LSD.

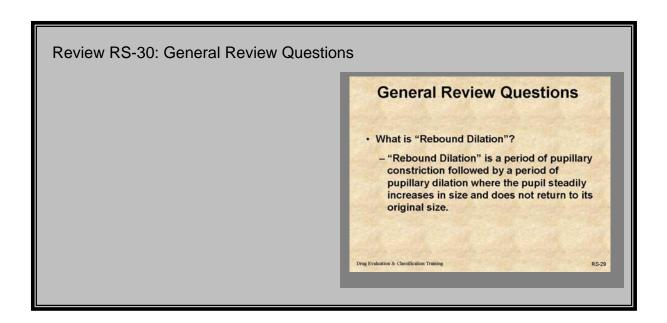
What is the medical or technical term for Heroin?

• Diacetyl Morphine



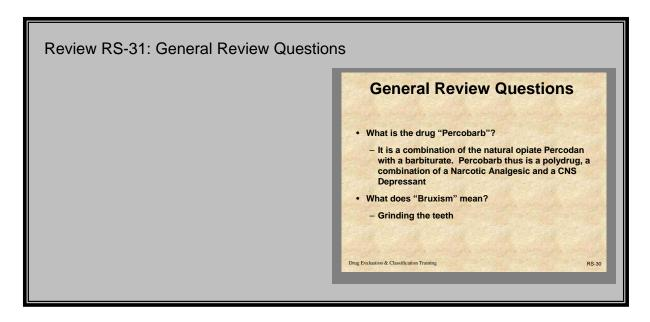
Explain the terms "Null," "Additive," "Antagonistic," and "Overlapping Effect" as they apply to polydrug use. Give examples.

- "Null": neither drug affects some specific indicator.
- "Additive": the two drugs produce some identical effects.
- "Antagonistic": the two drugs produce some directly opposite effects.
- "Overlapping": one drug affects some symptom that the other doesn't affect, and vice versa.



### What is "Rebound Dilation?"

"Rebound Dilation" is a period of pupillary constriction followed by a period
of pupillary dilation where the pupil steadily increases in size and does not
return to its original constricted size.



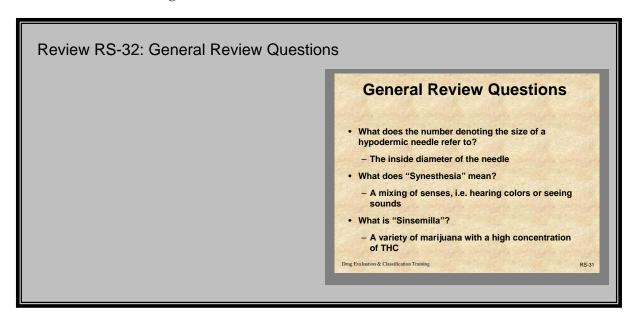
What is the drug "Percobarb?"

• It is a combination of the natural opiate Percodan with a barbiturate.

Percobarb thus is a polydrug, a combination of a Narcotic Analgesic and a CNS Depressant.

What does "Bruxism" mean?

• Grinding the teeth



What does the number denoting the size of an hypodermic needle refer to?

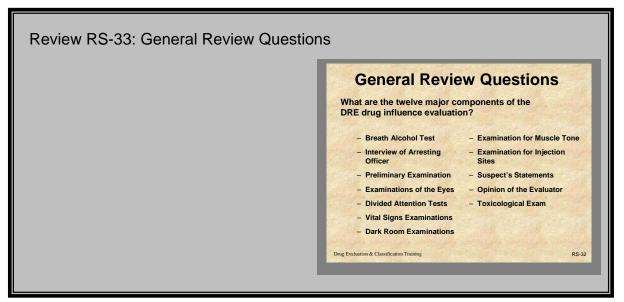
The inside diameter of the needle.

What does "Synesthesia" mean?

A mixing of senses, i.e. hearing colors or seeing sounds.

What is "Sinsemilla?"

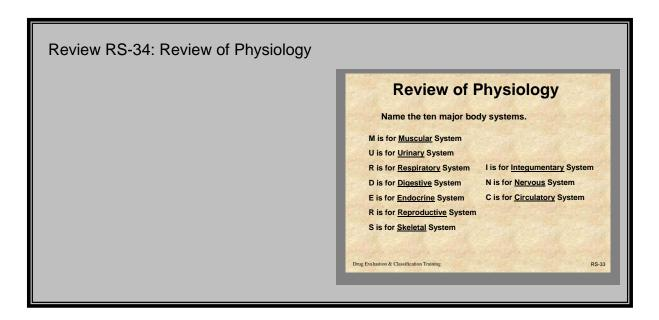
A variety of marijuana with a high concentration of THC.



List students' responses on the dry-erase board or flip chart.

What are the twelve major components of the DRE Examination?

- Breath Alcohol Test
- Interview of Arresting Officer
- Preliminary Examination
- Examinations of the Eyes
- Divided Attention Tests
- Vital Signs Examinations
- Dark Room Examinations
- Examination for Muscle Tone
- Examination for Injection Sites
- Suspect's Statements
- Opinion of the Evaluator
- Toxicology Exam

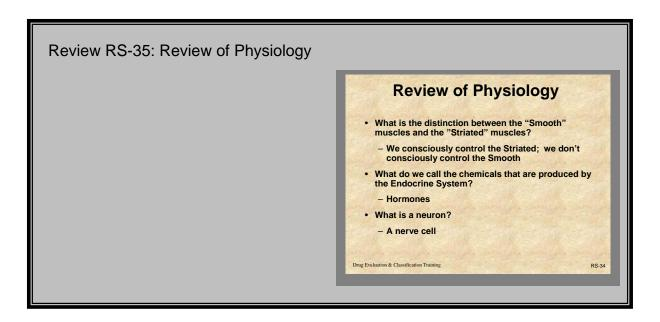


List the students' responses on the dry-erase board or flip chart.

Name the ten major body systems.

- Muscular System
- Urinary System
- Respiratory System

- Digestive System
- Endocrine System
- Reproductive System
- Skeletal System
- Integumentary System
- Nervous System
- Circulatory System



What is the distinction between the "Smooth" muscles and the "Striated" muscles?

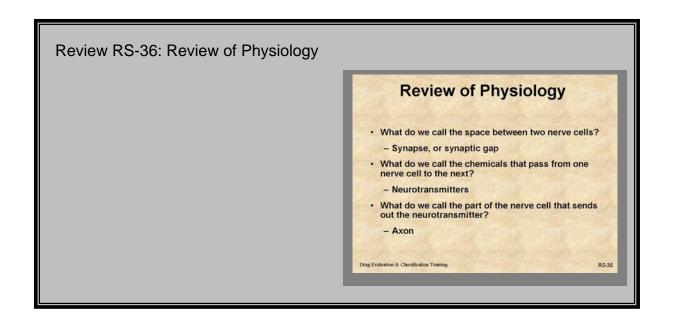
 $\bullet \qquad \text{We consciously control the Striated; we don't consciously control the Smooth.}$ 

What do we call the chemicals that are produced by the Endocrine system?

Hormones

What is a neuron?

• A nerve cell



What do we call the space between two nerve cells?

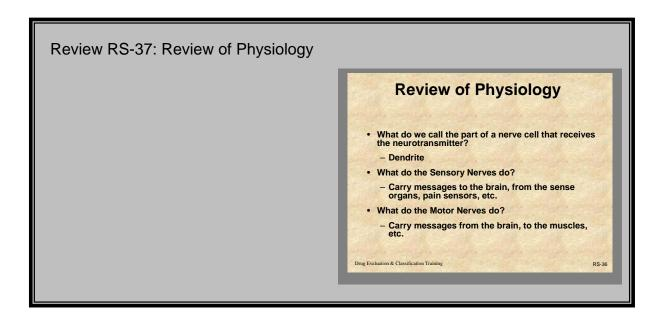
• The synapse, or synaptic gap

What do we call the chemicals that pass from one nerve cell to the next?

Neurotransmitters

What do we call the part of a nerve cell that sends out the neurotransmitter?

Axon



What do we call the part of a nerve cell that receives the neurotransmitter?

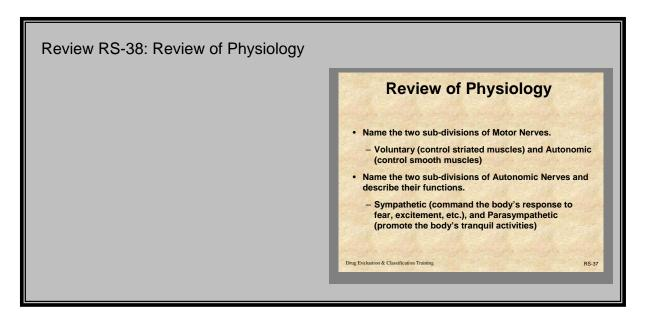
Dendrite

What do the Sensory Nerves do?

• Carry message to the brain, from the sense organs, pain sensors, etc.

What do the Motor Nerves do?

• Carry message from the brain, to the muscles, etc.

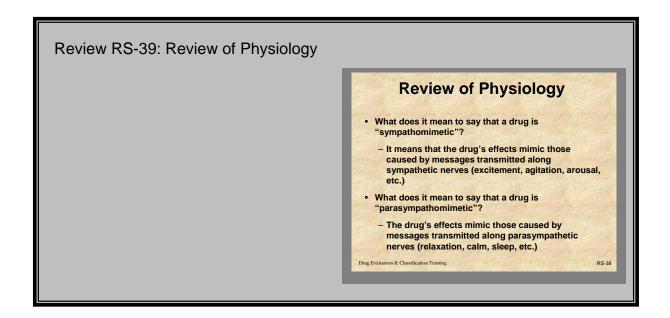


Name the two subdivisions of Motor Nerves.

• Voluntary (control striated muscles) and Autonomic (control smooth muscles)

Name the two subdivisions of Autonomic Nerves and describe their functions.

• Sympathetic (command the body's response to fear, excitement, etc), and Parasympathetic (promote the body's tranquil activities).

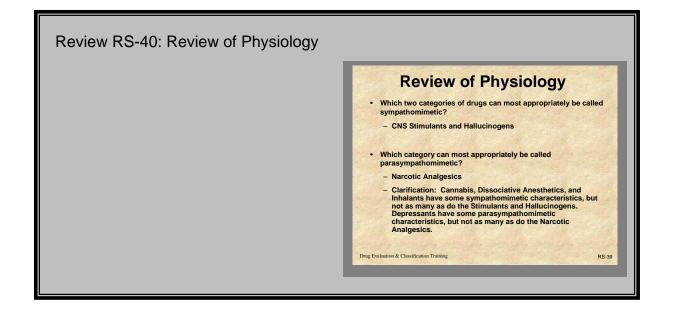


What does it mean to say that a drug is "sympathomimetic?"

• It means that the drug's effects mimic those caused by messages transmitted along sympathetic nerves (excitement, agitation, arousal, etc.)

What does it mean to say that a drug is "parasympathomimetic?"

• The drugs effects mimic those caused by messages transmitted along parasympathetic nerves (relaxation, calm, sleep, etc.)

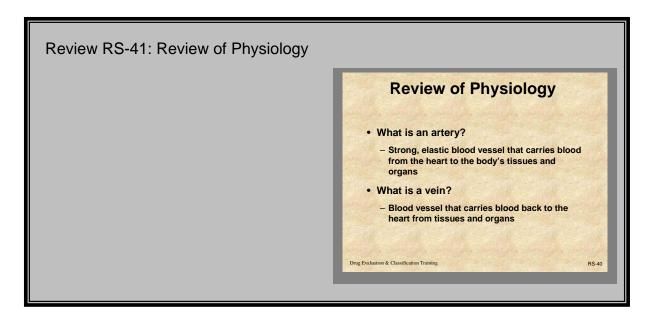


Which two categories of drugs can most appropriately be called sympathomimetic?

CNS Stimulants and Hallucinogens

Which category can most appropriately be called parasympathomimetic?

- Narcotic Analgesics
  - Clarification: Cannabis, Dissociative Anesthetics and Inhalants have some sympathomimetic characteristics, but not as many as do the CNS Stimulants and Hallucinogens. Depressants have some parasympathomimetic characteristics, but not as many as do the Narcotic Analgesics.

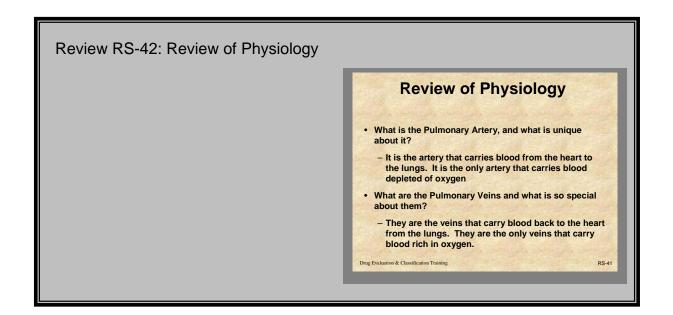


What is an artery?

• Strong, elastic blood vessel that carries blood from the heart to the body's tissues and organs.

What is a vein?

 Blood vessel that carries blood from the heart to the body's tissues and organs.

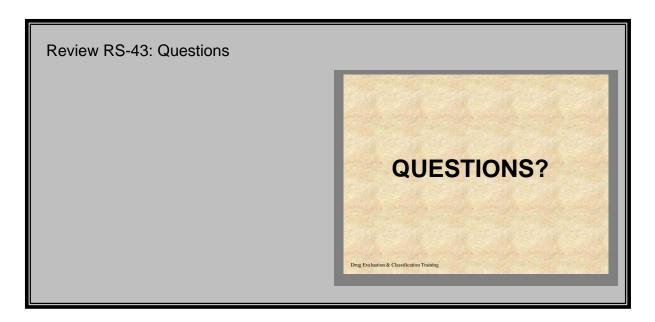


What is the Pulmonary Artery, and what is unique about it?

• It is the artery that carries blood from the heart to the lungs. It is the only artery that carries blood depleted of oxygen.

What are the Pulmonary Veins, and what is so special about them?

• They are the veins that carry blood back to the heart from the lungs. They are the only veins that carry blood rich in oxygen.



Solicit students' questions about physiology. Solicit any additional questions that the students might have.

Administer quiz number five to the students. Allow 20 minutes for the students to complete the quiz. Review the quiz with the class, and allow the students to retain the quiz for their independent study.

Thank the students for attending the optional review session.

# A SELF-TEST FOR REVIEW AND STUDY

Circle the letters corresponding to the correct answers. Note that some questions have **more than one** correct answer.

| mor | e than   | one correct answer.   |  |  |  |
|-----|--|---|--|--|--|
| 1.  | Dem  | Suppose you examine a suspect that you <u>know</u> is under the combined influence of Demerol and Thorazine. Which of the following would you <b>not</b> expect to find in that suspect? (Circle all that you <u>wouldn't</u> expect to see.) |  |  |  |
|     | A.   | Tachycardia is present  |  |  |  |
|     | В.   | Horizontal Gaze Nystagmus is present  |  |  |  |
|     | C.   | Hypotension is present  |  |  |  |
|     | D.   | Mydriasis is present  |  |  |  |
|     | Ε.   | Lack of Convergence is present  |  |  |  |
| 2.  | The Autonomic Nervous System has <b>sympathetic</b> nerves and nerves. |   |  |  |  |
|     | A.   | parasympathetic   |  |  |  |
|     | В.   | metasympathetic   |  |  |  |
|     | C.   | postsympathetic   |  |  |  |
|     | D.   | mesosympathetic   |  |  |  |
|     | E.   | pilosympathetic   |  |  |  |
| 3.  | Supp   | Suppose you examine a suspect that you know is under the combined influence of  |  |  |  |
|     | Keta   | Ketamine and Methamphetamine, and you observe that he or she exhibits   |  |  |  |
|     | Hori   | Horizontal Gaze Nystagmus. This is an example of  |  |  |  |
|     | A.   | A Synergistic Effect  |  |  |  |
|     | В.   | An Antagonistic Effect  |  |  |  |
|     | C.   | The Null Effect   |  |  |  |
|     | D.   | An Overlapping Effect   |  |  |  |
|     | $\mathbf{E}.$  | An Additive Effect  |  |  |  |

- 4. The technical term meaning "constricted pupils" is ....
  - A. Mydriasis
  - B. Occulosis
  - C. Miosis
  - D. Bruxism
  - E. Ptosis

- 5. **Chloral Hydrate** is an example of ....
  - A. a Non-Barbiturate
  - B. an Anti-Psychotic Tranquilizer
  - C. an Anti-Depressant
  - D. a Barbiturate
  - E. an Anti-Anxiety Tranquilizer
- 6. **Numorphan** is an example of ....
  - A. a Synthetic Opiate
  - B. an Analog of Phencyclidine
  - C. a Natural Alkaloid of Opium
  - D. an Opium Derivative
  - E. a non-Amphetamine-based Stimulant
- 7. Which of the following ordinarily <u>will</u> cause Horizontal Gaze Nystagmus? (Circle <u>all</u> that usually cause nystagmus.)
  - A. Methamphetamine
  - B. Valium
  - C. The combination of Cocaine and Xanax
  - D. The combination of Cannabis and LSD
  - E. The combination of Heroin and Dilaudid
- 8. **Ritalin** is an example of ....
  - A. a CNS Stimulant
  - B. a Narcotic Analgesic
  - C. an Hallucinogen
  - D. a CNS Depressant
  - E. an Analog of Phencyclidine
- 9. Suppose you examine a suspect that you <u>know</u> is under the combined influence of Heroin and PCP, and you observe that he or she exhibits **miosis**. This is most likely due to ....
  - A. The "Downside" of Heroin
  - B. An Overlapping Effect between the two drugs
  - C. An Antagonistic Effect between the two drugs
  - D. An Additive Effect between the two drugs
  - E. The "Downside" of PCP

- 10. Which of the following usually <u>will be true</u> in a subject who is under the influence of an Hallucinogen? (Circle <u>all</u> that usually will be true.)
  - A. Pupils will be constricted
  - B. Body temperature will be elevated
  - C. Eyes will be unable to converge
  - D. Blood pressure will be elevated
  - E. Horizontal Gaze Nystagmus will be present
- 11. Which of the following is <u>not</u> classified as an Hallucinogen? (Circle <u>all</u> that **are not** Hallucinogens.)
  - A. ETOH
  - B. DOM
  - C. MDMA
  - D. MPPP
  - E. THC
- 12. Which of the following ordinarily will leave body temperature <u>within the normal range</u>? (Circle <u>all</u> that usually <u>don't</u> affect body temperature.)
  - A. CNS Stimulants
  - B. Dissociative Anethetics
  - C. Cannabis
  - D. CNS Depressants
  - E. All of the above **usually do** affect body temperature
- 13. Suppose you examine a suspect that you <u>know</u> is under the combined influence of Percodan and Cannabis, and you find that the suspect's pulse rate is 74 bpm. This is most likely due to ....
  - A. An Additive Effect between the two drugs
  - B. The "Downside" of Cannabis
  - C. An Overlapping Effect between the two drugs
  - D. An Antagonistic Effect between the two drugs
  - E. The "Downside" of Percodan

| 14. | How many distinct, <u>validated</u> clues have been established for the Romberg Balance test?                                 |  |  |  |
|-----|---|--|--|--|
|     | A.  | Eight  |  |  |
|     | В.  | Six  |  |  |
|     | C.  | Four   |  |  |
|     | D.  | Three  |  |  |
|     | E.  | There are <b>no validated</b> clues for that test. |  |  |
| 15. | A person under the combined influence of Ritalin and LSD usually will have above normal blood pressure. This is an example of |  |  |  |
|     | A.  | An Overlapping Effect                              |  |  |
|     | В.  | A Synergistic Effect                               |  |  |
|     | C.  | The Null Effect                                    |  |  |
|     | D.  | An Additive Effect                                 |  |  |
|     | E.  | An Antagonistic Effect                             |  |  |
| 16. | The gap between two nerve cells is called the   |  |  |  |
|     | A.  | Vesicle  |  |  |
|     | B.  | Neuron   |  |  |
|     | $\mathbf{C}.$   | Synapse  |  |  |
|     | D.  | Dendrite   |  |  |
|     | E.  | Axon   |  |  |
| 17. | "Ptosis" most nearly means  |  |  |  |
|     | A.  | Dilated pupils                                     |  |  |
|     | В.  | Grinding the teeth                                 |  |  |
|     | $\mathbf{C}.$   | Constricted pupils                                 |  |  |
|     | D.  | Droopy eyelids                                     |  |  |
|     | E.  | Goose bumps  |  |  |
| 18. | How many distinct, <u>validated</u> clues have been established for the Walk-and-Turn test?                                   |  |  |  |
|     | A.  | Eight  |  |  |
|     | В.  | Six  |  |  |
|     | C.  | Four   |  |  |
|     | D.  | Three  |  |  |
|     | $\mathbf{E}.$   | There are <b>no validated</b> clues for that test. |  |  |

- 19. Which of the following are <u>not</u> subcategories of Inhalants? (Circle <u>all</u> that are not proper names for Inhalant Subcategories.)
  - A. Fluorocarbons
  - B. Anesthetic Gases
  - C. Aerosols
  - D. Volatile Solvents
  - E. Propellants
- 20. **Phencyclidine** is best described as ....
  - A. parasympathomimetic
  - B. an anti-depressant
  - C. a cellular stimulant
  - D. psychotophobic
  - E. a dissociative anesthetic
- 21. Which of the following usually **will not cause** the pupils to dilate? (Circle <u>all</u> that usually do not cause dilation.)
  - A. MDMA
  - B. Methaqualone
  - C. Desoxyn
  - D. Peyote
  - E. Ketamine
- 22. Which subcategory or subcategories of Inhalants usually cause blood pressure to **be below normal**? (Circle <u>all</u> that usually cause below normal blood pressure.)
  - A. Anesthetic Gases
  - B. Propellants
  - C. Volatile Solvents
  - D. Aerosols
  - E. Fluorocarbons
- 23. Which of the following are **Natural Alkaloids** of opium? (Circle <u>all</u> that are Natural Alkaloids.)
  - A. Lortab
  - B. Dilaudid
  - C. Codeine
  - D. Thebaine
  - E. Hycodan

- 24. "Crank" is a street name for ....
  - A. Heroin
  - B. Cocaine
  - C. PCP
  - D. Methamphetamine
  - E. LSD
- 25. Which of the following are **not validated clues** for the One Leg Stand test? (Circle all that aren't validated clues.)
  - A. Hopping
  - B. Raising the arms
  - C. Putting the foot down
  - D. Failing to count out loud
  - E. Swaying
- 26. Which of the following would be considered **sympathomimetic** drugs? (Circle <u>all</u> that are sympathomimetic.)
  - A. MDMA
  - B. Dexedrine
  - C. Xanax
  - D. Oxycontin
  - E. Desoxyn
- Suppose you examine a suspect, and you observe **all** of the following: Horizontal Gaze Nystagmus is present, with an onset of approximately 30 degrees; BAC is 0.00; eyes are unable to converge; pupil size is 5.5 mm in near-total darkness and 3.5 mm in direct light; pupil reaction to light is within normal; pulse rate is 100 bpm; blood pressure is 148/96; body temperature is 99.8 degrees. In your opinion, this suspect is under the influence of ....
  - A. a combination of a CNS Depressant and a CNS Stimulant
  - B. a CNS Depressant alone
  - C. a Dissociative Anesthetic alone
  - D. a combination of a Dissociative Anesthetic and a CNS Stimulant
  - E. a combination of a CNS Depressant and Cannabis

| 28. | The only artery that carries <b>de-oxygenated</b> blood is the artery.  |  |   |  |  |
|-----|---|--|---|--|--|
|     | A.  | Carotid  |   |  |  |
|     | В.  | Brachial   |   |  |  |
|     | $\mathbf{C}.$   | Pulmonary  |   |  |  |
|     | D.  | Radial   |   |  |  |
|     | E.  | Coronal  |   |  |  |
| 29. | Suppose a subject is under the influence of <b>Hycodan</b> and nothing else. Indicate whether each of the following will be true or false:                                  |  |   |  |  |
|     | A.  | т ғ  | Horizontal Gaze Nystagmus will not be present                       |  |  |
|     | В.  | TF   | Pupils will be constricted  |  |  |
|     | C.  | $\overset{-}{\mathrm{T}}\overset{-}{\mathrm{F}}$ | Bradycardia will be present   |  |  |
|     | D.  | TF   | Eyes will be able to converge                                       |  |  |
|     | E.  | ΤF   | Hypotension will be present   |  |  |
| 30. | "Bruxism" most nearly means   |  |   |  |  |
|     | A.  | Dilated pupils                                   |   |  |  |
|     | В.  | Grinding the teeth                               |   |  |  |
|     | $\mathbf{C}.$   | Constricted pupils                               |   |  |  |
|     | D.  | Droopy eyelids                                   |   |  |  |
|     | E.  | Goose bumps                                      |   |  |  |
| 31. | Suppose a suspect is under the influence of a combination of <u>Marijuana and Cocaine</u> , but nothing else. Indicate whether each of the following will be true or false: |  |   |  |  |
|     |   |  |   |  |  |
|     | А.<br>В.  | T F<br>T F                                       | Pulse rate will be elevated   |  |  |
|     | В.<br>С.  | T F  | Pupils will be dilated<br>Horizontal Gaze Nystagmus will be present |  |  |
|     | О.<br>D.  | T F  | • • • •   |  |  |
|     | Б.<br>Е.  | T F  | Eyes will be able to converge<br>Blood pressure will be elevated    |  |  |
| 32. | How many distinct, <u>validated</u> clues have been established for the Finger-to-Nose test?  |  |   |  |  |
|     | A.  | Eight  |   |  |  |
|     | В.  | Six  |   |  |  |
|     | $\mathbf{C}.$   | Four   |   |  |  |
|     | D.  | Three  |   |  |  |
|     | E.  | There are <b>no validat</b>                      | ed clues for this test.   |  |  |
|     |   |  |   |  |  |

- 33. The drug  $\_$  is an example of an Anti-Anxiety Tranquilizer. (Circle <u>all</u> that are Anti-Anxiety Tranquilizers.)
  - A. Librium
  - B. Valium
  - C. Amobarbital
  - D. Chloral Hydrate
  - E. Xanax

### ANSWER KEY FOR THE SELF-TEST

1. Correct answers are A and D.

Demerol is a Narcotic Analgesic, Thorazine is a CNS Depressant. The combination should **not produce** elevated heart rate (Tachycardia) nor dilated pupils (Mydriasis). But Horizontal Gaze Nystagmus and Lack of Convergence should be present, due to the Depressant, Thorazine. And, lowered blood pressure (Hypotension) should be present as an Additive Effect of both drugs.

- 2. Correct answer is A, parasympathetic.
- 3. Correct answer is D, **Overlapping**.

Ketamine is an Analog of PCP, a drug that usually does cause Horizontal Gaze Nystagmus. Methamphetamine is a CNS Stimulant, a type of drug that doesn't affect nystagmus. This is a case of **action plus no action equals action**, i.e., an Overlapping Effect.

- 4. Correct answer is C, **Miosis**.
- 5. Correct answer is A, Non-Barbiturate.
- 6. Correct answer is D, **Opiate Derivative**.
- 7. Correct answers are B and C.

Valium is a CNS Depressant, which of course causes nystagmus. The combination of Cocaine and Xanax gives us a Stimulant and a Depressant (Xanax), which causes Nystagmus via an Overlapping Effect. None of the other drugs mentioned cause Nystagmus: Methamphetamine is a Stimulant; LSD is an Hallucinogen; Heroin and Dilaudid are Narcotics; Cannabis, of course, is its own category.

- 8. Correct answer is A, CNS Stimulant.
- 9. Correct answer is B, **Overlapping**.

Heroin, a Narcotic, causes constriction of the pupils (Miosis); PCP does not affect pupil size. This is another case of **action plus no action equals action**.

10. Correct answers are B and D.

Hallucinogens are **sympathomimetic** drugs, and therefore usually elevate the vital signs. But they have no affect on either Nystagmus or Lack of Convergence. And, instead of constricting the pupils, Hallucinogens usually cause pupils to dilate.

11. Correct answers are A, D and E.

**ETOH** is the chemical name for Ethyl Alcohol, the common beverage form of alcohol that remains the most commonly-abused drug. **MPPP** is a synthetic opiate. **THC** is the primary active ingredient in Cannabis. But "MDMA" (also known as "Ecstasy") and "DOM" (also known as "STP") **are** Hallucinogens.

- 12. Correct answers are C and D, Cannabis and Depressants.
- 13. Correct answer is D, Antagonistic.

A pulse rate of 74 bpm is within the normal range. Percodan, a Narcotic Analgesic, usually lowers the pulse, while Cannabis usually elevates the pulse. The Antagonistic Effect of the two drugs has put this suspect's pulse into a precarious, and probably temporary, state of balance.

14. Correct answer is E, no validated clues.

It is important to understand that, when we say there are no validated clues for Romberg, that does **not mean** that the test is invalid. It simply means that we do not have the research data to attest that specific clues on that test are statistically reliable indicators of impairment. Those kinds of research data, at the present time, are available only for Horizontal Gaze Nystagmus, Walk and Turn and One Leg Stand.

15. Correct answer is D, **Additive**.

Ritalin (a Stimulant) and LSD (an Hallucinogen) both usually elevate blood pressure.

- 16. Correct answer is C, Synapse.
- 17. Correct answer is D, **Droopy Eyelids**.
- 18. Correct answer is A, **Eight**.

Of the eight **validated** clues for Walk and Turn, two may be observed during the Instructions Stage of the test. They are <u>can't keep balance</u> (which means the suspect breaks away from the heel-to-toe stance) and <u>starts too soon</u>. The other six clues pertain to the Walking Stage of the test. They include:

- o misses heel-to-toe
- o <u>uses arms to balance</u>
- o <u>steps off line</u>
- o stops walking
- o turns improperly
- o <u>takes the wrong number of steps</u>

Although these eight are the only <u>validated</u> clues for Walk and Turn, they aren't the only things that might be observed that could serve as evidence of impairment. All of your observations of the suspect are important.

19. Correct answers are A and E, Fluorocarbons and Propellants.

The only proper names for subcategories of Inhalants are Volatile Solvents, Aerosols and Anesthetic Gases.

20. Correct answer is E, dissociative anesthetic.

- 21. Correct answer is E, **Ketamine**.
  - Ketamine is an analog of PCP, a drug that doesn't affect pupil size. MDMA and Peyote are Hallucinogens, and Desoxyn is a CNS Stimulant; all of those dilate pupils. Methaqualone is a very special CNS Depressant; unlike almost all other Depressants, Methaqualone <u>does</u> affect pupil size (by dilating the pupils).
- 22. Correct answer is A, Anesthetic Gases.

Volatile Solvents and Aerosols usually produce <u>above-normal</u> blood pressure. "Fluorocarbons" and "Propellants" are, of course, not proper names for subcategories of Inhalants.

- 23. Correct answers are C and D, **Codeine and Thebaine**.
  Lortab, Dilaudid and Hycodan are all **opium derivatives**. Dilaudid derives from Morphine, and Hycodan and Lortab from Codeine.
- 24. Correct answer is D, Methamphetamine.
- 25. Correct answer is D, **Failing to Count Out Loud**.

  Hopping, Raising the Arms, Putting the Foot Down and Swaying are the four (and only four) **validated** clues of impairment for One Leg Stand.
- 26. Correct answers are A, B and E: MDMA, Dexedrine and Desoxyn.

  Dexedrine and Desoxyn are members of the Amphetamine family of CNS

  Stimulants. MDMA is a "Psychedelic Amphetamine" belonging to the

  Hallucinogens. CNS Stimulants and Hallucinogens are the two categories that

  make up the sympathomimetic drugs. That means they simulate the responses
  that the body makes to messages conveyed along the sympathetic nerves, i.e.,
  elevated vital signs, dilated pupils, etc. Three other categories, namely the
  Inhalants, Phencyclidine and Cannabis have some sympathomimetic
  characteristics, but they are not considered to be fully sympathomimetic, and not to
  the degree of the CNS Stimulants and Hallucinogens. Xanax and Oxycontin aren't
  even close to being sympathomimetic. Xanax (a Depressant) and Oxycontin (a
  Narcotic) are better described as wholly or partially parasympathomimetic.
- 27. Correct answer is C, a Dissociative Anesthetic.

Dissociative Anesthetics, by themselves, can account for <u>all</u> of the observations listed. Dissociative Anesthetics cause Nystagmus, and Lack of Convergence; they do not affect pupil size, so the pupils remain within the normal range; they do not affect the reaction of the pupils to light; they usually elevate all three vital signs.

A Depressant, by itself, could not account for the elevated vitals, and usually would slow the pupils' reaction to light.

If we had a combination of a Depressant and a Stimulant, we'd expect to see the pupils dilated beyond the normal range (due to an Overlapping Effect), and we'd expect to see the reaction of the pupils slowed (due to an Additive Effect). Also,

although it <u>is</u> possible that the vital signs could all be elevated with a combination of Depressant and Stimulant, we'd probably expect to see some "moderation" of the vitals due to an Antagonistic Effect.

If we had a combination of a Dissociative Anesthetic <u>and</u> a Stimulant, we could expect to see pupil dilation and some slowing of the reaction to light, due to Overlapping Effects.

If we had a combination of a Dissociative Anesthetic and a Stimulant, we could expect to see the temperature within the normal range, since neither of those drugs temperature.

- 28. Correct answer is C, Pulmonary.
- 29. Correct answers are:
  - (A) True: **no nystagmus** will be present
  - (B) True: we will see missis, or **constricted pupils**
  - (C) True: we will find a slow pulse, or Bradycardia
  - (D) True: we won't see a <u>Lack</u> of Convergence, so the eyes **will be able to converge**
  - (E) True: we will find a lowered blood pressure, or **Hypotension**Hycodan is a Narcotic Analgesic, and these observations will be consistent with impairment by Narcotics.
- 30. Correct answer is B, Grinding the Teeth
- 31. Correct answers are:
  - (A) True: An Additive Effect will **elevate the pulse** for this combo
  - (B) True: **pupils will dilate** due to an Overlapping or Additive Effect
  - (C) False: neither drug causes Nystagmus, so the Null Effect will also **cause no** nystagmus
  - (D) False: Marijuana causes Lack of Convergence, so the Overlapping Effect means the **eyes won't converge**
  - (E) True: An Additive Effect will **elevate the blood pressure**
- 32. Correct answer is E, no validated clues
- 33. Correct answer are A, B and E: Librium, Valium and Xanax

The Drug Recognition Expert course is a series of three training phases that, collectively, prepare police officers and other qualified persons to serve as drug recognition experts (DRE). Throughout this manual, the terms "drug recognition expert" and "DRE" are used to designate an individual who is specially trained and has continued training to conduct examinations of drug-impaired drivers. This training, developed as part of the Drug Evaluation and Classification Program (DECP) under the auspices and direction of the International Association of Chiefs of Police (IACP) and the National Highway Traffic Safety Administration (NHTSA) has experienced remarkable success since its inception in the 1980s.

As in any educational training program, an instruction manual is considered a "living document" that is subject to updates and changes based on advances in technology and science. A thorough review is made of information by the DECP Technical Advisory Panel (TAP) of the Highway Safety Committee of the IACP with contributions from many sources in health care science, toxicology, jurisprudence, and law enforcement. Based on this information, any appropriate revisions and modifications in background theory, facts, examination and decision making methods are made to improve the quality of the instruction as well as the standardization of guidelines for the implementation of the Drug Recognition Expert Training Curriculum. The reorganized manuals are then prepared and disseminated, both domestically and internationally, to the DECP state coordinators.

Changes will take effect 90 days after approval by the TAP, unless otherwise specified or when so designated by a state coordinator.

O1/10

# SESSION I INTRODUCTION AND OVERVIEW

## SESSION I INTRODUCTION AND OVERVIEW

Upon successfully completing this session the student will be able to:

- State the goals and objectives of the course.
- Outline the major course content.
- Outline the schedule of major course activities.
- Outline the contents and arrangements of the student manual.

During this session the student will demonstrate his or her current knowledge of basic concepts and terminology relevant to the Drug Evaluation and Classification Process.

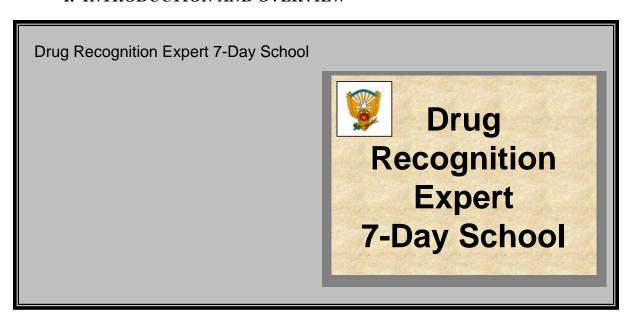
### CONTENT SEGMENTS

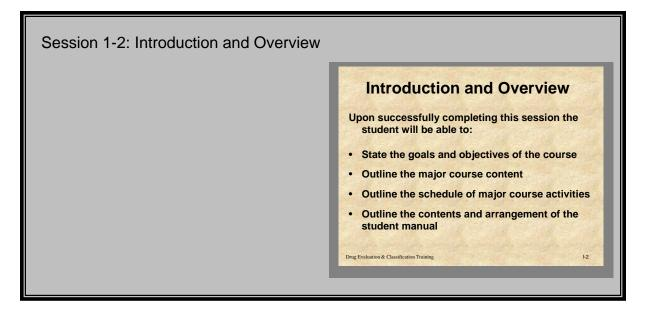
- A. Welcoming Remarks and Goal
- B. Participant Introductions
- C. Objectives
- D. Overview of Content and Schedule
- E. Overview of Student Manual
- F. Administrative Matters
- G. Glossary of Terms

## LEARNING ACTIVITIES

- Instructor Led Presentations
- Participant Led Presentations
- Knowledge Examination
- Reading Assignments

### I. INTRODUCTION AND OVERVIEW

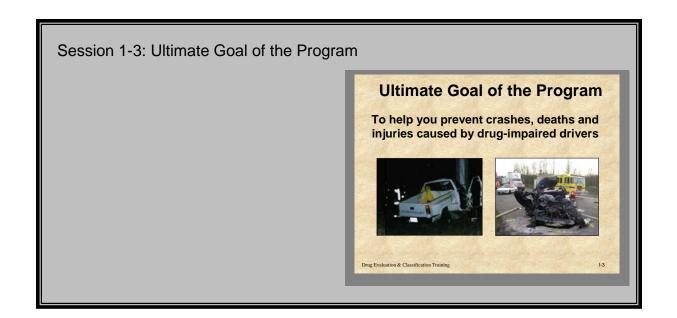




Briefly review the content, objectives and activities of this session.

## A. Welcoming Remarks and Goal

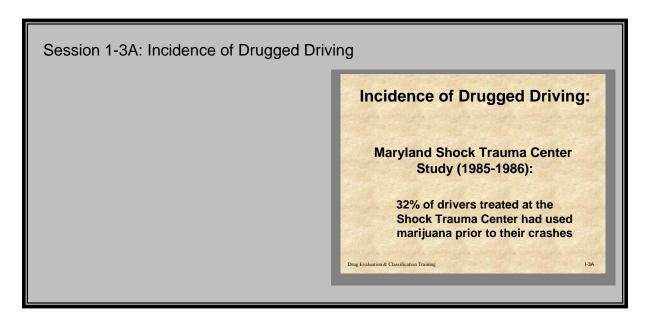
Welcome to the seven day DRE School.



## **Ultimate Goal**

The goal of this school is simple:

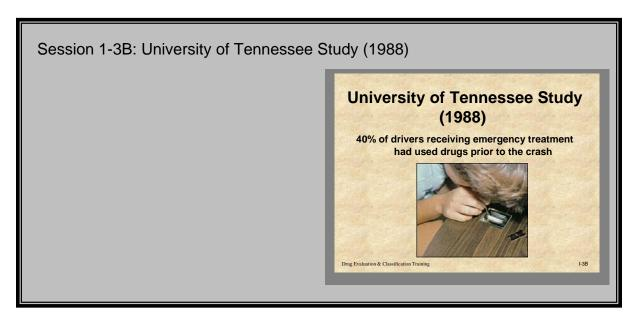
 To help you prevent crashes, deaths and injuries caused by drug impaired drivers.



## Incidence of Drugged Driving

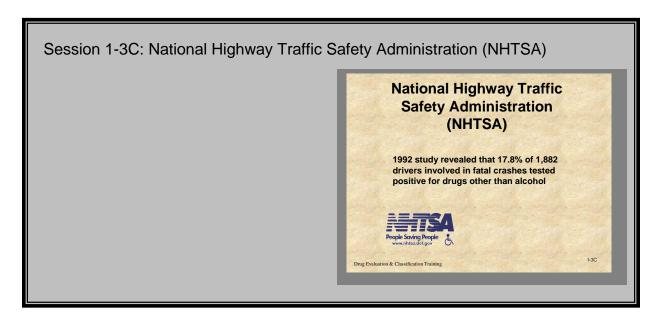
Maryland Shock Trauma Center study (1985 – 1986).

• 32% of drivers treated at the Shock Trauma Center had used marijuana prior to their crashes.




University of Tennessee study (1988).

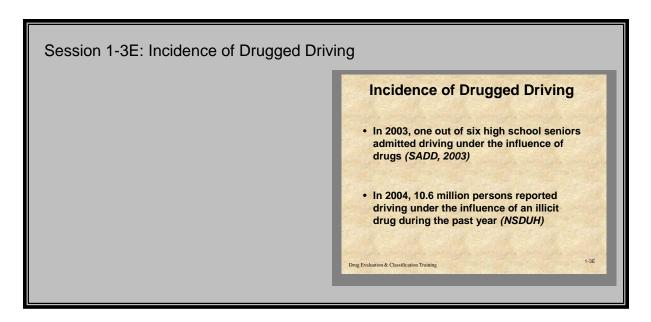
• 40% of drivers treated at Trauma Center for crash injuries had drugs other than alcohol in them.



NHTSA (1992) - 17.8% of 1,882 operators involved in fatal crashes from thirteen sites tested positive for drugs other than alcohol.



The results of blood or urine tests from 370 fatally injured drivers in Washington revealed that marijuana was the most encountered drug (12%), followed by benzodiazepines (5%), cocaine (4.8%) and amphetamines (4.8%).



In 2003, one out of six high school seniors admitted driving under the influence of drugs.

In 2004, 10.6 million people reported driving under the influence of an illicit drug during the past year.

We can do something to remove drugged drivers from our roads.

- The Drug Evaluation and Classification (DEC) Program is based on solid medical and scientific facts.
- The validity of the Drug Evaluation and Classification (DEC) Program has been tested in carefully controlled research in both the laboratory and the field.

By enrolling in Drug Recognition Expert (DRE) training, you have become part of an elite international program.

- DREs form one of the tightest knit fraternities in law enforcement.
- DREs from many agencies and from many parts of the country work closely together to share information and other resources, and to maintain the highest standards of quality.
- Each of you was selected to receive this training because you were recognized by your department as a skilled and dedicated law enforcement professional.
- Your instructors welcome you to this school and are proud to have you here, and we're sure that you are proud to be here.

#### B. Introductions

### Introduction of Representatives of Host Agencies and Other Dignitaries

The introductions of dignitaries, and their welcoming remarks, must be kept brief; no more than 10 minutes can be devoted to this.

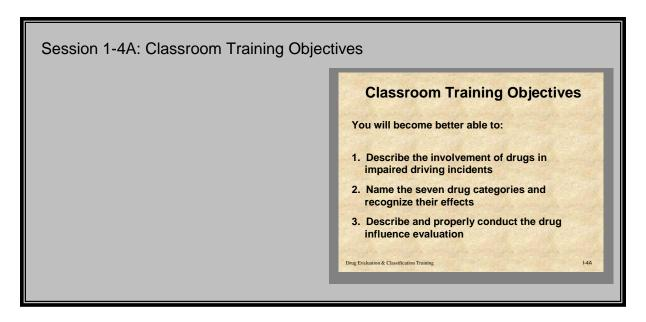
## *Introduction of faculty*

The lead off instructors should mention the names and agency affiliations of all other instructors, asking each to stand as their name is called.

#### Student introductions

Whenever possible, the instructor should consider using creative and innovative icebreaking techniques. At a minimum, instruct each student to stand and give their name, agency affiliation and experience.

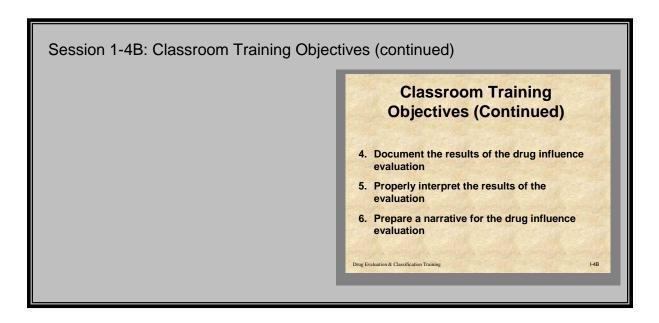
## C. Objectives



## Classroom Training Objectives

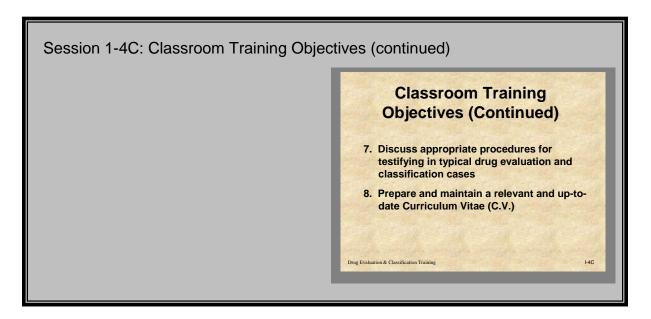
If you successfully complete this School, you will be able to:

- Describe the involvement of drugs in impaired driving incidents.
- Name the seven categories of drugs and recognize their effects.
- Describe and properly conduct the drug influence evaluation.



Document the results of the drug influence evaluation.

- Properly interpret the results of the evaluation.
- Prepare a narrative Drug Influence Report.



- Testify clearly and convincingly in drug evaluation cases.
- Maintain an up-to-date DRE Curriculum Vitae (C.V.).

Every DRE needs to be able to do these eight things.

Before you can be certified as a DRE, you will have to demonstrate that you can do each of these things.

## D. Overview of Content and Schedule

Refer to wall charts in previewing the content topics. Give a brief overview of the contents covered under each major topic.

## Major Content Topics

- Drugs in society and in vehicle operation.
- Development and effectiveness of the Drug Evaluation and Classification (DEC) Program.
- Overview of the DEC Procedures.
- Eye Examinations (a major component of the DEC procedures).

- Physiology and Drugs.
- Vital signs examinations (a major component of the DEC procedures).
- The seven categories of drugs.
- The Physician's Desk Reference (PDR) and other reference sources.
- Interviewing suspects (a major component of the DEC procedures).
- Curriculum Vitae (C.V.) preparation and maintenance.
- Case preparation and testimony.
- Classifying a suspect (interpreting and documenting the results of an examination).

Solicit students' questions concerning the content topics.

## Hands-On Practice Sessions

Refer to the wall chart outlining practice sessions.

Emphasize that hands on practice is the principal learning activity of the course.

Eye Examinations Practice:

Nystagmus, Lack of Convergence, Pupil Size, and Reaction to Light

Alcohol Workshop:

- Psychophysical testing practice
- Point out that volunteer drinkers from outside the class will be recruited for this session.

Practicing interpretation of the examination results:

 Point out that several sessions will be devoted to this allowing the students to review drug evaluation reports and identify the probable drug category or combinations of categories.

Vital signs examinations

Pulse, Blood Pressure

Practicing administration of the drug influence evaluation:

Point out that several sessions will be devoted to this. In each, students will
practice administering the drug influence examinations to each other. No
hands-on practice with actual drugged subjects is included in the classroom
portion of DRE training.

Simulated drug impaired subject examinations:

 Point out that students will work in teams to conduct and document examinations of instructors who will be simulating the indicators of drugimpaired subjects.

Solicit students' questions concerning the hands-on practice sessions.

### Course Schedule

- Refer students to the schedule shown in their manuals.
- Give a brief overview of the schedule of sessions.

Solicit students' questions concerning the schedule.

## E. Overview of Student Manual

Make sure each student has a copy of the student manual. The student manual is the basic reference document for this course.

The manual contains a summary of presentations made by instructors throughout the classroom training.

The manual includes a set of "class notes" for every session in the course.

- Point out that the student manual has a separate chapter, or section, for each session of the course.
- Instruct students to open their manuals to Session I, and briefly review the content of that section of the manual, to illustrate how the document is organized.

Students are expected to use the manual to review the material covered in class.

• Encourage students to read the appropriate student manual sessions prior to each day's classes.

The manual should also be used to preview the class sessions.

By taking good notes, and by studying the manual carefully, students should have no trouble in passing the course.

Remind students that there will be numerous quizzes during the class.

At the conclusion of the classroom training, the student must pass the written test with a score of 80% or better in order to progress to the certification phase.

### F. Administrative Matters

### <u>Logistics</u>

Completion of registration forms, travel vouchers, etc.

### Attendance

Mandatory attendance at all sessions of this school.

 Emphasize that, if a student misses any portion of this school, he or she must make up the deficiency via after hours tutoring before beginning certification training.

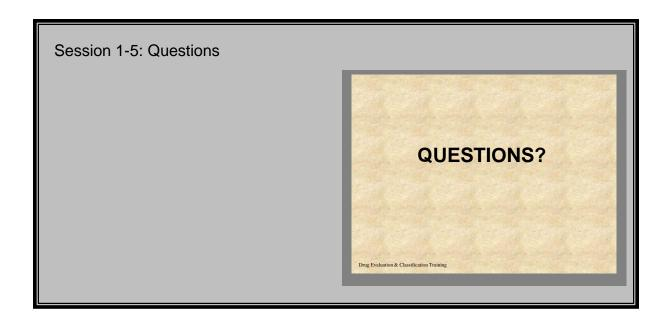
### Facilities

Locations of restrooms, lunchrooms, etc

### Pre-test

Hand out pre-tests.

- Emphasize that the pre-test scores do not affect passage of this course, nor will the pre-test be a part of the students' permanent record. Allow 10 minutes for the students to complete, then collect the pre-tests.
- Point out to the students that they will find a "clean" copy of the pre-test at the end of Section I of their student's manual. Inform students to use the pre-test as a study guide while they progress through the course.



#### DRUG EVALUATION AND CLASSIFICATION PROGRAM

### **GLOSSARY OF TERMS**

### ACCOMMODATION REFLEX

The adjustment of the eyes for viewing at various distances. Meaning the pupils will automatically constrict as objects move closer and dilate as objects move further away.

### ADDICTION

Habitual, psychological, and physiological dependence on a substance beyond one's voluntary control.

#### ADDITIVE EFFECT

One mechanism of polydrug interaction. For a particular indicator of impairment, two drugs produce an additive effect if they both affect the indicator in the same way. For example, cocaine elevates pulse rate and PCP also elevates pulse rate. The combination of cocaine and PCP produces an additive effect on pulse rate.

### AFFERENT NERVES

See: "Sensory Nerves."

### ALKALOID

A chemical that is found in, and can be physically extracted from, some substance. For example, morphine is a natural alkaloid of opium. It does not require a chemical reaction to produce morphine from opium.

### ANALGESIC

A drug that relieves or allays pain.

### ANALOG (of a drug)

An analog of a drug is a chemical that is very similar to the drug, both in terms of molecular structure and in terms of psychoactive effects. For example, the drug Ketamine is an analog of PCP.

#### ANESTHETIC

A drug that produces a general or local insensibility to pain and other sensation.

### ANTAGONISTIC EFFECT

One mechanism of polydrug interaction. For a particular indicator of impairment, two drugs produce an antagonistic effect if they affect the indicator in opposite ways. For example, heroin constricts pupils while cocaine dilates pupils. The combination of heroin and cocaine produces an antagonistic effect on pupil size. Depending on how much of each drug was taken, and on when they were taken, the suspect's pupils could be constricted, or dilated, or within the normal range of size.

#### **ARRHYTHMIA**

An abnormal heart rhythm.

### **ARRHYTHMIA**

An abnormal heart rhythm.

#### ARTERY

The strong, elastic blood vessels that carry blood away the heart.

### ATAXIA

A blocked ability to coordinate movements. A staggering walk and poor balance may be caused by damage to the brain or spinal cord. This can be the result of trauma, birth defect, infection, tumor, or drug use.

### **AUTONOMIC NERVE**

A motor nerve that carries messages to the muscles and organs that we do not consciously control. There are two kinds of autonomic nerves, the sympathetic nerves and parasympathetic nerves.

### **AXON**

The part of a neuron (nerve cell) that sends out a neurotransmitter.

### BAC

(Blood Alcohol Concentration) - The percentage of alcohol in a person's blood.

#### **BrAC**

(Breath Alcohol Concentration) - The percentage of alcohol in a person's blood as measured by a breath testing device.

### **BLOOD PRESSURE**

The force exerted by blood on the walls of the arteries. Blood pressure changes continuously, as the heart cycles between contraction and expansion.

## **BRADYCARDIA**

Abnormally slow heart rate; pulse rate below the normal range.

### **BRADYPNEA**

Abnormally slow rate of breathing.

### **BRUXISM**

Grinding the teeth. This behavior is often seen in person who are under the influence of cocaine or other CNS Stimulants.

#### **CANNABIS**

This is the drug category that includes marijuana. Marijuana comes primarily from the leaves of certain species of Cannabis plants that grow readily all over the temperate zones of the earth. Hashish is another drug in this category, and consists of the compressed leaves from female Cannabis plants. The active ingredient in both Marijuana and Hashish is a chemical called delta-9 tetrahydrocannabinol, usually abbreviated THC.

#### CARBOXY THC

A metabolite of THC (tetrahydrocannabinol).

### CHEYNE- STOKES RESPIRATION

Abnormal pattern of breathing. Marked by breathlessness and deep, fast breathing.

## CNS (Central Nervous System)

A system within the body consisting of the brain, the brain stem, and the spinal cord.

#### CNS DEPRESSANTS

One of the seven drug categories. CNS Depressants include alcohol, barbiturates, anti-anxiety tranquilizers, and numerous other drugs.

### **CNS STIMULANTS**

One of the seven drug categories. CNS Stimulants include Cocaine, the Amphetamines, Ritalin, Preludin, and numerous other drugs.

## **CONJUNCTIVITIS**

An inflammation of the mucous membrane that lines the inner surface of the eyelids caused by infection, allergy, or outside factors. May be bacterial or viral. Persons suffering from conjunctivitis may show symptoms in one eye only. This condition is commonly referred to as "pink eye", a condition that could be mistaken for the bloodshot eyes produced by alcohol or Cannabis.

## **CONVERGENCE**

The "crossing" of the eyes that occurs when a person is able to focus on a stimulus as it is pushed slowly toward the bridge of their nose. (See, also, "Lack of Convergence".)

### CRACK/ROCK

Cocaine base, appears as a hard chunk form resembling pebbles or small rocks. It produces a very intense, but relatively short duration "high".

### **CURRICULUM VITAE**

A written summary of a person's education, training, experience, noteworthy achievements and other relevant information about a particular topic.

#### CYCLIC BEHAVIOR

A manifestation of impairment due to certain drugs, in which the suspect alternates between periods (or cycles) of intense agitation and relative calm. Cyclic behavior, for example, sometimes will be observed in persons under the influence of PCP.

#### **DELIRIUM**

A brief state characterized by incoherent excitement, confused speech, restlessness, and possible hallucinations.

### **DENDRITE**

The part of a neuron (nerve cell) that receives a neurotransmitter.

### DIACETYL MORPHINE

The chemical name for Heroin.

### DIASTOLIC

The lowest value of blood pressure. The blood pressure reaches its diastolic value when the heart is fully expanded, or relaxed (Diastole).

### **DIPLOPIA**

Double vision.

### DISSOCIATIVE ANESTHETICS

One of the seven drug categories. Includes drugs that inhibits pain by cutting off or disassociating the brain's perception of pain. PCP and it's analogs are considered Dissociative Anesthetics.

### DIVIDED ATTENTION

Concentrating on more than one thing at a time. The four psychophysical tests used by DREs require the suspect to divide attention.

## DOWNSIDE EFFECT

An effect that may occur when the body reacts to the presence of a drug by producing hormones or neurotransmitters to counteract the effects of the drug consumed.

### **DRUG**

Any substance that, when taken into the human body, can impair the ability of the person to operate a vehicle safely.

### DYSARTHIA

Slurred speech. Difficult, poorly articulated speech.

### DYSPNEA et. al.

Shortness of breath.

#### **DYSMETRIA**

An abnormal condition that prevents the affected person from properly estimating distances linked to muscular movements.

### **DYSPHORIA**

A disorder of mood. Feelings of depression and anguish.

### EFFERENT NERVES

See: "Motor Nerves".

#### ENDOCRINE SYSTEM

The network of glands that do not have ducts and other structures. They secrete hormones into the blood stream to affect a number of functions in the body.

### **EXPERT WITNESS**

A person skilled in some art, trade, science or profession, having knowledge of matters not within knowledge of persons of average education, learning and experience, may assist a jury in arriving at a verdict by expressing an opinion on a state of facts shown by the evidence and based upon his or her special knowledge. (NOTE: Only the court can determine whether a witness is qualified to testify as an expert.)

#### FLASHBACK

A vivid recollection of a portion of an hallucinogenic experience. Essentially, it is a very intense daydream. There are three types: (1) emotional -- feelings of panic, fear, etc.; (2) somatic -- altered body sensations, tremors, dizziness, etc.; and (3) perceptual -- distortions of vision, hearing, smell, etc.

## **GARRULITY**

Chatter, rambling or pointless speech. Talkative.

### **HALLUCINATION**

A sensory experience of something that does not exist outside the mind, e.g., seeing, hearing, smelling, or feeling something that isn't really there. Also, having a distorted sensory perception, so that things appear differently than they are.

### **HALLUCINOGENS**

One of the seven drug categories. Hallucinogens include LSD, MDMA, Peyote, Psilocybin, and numerous other drugs.

#### HASHISH

A form of cannabis made from the dried and pressed resin of a marijuana plant.

#### HASH OIL

Sometimes referred to as "marijuana oil" it is a highly concentrated syrup-like oil extracted from marijuana. It is normally produced by soaking marijuana in a container of solvent, such as acetone or alcohol for several hours and after the solvent has evaporated, a thick syrup-like oil is produced with a THC content generally ranging from 8 to 20 percent.

### **HEROIN**

A powerful and widely-abused narcotic analgesic that is chemically derived from morphine. The chemical, or generic name of heroin is "diacetyl morphine".

### **HIPPUS**

A rhythmic change in the pupil size of the eyes, as they dilate and constrict when observed in darkness independent of changes in light intensity, accommodation (focusing), or other forms of sensory stimulation. Normally only observed with specialized equipment.

### **HOMEOSTASIS**

The dynamic balance, or steady state, involving levels of salts, water, sugars, and other materials in the body's fluids.

## HORIZONTAL GAZE NYSTAGMUS (HGN)

Involuntary jerking of the eyes occurring as the eyes gaze to the side.

### **HORMONES**

Chemicals produced by the body's endocrine system that are carried through the blood stream to the target organ. They exert great influence on the growth and development of the individual, and that aid in the regulation of numerous body processes.

## HYDROXY THC

A metabolite of THC (tetrahydrocannabinol).

## **HYPERFLEXIA**

Exaggerated or over extended motions.

### **HYPERGLYCEMIA**

Excess sugar in the blood.

### **HYPERPNEA**

A deep, rapid or labored breathing.

### **HYPERPYREXIA**

Extremely high body temperature.

#### **HYPERREFLEXIA**

A neurological condition marked by increased reflex reactions.

### **HYPERTENSION**

Abnormally high blood pressure. Do not confuse this with hypotension.

### **HYPOGLYCEMIA**

An abnormal decrease of blood sugar levels.

### **HYPOPNEA**

Shallow or slow breathing.

### **HYPOTENSION**

Abnormally low blood pressure. Do not confuse this with hypertension.

#### **HYPOTHERMIA**

Decreased body temperature.

#### ICE

A crystalline form of methamphetamine that produces a very intense and fairly long-lasting "high".

#### **INHALANTS**

One of the seven drug categories. The inhalants include volatile solvents (such as glue and gasoline), aerosols (such as hair spray and insecticides) and anesthetic gases (such as nitrous oxide).

### **INSUFFLATION**

See "snorting".

## INTEGUMENTARY SYSTEM

The skin and accessory structures, hair and nails. Functions include protection, maintenance of body temperature, excretion of waste, and sensory perceptions.

### **INTRAOCULAR**

"Within the eyeball".

#### KOROTKOFF SOUNDS

A series of distinct sounds produced by blood passing through an artery, as the external pressure on the artery drops from the systolic value to the diastolic value.

## LACK OF CONVERGENCE

The inability of a person's eyes to converge, or "cross" as the person attempts to focus on a stimulus as it is pushed slowly toward the bridge of his or her nose.

#### **MARIJUANA**

Common term for the Cannabis Sativa plant. Usually refers to the dried leaves of the plant. This is the most common form of the cannabis category.

### **MARINOL**

A drug containing a synthetic form of THC (tetrahydrocannabinol). Marinol belongs to the cannabis category of drugs, but marinol is not produced from any species of cannabis plant.

### **METABOLISM**

The sum of all chemical processes that take place in the body as they relate to the movements of nutrients in the blood after digestion, resulting in growth, energy, release of wastes, and other body functions. The process by which the body, using oxygen, enzymes and other internal chemicals, breaks down ingested substances such as food and drugs so they may be consumed and eliminated. Metabolism takes place in two phases. The first step is the constructive phase (anabolism) where smaller molecules are converted to larger molecules. The second steps is the destructive phase (catabolism) where large molecules are broken down into smaller molecules.

#### **METABOLITE**

A chemical product, formed by the reaction of a drug with oxygen and/or other substances in the body.

### **MIOSIS**

Abnormally constricted pupils.

### **MOTOR NERVES**

Nerves that carry messages away from the brain, to be body's muscles, tissues, and organs. Motor nerves are also known as efferent nerves.

### MUSCULAR HYPERTONICITY

Rigid muscle tone.

### **MYDRIASIS**

Abnormally dilated pupils.

## NARCOTIC ANALGESICS

One of the seven drug categories. Narcotic analgesics include opium, the natural alkaloids of opium (such as morphine, codeine and thebaine), the derivatives of opium (such as heroin, dilaudid, oxycodone and percodan), and the synthetic narcotics (such as demerol and numorphan).

#### **NERVE**

A cord-like fiber that carries messages either to or from the brain. For drug evaluation and classification purposes, a nerve can be pictured as a series of "wire-like" segments, with small spaces or gaps between the segments.

#### **NEURON**

A nerve cell. The basic functional unit of a nerve. It contains a nucleus within a cell body with one or more axons and dendrites.

### **NEUROTRANSMITTER**

Chemicals that pass from the axon of one nerve cell to the dendrite of the next cell, and that carry messages across the gap between the two nerve cells.

#### NULL EFFECT

One mechanism of polydrug interaction. For a particular indicator of impairment, two drugs produce a null effect if <u>neither</u> of them affects that indicator. For example, PCP does not affect pupil size, and alcohol does not affect pupil size. The combination of PCP and alcohol produces a null effect on pupil size.

### **NYSTAGMUS**

An involuntary jerking of the eyes.

### "ON THE NOD"

A semi-conscious state of deep relaxation. Typically induced by impairment due to Heroin or other narcotic analgesic. The suspect's eyelids droop, and chin rests on the chest. Suspect may appear to be asleep, but can be easily aroused and will respond to questions.

#### OVERLAPPING EFFECT

One mechanism of polydrug interaction. For a particular indicator of impairment, two drugs produce an overlapping effect if one of them affects the indicator but the other doesn't. For example, cocaine dilates pupils while alcohol doesn't affect pupil size. The combination of cocaine and alcohol produces an overlapping effect on pupil size: the combination will cause the pupils to dilate.

#### **PALLOR**

An abnormal paleness or lack of color in the skin.

### **PARANOIA**

Mental disorder characterized delusions and the projection of personal conflicts, that are ascribed to the supposed hostility of others.

### **PARAPHERNALIA**

Drug paraphernalia are the various kinds of tools and other equipment used to store, transport or ingest a drug. Hypodermic needles, small pipes, bent spoons, etc., are examples of drug paraphernalia. The singular form of the word is

"paraphernalium". For example, one hypodermic needle would be called a "drug paraphernalium".

### PARASYMPATHETIC NERVE

An autonomic nerve that commands the body to relax and to carry out tranquil activities. The brain uses parasympathetic nerves to send "at ease" commands to the muscles, tissues, and organs.

### PARASYMPATHOMIMETIC DRUGS

Drugs that mimic neurotransmitter associated with the parasympathetic nerves. These drugs artificially cause the transmission of messages that produce lower blood pressure, drowsiness, etc.

## PDR (Physician's Desk Reference)

A basic reference source for drug recognition experts. The PDR provides detailed information on the physical appearance and psychoactive effects of licitly-manufactured drugs.

### **PHENCYCLIDINE**

A contraction of <u>PHENYL CYCLOHEXYL PIPERIDINE</u>, or PCP. Formerly used as a surgical anesthetic, however, it has no current legitimate medical use in humans.

## PHENYL CYCLOHEXYL PIPERIDINE (PCP)

Often called "phencyclidine" or "PCP", it is a specific drug belonging to the Dissociative Anesthetics category.

### **PHYSIOLOGY**

Physiology is the branch of biology dealing with the functions and activities of life or living matter and the physical and chemical phenomena involved.

### **PILOERECTION**

Literally, "hair standing up", or goose bumps. This condition of the skin is often observed in persons who are under the influence of LSD.

## POLY DRUG USE

Ingesting drugs from two or more drug categories.

## **PSYCHEDELIC**

A mental state characterized by a profound sense of intensified or altered sensory perception sometimes accompanied by hallucinations.

## PSYCHOPHYSICAL TESTS

Methods of investigating the mental (psycho-) and physical characteristics of a person suspected of alcohol or drug impairment. Most psychophysical tests employ the concept of divided attention to assess a suspect's impairment.

#### **PSYCHOTOGENIC**

Literally, "creating psychosis" or "giving birth to insanity". A drug is considered to be psychotogenic if persons who are under the influence of the drug become insane, and remain so after the drug wears off.

#### **PSYCHOTOMIMETIC**

Literally, "mimicking psychosis" or "impersonating insanity". A drug is considered to be psychotomimetic if persons who are under the influence of the drug look and act insane while they are under the influence.

### **PTOSIS**

Droopy eyelids.

#### **PULSE**

The expansion and relaxation of the walls of an artery, caused by the surging flow of blood.

### **PULSE RATE**

The number of expansions of an artery per minute.

#### PUPILLARY LIGHT REFLEX

The pupils of the eyes will constrict and dilate depending on changes in lighting.

#### PUPILLARY UNREST

The continuous, irregular change in the size of the pupils that may be observed under room or steady light conditions.

### REBOUND DILATION

A period of pupillary constriction followed by a period of pupillary dilation where the pupil steadily increases in size and does not return to its original constricted size.

### **RESTING NYSTAGMUS**

Jerking of the eyes as they look straight ahead.

### **SCLERA**

A dense white fibrous membrane that, with the cornea, forms the external covering of the eyeball (i.e., the white part of the eye).

### SENSORY NERVES

Nerves that carry messages to the brain, from the various parts of the body, including notably the sense organs(eyes, ears, etc.). Sensory nerves are also known as afferent nerves.

### **SINSEMILLA**

The unpollenated female cannabis plant, having a relatively high concentration of THC.

### **SFST**

Standardized Field Sobriety Testing. There are three SFSTs, namely Horizontal Gaze Nystagmus (HGN), Walk and Turn, and One Leg Stand. Based on a series of controlled laboratory studies, scientifically validated clues of alcohol impairment have been identified for each of these three tests. They are the <u>only</u> Standardized Field Sobriety Tests for which validated clues have been identified.

### **SNORTING**

One method of ingesting certain drugs. Snorting requires that the drug be in powdered form. The user rapidly draws the drug up into the nostril, usually via a paper or glass tube. Snorting is also known as insufflation.

### **SPHYGMOMANOMETER**

A medical device used to measure blood pressure. It consists of an arm or leg cuff with an air bag attached to a tube and a bulb for pumping air into the bag, and a gauge for showing the amount of air pressure being pressed against the artery.

### **STETHOSCOPE**

A medical instrument used, for drug evaluation and classification purposes, to listen to the sounds produced by blood passing through an artery.

#### SYMPATHETIC NERVE

An autonomic nerve that commands the body to react in response to excitement, stress, fear, etc. The brain uses sympathetic nerves to send "wake up calls" and "fire alarms" to the muscles, tissues and organs.

## SYMPATHOMIMETIC DRUGS

Drugs that mimic the neurotransmitter associated with the sympathetic nerves. These drugs artificially cause the transmission of messages that produce elevated blood pressure, dilated pupils, etc.

## SYNAPSE (or Synaptic Gap)

The gap or space between two neurons (nerve cells).

## **SYNESTHESIA**

A sensory perception disorder, in which an input via one sense is perceived by the brain as an input via another sense. An example of this would be a person "hearing" a phone ring and "seeing" the sound as a flash of light. Synesthesia sometimes occurs with persons under the influence of hallucinogens.

### SYSTOLIC

The highest value of blood pressure. The blood pressure reaches its systolic value when the heart is fully contracted (systole), and blood is sent surging into the arteries.

#### **TACHYCARDIA**

Abnormally rapid heart rate; pulse rate above the normal range.

## **TACHYPNEA**

Abnormally rapid rate of breathing.

## THC (Tetrahydrocannabinol)

The principal psychoactive ingredient in drugs belonging to the cannabis category.

### **TOLERANCE**

An adjustment of the drug user's body and brain to the repeated presence of the drug. As tolerance develops, the user will experience diminishing psychoactive effects from the same dose of the drug. As a result, the user typically will steadily increase the dose he or she takes, in an effort to achieve the same psychoactive effect.

### **TRACKS**

Scar tissue usually produced by repeated injection of drugs, via hypodermic needle, along a segment of a vein.

#### VERTICAL GAZE NYSTAGMUS

An involuntary jerking of the eyes (up-and-down) which occurs as the eyes are held at maximum elevation. The jerking should be distinct and sustained.

## **VOIR DIRE**

A French expression literally meaning "to see, to say." Loosely, this would be rendered in English as "To seek the truth," or "to call it as you see it." In a law or court context, one application of voir dire is to question a witness to assess his or her qualifications to be considered an expert in some matter pending before the court.

## **VOLUNTARY NERVE**

A motor nerve that carries messages to a muscle that we consciously control.

### WITHDRAWAL

This occurs in someone who is physically addicted to a drug when he or she is deprived of the drug. If the craving is sufficiently intense, the person may become extremely agitated, and even physically ill.

# SESSION II

DRUGS IN SOCIETY AND IN VEHICLE OPERATION

## SESSION II DRUGS IN SOCIETY AND IN VEHICLE OPERATION

Upon successfully completing this session the student will be able to:

- Define the term "drug" in the context of this course.
- Name the seven major categories of drugs that are relevant to the Drug Evaluation and Classification program.
- State in approximate, quantitative terms the incidence of drug use among various segments of the American public.
- State in approximate, quantitative terms the incidence of drug involvement in motor vehicle crashes and other driving incidents.
- Correctly answer the "topics for study" questions at the end of this session.

### **CONTENT SEGMENTS**

- A. Definition and Categories of Drugs
- B. Incidence and Characteristics of Drug Use in America
- C. Incidence of Drug Impaired Driving

### LEARNING ACTIVITIES

- Instructor Led Presentations
- Reading Assignments

### I. DRUGS IN SOCIETY AND IN VEHICLE OPERATION

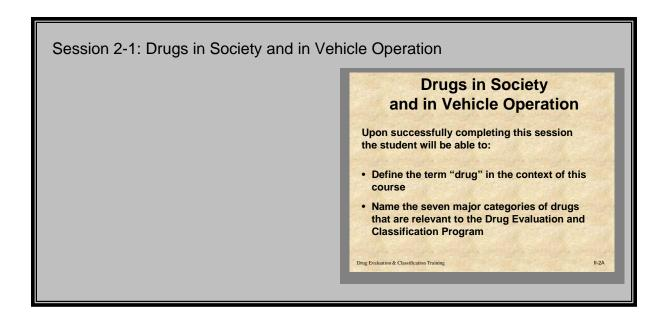
Session 2-1: Drugs in Society and in Vehicle Operation

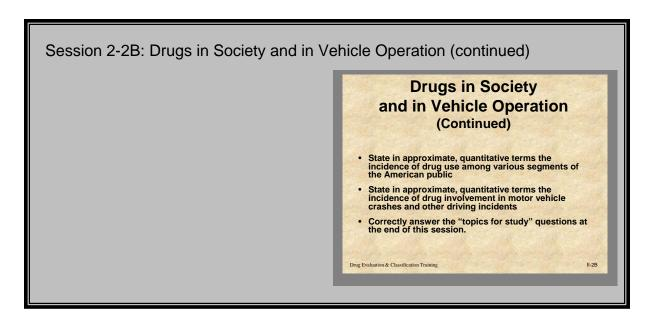
Session II

Drugs in Society and in Vehicle Operation

In the session II

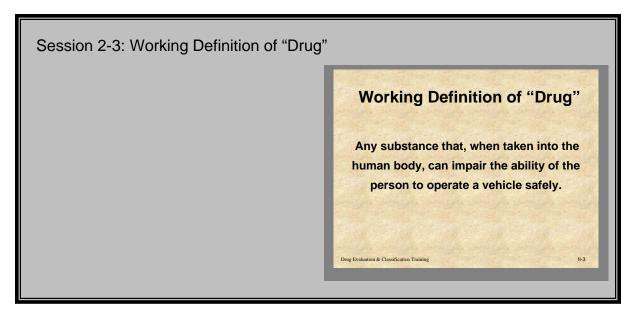
In the session I





Briefly review the objectives, content and activities of this session.

## A. Definition and Categories of Drugs



• Instructor, if this has been covered in the Pre-School, pose this question - "What is our working definition of the word "drug"; and proceed to number 2.

Pose this question to the students.

• Solicit several responses.

What do we mean by the word "drug"?

Medicines? Are all drugs medicines? Are all medicines drugs?

- Narcotics? Are all drugs Narcotics?
- Habit forming substances? Are all drugs habit forming? Are all habit forming substances drugs.

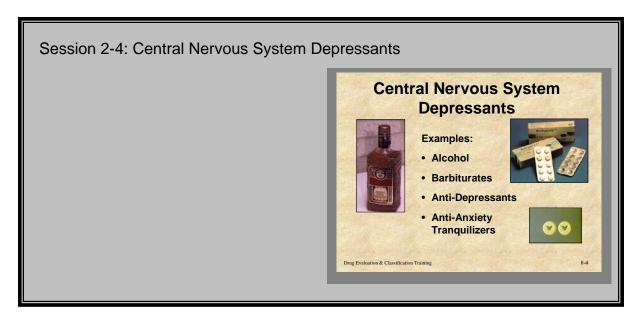
A simple, law enforcement oriented definition.

This definition is derived from the California Vehicle Code.

- "Any substance that, when taken into the human body, can impair the ability of the person to operate a vehicle safely."
- Point out that this definition excludes many substances that physicians, chemists, etc. might consider to be "drugs," e.g., antibiotics, Novocain, vitamins, etc. It also includes some substances that aren't normally thought of as "drugs," such as model airplane glue, insecticides, etc.

Within this simple, law enforcement oriented definition, there are seven categories of drugs.

- Each category consists of substances that impair a person's ability to drive.
- The categories differ from one another in terms of how they impair driving ability and in terms of the kinds of impairment they cause.
- Because the categories produce different types of impairment, they generate different signs and symptoms.
- With training and practice, you will be able to recognize the different signs of drug influence and determine which category is causing the impairment you observe in a subject.



### Central Nervous System Depressants

Ask students: "What are the seven categories of drugs?"

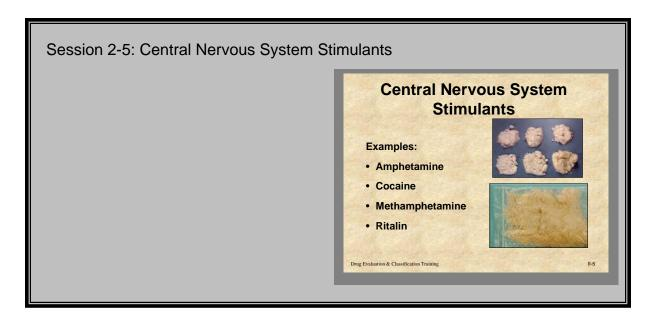
Write the names of the categories on the dry erase board or flip-chart as they are mentioned by the students.

The category of CNS Depressants includes some of the most commonly abused drugs.

- Point out that tens of millions of prescriptions for such drugs are written in this country each year.
- Alcohol remains the most familiar drug. In 2002, 51% of person aged 12 or older were current drinkers.
  - o Source: The USDUH Report, (December 12, 2003).

Depressants slow down the operation of the Central Nervous System (i.e., the brain, brain stem and spinal cord).

- cause the user to react more slowly.
- cause the user to process information more slowly.
- relieve anxiety and tension.
- induce sedation, drowsiness and sleep.
- in high doses, CNS Depressants will produce general anesthesia.
  - o i.e., depress the brain's ability to sense pain.
- in very high doses, induce coma and death.



## Central Nervous System Stimulants

CNS Stimulants constitute another widely abused category of drugs.

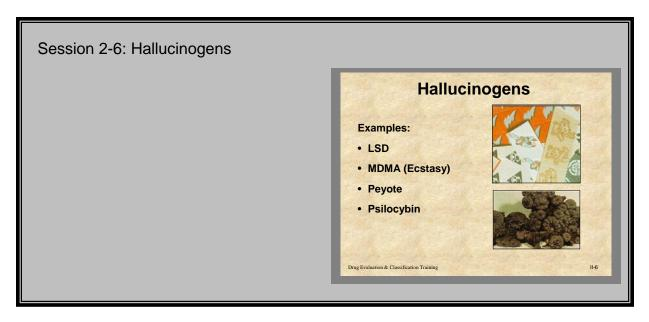
- There appear to be more than two (2) million Cocaine users in the U.S.
  - o Source: NSDUH Survey, Dec. 2003.
- Cocaine is one of the most frequently reported drugs in overdose cases treated at hospital emergency rooms.
  - o Estimates of drug use vary widely, especially for illicit drugs such as Cocaine, Methamphetamines, etc.
- In 2003, 20.8 million Americans aged 12 or older admitted using prescription type stimulants non-medically at least once in their lifetime.
  - o Source: February 2005, National Survey on Drug Use and Health.
- More than 12 million people aged 12 or older (5.3%) reported they had used methamphetamines at least once in their lifetime.
  - o Source: 2002 National Survey on Drug Use and Health.

CNS Stimulants speed up the operation of the central nervous system, and of the various bodily functions controlled by the Central Nervous System.

- cause the user to become hyperactive, extremely talkative.
- speech may become rapid and repetitive.

- heart rate increases.
- blood pressure increases.
- body temperature rises, user may become excessively sweaty.
- induce emotional excitement, restlessness, irritability.
- can induce cardiac arrhythmia (abnormal beating of the heart), cardiac seizures and death.

Remind students of well-known athletes and others who have died because of Cocaine abuse.



### *Hallucinogens*

Hallucinations are also widely abused.

Point out that LSD and Peyote are only two examples of Hallucinogens.
 There are many other Hallucinogens.

In recent years, significant increases in the abuse of both LSD and "Ecstasy" (MDMA) have been reported.

Hallucinogens create perceptions that differ from reality.

These perceptions are often very distorted, so that the user sees, hears, and smells things in a way quite different from how they really look, sound, and smell.

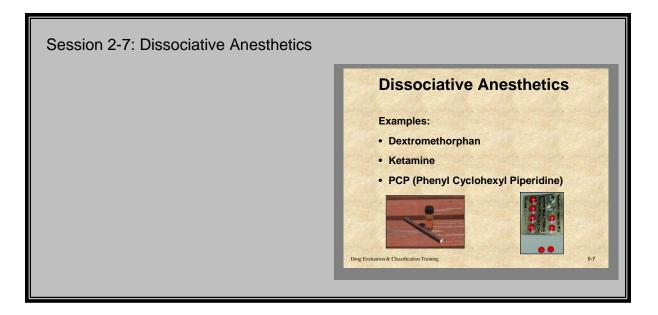
Hallucinogens cause the nervous system to send strange or false signals to the brain.

Clarification: Hallucinogens confuse the Central Nervous System (as well as speeding it up, like CNS Stimulants).

- Produce sights, sounds, odors, feelings and tastes that aren't real.
- Induce a temporary condition very much like psychosis or insanity.
- Can create a "mixing" of sensory modalities, so that the user "hears colors," "sees music."

Point out that this mixing of the senses is called Synesthesia.

Point out that, with all of these false, and distorted perceptions, a person under the influence of hallucinogens would be a very unsafe driver.



### <u>Dissociative Anesthetics</u>

 Point out that this category was changed from PCP to Dissociative Anesthetics in 2005.

PCP, it's analogs and Dextromethorphan are examples of Dissociative Anesthetics. PCP is considered by the medical community to be a Hallucinogen. However, because of the symptomology it presents, it is in a separate category.

- Point out that people under the influence of Dissociative Anesthetics may exhibit a combination of the signs associated with Hallucinogens, CNS Stimulants, and Depressants.
- Phencyclidine is a short form of the chemical name <u>Phenyl Cyclohexyl Piperdine</u>, from which we get the abbreviation "PCP."

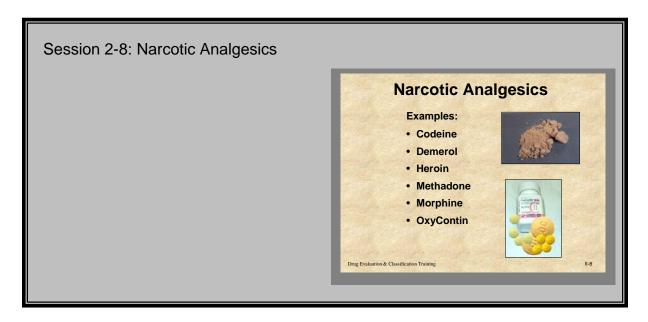
PCP is a synthetic drug, i.e., it does not occur naturally but must be produced in a laboratory-like setting.

 Point out that PCP has many analogs, or "chemical cousins" that are very similar to PCP in chemical structure, and that produce essentially the same effects.

Analogs of PCP include Ketamine, Ketalar and Ketajet.

PCP is also a very powerful pain killer, or anesthetic.

- Point out that the reason PCP is a Dissociative Anesthetic is because it "separates" the user from any sensation of pain without making him or her unconscious.
- Dextromethorphan (DXM) is found in many over-the-counter anti-tussive cold medications such as Robitussin, Coricidin Cough and Cold, and Dimetapp. DXM is typically abused by school age children, teenagers or young adults to achieve impairment.
- DXM is normally used in liquid or pill form.
- In high doses, DXM impairment is similar to the effects of PCP or Hallucinogens.



### Narcotic Analgesics

There are two subcategories of Narcotic Analgesics.

Opiates are derivatives of Opium.

- Point out that Morphine and Codeine are examples of Opiates.
- Synthetics are produced chemically in the laboratory. The synthetics are not derived in any way from Opium, but produce similar effects.
- Point out that Methadone is an example of a Synthetic Narcotic.

The word "Analgesic" means pain killer. All of the drugs in this category reduce the person's reaction to pain.

Heroin is one of the most commonly abused of the Narcotic Analgesics.

Heroin is highly addictive.

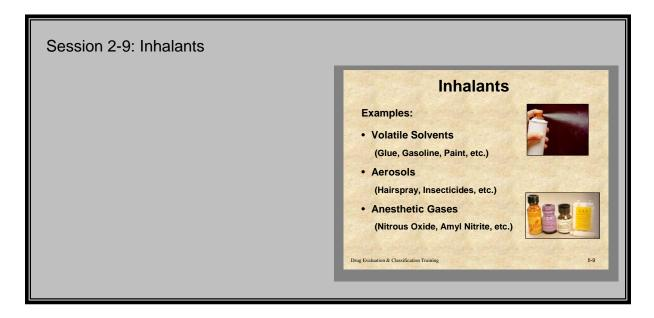
• Many addicts support their habit by stealing property and converting it to cash.

In addition to reducing pain, Narcotic Analgesics produce euphoria, drowsiness, apathy, lessened physical activity and sometimes impaired vision.

Persons under the influence of Narcotic Analgesics often pass into a semi-conscious type of sleep or near-sleep.

- Point out that this condition is often called being "on the nod."
- They often are sufficiently alert to respond to questions effectively.

Higher doses of Narcotic Analgesics can induce coma, respiratory failure and death.



## <u>Inhalants</u>

Inhalants are the fumes of certain substances. Inhalant abuse is on the rise.

These substances are found in many common products.


- gasoline
- oil-based paints
- glue
- aerosol cans
- varnish remover
- cleaning fluids
- etc.

Different Inhalants produce different effects.

- Many produce effects similar to those of CNS Depressants.
- A few produce stimulant-like effects.
- Some produce hallucinogenic effects.

The Inhalant abuser's attitude and demeanor can vary from inattentive, stuporous and passive to irritable, violent and dangerous.

The abuser's speech will often be slow, thick and slurred.



### Cannabis

The category "Cannabis" includes the various forms and products of the Cannabis Sativa plant and other species of Cannabis plants.

Write "Cannabis Sativa" on the dry erase board or flip-chart.

The primary active ingredient in Cannabis products is the substance known as "Delta-9 Tetrahydrocannabinol," or "THC."

Write " $\triangle$ -9 THC" on the dry erase board or flip-chart.

Apart from alcohol, Marijuana is the most commonly abused drug in this country.

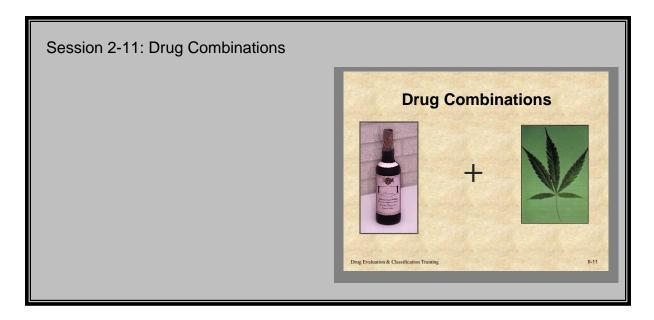
In a household survey in 2002, Marijuana was listed as the most common illicit used drug in the U.S. There were 14.6 million users of marijuana in 2002.

• Source: National Household Drug Use and Health Survey, 2002.

Cannabis appears to interfere with the attention process. Drivers under the influence of Marijuana often do not pay attention to their driving.

• Point out that divided attention Standardized Field Sobriety Tests usually disclose some of the best evidence of Cannabis impairment.

Cannabis also produces a distortion of the user's perception of time, an increased heart rate (often over 100 beats per minute) and reddening of the eyes.



## **Drug Combinations**

Many drug users appear to be "chemical gluttons." They often ingest drugs from two or more drug categories.

The term for this is "polydrug use."

• "poly" is the Greek prefix for "many."

## Write "polydrug use" on the dry erase board or flip-chart.

Some very common examples of polydrug use include:

- Alcohol with virtually any other drug
- Marijuana and PCP
  - o Point out that a common way to ingest PCP is to sprinkle it on a Marijuana "joint" and smoke it.
- Cocaine and Heroin
  - o Sometimes called a "speedball."
- Heroin and Amphetamine
  - o Sometimes called a "poor man's speedball."
- Heroin and PCP
  - Sometimes called a "fireball."
- "Crack" Cocaine and PCP
  - o This is sometimes called a "space base."
- "Crack" Cocaine and Marijuana
  - o Sometimes called a "primo."
- "Crack" and Methamphetamine
  - o Sometimes called "croak."

Sometimes, people take two different drugs (such as Heroin and Cocaine) that produce some opposite effects.

## Example:

- Heroin tends to lower blood pressure.
- Cocaine tends to elevate blood pressure.

Write on dry erase board or flip-chart: "Polydrug use unique, interactive effects."

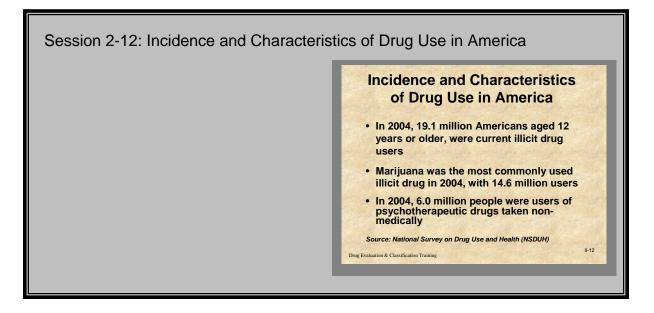
Different drug combinations may produce unique, interactive effects.

When a person has ingested multiple drugs, that person will experience multiple drug effects.

• Note, however, that under proper medical supervision, specific drugs often are used to reverse overdose conditions.

However, it is important to bear in mind that, in a polydrug situation, some of the signs of a particular drug may not be evident even though the person is under the influence of that drug.

## B. Incidence and Characteristics of Drug Use in America



- In 2004, 19.1 million Americans (7.9% of the population) aged 12 years or older were current illicit drug users.
  - Source: Results from the 2004 National Survey on Drug Use and Health: National Findings.
- Marijuana was the most commonly used illicit drug in 2004, with 14.6 million.
  - Source: Results from the 2004 National Survey on Drug Use and Health: National Findings.

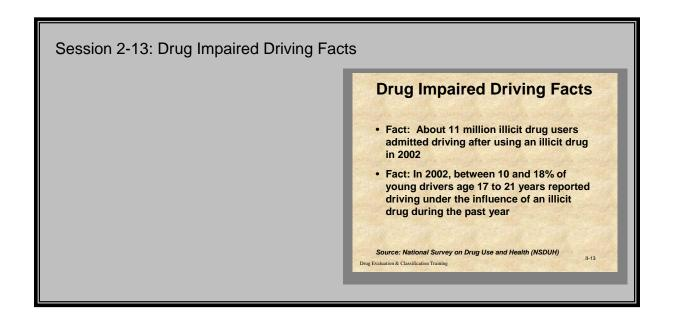
- In 2004, 6.0 million people were users of psychotherapeutic drugs taken nonmedically.
  - Source: Results from the 2004 National Survey on Drug Use and Health: National Findings.
- In 2004, an estimated 2 million person were current Cocaine users.
  - Source: Results from the 2004 National Survey on Drug Use and Health: National Findings.
- In 2004, there were an estimated 166,000 users of Heroin.
  - o Source: Results from the 2004 National Survey on Drug Use and Health: National Findings.
- In 2004, 1.9 million people aged 12 or older used OxyContin non-medically.
  - Source: Results from the 2004 National Survey on Drug Use and Health: National Findings.

## C. Incidence of Drug Impaired Driving

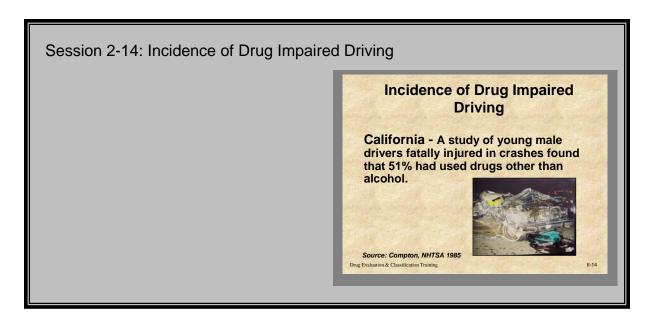
Accurate data on the frequency with which people drive while under the influence of drugs is somewhat limited.

This is due to the various reasons that include:

- Many impaired drivers are never detected.
- Many drug users also consume alcohol, when they <u>are</u> stopped for impaired driving they may be arrested (and tabulated in statistics) as <u>alcohol</u> impaired drivers only.
- When they are involved in crashes, they may not be tested for drugs.

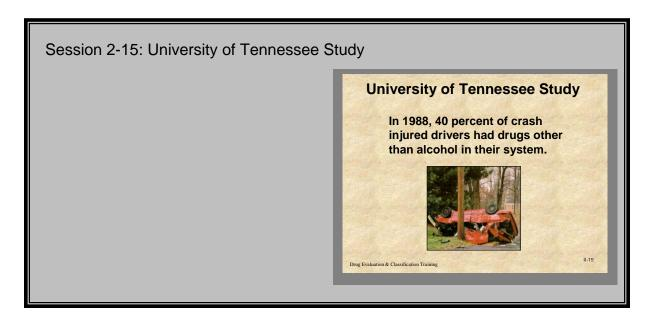


- Fact: In 2002, about 11 million illicit drug users admitted driving after using an illicit drug.
  - o National Survey on Drug Use and Health (NSDUH), September 2003.



Fact: A study in California of young male (15-34 years old) drivers killed in crashes in the early 1980's revealed that more than half (51%) tested positive for drugs other than alcohol. The most prevalent drug (other than alcohol) was Cannabis at 37%. Thirty percent (30%) of all cases had both alcohol and Cannabis.

 Source: Compton, R. and Anderson, T., The Incidence of Driving Under the Influence of Drugs: 1985. National Highway Traffic Safety Administration, 1985.



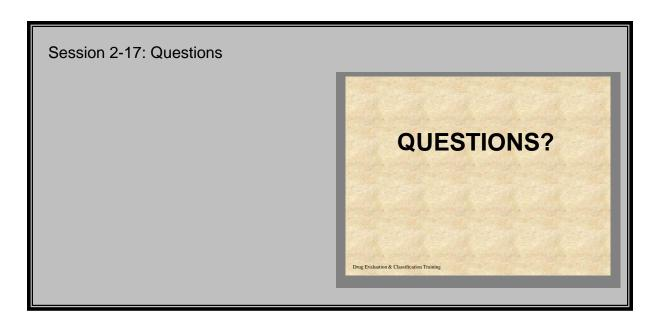
- Fact: University of Tennessee (1988) found 40% of crash injured drivers had drugs other than alcohol in them.
- Fact: A study completed in 2000, of 880 crash injured drivers in Rochester, New York, found that 33% had used drugs.
  - o Research Accident Investigation Team, Department of Community and Preventative Medicine, University of Rochester.
- Fact: A NHTSA study of various locations in seven states revealed that alcohol was present in more than 50% of the drivers. Drugs other than alcohol were present in 18% of the drivers.
  - o Source: NHTSA: 1993 Traffic Tech.

# Session 2-16: 2007 National Roadside Survey of Alcohol and Drug Use by Drivers 2007 National Roadside Survey of Alcohol and Drug Use by Drivers Approximately 11,000 Drivers tested in 60 locations throughout U.S. More nighttime drivers (14.4%) were drug-positive than daytime drivers (11.0%). Nighttime blood tests indicated 13.8% of the drivers were drug-positive. Using combined results of oral fluid and blood tests, 16.3% of the nighttime drivers were drug-positive. Source: NHTSA Drug Evaluation & Cleroffeetien Training

- NHTSA undertook a comprehensive study of the prevalence of potentiallyimpairing drug use by drivers in 2007.
  - o Report: The 2007 National Roadside Survey of Alcohol and Drug Use by Drivers.
- Approximately 11,000 drivers were asked to provide an oral fluid and blood sample. Samples were tested for legal prescription, illegal and OTC products.
- Fact: Based on the oral fluid results, more nighttime drivers (14.4% were drug positive than daytime drivers (11.0%).
- Fact: Based on the blood test results administered only at nighttime, 13.8% of the drivers were drug-positive.
- Fact: Using the combined results, 16.3% of the nighttime drivers were drugpositive.
  - o Source: NHTSA Traffic Safety Facts, DOT HS 811 175, July 2009.

The facts are unmistakable: Drug use is common among many Americans. So is drug impaired driving.

Consult national and local resources for updated data on drugs and driving.



Solicit students' comments and questions about drugs in society and vehicle operation.

#### TOPICS FOR STUDY

1. What does the term "drug" mean, as it is used in this course?

A drug is any substance that, when taken into the human body, can impair the ability of the person to operate a vehicle safely.

2. What are the seven categories of drugs? To which category does alcohol belong? To which category does Cocaine belong?

CNS Depressants, CNS Stimulants, Hallucinogens, Dissociative Anesthetics, Narcotic Analgesics, Inhalants and Cannabis

3. What does "polydrug use" mean?

Ingesting drugs from two or more drug categories.

4. What is a "Speedball"? What is a "Space Base"?

Cocaine and Heroin; Crack and PCP

5. In the 2007 National Roadside Survey of Alcohol and Drug Use by Drivers, what percentage of nighttime drivers, using both blood tests and oral fluids, tested positive for drugs?

16.3%

# SESSION III

DEVELOPMENT AND EFFECTIVENESS OF THE DRUG EVALUATION AND CLASSIFICATION PROGRAM

# SESSION III DEVELOPMENT AND EFFECTIVENESS OF THE DRUG EVALUATION AND CLASSIFICATION PROGRAM

Upon successfully completing this session the student will be able to:

- State the origin and evolution of the Drug Evaluation and Classification Program.
- Describe research and demonstration project results that validate the effectiveness of the program.
- State the impact of legal precedents established by case law.
- Correctly answer the "topics for study" questions at the end of this session.

# **CONTENT SEGMENTS**

- A. Origin and Evolution of Drug Evaluation & Classification Program
- B. Evidence of Effectiveness
- C. Case Law Review

# LEARNING ACTIVITIES

- Instructor Led Presentations
- Reading Assignments

# I. DEVELOPMENT AND EFFECTIVENESS OF THE DRUG EVALUATION AND CLASSIFICATION PROGRAM

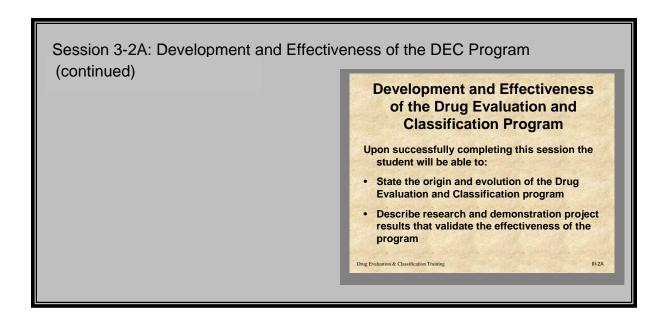
Session 3-1: Development and Effectiveness of the Drug Evaluation

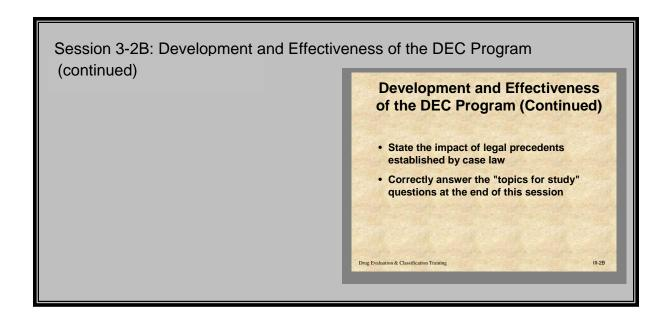
and Classification Program

Session III

Development and Effectiveness of the Drug Evaluation and Classification Program

Classification Program





Briefly review the objectives, content and activities of this session.

# A. Origin and Evolution of the Drug Evaluation and Classification (DEC) Program

The DEC program was developed by personnel of the Los Angeles Police Department.

Write: "LAPD" on dry erase board or flip-chart.

Development of the DEC program began in the early 1970's, in response to a growing awareness that many people apprehended for impaired driving were under the influence of drugs rather than alcohol.

Individuals principally responsible for initiation and development of the program:

- Dick Studdard (Traffic Officer)
- Sergeant Studdard retired from the LAPD in June, 1990.

Sgt. Studdard and his fellow officers often encountered many impaired drivers whose BACs were zero or very low.

They occasionally succeeded in having physicians examine some of these low BAC subjects, resulting in diagnosis of drug influence.

 Note: examining physicians subsequently would be subpoenaed to testify in contested cases. • For various reasons, physicians were often reluctant or unwilling to conduct these examinations and offer opinions.

Some reasons why doctors may be reluctant:

- They typically receive little training in the recognition of specific signs of drug impairment, particularly at street level doses.
- They may not see the subject until hours after the drugs were used, by which time the signs and symptoms often have changed.

As a result, some drivers whom Studdard and other officers were certain were impaired were not prosecuted or convicted for DWI.

Studdard concluded that it was essential to develop diagnostic procedures that officers could use when confronted with persons suspected of drugs.

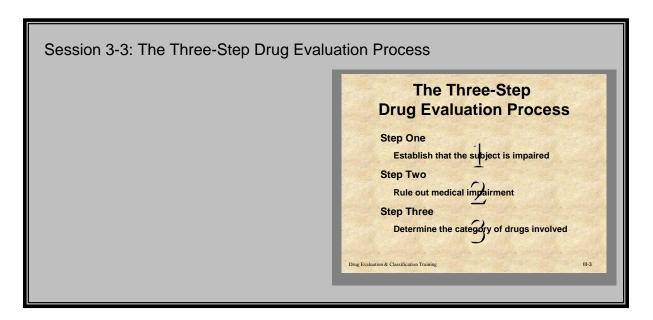
Len Leeds (Narcotics Officer) and deceased in 1995:

- Was approached by Studdard and asked to collaborate in the development of a program.
- Initiated some independent research by consulting with physicians, enrolling in relevant classes, studying text books, technical articles, etc.
- Secured management level support within the department to continue research and program development.

As time went on, many other key persons both within and outside LAPD contributed to the development and refinement of the program.

In 1979, the program was officially recognized by LAPD.

 Note: The LAPD program was referred to as the Drug Recognition Expert (DRE) program.



The DEC program evolved into what is essentially a three-step process.

- First, establish that the subject is impaired and verify that his or her alcohol level is not consistent with the degree of impairment that is evident.
  - o Clarification: the first portion of the drug influence evaluation is devoted principally to Standardized Field Sobriety Testing of the subject, and to the administration of a breath test.
- Inconsistency between the observed impairment and the BAC suggests the presence of some other drug(s), or some other complicating factor such as an illness or injury.
- Second, use some simple diagnostic procedures to determine whether the impairment may stem from illness or injury, requiring prompt medical attention.
- Third, use diagnostic procedures to determine what category (or categories) of drugs are the likely cause of the impairment.

# **Keypoint**

The entire evaluation process is standardized.

- Administered the same way to all subjects.
- Administered the same way by all officers.

#### The Need for Diagnostic Procedures

Pose this question: "Why is it necessary for an officer to use diagnostic procedures to determine the category of drugs causing the impairment?"

Follow-up question: "If we see that a subject is impaired, and the BAC is too low to account for that impairment, why don't we simply obtain a blood sample and ask the laboratory to analyze the sample for all drugs?"

Solicit responses from students.

- One reason for needing the diagnostic procedures is that we may be called upon to submit evidence of an articulable suspicion of drug influence to support our request for a chemical test of the subject.
- Some courts or motor vehicle hearings officers may find that a low BAC result, by itself, does not provide adequate basis for requesting the subject to submit to a 2<sup>nd</sup> chemical test.
- Another reason is that the subject may refuse to submit to the chemical test, denying us of scientific evidence of drug influence. In that case, conviction or acquittal may hinge on the officer's observations and expertise as a DRE.
- A third reason is that chemical tests usually disclose only that the subject has used a particular drug recently. The chemical test usually does not indicate whether the drug is psychoactive at the present time.
- Thus, the DRE procedures are needed to establish that the subject not only has used the drug, but also that he or she is under the influence.
- A fourth reason is that it can be expensive and require a large sample of blood or urine to perform a broad analysis for any or all drugs. Practical constraints require that we be able to point the laboratory technician toward those types of drugs most likely to be found in the sample.

Pose this question: "Are there other toxicological samples that can be obtained for drug analysis by the lab?"

Solicit responses on hair and saliva sampling.

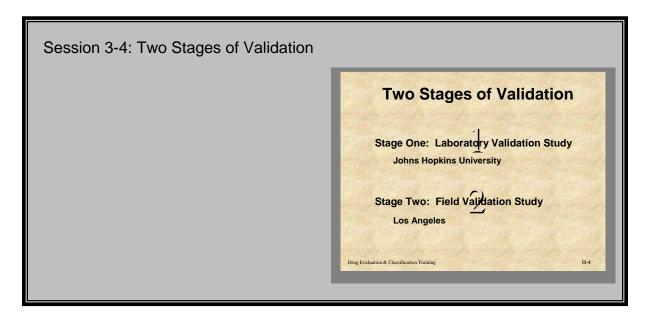
• It is always possible that a person suspected of drug impairment is actually suffering from some medical problem. If a sample is collected, and the subject is not examined by someone who is qualified, evidence of medical problems may not come to light until it is too late.

Solicit students' questions and comments concerning the origin, evolution and need for the Drug Evaluation and Classification program.

# B. Evidence of Program Effectiveness

LAPD began to work with the National Highway Traffic Safety Administration (NHTSA) on issues relating to this program in the early 1970's.

- The first step was to develop and validate a battery of Standardized Field Sobriety Tests for investigating alcohol impaired driving.
- LAPD personnel played a major role in the research that led to the wide spread use of Horizontal Gaze Nystagmus, the Walk and Turn test, and the One Leg Stand test.
- By the early 1980's, NHTSA completed its validation of the standardized tests for alcohol enforcement.
- At this time, NHTSA began to assist LAPD in validating the drug enforcement program.



# Two Stages of Validation

NHTSA assisted LAPD in a two-phase validation study.

- Laboratory validation, using volunteers who ingested selected drugs.
  - o The John Hopkins validation was conducted in 1984.
- Field validation, using persons actually arrested in Los Angeles on suspicion of drug influence.
  - o The LAPD Field validation was conducted in 1985.

#### Laboratory Validation Study

The Laboratory Validation took place at Johns Hopkins University in Maryland.

- The drug examiners were senior DREs from LAPD. The LAPD participants:
  - Dick Studdard
  - o Jerry Powell
  - o Pat Russell
  - Doug Laird
- The laboratory experiments were planned and conducted by researchers from Johns Hopkins.
- Volunteers each took a "pill" and smoked a "cigarette."
- The "pill" contained either no drug (placebo) or one of the following drugs:
  - Secobarbital (CNS Depressant)
  - o Valium (i.e., Diazepam CNS Depressant)
  - o d-amphetamine (CNS Stimulant).

Note: Secobarbital, diazepam and d-amphetamine were the pharmaceuticals used in the study. All were administered in identical gelatin capsules and were not brand name drugs. A common brand name for secobarbital is Seconal; a common brand name for diazepam is Valium and a common brand name for d-amphetamine is Dexedrine.

- The "cigarette" contained either Marijuana or no drug (placebo).
- Neither the volunteers nor the LAPD officers knew what the volunteers had taken.

Note: this condition is known as a "double blind" experiment. The people being tested and the people doing the testing are kept uninformed of the test condition.

• Two different dose levels of Marijuana, Diazepam and d-amphetamine were used.

Clarification: some of the Diazepam and d-amphetamine pills were "weak," some were "strong." Similarly, some of the Marijuana cigarettes were "weak," some "strong." All of the Secobarbital pills were "strong."

#### <u>Instructor Notes</u>

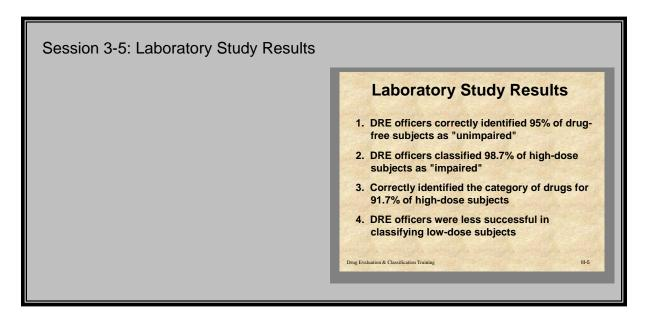
The following is given for your information.

Normal daily doss for the rapeutic purposes:

- Secobarbital: approx. 100 mg.
- Diazepam: 4-40 mg.
- d-amphetamine: 15 mg.

### Doses administered for this study:

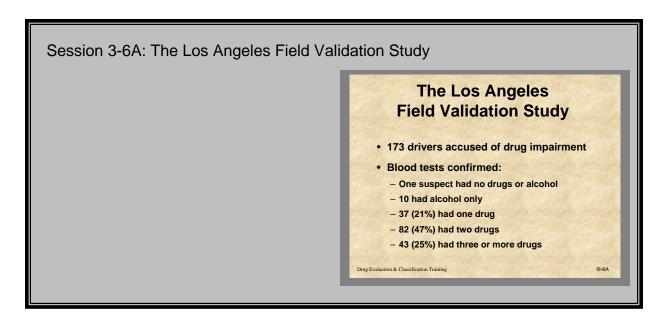
- Secobarbital: 300 mg.
- Diazepam: weak 15mg, strong 30mg.
- d-amphetamine: weak -15 mg, strong -30 mg.
- Marijuana: weak -12 puffs or 1.3% THC cigarettes, strong -12 puffs of 2.8% THC cigarettes.



# **Results**

- The DREs were excellent in identifying subjects who received only placebo doses: they classified 95% of the drug free subjects as "not impaired."
- Similarly, they were excellent in identifying the high dose subjects.
- They classified as "impaired" 98.7% of the subjects who received Secobarbital or strong doses of Marijuana, Diazepam or d-amphetamine.
- They correctly identified the category of drug for 91.7% of those strong dose subjects.
- The DREs were less successful in identifying the weak dose subjects.
- Only 17.5% of the subjects who received the weak dose of d-amphetamine were classified as "impaired."

- Only 32.5% of the subjects who smoked the "weak" Marijuana cigarettes were classified as "impaired."
  - o Emphasize that these low dose subjects probably would never have been stopped and arrested by police officers, if they had been driving.
- The results of the laboratory validation study were considered to be extremely positive.
- The DRE procedures correctly identified the category of drugs in more than 90% of the subjects who were impaired.
- The procedures only rarely indicated that unimpaired subjects were under the influence of drugs.



# Field Validation Study

The field validation study was based on 173 people actually arrested on suspicion of driving under the influence of drugs.

- Point out that during the study period, many other drugged driving arrests were made by LAPD officers.
- None of the cases involved a crash.
- In all of the cases, the arrested subjects agreed to submit to a blood test.
- 28 different DREs from LAPD and the L.A. area participated in the examinations of these 173 subjects.

• The researchers excluded all cases where the subjects refused to give blood, since it would have been impossible to check the DREs accuracy in those cases. Similarly, they excluded all cases that involved crashes, since the subjects' injuries could have confounded the drug examination.

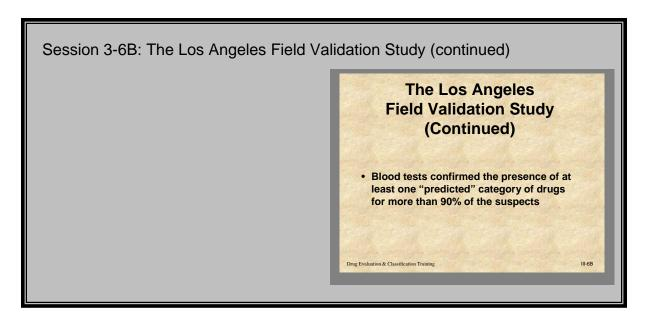
#### Results of the Field Study

Based on the independent blood tests, only one of the 173 subjects was found to have no alcohol or other drugs.

- Another 10 subjects were found to have only alcohol in them.
  - Point out that it is possible that these 11 so-called "drug free" subjects may have used drugs that the independent laboratory could not identify, for various reasons.
  - o Even if we assume that these 11 people really had not used any drug other than alcohol, 11 out of 173 is a very small "false positive" rate.
- 37 (21%) of the subjects were found to have only one drug other than alcohol.
- 82 had two drugs other than alcohol (47%) and 43 (25%) had three or more drugs other than alcohol.
- This means that 125 of the 173 subjects had ingested two or more drugs other than alcohol: that is more than 72% of the subjects.

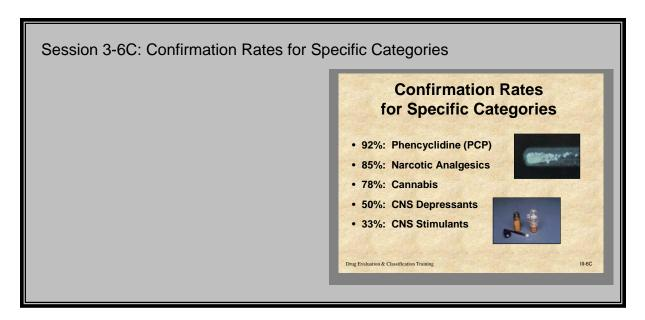
Write on dry erase board "72% - two or more drugs other than alcohol."

- o Emphasize: Polydrug use is very common.
- PCP was the drug most often found among these 173 subjects: more than half of them (56%) had used PCP.



The key finding of this study was the following:

• For more than nine out of ten of the subjects (92.5%), the blood test confirmed the presence of at least one drug category "predicted" by the DREs.



The confirmation rates for specific categories:

- PCP: blood tests confirmed DREs' predictions in 92% of the cases.
  - Point out: Study data for PCP was collected when PCP was considered a DRE drug category. In the other 8% it is possible that a PCP analog might have been used.

- Narcotic Analgesics: blood tests confirmed 85% of the DREs' predictions.
- Cannabis: blood tests confirmed 78% of DREs' predictions.
- CNS Depressants: blood tests confirmed 50% of DREs' opinions.
  - Point out that there are literally hundreds of different CNS Depressants, many of which may not have been identifiable by the independent laboratory.
- CNS Stimulants: blood tests confirmed 33% of DREs' opinions.
  - o Emphasize that, in this study, the blood samples were not frozen after collection. Unfortunately, cocaine continues to degenerate in a blood sample if the sample isn't frozen. It is quite possible that the cocaine had metabolized from some samples before the lab analyzed them.

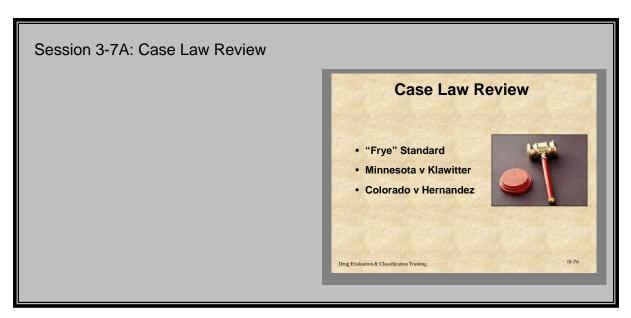
Numerous states have conducted comparisons of laboratory analysis and DRE opinions. The correlation rates exceeded 80% in those studies.

- Emphasize: Simply because a lab cannot find "drugs" in a sample does not guarantee that no drug is present. All labs have some blind spots.
- A Study conducted in 1990 by the Arizona Department of Public Safety Central Regional Crime Laboratory compiled records of the toxicological analysis corresponding to Arizona DREs were analyzed showing that a laboratory confirmation rate of 86.5% had been achieved.

The overall conclusion of the laboratory and field studies is that the DEC Program is an effective tool for law enforcement.

Solicit students' questions about the laboratory and field studies.

# C. Case Law Review



# Court Rulings

Favorable Court Rulings on DEC Procedures.

Courts in various states have ruled favorably on the DEC Program. American courts employ either the Frye or Daubert Standard for determining the admissibility of scientific evidence.

The Frye standard is the traditional test for admissibility of "new" scientific evidence.

The Frye standard: "is the procedure or principle espoused accepted by the relevant scientific community.

Print "Frye Standard" on the dry erase board or flip-chart.

• Frye standard was set by the US Supreme Court in 1923.

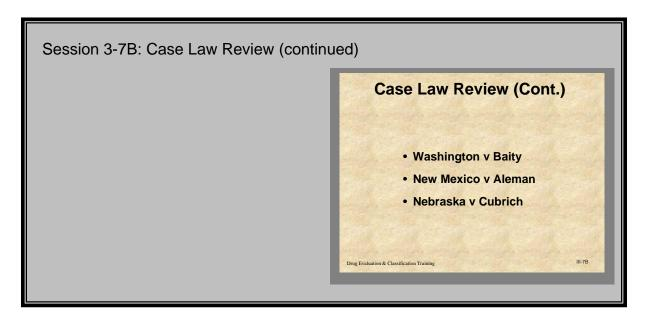
In Daubert, courts serve as a gatekeeper for all scientific evidence.

Print "Daubert" on the dry erase board or flip-chart.

• Daubert standard requires a showing of reliability before scientific evidence can be admitted.

Courts assess evidence by considering four factors:

- Opinions are testable.
- Methods/principles have been subject to peer review.
- Known error rate can be identified.
- Opinions rest on methodology that is generally accepted within the relevant scientific/technical community.



An Arizona court (Tucson Municipal Court) ruled that the Frye Standard was met. However, upon appeal, the Arizona State Supreme Court ruled that the Frye Standard did not apply to the DEC Program.

• <u>State of Arizona v. Dayton Johnson and Samuel Rodriguez, et al</u>, NOS 90056865 and 90035883, (1990).

A Minnesota Court (City of Minneapolis) ruled that outside of nystagmus, the DEC Program is not subject to the Frye Standard.

• <u>State of Minnesota, City of Minneapolis v. Larry Michael Klawitter</u>, 518 N.W.2d 577, (1993).

A Colorado Court (Boulder County Court) ruled that the procedures used by DREs are not new or novel and the Frye Standard did not apply.

• State of Colorado v. Daniel Hernandez, 92M 181, (1992).

The Washington Supreme Court determined that the Frye Standard applies to the protocol because the process has "scientific elements."

• Washington v. Baity, 991P.2d, 1151, 140 Wn. 2d 1 (2000).

A New Mexico Court ruled that the DRE protocols are the application of traditional techniques.

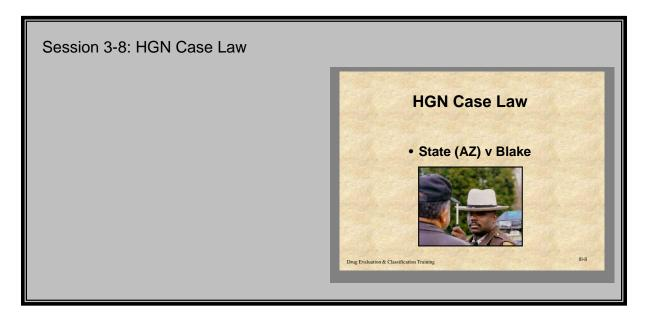
• New Mexico v. Mariam Aleman, Dona Ana County, 3rd District (2003).

A Nebraska Court ruled that the DRE's opinion was correct and that the DRE protocol is admissible.

- <u>State v. Cubrich</u>, Case No. CR03-8203 Sarpy County Court (2004).
- In this case, the court used the Daubert Standard.

In many jurisdictions, it will not be necessary to have expert scientific testimony to secure admissibility of a DRE's examination of a subject.

- The DEC Program is gaining acceptance in many courts.
- In fact, testimony based on DRE investigation have been accepted by courts for years.
- Expert testimony regarding drug influence has long been accepted by numerous courts. The components of DRE evaluation are generally accepted in the scientific community. The DEC Program simply combined those components into a systematic and standardized procedure. Thus, many prosecutors believe that FRYE standards do not apply to DRE evaluations and testimony.



#### HGN Case Law

One key element of DEC – namely, Horizontal Gaze Nystagmus – has been recognized as meeting the Frye standard by several State Supreme Courts.

First to do so was Arizona, in the case known as State vs. Blake.

Print "State vs. Blake" on the dry erase board or flip-chart.

- Point out that additional court rulings on HGN are summarized in the Student's Manual.
- Emphasize that students should familiarize themselves with the case law on HGN to ensure they avoid the errors that kept that evidence from being admitted in the past.

If there are significant cases concerning DEC or HGN from the students' State, review them at this time.

Solicit students' questions and comments about case law.

# Summary of HGN Case Law

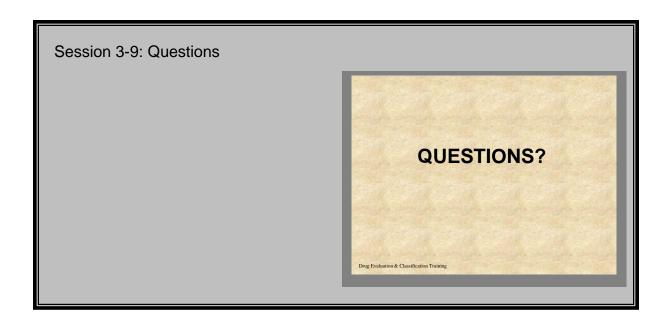
The prevailing trend is for courts to admit HGN as evidence of impairment, with the proper scientific foundation.

But courts consistently reject all attempts to introduce HGN as evidence of a quantitative BAC.

Write on dry erase board or flip-chart – "Cannot be used as evidence of specific BAC level.

• The court ruled that in cases where there is no chemical test to determine a BAC level, HGN test results can be admitted the same as of Standardized Field Sobriety Tests to show a "neurological dysfunction," one cause of which could be the ingestion of alcohol.

Write "No Chemical Test – HGN Admissible."



#### TOPICS FOR STUDY

1. State four reasons why it is important <u>not</u> to rely simply on a chemical test to establish a subject's drug impairment.

Develop articulable evidence of drug impairment; Suspect may refuse chemical test; Chemical tests do not indicate recency of use; Suspect may be suffering from injury or illness.

2. What categories of drugs were included in the Johns Hopkins Laboratory Study?

#### CNS Depressants, CNS Stimulants and Cannabis

3. In what percentage of cases in the Los Angeles Field Validation Study did blood tests confirm the DREs' opinion that <u>PCP</u> was present?

**92%** 

4. What percentage of subjects were found to be polydrug users in the LAPD Field Validation Study?

**72%** 

5. What was the landmark State Supreme Court case that upheld the use of HGN as evidence of impairment?

# State (AZ) vs. Blake

6. What do we call the standards for admissibility of scientific evidence, set by the U.S. Supreme Court?

# Frye Standard

7. Which State first found the Drug Evaluation and Classification procedures met the standards of scientific evidence?

#### Arizona

# Frye" Decisions Regarding Admissibility of Drug Recognition Expert Testimony

"Frye" refers to a United States Federal Court opinion dealing with the admissibility of scientific evidence. The court established that new or novel scientific evidence, or the novel application of scientific principles, must be shown to have met with general acceptance in the relevant scientific community before it can be admitted.

#### 1990

State of Arizona v. Dayton Johnson and Samuel Rodriguez, et al. Defendants Nos 90056865 & 90035883 (Unpublished Opinion). The Municipal Court of the City of Tucson, County of Pima, State of Arizona

"Virtually all the witnesses agreed that the scientific procedures utilized by trained drug recognition experts are reliable and are generally accepted in the scientific community. The methodology in place, used by trained law enforcement personnel in the field, has been shown to produce reasonably reliable and uniform results that will contribute materially to the ascertainment of the truth."

On May 7, 1992, the Arizona Supreme Court heard oral arguments in a special proceeding regarding this case. The Justices uniformly rejected the application of "Frye" to the DRE procedures. The Chief Justice observed that the component examination procedures had been established for fifty years.

The prosecutors in this case were Tom Rankin (Tucson) and Cliff Vanell (Phoenix). Expert witnesses for the prosecution included: Sgt. Richard Studdard, LAPD, Marcelline Burns, Ph.D., Sgt. Thomas Page, LAPD, Zenon Zuk, M.D., and Eugene Adler, toxicologist.

#### 1992

County Court, Boulder, Colorado Case No. 92M181 (Unpublished Opinion) People of the State of Colorado v. Daniel Hernandez

"The DRE methods are accepted within the scientific community because they have found to be reliable."

"The Court finds that the expert does have sufficient specialized knowledge to assist the jurors in better deciding whether the defendant drove his car when under the influence of a specific drug. The DRE testimony can be used at trial provided a sufficient foundation is laid." Overall, this court ruled that the procedures used by DRE's are not new or novel scientific techniques that must meet the "Frye" standard.

The prosecutor in this case was David Archeluta (Boulder County). Expert witnesses for the prosecution include: Sergeant Thomas Page, LAPD, Zenon Zuk, M.D., Marcelline Burns, Ph.D., Rick Abbott, M.D., and Laurel Farrell (chemist).

#### 1993

State of Minnesota in Supreme Court, C6-93-2092, filed June 30, 1994. (Unpublished Opinion)
State of Minnesota, City of Minneapolis vs. Larry Michael Klawitter, 518 N.W.2d 577 (1994)

"Given proper foundation and subject to other qualifications, opinion testimony by experienced police officers trained in use of so-called drug recognition protocol is generally admissible in evidence in a trial of a defendant for driving while under the influence of a controlled substance."

The Court determined that the gaze nystagmus test satisfies the requirements of "Frye".

"We agree with the trial court that the officer should be allowed to give an opinion based on the officer's training and experience and his or her observations following the 12-step drug recognition protocol, as long as (a) there is sufficient foundation for the specific opinion expressed, (b) the state does not attempt to exaggerate the officer's credentials by referring to the officer as a "Drug Recognition Expert" or to unfairly suggest that the officer's opinion is entitled to greater weight than it deserves, and..." "We add only that it should be obvious that the mere fact that such opinion testimony by itself will be sufficient to support a guilty verdict."

The court also determined that, outside of nystagmus, the components of a DRE examination are not scientifically new and are not subject to the "Frye" test.

The trial court stated, "...there is nothing scientifically new, novel, or controversial about any component of the DRE protocol itself. The symptomatology matrix used by DRE's to reach their conclusions is not new and is generally accepted in the medical community as an accurate compilation of signs and symptoms or impairment by the various drug categories."

The prosecutor in this case was Karen Herland (City of Minneapolis). Expert witnesses for the prosecution included: Sgt. Thomas Page, LAPD, Dr. Marcelline Burns (psychologist), Dr. David Peed (optometrist), Dr. Zenon Zuk (medical doctor), Eugene Adler (criminalist), Dr. S.J. Jejurikar (MN Bureau of Criminal Apprehension), and Robert Meyer (toxicologist).

#### 1994

11<sup>th</sup> Judicial Circuit in and for Dade County, Florida Case No. 256998,9-I (Unpublished Opinion) State of Florida v. Frederick Williams Judge Maxine Cohen Lando Original filed January 19, 1995

"Given proper foundation and subject to other qualifications, opinion testimony by an experienced police officer trained in the use of the drug recognition protocol is generally admissible in evidence in a trial of a defendant charged with driving under the influence of a controlled or chemical substance. Furthermore, Horizontal Gaze Nystagmus (HGN) test results are generally admissible to establish (1) that the defendant was impaired; and/or (2)

that the defendant was over the legal limit; and/or (3) the defendant's specific breath or blood alcohol level at the time he performed the test."

This court found that the "Frye" standard is inapplicable to the DRE Protocol because neither the protocol nor any of its subsets (including HGN, VGN, and Lack of Convergence) are "scientific".

Further, these tests are neither new nor novel. The Court also state that "Frye" is inapplicable to HGN, VGN, and LOC because none of them are new or novel. "None of these tests or the theories and procedures they encompass, are new, novel, or emerging scientific techniques. The medical and psychological professions have acknowledged the tests' underlying theories and procedures for decades."

#### The Court concluded:

"Drug recognition training is not designed to qualify police officers as scientists, but to train them as observers. The training is intended to refine and enhance the skill of acute observation...and to focus that power...in a particular situation."

This court followed the Klawitter (Minnesota) decision, that it requires the state to "lay a proper predicate before referring to a DRE as anything other than a DRE or Drug Recognition Evaluator or Examiner."

"The real issue is not the admissibility of the evidence, but the weight it should receive. That is a matter for the jury to decide."

The prosecutor in this case was Steve Talpins (Dade County). Expert witnesses for the prosecution in this case included: Marcelline Burns, Ph.D., Zenon Zuk, M.D., Robert Dobie, M.D., Sergeant Thomas Page, LAPD, and others.

#### 2000

Case No. 66876-1 State of Washington vs. Michael Baity Judge J. Talmadge, WA Supreme Court Original filed 2000

In this case, the court was asked to determine if a drug recognition protocol, used by trained drug recognition officers to determine if a suspect's driving is impaired by a drug other than alcohol, meets the requirements of *Frye v. United States*, 293 F. 1013,34 A.L.R. 145 (1923), for novel scientific evidence.

The issue brought before the court was; Is a drug recognition program novel scientific evidence generally accepted in the scientific community, thus satisfying the *Frye* test for admissibility?

#### The facts in this case were:

The state charged Baity with one count of DUI, in violation of RCW 46.61.502 (l) (b) (c), and one count of driving while license suspended in the third degree, in violation of RCW 46.20.342(l)(c), after he failed roadside SFST's and showed signs of drug impairments.

In a pretrial motion in Baity's case, the State sought to qualify the DREs as experts and to obtain a ruling on the admissibility of DRE evidence with respect to the defendant's drug impairment and the evaluation process used to determine that impairment. Specifically, the State sought to admit testimony that Baity's impairment was consistent with the symptoms associated with one of seven categories of drugs. Additionally, the state moved to admit testimony regarding the use of the horizontal gaze nystagmus (HGN) test, both for the detection of alcohol and for the detection of drugs. Baity moved to suppress all DRE evidence, including the HGN test, on the basis that the DRE program and protocol constitute novel scientific evidence subject to the Frye test for admissibility.

On May 19, 1998, the Pierce County District Court judges issued their opinion titled, "Opinion Regarding Admissibility of HGN and DRE." In that opinion, they denied the defendants' motions to suppress the field sobriety tests (SFSTs) as to their alcohol impairment, holding those tests are "reasonably understandable to the ordinary person" and therefore not subject to Frye. Clerk's Papers at 56. The court also noted some features of the DRE protocol were either not of a scientific nature or were scientific, but not novel.

The court ruled that after analyzing the DRE protocol and the approach of other courts to its admissibility, that the DRE protocol and the chart used to classify the behavioral patterns associated with seven categories of drugs have scientific elements meriting evaluation under *Frye*. They also found that the protocol to be accepted in the relevant scientific communities. However, the court ruled that there is confined situations where all 12-steps of the protocol have been undertaken. Moreover, an officer may not testify in a fashion that casts an aura of scientific certainty to the testimony. The officer also may not predict the specific level of drugs present in a suspect. The DRE officer, properly qualified, may express an opinion that a suspect's behavior and physical attributes are or are not consistent with the behavioral and physical signs associated with certain categories of drugs.

The court also held that the protocol meets the mandate of Frye. An officer may testify concerning such drug impairment, subject to the limitations set forth in this opinion, upon meeting the requirements of ER 702 and 703 for the admission of expert opinion testimony. The court reversed the suppression orders of the Pierce County District Court and remanded the cases for further proceedings consistent with this opinion.

#### 2003

Case No. CR-2003-00025 State of New Mexico vs. Miriam Aleman State of New Mexico, County of Dona Ana Third Judicial District Judge Silvia E. Cano-Garica

Defendant made a motion *In Limme* to exclude the testimony of the DRE officer. They heard the testimony of various witnesses and reviewed the State's Brief in support of the DRE testing. Testimony and other applicable documents found that:

The DRE officer was recognized as an expert of DRE testing based upon his specialized knowledge and experience, the DRE evaluation method is generally accepted in the particular scientific field of forensic toxicology, the DRE evaluation provides critical

information which assists the toxicologist in forming an opinion as to whether the driver was impaired by the use of drugs at or near the time the driver was driving the motor vehicle.

The DRE protocols are the application or incorporation of traditional techniques in the biology, physiology, anatomy, chemistry, pharmacology and toxicology fields, and the ultimate decision as to the driver's alleged impairment, based on all of the testimony received, rests with the jury.

2004 Case No. CR 03-8203 State of Nebraska vs. Timothy J. Cubrich Judge Todd J. Hutton, Sarpy Co. Court

The court was asked to determine the admissibility of the law enforcement officer's opinion that the defendant was under the influence of a drug, other than alcohol, to the extent that his abilities to safely operate the vehicle were appreciable impaired. To this end the court applied the standards set forth in Schafersman v. Agland Coop, 262 Neb. 215, 631 N.W. 2d 862 (2001), having adopted Daubert v. Merrel Dow Pharmaceuticals, Inc., 509 U.S. 579 (1993), as the controlling authority in determining the admissibility of expert opinion testimony.

The court concluded: Since Daubert, the court now serves in the "gatekeeping" role in which it is called upon to determine the reliability and relevance of expert testimony. There is no Case Law in Nebraska which has specifically addressed the issue of expert testimony relating to impaired drivers suspected of using drugs. Nor is there a statutory procedure by which Drug Recognition Examinations or the opinions derived there from have been codified.

Application of the Daubert standard provided a number of considerations the court used in determining the admissibility of evidence through the testimony of an expert, which included:

The 12-step protocol which relies on determining if a person is drug impaired has been recognized in the scientific community, including physicians, ophthalmologists, and forensic toxicologists, as a dependable methodology by which an officer, properly trained, can identify impairment and the category of drug(s) which are impairing the suspect's cognitive and physical capabilities.

The methodology is reliable because it is dependent on a fixed set of assessments which are verified by a toxicology test. The evaluation process includes HGN testing which has been found to meet the Frye standard of admissibility. Additionally, the HGN and VGN tests have been subject to peer review and publication. The remaining tests serve to screen the suspect's mental and physical condition documenting clues explaining why the person may or may not be impaired and if so the source(s) involved.

The drug recognition assessment is a tool by which a specially trained officer can conclude "based on the totality of results" whether or not a person is impaired by a drug other than alcohol.

The court found that the DREs opinion was correct in that the Defendant showed signs of impairment from a drug, other than alcohol, which caused him to seek a toxicological examination. The category of drug is admissible for the limited purpose of establishing foundation for drug screen conducted by the toxicologists.

# American Prosecutors Research Institute National Traffic Law Center

# HORIZONTAL GAZE NYSTAGMUS STATE CASE LAW SUMMARY

# **INTRODUCTION**

The following state case law summary contains the seminal cases for each state, the District of Columbia and the Federal courts on the admissibility of HGN. Three main issues regarding the admissibility of the HGN test are set out under each state: evidentiary admissibility, police officer testimony, and purpose and limits of the HGN test results. The case or cases that address each issue are then briefly summarized and cited.

#### Alabama

#### I. Evidentiary Admissibility

HGN is a scientific test that must satisfy the *Frye* standard of admissibility. The Supreme Court of Alabama found that the State had not presented "sufficient evidence regarding the HGN test's reliability or its acceptance by the scientific community to determine if the Court of Criminal Appeals correctly determined that the test meets the Frye standards." *Malone v. City of Silverhill*, 575 So.2d 106 (Ala. 1990).

# II. Police Officer Testimony Needed to Admit HGN Test Result

The Court did not address this issue.

## III. Purpose and Limits of HGN

The Court did not address this issue.

# Alaska

# I. Evidentiary Admissibility

HGN is a scientific test. It is generally accepted within the relevant scientific community. *Ballard v. Alaska*, 955 P.2d 931, 939 (Alaska Ct. App. 1998).

### II. Police Officer Testimony Needed to Admit HGN Test Result

A police officer may testify to the results of HGN testing as long as the government establishes a foundation that the officer has been adequately trained in the test. *Ballard*, 955 P.2d at 941.

# III. Purpose and Limits of HGN

HGN testing is "a reliable indicator of a person's alcohol consumption and, to that extent, HGN results are relevant." The court cautioned that the HGN test could not be used to correlate the results with any particular blood-alcohol level, range of blood-alcohol levels, or level of impairment. *Ballard*, 955 P.2d at 940.

#### Arizona

#### I. Evidentiary Admissibility

HGN is a scientific test that needs to satisfy the *Frye* standard of admissibility. State has shown that HGN satisfies the *Frye* standard. *State v. Superior Court (Blake)*, 718 P.2d 171, 181 (Ariz. 1986) (seminal case on the admissibility of HGN).

# II. Police Officer Testimony Needed to Admit HGN Test Result

"The proper foundation for [admitting HGN test results] . . . includes a description of the officer's training, education, and experience in administering the test and showing that proper procedures were followed."

Arizona ex. rel. Hamilton v. City Court of Mesa, 799 P.2d 855, 860 (Ariz. 1990). See also Arizona ex. Rel. McDougall v. Ricke, 778 P.2d 1358, 1361 (Ariz. Ct. App. 1989).

# III. Purpose and Limits of HGN

HGN test results are admissible to establish probable cause to arrest in a criminal hearing. *State v. Superior Court (Blake)*, 718 P.2d at 182.

"Where a chemical analysis has been conducted, the parties may introduce HGN test results in the form of estimates of BAC over .10% to challenge or corroborate that chemical analysis." *Ricke*, 778 P.2d at 1361.

When no chemical analysis is conducted, the use of HGN test results "is to be limited to showing a symptom or clue of impairment." *Hamilton*, 799 P.2d at 858.

# Arkansas

### I. Evidentiary Admissibility

Novel scientific evidence must meet the *Prater* (relevancy) standard for admissibility. Because law enforcement has used HGN for over thirty-five years, a *Prater* inquiry is not necessary as the test is not "novel" scientific evidence. *Whitson v. Arkansas*, 863 S.W.2d 794, 798 (Ark. 1993).

# II. Police Officer Testimony Needed to Admit HGN Test Result

The Court did not address this issue.

# III. Purpose and Limits of HGN

HGN may be admitted as evidence of impairment, but is not admissible to prove a specific BAC. *Whitson*, 863 S.W.2d at 798.

#### California

# I. Evidentiary Admissibility

HGN is a scientific test and the *Kelly/Frye* "general acceptance" standard must be applied. *California v. Leahy*, 882 P.2d 321 (Cal. 1994). *California v. Joehnk*, 35 Cal. App. 4<sup>th</sup> 1488, 1493, 42 Cal. Rptr. 2d 6, 8 (Cal. Ct. App. 1995).

"...[A] consensus drawn from a typical cross-section of the relevant, qualified scientific community accepts the HGN testing procedures...."

Joehnk, 35 Cal. App. 4th at 1507, 42 Cal. Rptr. 2d at 17.

# II. Police Officer Testimony Needed to Admit HGN Test Result

Police officer testimony is insufficient to establish "general acceptance in the relevant scientific community." *Leahy*, 882 P2d. at 609. Also see *People v. Williams*, 3 Cal. App. 4<sup>th</sup> 1326 (Cal. Ct. App. 1992).

Police officer can give opinion, based on HGN and other test results, that defendant was intoxicated. Furthermore, police officer must testify as to the administration and result of the test. *Joehnk*, 35 Cal. App. 4<sup>th</sup> at 1508, 42 Cal. Rptr. 2d at 18.

### III. Purpose and Limits of HGN

HGN may be used, along with other scientific tests, as some evidence that defendant was impaired. *Joehnk*, 35 Cal. App. 4<sup>th</sup> at 1508, 42 Cal. Rptr. 2d at 17.

HGN test results may not be used to quantify the BAC level of the defendant. *California v. Loomis*, 156 Cal. App. 3d Supp. 1, 5-6, 203 Cal. Rptr. 767, 769-70 (1984).

#### Connecticut

# I. Evidentiary Admissibility

Proper foundation must be established in accordance with *Daubert* prior to the introduction of HGN test results. *State v. Russo*, 773 A. 2d 965 (Conn. App. Ct. 2001). Also see, *Connecticut v. Merritt*, 647 A.2d 1021, 1028 (Conn. App. Ct. 1994). HGN must meet the *Frye* test of admissibility. In this case, the state presented no evidence to meet its burden under the *Frye* test.

HGN satisfies the *Porter* standards and is admissible. (In *State v. Porter*, 698 A.2d 739 (1997), the Connecticut Supreme Court held the *Daubert* approach should govern the admissibility of scientific evidence and expressed factors to be considered in assessing evidence.) *Connecticut v. Carlson*, 720 A.2d 886 (Conn. Super. Ct. 1998).

# II. Police Officer Testimony Needed to Admit HGN Test Result

Must lay a proper foundation with a showing that the officer administering the test had the necessary qualifications and followed proper procedures. *Connecticut v. Merritt*, 647 A.2d 1021, 1028 (Conn. App. Ct. 1994).

#### III. Purpose and Limits of HGN

HGN test results can be used to establish probable cause to arrest in a criminal hearing. *Connecticut v. Royce*, 616 A.2d 284, 287 (Conn. App. Ct. 1992).

#### Delaware

#### I. Evidentiary Admissibility

HGN evidence is scientific and must satisfy the Delaware Rules of Evidence standard. *Delaware v. Ruthardt*, 680 A.2d 349, 356 (Del. Super. Ct. 1996).

HGN evidence is acceptable scientific testimony under the Delaware Rules of Evidence. *Ruthardt*, 680 A.2d at 362.

# II. Police Officer Testimony Needed to Admit HGN Test Result

Police officer may be qualified as an expert to testify about the underlying scientific principles that correlate HGN and alcohol. Delaware police receiving three-day (twenty-four hour) instruction on HGN test administration are not qualified to do this. *Ruthardt*, 680 A.2d at 361-62.

Police officer testimony about training and experience alone, without expert testimony, is not enough foundation to admit HGN test results. *Zimmerman v. Delaware*, 693 A.2d 311, 314 (Del. 1997).

# III. Purpose and Limits of HGN

HGN test results admissible to show probable cause in a criminal hearing. *Ruthardt*, 680 A.2d at 355.

HGN test results admissible to show probable cause in a civil hearing. *Cantrell v. Division of Motor Vehicles*, 1996 Del. Super. LEXIS 265 (Del. Super. Ct. Apr. 9, 1996).

HGN test results cannot be used to quantify the defendant's BAC. However, they can be used as substantive evidence that the defendant was "under the influence of intoxicating liquor." *Ruthardt*, 680 A.2d at 361-62.

#### **District of Columbia**

# I. Evidentiary Admissibility

The Court does not address this issue.

# II. Police Officer Testimony Needed to Admit HGN Test Result

The Court used the case law of other jurisdictions to come to the conclusion that the Officer in the case could testify as an expert on the administration and the results of the HGN test. Therefore, in this case, the evidence was properly admitted using the Officer as the expert. See Karamychev v. District of Columbia, 772 A. 2d 806 (D.C. App. 2001).

# III. Purpose and Limits of HGN

The Court has not yet addressed this issue.

#### Florida

#### I. Evidentiary Admissibility

The 3<sup>rd</sup> District Court found HGN to be a "quasi-scientific" test. Its application is dependent on a scientific proposition and requires a particular expertise outside the realm of common knowledge of the average person. It does not have to meet the *Frye* standard because HGN has been established and generally accepted in the relevant scientific community, and has been *Frye* tested in the legal community. The court took judicial notice that HGN is reliable based on supportive case law from other jurisdictions, numerous testifying witnesses and studies submitted. It is "no longer 'new or novel' and there is simply no need to reapply a *Frye* analysis." *Williams v. Florida*, 710 So. 2d 24 (Fla. Dist. Ct. App. 1998).

The 4<sup>th</sup> District Court found HGN to be a scientific test. However, because it is not novel, the *Frye* standard is not applicable. However, "[e]ven if not involving a new scientific technique, evidence of scientific tests is admissible only after demonstration of the traditional predicates for scientific evidence including the test's general reliability, the qualifications of test administrators and technicians, and the meaning of the results." Without this predicate, "the danger of unfair prejudice, confusion of issues or misleading the jury from admitting HGN test results outweighs any probative value." The state did not establish the appropriate foundation for the admissibility of HGN test results. *Florida v. Meador*, 674 So. 2d 826, 835 (Fla. Dist. Ct. App. 1996), *review denied*, 686 So. 2d 580 (Fla. 1996).

# II. Police Officer Testimony Needed to Admit HGN Test Result

"We take judicial notice that HGN test results are generally accepted as reliable and thus are admissible into evidence once a proper foundation has been laid that the test was correctly administered by a qualified DRE [Drug Recognition Expert]." Williams, 710 So. 2d at 32.

Also see *Bown v. Florida*, 745 So. 2d 1108 (Fl. Dist. Ct. App. 1999) which expands *Williams*. Allows trooper to explain HGN, but district requires confirmatory blood, breath or urine test before admitting HGN into evidence.

No evidence presented as to the police officer's qualifications nor administration of the HGN test in this case. *Meador*, 674 So. 2d at 835.

# III. Purpose and Limits of HGN

The HGN test results alone, in the absence of a chemical analysis of blood, breath, or urine, are inadmissible to trigger the presumption provided by the DUI statute, and may not be used to establish a BAC of .08 percent or more. *Williams*, 710 So. 2d at 36.

# Georgia

# I. Evidentiary Admissibility

The HGN test is admissible as a "scientifically reliable field sobriety evaluation" under the *Harper* "verifiable certainty" standard. *Manley v. Georgia*, 424 S.E.2d 818, 819-20 (Ga. Ct. App. 1992).

HGN testing is judicially noticed as a scientifically reliable test and therefore expert testimony is no longer required before the test results can be admitted. *Hawkins v. Georgia*, 476 S.E.2d 803, 808-09 (Ga. Ct. App. 1996).

#### II. Police Officer Testimony Needed to Admit HGN Test Result

Police officer, who received specialized training in DUI detection and worked with a DUI task force for two years, was permitted to testify that, in his opinion, defendant was under the influence. *Sieveking v. Georgia*, 469 S.E.2d 235, 219-20 (Ga. Ct. App. 1996).

A Police officer who testifies to the results, administration, and procedure of HGN may be cross-examined about those areas even if the state only offers him as a POST-certified officer. This is because the analysis and expertise needed for HGN go far beyond those needed by a lay person who observes the walk and turn or one leg stance tests. *James v. State*, 2003 WL 1540235 (Ga. App.).

# III. Purpose and Limits of HGN

HGN test can be admitted to show that the defendant "was under the influence of alcohol to the extent that it was less safe for him to drive." *Sieveking*, 469 S.E.2d at 219.

# Hawaii

# I. Evidentiary Admissibility

HGN is a scientific test. The HGN test is reliable under the Hawaii Rules of Evidence and admissible as "evidence that police had probable cause to believe that a defendant was DUI." Judicial notice of the "validity of the principles underlying HGN testing and the

reliability of HGN test results" is appropriate. HGN test results can be admitted into evidence if the officer administering the test was duly qualified to conduct the test and the test was performed properly. *Hawaii v. Ito*, 978 P.2d 191 (Haw. Ct. App. 1999).

# II. Police Officer Testimony Needed to Admit HGN Test Result

Before HGN test results can be admitted into evidence in a particular case, however, it must be shown that (1) the officer administering the test was duly qualified to conduct and grade the test; and (2) the test was performed properly in the instant case. *Hawaii v. Ito*, 978 P.2d 191 (Haw. Ct. App. 1999), *See also Hawaii v. Toyomura*, 904 P.2d 893, 911 (Haw. 1992) and *Hawaii v. Montalbo*, 828 P2d. 1274, 1281 (Haw. 1992).

#### III. Purpose and Limits of HGN

HGN test can be admitted as "evidence that police had probable cause to believe that a defendant was DUI." *Hawaii v. Ito*, 978 P.2d 191 (Haw. Ct. App. 1999).

#### Idaho

#### I. Evidentiary Admissibility

HGN test results admitted under the Idaho Rules of Evidence. Rule 702 is the correct test in determining the admissibility of HGN. *State v. Gleason*, 844 P.2d 691, 694 (Idaho 1992).

# II. Police Officer Testimony Needed to Admit HGN Test Result

Officer may testify as to administration of HGN test, but not correlation of HGN and BAC. *State v. Garrett*, 811 P.2d 488, 493 (Idaho 1991).

#### III. Purpose and Limits of HGN

"HGN test results may not be used at trial to establish the defendant's blood alcohol level. Although we note that in conjunction with other field sobriety tests, a positive HGN test result does supply probable cause for arrest, standing alone that result does not provide proof positive of DUI..." *Garrett*, 811 P.2d at 493.

HGN may be "admitted for the same purpose as other field sobriety test evidence -- a physical act on the part of [defendant] observed by the officer contributing to the cumulative portrait of [defendant] intimating intoxication in the officer's opinion." *Gleason*, 844 P.2d at 695.

#### Illinois

#### I. Evidentiary Admissibility

HGN meets *Frye* standard of admissibility. *People v. Buening*, 592 N.E.2d 1222, 1227 (Ill. App. Ct. 1992).

Despite the ruling of the *Buening* appellate court, the Fourth District Court of Appeals declined to recognize HGN's general acceptance without a *Frye* hearing. The court criticized the *Buening* court for taking judicial notice of HGN's reliability based on the decisions of other jurisdictions. *People v. Kirk*, 681 N.E.2d 1073, 1077 (Ill. App. Ct. 1997).

The state supreme court held that the state was no longer required to show than an HGN test satisfied the Frye standard before introducing the results of the test into evidence. Absent proof by the defense that the HGN test was unsound, the State only had to show that the officer who gave the test was trained in the procedure and that the test was properly administered. *The People of the State of Illinois v. Linda Basler*, 740 N.E.2d 1 (Ill. 2000), 2000 Ill. LEXIS 1698 (Ill. 2000). (Plurality Opinion) According to Fourth Circuit, a Frye hearing must be held for HGN to be admitted. *People v. Herring*, 762 N.E.2d 1186.

## II. Police Officer Testimony Needed to Admit HGN Test Result

"A proper foundation should consist of describing the officer's education and experience in administering the test and showing that the procedure was properly administered." *Buening*, 592 N.E.2d at 1227.

## III. Purpose and Limits of HGN

HGN test results may be used to establish probable cause in a criminal hearing. *People v. Furness*, 526 N.E.2d 947, 949 (Ill. App. Ct. 1988).

HGN test results admissible to show probable cause in a civil hearing. *People v. Hood*, 638 N.E.2d 264, 274 (Ill. App. Ct. 1994).

HGN test results may be used "to prove that the defendant is under the influence of alcohol." *Buening*, 592 N.E.2d at 1228.

#### Indiana

## I. Evidentiary Admissibility

Results of properly administered HGN test are admissible to show impairment which may be caused by alcohol and, when accompanied by other evidence, will be sufficient to establish probable cause to believe a person may be intoxicated. *Cooper v. Indiana*, 751 N.E.2d 900, 903 (Ind. Ct. App. Feb. 2002)

## II. Police Officer Testimony Needed to Admit HGN Test Result

The proper foundation for admitting HGN evidence should consist of describing the officer's education and experience in administering the test and showing that the procedure was properly administered. *Cooper*, 751 N.E.2d at 903.

The question of whether a trained officer might express an opinion that defendant was intoxicated based upon the results of field sobriety tests was not before the court, and thus, the court expressed no opinion concerning the admissibility of such testimony. *Cooper*, 751 N.E. 2d at 902, n. 1.

## III. Purpose and Limits of HGN

HGN test results, when accompanied by other evidence, will be sufficient to establish probable cause that the person may be intoxicated. *Cooper*, 751 N.E.2d at 903.

#### Iowa

## I. Evidentiary Admissibility

HGN admissible as a field test under the Iowa Rules of Evidence. "[T]estimony by a properly trained police officer with respect to the administration and results of the horizontal gaze nystagmus test are admissible without need for further scientific evidence." *State v. Murphy*, 451 N.W.2d 154, 158 (Iowa 1990).

## II. Police Officer Testimony Needed to Admit HGN Test Result

Police officer may testify about HGN test results under Rule 702 if the officer is properly trained to administer the test and objectively records the results. *Murphy*, 451 N.W.2d at 158.

# III. Purpose and Limits of HGN

HGN test results may be used as an indicator of intoxication. *Murphy*, 451 N.W.2d at 158.

#### Kansas

# I. Evidentiary Admissibility

HGN must meet *Frye* standard of admissibility and a *Frye* hearing is required at the trial level. There was no *Frye* hearing conducted and the appellate court refused to make a determination based on the record it had. *State v. Witte*, 836 P.2d 1110, 1121 (Kan. 1992).

HGN test has not achieved general acceptance within the relevant scientific community and its exclusion was appropriate. *State v. Chastain*, 960 P.2d 756 (Kan. 1998).

## II. Police Officer Testimony Needed to Admit HGN Test Result

The Court did not address this issue.

#### III. Purpose and Limits of HGN

The Court did not address this issue.

# Kentucky

#### I. Evidentiary Admissibility

HGN test results admitted due to defendant's failure to object.

Commonwealth v. Rhodes, 949 S.W.2d 621, 623 (Ky. Ct. App. 1996).

## II. Police Officer Testimony Needed to Admit HGN Test Result

The Court did not address this issue.

## III. Purpose and Limits of HGN

The Court did not address this issue.

#### Louisiana

## I. Evidentiary Admissibility

HGN meets *Frye* standard of admissibility and with proper foundation my be admitted as evidence of intoxication.

State v. Breitung, 623 So. 2d 23, 25-6 (La. Ct. App. 1993).

State v. Regan, 601 So. 2d 5, 8 (La. Ct. App. 1992).

State v. Armstrong, 561 So. 2d 883, 887 (La. Ct. App. 1990).

The standard of admissibility for scientific evidence is currently the Louisiana Rules of Evidence. *State v. Foret*, 628 So. 2d 1116 (La. 1993).

## II. Police Officer Testimony Needed to Admit HGN Test Result

Police officer may testify as to training in HGN procedure, certification in the administration of HGN test and that the HGN test was properly administered. *Armstrong*, 561 So. 2d at 887.

## III. Purpose and Limits of HGN

The HGN test may be used by the officer "to determine whether or not he [needs] to 'go any further' and proceed with other field tests." *Breitung*, 623 So. 2d at 25.

HGN test results may be admitted as evidence of intoxication. *Armstrong*, 561 So. 2d at 887.

## Maine

#### I. Evidentiary Admissibility

Because the HGN test relies on greater scientific principles than other field sobriety tests, the reliability of the test must first be established. Either *Daubert* or *Frye* standard must be met. *State v. Taylor*, 694 A.2d 907, 912 (Me. 1997).

The Maine Supreme Court took judicial notice of the reliability of the HGN test to detect impaired drivers. *Taylor*, 694 A. 2d at 912.

# II. Police Officer Testimony Needed to Admit HGN Test Result

"A proper foundation shall consist of evidence that the officer or administrator of the HGN test is trained in the procedure and the [HGN] test was properly administered." *Taylor*, 694 A.2d at 912.

## III. Purpose and Limits of HGN

HGN test results may only be used as "evidence of probable cause to arrest without a warrant or as circumstantial evidence of intoxication. The HGN test may not be used by an officer to quantify a particular blood alcohol level in an individual case." *Taylor*, 694 A.2d at 912.

## Maryland

## I. Evidentiary Admissibility

HGN is scientific and must satisfy the *Frye/Reed* standard of admissibility. The Court of Appeals took judicial notice of HGN's reliability and its acceptance in the relevant scientific communities. *Schultz v. State*, 664 A.2d 60, 74 (Md. Ct. Spec. App. 1995).

#### II. Police Officer Testimony Needed to Admit HGN Test Result

Police officer must be properly trained or certified to administer the HGN test. [NOTE: In *Schultz*, the police officer failed to articulate the training he received in HGN testing and the evidence was excluded.] *Schultz*, 664 A.2d at 77.

# III. Purpose and Limits of HGN

HGN testing may not be used to establish a specific blood alcohol level. *Wilson v. State*, 723 A.2d 494 (Md. Ct. Spec. App. 1999).

#### Massachusetts

## I. Evidentiary Admissibility

HGN is scientific and is admissible on a showing of <u>either</u> general acceptance in the scientific community or reliability of the scientific theory. *See Commonwealth v. Lanigan*, 641 N.E.2d 1342 (Mass. 1994). HGN test results are inadmissible until the Commonwealth introduces expert testimony to establish that the HGN test satisfies one of these two standards. *Commonwealth v. Sands*, 675 N.E.2d 370, 373 (Mass. 1997).

## II. Police Officer Testimony Needed to Admit HGN Test Result

"There must be a determination as to the qualification of the individual administering the HGN test and the appropriate procedure to be followed." In this case there was no testimony as to these facts, thus denying the defendant the opportunity to challenge the officer's qualifications and administration of the test. *Sands*, 675 N.E.2d at 373.

# III. Purpose and Limits of HGN

The Court did not address this issue.

#### Michigan

## I. Evidentiary Admissibility

Court found that HGN test is scientific evidence and is admissible under the *Frye* standard of admissibility. *State v. Berger*, 551 N.W.2d 421, 424 (Mich. Ct. App. 1996).

## II. Police Officer Testimony Needed to Admit HGN Test Result

Only foundation necessary for the introduction of HGN test results is evidence that the police officer properly performed the test and that the officer administering the test was qualified to perform it. *Berger*, 551 N.W.2d at 424.

# III. Purpose and Limits of HGN

HGN test results are admissible to indicate the presence of alcohol. *Berger*, 551 N.W.2d at 424 n.1.

#### Minnesota

## I. Evidentiary Admissibility

Court found that HGN meets the *Frye* standard of admissibility. *State v. Klawitter*, 518 N.W.2d 577, 585 (Minn. 1994).

## II. Police Officer Testimony Needed to Admit HGN Test Result

Police officers must testify about their training in and experience with the HGN test. *See generally Klawitter*, 518 N.W.2d at 585-86.

## III. Purpose and Limits of HGN

HGN admissible as evidence of impairment as part of a Drug Evaluation Examination in the prosecution of a person charged with driving while under the influence of drugs. *See generally Klawitter*, 518 N.W.2d at 585.

#### **Mississippi**

## I. Evidentiary Admissibility

HGN is a scientific test. However, it is not generally accepted within the relevant scientific community and is inadmissible at trial in the State of Mississippi. *Young v. City of Brookhaven*, 693 So.2d 1355, 1360-61 (Miss. 1997).

## II. Police Officer Testimony Needed to Admit HGN Test Result

Police officers cannot testify about the correlation between the HGN test and precise blood alcohol content. *Young*, 693 So.2d at 1361.

## III. Purpose and Limits of HGN

HGN test results are admissible only to prove probable cause to arrest. *Young*, 693 So.2d at 1361.

HGN test results cannot be used as scientific evidence to prove intoxication or as a mere showing of impairment. *Young*, 693 So.2d at 1361.

#### Missouri

## I. Evidentiary Admissibility

Court found that HGN test meets the *Frye* standard of admissibility. *State v. Hill*, 865 S.W.2d 702, 704 (Mo. Ct. App. 1993), rev'd on other grounds, *State v. Carson*, 941 S.W.2d 518, 520 (Mo. 1997).

#### II. Police Officer Testimony Needed to Admit HGN Test Result

Police officer must be adequately trained and able to properly administer the test. *Hill*, 865 S.W.2d at 704.

See also, *Duffy v. Director of Revenue*, 966 S.W. 2d 372 (Mo. Ct. App. 1998). HGN not admitted at trial because the administering officer was not aware of hot to properly score the test and interpret its results.

## III. Purpose and Limits of HGN

HGN can be admitted as evidence of intoxication. Hill, 865 S.W.2d at 704.

#### Montana

#### I. Evidentiary Admissibility

Court found that HGN is neither new nor novel; thus, *Daubert* does not apply. Court still finds that HGN must meet the state's rules of evidence that are identical to the Federal Rules of Evidence. *Hulse v. DOJ*, *Motor Vehicle Div.*, 961 P.2d 75, 88 (Mont. 1998).

#### II. Police Officer Testimony Needed to Admit HGN Test Result

The court held that before an arresting officer may testify as to HGN results, a proper foundation must show that the officer was properly trained to administer the HGN test and that he administered the test in accordance with this training. Before the officer can testify as to the correlation between alcohol and nystagmus, a foundation must be established that the officer has special training in the underlying scientific basis of the HGN test.

Hulse, 961 P.2d 75 (Mont. 1998).

See Also, *State v. Crawford*, 315 Mont. 480, 68 P.3d 848 (2003), in which the court ruled that the officer's credentials were sufficient to establish his expertise, along with evidence that he was previously qualified as an expert. They relied on *Russette* (2002 MT 200), stating that to establish an expert's qualifications, the proponent of the testimony must show that the expert has special training or education and adequate knowledge on which to base an opinion.

# III. Purpose and Limits of HGN

HGN test results admissible as evidence of impairment. *State v. Clark*, 762 P.2d 853, 856 (Mont. 1988).

#### Nebraska

# I. Evidentiary Admissibility

**HGN** meets the *Frye* standard for acceptance in the relevant scientific communities, and when the test is given in conjunction with other field sobriety tests, the results are admissible for the limited purpose of establishing impairment that may be caused by alcohol. *State v. Baue*, 607 N.W.2d 191 (Neb. 2000)

## II. Police Officer Testimony Needed to Admit HGN Test Result

A police officer may testify to the results of **HGN** testing if it is shown that the officer has been adequately trained in the administration and assessment of the **HGN** test and has conducted the testing and assessment in accordance with that training. *State v. Baue*, 607 N.W.2d 191 (Neb. 2000)

#### III. Purpose and Limits of HGN

"Testimony concerning **HGN** is admissible on the issue of impairment, provided that the prosecution claims no greater reliability or weight for the **HGN** evidence than it does for evidence of the defendant's performance on any of the other standard field sobriety tests, and provided further that the prosecution makes no attempt to correlate the **HGN** test result with any particular blood-alcohol level, range of blood-alcohol levels, or level of impairment." *State v. Baue*, 607 N.W.2d 191 (Neb. 2000) (quoting *Ballard v. State*, 955 P.2d 931, 940 (Alaska App. 1998))

#### New Hampshire

#### I. Evidentiary Admissibility

In *State v. Dahoo* (Dec. 20, 2002), the N.H. Supreme Court ruled that the HGN test is admissible under N.H. Rule of Evidence 702 and *Daubert* for the limited purpose of providing circumstantial evidence of intoxication. HGN test is a scientifically reliable and valid test.

N.H. Supreme Court ruled their findings binding in *Dahoo* and that courts "will not be required to establish the scientific reliability of the HGN."

# II. Police Officer Testimony Needed to Admit HGN Test Result

"Since we have already determined that the scientific principles underlying the HGN test are reliable, a properly trained and qualified police officer may introduce the HGN test results at trial." *State v. Dahoo*, 2002 N.H. LEXIS 179.

## III. Purpose and Limits of HGN

"HGN results cannot be introduced at trial for the purpose of establishing a defendant's BAC level....[T]he results are not sufficient alone to establish intoxication." *State v. Dahoo*, Id.

## **New Jersey**

## I. Evidentiary Admissibility

In New Jersey, the party offering the results of a scientific procedure into evidence must comply with <u>Frye</u> and show that the procedure is generally accepted in the relevant scientific communities. A party may prove this general acceptance via "(1) testimony of knowledgeable experts[,] (2) authoritative scientific literature[, or] (3) [p]ersuasive judicial decision." Based on the testimony of Dr. Marcelline Burns and Dr. Jack Richman, the Court found the HGN test to be generally accepted and the results thus admissible. The Court also noted the "significant number" of jurisdictions that have accepted the HGN test as admissible scientific evidence. *State v. Maida*, 2000 N.J. Super. LEXIS 276 (N.J. Super. Ct. Law Div. 2000).

\*But See, State v. Doriguzzi, 760 A.2d 336 (N.J. Super. 2000), which held that HGN is scientific evidence that must meet Frye Standard. However, in each trial, sufficient foundation evidence must be laid by expert testimony to assure defendants that a conviction for DUI, when based in part on HGN testing, is grounded in reliable scientific data. In this case, the appellate court reversed defendant's conviction because at trial no such foundation was presented. The court found that because HGN testing has not achieved general acceptance in the community, it is not a matter of which a court can take judicial notice.

## II. Police Officer Testimony Needed to Admit HGN Test Result

The Court did not address this issue.

#### III. Purpose and Limits of HGN

The Court found the HGN test admissible "as a reliable scientific indicator of likely intoxication."

#### New Mexico

# I. Evidentiary Admissibility

HGN is a scientific test. New Mexico follows the *Daubert* standard, which requires a showing of reliability before scientific evidence can be admitted. The court held that a scientific expert must testify to the underlying scientific reliability of HGN and that a police officer cannot qualify as a scientific expert. Because the State failed to present sufficient evidence regarding the HGN test's reliability, the court remanded the case stating it would be appropriate for the trial court, on remand, to make the initial determination of whether HGN testing satisfies *Daubert*. In addition, the court found HGN to be "beyond common and general knowledge" and declined to take judicial notice of HGN reliability. *State v. Torres*, 976 P.2d 20 (N.M. 1999).

State v. Lasworth, 42 P.3d 844 (Ct. App. N.M. 2001), <u>cert. denied</u> (2002). Results of HGN test were inadmissible at trial (<u>State v. Torres</u>, 976 P.2d 20 (N.M. 1999). The State needed to prove that HGN was both valid and reliable.

State called Dr. Marceline Burns as a witness (reliability) but did not call an expert in a discipline such as biology or medicine to explain how the amount of alcohol a person consumes correlates with HGN (validity).

# II. Police Officer Testimony Needed to Admit HGN Test Result

Police officers can qualify as non-scientific experts based on their training and experience. Non-scientific experts may testify about the administration of the test and specific results of the test provided another scientific expert first establishes the reliability of the scientific principles underlying the test. In order to establish the "technical or specialized knowledge" required to qualify as an expert in the administration of the HGN test, "there must be a showing: (1) that the expert has the ability and training to administer the HGN test properly, and (2) that the expert did, in fact, administer the HGN test properly at the time and upon the person in question." *State v. Torres*, 976 P.2d 20 (N.M. 1999).

State v. Lasworth, 42 P.3d 844 (Ct. App. N.M. 2001), cert. denied (2002). Court believed that state had to show that presence of HGN (BAC above .08) correlates with diminishment of driver's mental or physical driving skills (which it failed to do) & a correlation between presence of HGN and BAC above or below .08 (which it did through testimony of Dr. Burns). Court did not preclude use of results of HGN to establish probable cause for arrest or to establish grounds for administering a chemical BAC test.

#### III. Purpose and Limits of HGN

The Court did not address this issue.

#### **New York**

# I. Evidentiary Admissibility

Prue holds that HGN test results are admissible under *Frye* standard of "general acceptance." *People v. Prue*, Indictment No. I-5-2001, Franklin County Court (November 2001).

In *Gallup*, the court said that it was only necessary to conduct a foundational inquiry into the techniques and the tester's qualifications for admissibility. *People v. Gallup*, Memorandum and order #13094, 302 A.D.2d 681 (3<sup>rd</sup> Dept)(2003).

The Court allowed the introduction of HGN and the results because it was properly administered and the burden of establishing that HGN is a reliable indicator of intoxication is generally accepted in the relevant scientific community was satisfied. *People v. William Miley*, NYLJ 12/6/02 p.30 col. 6 (Nassau Co. Ct 2002).

## II. Police Officer Testimony Needed to Admit HGN Test Result

The People must lay a proper evidentiary foundation in order for HGN results to be admissible at trial.

# III. Purpose and Limits of HGN

The Court held that HGN is generally accepted in the relevant scientific community as a reliable indicator of intoxication.

## **North Carolina**

## I. Evidentiary Admissibility

HGN is a scientific test. It "does not measure behavior a lay person would commonly associate with intoxication but rather represents specialized knowledge that must be presented to the jury by a qualified expert." As a result, "until there is sufficient scientifically reliable evidence as to the correlation between intoxication and nystagmus, it is improper to permit a lay person to testify as to the meaning of HGN test results." *State v. Helms*, 504 S.E.2d 293 (N.C. 1998).

## II. Police Officer Testimony Needed to Admit HGN Test Result

Testimony of one police officer, whose training consisted of a "forty hour training class dealing with the HGN test", was inadequate foundation for admission of HGN test results. *Helms*, 504 S.E.2d 293 (N.C. 1998).

# III. Purpose and Limits of HGN

HGN test results are evidence of impairment. Helms, 504 S.E.2d 293 (N.C. 1998).

#### North Dakota

# I. Evidentiary Admissibility

Court found that HGN test is admissible as a standard field sobriety test. *City of Fargo v. McLaughin*, 512 N.W.2d 700, 706 (N.D. 1994).

# II. Police Officer Testimony Needed to Admit HGN Test Result

Police officer must testify as to training and experience and that the test was properly administered. *City of Fargo*, 512 N.W.2d at 708.

# III. Purpose and Limits of HGN

"... HGN test results admissible only as circumstantial evidence of intoxication, and the officer may not attempt to quantify a specific BAC based upon the HGN test." *City of Fargo*, 512 N.W.2d at 708.

#### Ohio

# I. Evidentiary Admissibility

HGN test is objective in nature and does not require an expert interpretation. *State v. Nagel*, 506 N.E.2d 285, 286 (Ohio Ct. App. 1986).

Court determined that HGN was a reliable indicator of intoxication without specifically ruling on whether HGN meets *Frye* or some other standard of admissibility. *State v. Bresson*, 554 N.E.2d 1330, 1334 (Ohio 1990).

Court held that SFSTs, including HGN, must be administered in *strict compliance* with NHTSA's directives in order for the test results to be admissible. *State v. Homan*, 732 N.E.2d 952 (Ohio 2000).

## II. Police Officer Testimony Needed to Admit HGN Test Result

Police officer need only testify to training in HGN procedure, knowledge of the test and ability to interpret results. *Bresson*, 554 N.E.2d at 1336.

# III. Purpose and Limits of HGN

HGN can be used to establish probable cause to arrest and as substantive evidence of a defendant's guilt or innocence in a trial for DUI, but not to determine defendant's BAC. *Bresson*, 554 N.E.2d at 1336.

#### Oklahoma

# I. Evidentiary Admissibility

HGN test results excluded because state failed to lay adequate foundation regarding HGN's scientific admissibility under the *Frye* standard of admissibility. Police officer's testimony alone was insufficient. *Yell v. State*, 856 P.2d 996, 996-97 (Okla. Crim. App. 1993).

The *Daubert* rationale replaces the *Frye* standard as the admissibility standard for scientific evidence. *Taylor v. State*, 889 P.2d 319, 328-29 (Okla. Crim. App. 1995).

# II. Police Officer Testimony Needed to Admit HGN Test Result

Police officer testified to training on how to administer HGN test and how the test was administered in this case. Officer also testified as to his training in analyzing HGN test results. *Yell*, 856 P.2d at 997.

## III. Purpose and Limits of HGN

If HGN testing was found to satisfy the *Frye* standard of admissibility, HGN test results would be considered in the same manner as other field sobriety test results. HGN test results are inadmissible as scientific evidence creating a presumption of intoxication. *Yell*, 856 P.2d at 997.

## Oregon

## I. Evidentiary Admissibility

HGN test results are admissible under the Oregon Rules of Evidence. HGN test results are scientific in nature, are relevant in a DUI trial, and are not unfairly prejudicial to the defendant. *State v. O'Key*, 899 P.2d 663, 687 (Or. 1995).

## II. Police Officer Testimony Needed to Admit HGN Test Result

"Admissibility is subject to a foundational showing that the officer who administered the test was properly qualified, that the test was administered properly, and that the test results were recorded accurately." *O'Key*, 899 P.2d at 670.

## III. Purpose and Limits of HGN

"... HGN test results are admissible to establish that a person was under the influence of intoxicating liquor, but is not admissible...to establish a person's BAC...."

O'Key, 899 P.2d at 689-90.

Officer may not testify that, based on HGN test results, the defendant's BAC was over .10. *State v. Fisken*, 909 P.2d 206, 207 (Or. Ct. App. 1996).

## Pennsylvania

# I. Evidentiary Admissibility

The state laid an inadequate foundation for the admissibility of HGN under the *FryelTopa* standard.

Commonwealth v. Moore, 635 A.2d 625, 629 (Pa. Super. Ct. 1993). Commonwealth v. Apollo, 603 A.2d 1023, 1028 (Pa. Super. Ct. 1992). Commonwealth v. Miller, 532 A.2d 1186, 1189-90 (Pa. Super. Ct. 1987).

Testimony of police officer is insufficient to establish scientific reliability of HGN test.

Moore, 635 A.2d at 692. Miller, 532 A.2d at 1189-90.

Testimony of behavioral optometrist did not establish general acceptance of HGN test.

Apollo, 603 A.2d at 1027-28.

# II. Police Officer Testimony Needed to Admit HGN Test Result

County detective certified as HGN instructor. Court did not comment on whether this would be enough foundation to allow the detective to testify about HGN test results. *Moore*, 635 A.2d 629.

Police officer had one-day course on HGN. Court did not comment on whether this would be enough foundation to allow the officer to testify about HGN test results. *Miller*, 603 A.2d at 1189.

# III. Purpose and Limits of HGN

Not addressed by court.

#### South Carolina

#### I. Evidentiary Admissibility

HGN admissible in conjunction with other field sobriety tests. By implication, HGN is not regarded as a scientific test. *State v. Sullivan*, 426 S.E.2d 766, 769 (S.C. 1993).

## II. Police Officer Testimony Needed to Admit HGN Test Result

Police officer given twenty hours of HGN training. Sullivan, 426 S.E.2d at 769.

## III. Purpose and Limits of HGN

HGN test results admissible "to elicit objective manifestations of soberness or insobriety . . . Evidence from HGN tests is not conclusive proof of DUI. A positive HGN test result is to be

regarded as merely circumstantial evidence of DUI. Furthermore, HGN test shall not constitute evidence to establish a specific degree of blood alcohol content." *Sullivan*, 426 S.E.2d at 769.

#### South Dakota

#### I. Evidentiary Admissibility

If it can be shown that a horizontal gaze nystagmus test was properly administered by a trained officer, such evidence should be admitted for a jury to consider at trial along with evidence of the other accepted field sobriety tests administered in South Dakota. *STATE v. HULLINGER*, 2002 SD 83; 649 N.W.2d 253 (S.D.S.Ct. 2002); 2002 S.D. LEXIS 99

## II. Police Officer Testimony Needed to Admit HGN Test Result

Officer may testify if properly trained and test properly administered. At the pretrial hearing, the State presented three witnesses: 1) Monte Farnsworth, training director for the Office of Highway Safety at the Division of Criminal Investigation Law Enforcement Training Academy; 2) Deputy Ludwig; and 3) Dr. Larry Menning, optometrist and expert witness. South Dakota follows a *Daubert* standard in use of expert witnesses.

## III. Purpose and Limits of HGN

The Court did not address this issue.

#### **Tennessee**

# I. Evidentiary Admissibility

HGN is a scientific test. To be admissible at trial, such evidence must satisfy the requirements of Tenn. Rules of Evidence 702 and 703. State provided an inadequate amount of evidence to allow the court to conclude that HGN evidence meets this standard. *State v. Murphy*, 953 S.W.2d 200 (Tenn. 1997).

# II. Police Officer Testimony Needed to Admit HGN Test Result

HGN must be offered through an expert witness. To qualify as an expert, a police officer must establish that he is qualified by his "knowledge, skill, experience, training or education" to provide expert testimony to "substantially assist the trier of fact to understand the evidence or determine a fact in issue." Although the court did not rule out the possibility that the officer can be considered an expert, the court set a high level of proof. In this case, the court felt that although the officer had attended law enforcement training in DUI offender apprehension and the HGN test, this training was not enough to establish him as an expert. *State v. Grindstaff*, 1998 Tenn. Crim. App. Lexis 339 (March 23, 1998).

#### III. Purpose and Limits of HGN

The Court did not address this issue.

#### **Texas**

# I. Evidentiary Admissibility

HGN admissible under the Texas Rules of Evidence. *Emerson v. State*, 880 S.W.2d 759, 769 (Tex. Crim. App. 1994).

## II. Police Officer Testimony Needed to Admit HGN Test Result

A police officer must qualify as an expert on the HGN test, specifically concerning its administration and technique, before testifying about a defendant's performance on the test. Proof that the police officer is certified in the administration of the HGN test by the Texas Commission on Law Enforcement Officer Standards and Education satisfies this requirement. *Emerson*, 880 S.W.2d at 769.

## III. Purpose and Limits of HGN

HGN admissible to prove intoxication, but not accurate enough to prove precise BAC. *Emerson*, 880 S.W.2d at 769.

#### Utah

## I. Evidentiary Admissibility

HGN test admissible as other field sobriety test. Court reserved judgment as to the scientific reliability of HGN. *Salt Lake City v. Garcia*, 912 P.2d 997, 1001 (Utah Ct. App. 1996).

## II. Police Officer Testimony Needed to Admit HGN Test Result

Police officer need only testify as to training, experience and observations when HGN admitted as a field test. *Garcia*, 912 P.2d at 1001.

#### III. Purpose and Limits of HGN

Admissible as any other field sobriety test. Garcia, 912 P.2d at 1000-01.

## Washington

## I. Evidentiary Admissibility

It is "undisputed" in the relevant scientific communities that "an intoxicated person will exhibit nystagmus". HGN testing is not novel and has been used as a field sobriety test for "decades" and is administered the same whether investigating alcohol impairment or drug impairment. Thus, the use of HGN in drug and alcohol impaired driving cases is acceptable. *State v. Baity*, 140 Wn.2d 1, 991 P.2d 1151 (Wash. 2000).

"The Frye standard applies to the admission of evidence based on HGN testing, unless . . . the State is able to prove that it rests on scientific principles and uses techniques which are

not 'novel' and are readily understandable by ordinary persons." The state failed to present any evidence to this fact and the court declined to take judicial notice of HGN. *State v. Cissne*, 865 P.2d 564, 569 (Wash. Ct. App. 1994).

# II. Police Officer Testimony Needed to Admit HGN Test Result

The Court did not address this issue.

#### III. Purpose and Limits of HGN

The Court did not address this issue.

## West Virginia

## I. Evidentiary Admissibility

The state did not present evidence for the court to reach "the question of whether the HGN test is sufficiently reliable to be admissible." However, the court did conclude "that even if the reliability of the HGN test is demonstrated, an expert's testimony as to a driver's performance on the test is admissible only as evidence that the driver was under the influence. Estimates of blood alcohol content based on the HGN test are inadmissible." *State v. Barker*, 366 S.E.2d 642, 646 (W. Va. 1988).

The West Virginia Supreme Court modified *State v. Barker* to the extent that the *Daubert* analysis of FRE 702 is applicable to the question of admissibility of expert testimony under the West Virginia Rules of Evidence Rule 702. *Wilt v. Buracker*, 443 S.E. 2d 196 (W.Va. 1993).

## II. Police Officer Testimony Needed to Admit HGN Test Result

Police officer's training consisted of a one-day, eight-hour training session conducted by the state police. Officer testified to giving the HGN test about 100 times. Court did not reach question of whether this would be enough to allow the officer to testify about the HGN test results. *Barker*, 366 S.E.2d at 644.

## III. Purpose and Limits of HGN

HGN test results admissible to show probable cause in a civil hearing.

Muscatell v. Cline, 474 S.E.2d 518, 525 (W. Va. 1996). Boley v. Cline, 456 S.E.2d 38, 41 (W. Va. 1995).

"If the reliability of the HGN test is demonstrated, an expert's testimony as to a driver's performance on the test is admissible only as evidence that the driver was under the influence," the same as other field sobriety tests. *Barker*, 366 S.E.2d at 646.

#### Wisconsin

# I. Evidentiary Admissibility

The court held that the HGN test results are admissible in this case because the test results were not the only evidence. The results were accompanied by the expert testimony of the officer. *State v. Zivcic*, 598 N.W.2d 565 (Wisc. Ct. App. 1999). **See also**, *State v. Maxon*, 633 N.W. 2d 278 (Wisc. Ct. App. 2001)

## II. Police Officer Testimony Needed to Admit HGN Test Result

A police officer who is properly trained to administer and evaluate the HGN test can testify to the test results. A second expert witness is not needed. *State v. Zivcic*, 598 N.W.2d 565 (Wisc. Ct. App. 1999).

# III. Purpose and Limits of HGN

The Court did not address this issue.

#### Wyoming

## I. Evidentiary Admissibility

SFSTs, including HGN, are admissible to establish probable cause when administered in *substantial compliance* with NHTSA guidelines. Strict compliance is not necessary. The court took judicial notice of the number of states that allow HGN evidence on the basis of the "officer's training, experience and ability to administer the test". *Smith v. Wyoming*, 2000 Wyo. LEXIS 202 (Wyo. October 4, 2000).

## II. Police Officer Testimony Needed to Admit HGN Test Result

A police officer that is properly trained to administer and evaluate the HGN test can testify to HGN results. *Smith v. Wyoming*, 2000 Wyo. LEXIS 202 (Wyo. October 4, 2000).

## III. Purpose and Limits of HGN

HGN test results are admissible to show probable cause. *Smith v. Wyoming*, 2000 Wyo. LEXIS 202 (Wyo. October 4, 2000).

# **United States**

## I. Evidentiary Admissibility

*U.S. V. Eric D. Horn*, 185 F. Supp. 2d 530 (D. Maryland 2002) In this case, U.S. District Court in Maryland made the first application of the newly revised FRE 702 to the HGN and other SFSTs.

Results of properly administered WAT, OLS and HGN, SFSTs may be admitted into evidence in a DWI/DUI case only as circumstantial evidence of intoxication or impairment but not as direct evidence of specific BAC.

Officer must first establish his qualifications to administer the test - training and experience, not opinion about accuracy rate of test or causal connection between alcohol consumption and exaggerated HGN.

Government may prove causal connection by: judicial notice, expert testimony, or learned treatise. Horn may prove other causes by: judicial notice, cross-examination of state's expert, defense expert, or learned treatise.

U.S. V. Daras, 1998 WL 726748 (4th Cir. 1998) (Unpublished opinion). WAT and OLS were not scientific so no expert needed. Court would have applied Daubert to HGN test, but there was no need to because breathalyzer, WAT and OLS were sufficient.

HGN test was admitted as part of series of field tests. Its admission was not challenged on appeal. U.S. v. Van Griffin, 874 F.2d 634 (9th Cir. 1989).

## II. Police Officer Testimony Needed to Admit HGN Test Result

Foundation for HGN must address validity & reliability under FRE 702. In *Horn*, prosecution had a medical doctor and a police officer, but defense used behavioral psychologist to attack HGN literature of Dr. Marceline Burns and others.

## III. Purpose and Limits of HGN

SFSTs may be admitted into evidence in a DWI/DUI case only as circumstantial evidence of intoxication or impairment but not as direct evidence of specific BAC. *Horn*.

Properly qualified, Officer may give opinion of intoxication or impairment by alcohol. *Horn*.

Note: The following states were not listed above due to a lack of case law discussion on HGN: Colorado, Nevada, Rhode Island, Vermont( HGN was mentioned in the context of a refusal being admissible as evidence of probative guilt. State v. Blouin, 168 Vt. 119 (Vt.

1998) Virginia.

Last Update: Jan. 2004

For future updates, please contact:

National Traffic Law Center, 99 Canal Center Plaza, Suite 510, Alexandria, Virginia, 22314 Phone:(703) 549-4253, Fax: 703-836-3195, email: <u>trafficlaw@ndaa-apri.org</u>

Or

Visit there website www.ndaa-apri.org.

# SCIENTIFIC PUBLICATIONS AND RESEARCH REPORTS ADDRESSING NYSTAGMUS

- 1. Anderson, Schweitz & Snyder, <u>Field Evaluation of Behavioral Test Battery for DWI</u>, U.S. Dept. of Transportation Rep. No. DOT-HS-806-475 (1983) (field evaluation of the Standardized Field Sobriety Test battery (HGN, one-leg stand, and walk and turn) conducted by police officers from four jurisdictions indicated that the battery was approximately 80% effective in determining BAC above and below .10 percent).
- 2. Aschan, <u>Different Types of Alcohol Nystagmus</u>, 140 ACTA OTOLARYNGOL SUPP. 69 (Sweden 1958) ("From a medico-legal viewpoint, <u>simultaneous</u> recording of AGN (Alcohol Gaze Nystagmus) and PAN (positional alcoholic nystagmus) should be of value, since it will show in which phase the patient's blood alcohol curve is...").
- 3. Aschan & Bergstedt, <u>Positional Alcoholic Nystagmus in Man Following Repeated Alcohol Doses</u>, 80 ACTA OTOLARYNGOL SUPP. 330 (Sweden 1975) (abstract available on DIALOG, file 173: Embase 1975-79) (degree of intoxication influences both PAN I and PAN II).
- 4. Aschan, Bergstedt, Goldberg & Laurell, <u>Positional Nystagmus in Man During and After Alcohol Intoxication</u>, 17 Q.J. OF STUD. ON ALCOHOL, Sept. 1956, at 381. Study distinguishing two types of alcohol-induced nystagmus, PAN (positional alcoholic nystagmus) I and PAN II, found intensity of PAN I, with onset about one-half hour after alcohol ingestion, was proportional to amount of alcohol taken.
- 5. Baloh, Sharma, Moskowitz & Griffith, <u>Effect of Alcohol and Marijuana on Eye Movements</u>, 50 AVIAT. SPACE ENVIRON. MED., Jan 1979, at 18 (abstract available on DIALOG, file 153: Medline 1979-79) (smooth pursuit eye movement effects of alcohol overshadowed those of marijuana).
- 6. Barnes, <u>The Effects of Ethyl Alcohol on Visual Pursuit and Suppression of the Vestibulo-Ocular Reflex</u>, 406 ACTA OTOLARYNGOL SUPP. 161 (Sweden 1984) (ethyl alcohol disrupted visual pursuit eye movement by increasing number of nystagmic "catch-up saccades").
- 7. Burns & Moskowitz, <u>Psychophysical Tests for DWI Arrest</u>, U.S. Dept. of Transportation Rep. No. DOT-HS-802-424 (1977) (recommended the three-test battery developed by SCRI (one-leg stand, walk and turn, and HGN) to aid officers in discriminating BAC level).
- 8. Burns, The Robustness of the Horizontal Gaze Nystagmus (HGN) Test, U.S. Dept. of Transportation 2004. Concludes that HGN as used by law enforcement is a robust procedure and the data obtained in this report does not support changes or revisions to the current testing or procedure
- 9. Church & Williams, <u>Dose- and Time-Dependent Effects of Ethanol</u>, 54 ELECTROENCEPHALOGRAPHY & CLIN. NEUROPHYSIOL., Aug. 1982, at 161

- (abstract available on DIALOG, file 11: Psychinfo 1967-85 or file 72: Embase 1982-85) (positional alcohol nystagmus increased with dose levels of ethanol).
- 10. Citek, Ball and Rutledge, <u>Nystagmus Testing in Intoxicated Individuals</u>, Vol. 74, No. 11, Nov. 2003, Optometry, established that the HGN test administered in the standing, seated, and supine postures is able to discriminate impairment at criterion BAC's of 0.08% and 0.10%.
- 11. Compton, <u>Use of the Gaze Nystagmus Test to Screen Drivers at DWI Sobriety Checkpoints</u>, U.S. Dept. of Transportation (1984) (field evaluation of HGN test administered to drivers through car window in approximately 40 seconds: "the nystagmus test scored identified 95% of the impaired drivers" at 2; 15% false positive for sober drivers, <u>id.</u>).
- 12. Fregly, Bergstedt & Graybiel, <u>Relationships Between Blood Alcohol</u>, <u>Positional Alcohol Nystagmus and Postural Equilibrium</u>, 28 Q.J. OF STUD. ON ALCOHOL, March 1967, at 11, 17 (declines from baseline performance levels correlated with peak PAN I responses and peak blood alcohol levels).
- 13. Goldberg, Effects and After-Effects of Alcohol, Tranquilizers and Fatigue on Ocular Phenomena, ALCOHOL AND ROAD TRAFFIC 123 (1963) (of different types of nystagmus, alcohol gaze nystagmus is the most easily observed).
- 14. Helzer, <u>Detection DUIs Through the Use of Nystagmus</u>, LAW AND ORDER, Oct. 1984, at 93 (nystagmus is "a powerful tool for officers to use at roadside to determine BAC of stopped drivers...(O)fficers can learn to estimate BACs to within an average of 0.02 percent of chemical test readings." Id. at 94).
- 15. L.R. Erwin, DEFENSE OF DRUNK DRIVING CASES (3d ed. 1985) ("A strong correlation exists between the BAC and the angle of onset of (gaze) nystagmus." <u>Id</u>. at 8.15A(3).
- 16. Lehti, <u>The Effect of Blood Alcohol Concentration on the Onset of Gaze Nystagmus</u>, 136 BLUTALKOHOL 414 (West Germany 1976) (abstract available on DIALOG, file 173: Embase 1975-79) (noted a statistically highly significant correlation between BAC and the angle of onset of nystagmus with respect to the midpoint of the field of vision).
- 17. Misoi, Hishida & Maeba, <u>Diagnosis of Alcohol Intoxication by the Optokinetic Test</u>, 30 Q.J. OF STUD. ON ALCOHOL 1 (March-June 1969) (optokinetic nystagmus, ocular adaptation to movement of object before eyes, can also be used to detect central nervous system impairment caused by alcohol. Optokinetic nystagmus is inhibited at BAC of only .051 percent and can be detected by optokinetic nystagmus test. Before dosage subjects could follow a speed of 90 degrees per second; after, less than 70 degrees per second).
- 18. Murphree, Price & Greenberg, <u>Effect of Congeners in Alcohol Beverages on the Incidence of Nystagmus</u>, 27 Q.J. OF STUD. ON ALCOHOL, June 1966, at 201 (positional nystagmus is a consistent, sensitive indicator of alcohol intoxication).

- 19. Nathan, Zare, Ferneau & Lowenstein, <u>Effects of Congener Differences in Alcohol Beverages on the Behavior of Alcoholics</u>, 5 Q.J. OF STUD. ON ALCOHOL SUPP., may 1970, at 87 (abstract available on DIALOG, file 11: Psychinfo 1967-85) (incidence of nystagmus and other nystagmoid movements increased with duration of drinking).
- 20. Norris, The Correlation of Angle of Onset of Nystagmus With Blood Alcohol Level:

  Report of a Field Trial, CALIF. ASS'N CRIMINALISTICS NEWSLETTER, June 1985, at 21 (The relationship between the ingestion of alcohol and the inset of various kinds of nystagmus "appears to be well documented." Id. "While nystagmus appears to be useful as a roadside sobriety test, at this time, its use to predict a person's blood alcohol level does not appear to be warranted." Id. at 22).
- 21. Nuotto, Palva & Seppala, <u>Naloxone Ethanol Interaction in Experimental and Clinical Situations</u>, 54 ACTA PHARMACOL. TOXICOL. 278 (1984) (abstract available on DIALOG, file 5: Biosis Previews 1981-86) (ethanol alone dose-dependently induced nystagmus).
- 22. Oosterveld, Meineri & Paolucci, <u>Quantitative Effect of Linear Acceleration on Positional Alcohol Nystagmus</u>, 45 AEROSPACE MEDICINE, July 1974, at 695 (Gloading brings about PAN even when subject has not ingested alcohol; however when subjects ingested alcohol, no PAN was found when subjects were in supine position, even with G-force at 3).
- 23. Penttila, Lehti & Lonnqvist, <u>Nystagmus and Disturbances in Psychomotor Functions Induced by Psychotropic Drug Therapy</u>, 1974 PSYCHIAT. FENN. 315 (abstract available on DIALOG, file 173: Embase 1975-79) (psychotropic drugs induce nystagmus).
- 24. Rashbass, <u>The Relationship Between Saccadic and Smooth Tracking Eye Movements</u>, 159 J. PHYSIOL. 326 (1961) (barbiturate drugs interfere with smooth tracking eye movement).
- 25. Richman, McAndrew, Decker and Mullaney, <u>An Evaluation of Pupil Size Standards Used By Police Officers for Detecting Drug Impairment</u>, Vol. 75, No. 3, March 2004, Opportunity, determined normative values and potential ranges for pupillary responses using the specific DEC program protocols for pupil testing in non-impaired persons.
- 26. Savolainen, Riihimaki, Vaheri & Linnoila, <u>Effects of Xylene and Alcohol on Vestibular and Visual Functions in Man</u>, SCAND. J. WORK ENVIRON. HEALTH 94 (Sweden 1980) (abstract available on DIALOG, file 172: Embase 1980-81 on file 5: Biosis Previews 1981-86) (the effects of alcohol on vestibular functions (e.g., positional nystagmus) were dose-dependent).
- 27. Seelmeyer, <u>Nystagmus, A Valid DUI Test</u>, LAW AND ORDER, July 1985, at 29 (Horizontal Gaze Nystagmus test is used in "at least one law enforcement agency in each of the 50 states" and is "a legitimate method of establishing probable cause." Id.).
- 28. Smith, Hayes, Yolton, Rutledge and Citek, <u>Drug Recognition Expert Evaluations Made</u> Using Limited Data, Forensic Science International 130 (2002), p. 167-173,

- demonstrated that DRE officers can make a correct positive identification of drug intoxication with limited information.
- 29. Tharp, Burns & Moskowitz, <u>Circadian Effects on Alcohol Gaze Nystagmus</u> (paper presented at 20th annual meeting of Society for Psychophysiological Research), abstract in 18 PSYCHOPHYSIOLOGY, March 1981 (highly significant correlation between angle of onset of AGN and BAC).
- 30. Tharp, Burns & Moskowitz, <u>Development and Field Test of Psychophysical Tests for DWI Arrests</u>, U.S. Dept. of Transportation Rep. No. DOT-HS-805-864 (1981) (standardized procedures for administering and scoring the SCRI three-test battery; participating officers able to classify 81% of volunteers above or below .10).
- 31. Umeda & Sakata, <u>Alcohol and the Oculomotor System</u>, 87 ANNALS OF OTOLOGY, RHINOLOGY & LARYNGOLOGY, May-June 1978, at 392 (in volunteers whose "caloric eye tracking pattern" (CETP) was normal before alcohol intake, influence of alcohol on oculomotor system appeared consistently in the following order: (1) abnormality of CETP, (2) positional alcohol nystagmus, (3) abnormality of eye tracking pattern, (4) alcohol gaze nystagmus).
- 32. Wilkinson, Kime & Purnell, <u>Alcohol and Human Eye Movement</u>, 97 BRAIN 785 (1974) (oral dose of ethyl alcohol impaired smooth pursuit eye movement of all human subjects).
- 33. Zyo, Medico-legal and Psychiatric Studies on the Alcohol Intoxicated Offender, 30 JAPANESE J. OF LEGAL MED., No. 3, 1976, at 169 (abstract available on DIALOG, file 21: National Criminal Justice Reference Service 1972-85) (recommends use of nystagmus test to determine somatic and mental symptoms of alcohol intoxication as well as BAC).

# SESSION IV

# OVERVIEW OF DRUG EVALUATION AND CLASSIFICATION PROCEDURES

# SESSION IV OVERVIEW OF DRUG EVALUATION AND CLASSIFICATION PROCEDURES

Upon successfully completing this session the student will be able to:

- Name the components of the Drug Evaluation and Classification program drug influence evaluation.
- State the purpose of each component.
- Describe the activities performed during each component.
- Correctly answer the "topics for study" questions at the end of this session.

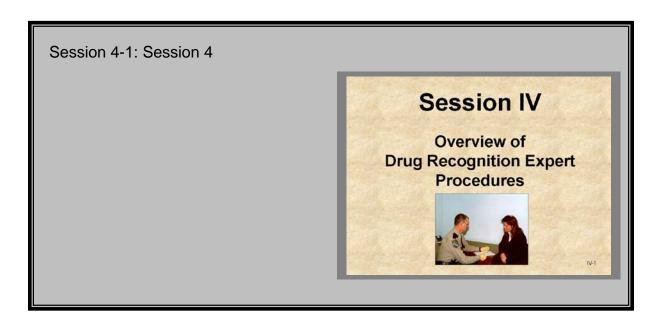
## CONTENT SEGMENTS

- A. Components of the Drug
  Evaluation and Classification
  Procedure
- B. Interview of the Arresting Officer
- C. The Preliminary Examination
- D. Examinations of the Eyes
- E. Divided Attention Psychological Tests
- F. Examinations of Vital Signs
- G. Dark Room Checks of Pupil Size
- H. Examination of Muscle Tone
- I. Examination for Injection Sites
- J. Toxicological Examination
- K. Video Demonstration

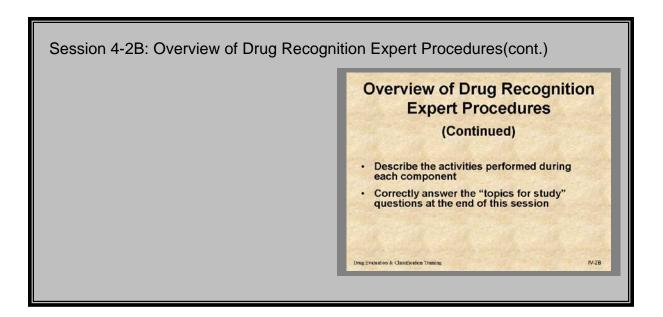
# LEARNING ACTIVITIES

- Instructor Led Presentations
- Instructor Led Demonstrations
- Video Presentations
- Reading Assignments

# I. OVERVIEW OF DRUG EVALUATION AND CLASSIFICATION PROCEDURES

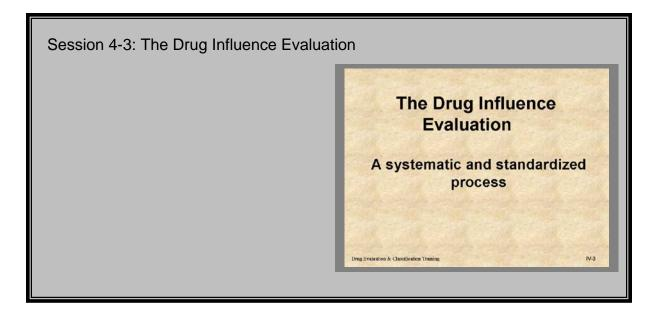






Briefly describe the objectives for this session.

# A. Components of the Process



## The Drug Influence Evaluation

The DEC procedure is a systematic and standardized method of examining a subject to determine:

- Whether the subject is impaired, and if so,
- Whether the impairment is caused by drugs or a medical condition.

• And if drugs, the category (or categories) of drugs that is/are the likely cause of the subject's impairment.

The process is systematic in that it is based on a careful assessment of a variety of observable signs and symptoms that are known to be reliable indicators of drug impairment.

Write on the dry erase board or flip-chart: "A SYSTEMATIC PROCESS."

• Some of these observable signs and symptoms relate to the subject's appearance.

Write "appearance" on the dry erase board or flip-chart.

• Some of these observable signs and symptoms relate to the subject's behavior.

Write "behavior" on the dry erase board or flip-chart.

• Some relate to the subject's performance of carefully administered psychophysical tests.

Ask students: "What does 'psychophysical' mean?"

Point out that "psychophysical" relates to the subject's mind (psyche) and body (physique).

Write "psychophysical testing" on the dry erase board or flip-chart.

- Drugs impair the subject's ability to control his or her mind and body.
- Psychophysical tests can disclose that the subject's ability to control mind and body is impaired.
- The specific manner in which the subject performs the psychophysical tests may help indicate the category or categories of drugs causing the impairment.
- Some of the observable signs and symptoms relate to the subject's automatic responses to the specific drugs that are present.

All of these reliable indicators are examined and carefully considered before a judgment is made concerning what categories of drugs are affecting the subject.

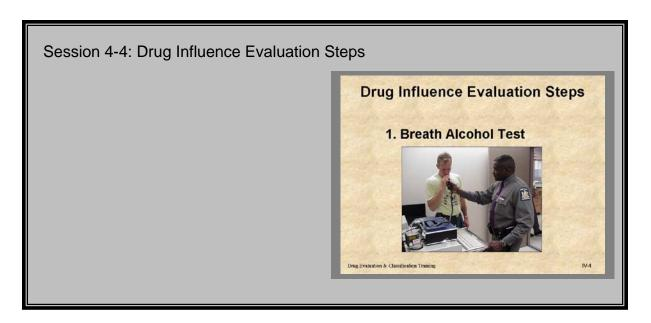
The evaluation is standardized in that it is administered the same way, every time.

• Emphasize that DREs should always try to conduct the 12-step process in the same manner each time. However, there may be times when that is not possible, i.e., uncooperative subject, equipment failure, or refusals. Explain that if they are unable to complete all steps of the evaluations, that they must explain the reasons for this in their narrative report and if they are still able to form an opinion, what evidence and observations support their opinion.

Ask students: "Why is it so important to perform the drug influence evaluation in exactly the same way, every time?"

Probe to draw out all major reasons for standardization.

- Standardization helps to ensure that no mistakes are made.
- No examinations are left out.
- No extraneous or unreliable "indicators" are included.
- Standardization helps to promote professionalism among drug recognition experts.
  - Discuss examples of reasons when the DRE may be unable to complete each step of the evaluation, i.e., injuries, uncooperative subject, equipment failure.
- Standardization helps to secure acceptance in court.
  - In such cases, the DRE may still be able to form an opinion based upon the evidence obtained. State v. Cammack, 1997 WL 104913 (Minnesota Ct. Appeals, 1997) ruled that a DRE need not complete the entire 12-step evaluation for an opinion to be admissible so long as there is sufficient admissible evidence.



# <u>Drug Influence Evaluation Steps</u>

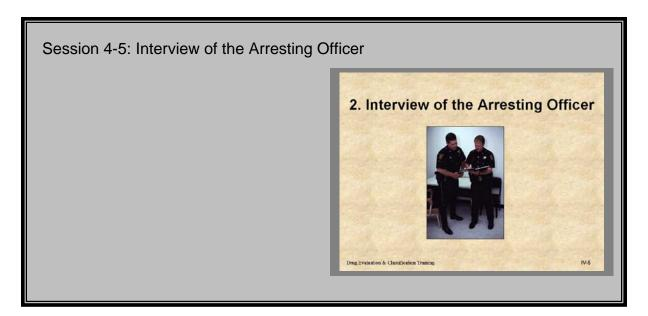
The Drug Evaluation and Classification drug influence evaluation has twelve components.

• Refer students to the 12-step evaluation checklist on page IV-4 of their participant manual.

## Breath Alcohol Test


The Breath Alcohol Test is needed to determine Blood Alcohol Concentration (BAC).

- The purpose of the breath test is to determine whether the specific drug, alcohol, may be contributing to the impairment observed in the subject.
- Obtaining an accurate measurement of BAC enables the DRE to assess whether alcohol may be the sole cause of the observable impairment, or whether it is likely that some other drug or drugs, or other complicating factors are contributing to the impairment.
- Remind students that many subjects who are under the influence of drugs other than alcohol also have alcohol in their system.



## The Interview of the Arresting Officer

- In most cases, the subjects you will examine will not be people that you arrested.
- The arresting officer may have seen or heard things that would be valuable indicators of the kinds of drugs the subject has ingested.
- The arresting officer, in searching the subject, may have uncovered drug related paraphernalia, or even drugs themselves.
- The arresting officer also may be able to alert you to important information about the subject's behavior that could be very valuable for your own safety.




## The Preliminary Examination

Remind students that protective gloves must be worn from this portion of the evaluation on.

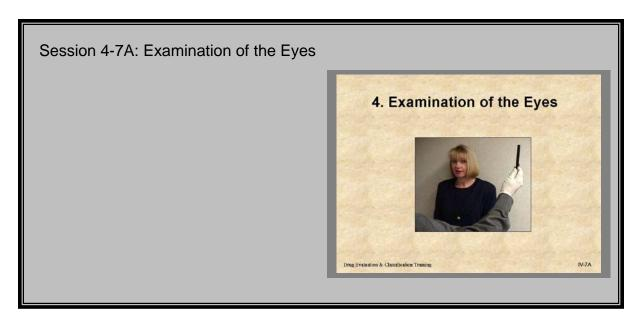
The preliminary examination is your first opportunity to observe the subject closely and directly.

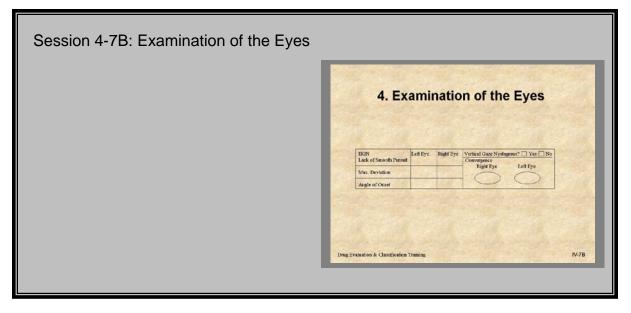
- A major purpose of the preliminary examination is to determine if the subject may be suffering from an injury or some other medical condition not necessarily related to drugs.
  - o Analogy: The preliminary examination is a "fork in the road." It can help you decide whether to continue with the drug influence evaluation, to pursue a possible medical complication, or to proceed with a DWI (alcohol) case.
- Another major purpose of the preliminary examination is to begin systematically assessing the subject's appearance, behavior and automatic bodily responses for signs of drug induced impairment.
  - Emphasize that the term "preliminary" does not imply "unimportant." Very valuable evidence often comes to light during the preliminary examination.



• The preliminary examination consists of a series of questions dealing with possible injuries or medical problems; observations of the subject's face, speech and breath; pupil size and tracking ability; initial checks of the subject's eyes; and, an initial examination of the subject's pulse.

- While you are assessing the subject's tracking ability, you can also perform a preliminary assessment of whether Horizontal Gaze Nystagmus is present in the subject's eyes. In particular, if the nystagmus or "jerking" is observed, an initial estimation of the angle of onset can be made. The approximate angle of onset may help to determine whether the subject has consumed some drug other than alcohol.
- Emphasize that courts generally accept these questions as not being in conflict with the subject's Constitutional rights. However, the students must comply with their own department's policies as to whether they should advise the subjects of their Constitutional rights before asking these questions.



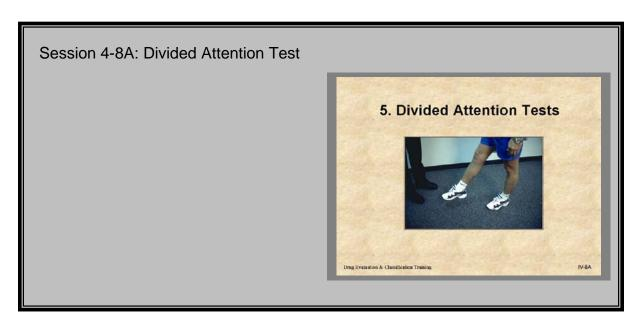


## Examinations of the Eyes

Certain drugs produce very easily observable effects on the eyes.

Ask students: "What do we look for, in a subject's eyes, to determine if he or she may be under the influence of alcohol?" Probe, as necessary, to draw out the response "nystagmus."

- One of the most dramatic of these effects is nystagmus, which means an involuntary jerking of the eyes.
- Persons under the influence of alcohol usually will exhibit Horizontal Gaze Nystagmus, which is an involuntary jerking of the eyes occurring as the eyes gaze to the side.
- Alcohol is not the only drug that causes Nystagmus.
- Horizontal Gaze Nystagmus is not the only observable effect on the eyes that will be caused by various drugs.
- Point out that the examinations of the eyes will be covered in much greater depth later in this training.

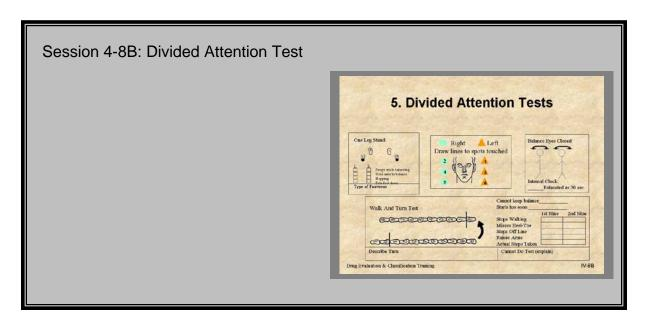


## Divided Attention Psychophysical Tests

Ask students: "What does 'divided attention' mean?" Probe, as necessary, to draw out responses indicating the concept of "concentrating on more than one thing at a time."

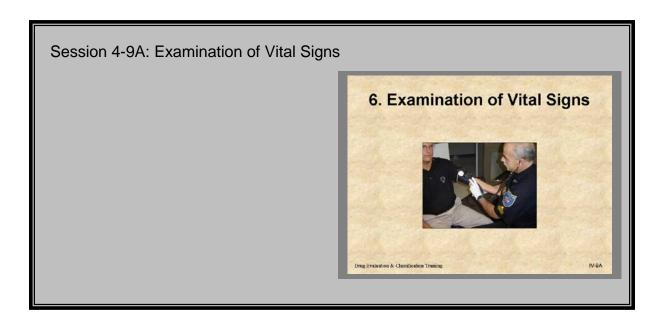
All drugs that impair driving ability will also impair the subject's ability to perform certain carefully designed divided attention tests.

These tests are familiar to you in the context of examining alcohol impaired subjects.



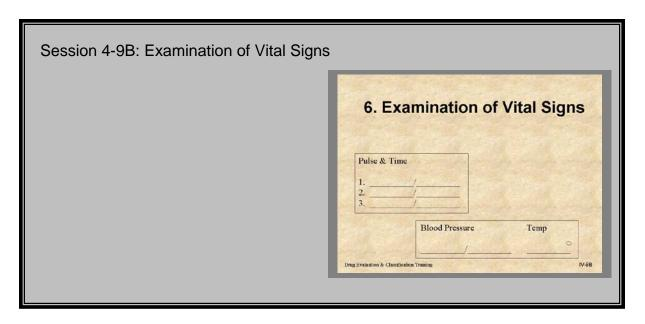
The same tests are very valuable for disclosing evidence of impairment due to drugs other than alcohol.

- Point out that students' will have opportunities to practice administering these tests subsequently in the course.
- The divided attention tests used in the DRE examination include the Romberg Balance, the Walk and Turn, One Leg Stand, and the Finger to Nose.



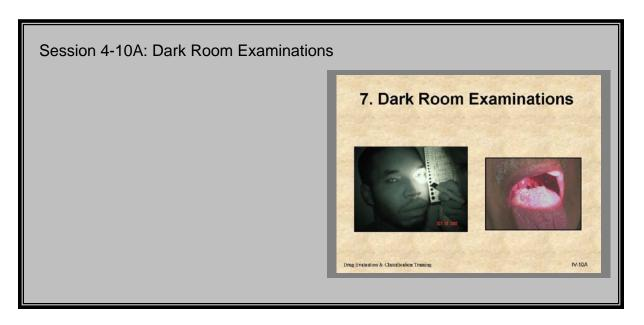
# Examinations of Vital Signs

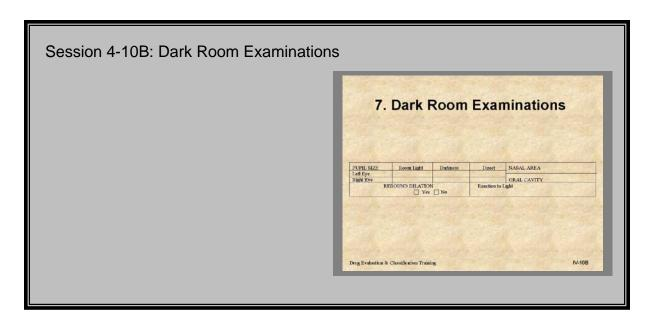
Many categories of drugs affect the operation of the heart, lungs and other major organs of the body.



These effects show up during examination of the subject's vital signs.

- Point out that the examinations of vital signs will be covered in depth later, and that students will have ample opportunity to practice measuring vital signs.
- The vital signs that are reliable indicators of drug influence include blood pressure, pulse, and temperature.



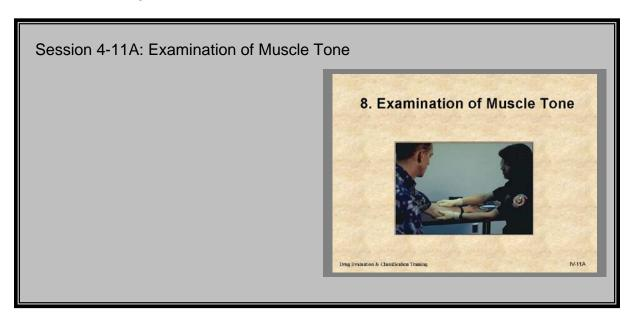


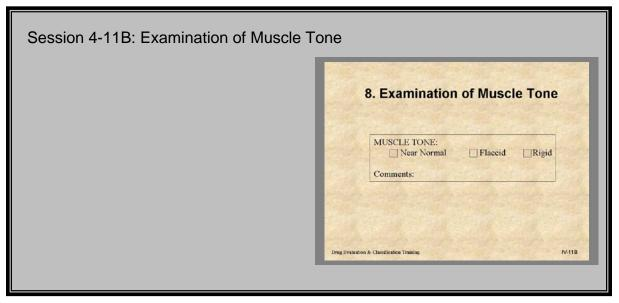
## Dark Room Examinations

Many categories of drugs affect how the pupils will appear, and how they respond to light.

- Certain kinds of drugs will cause the pupils to widen dramatically, or dilate.
- Some other drugs cause the pupils to narrow, or constrict.
- By systematically changing the amount of light entering the subject's eyes, we can observe the pupils' appearance and reaction under controlled conditions.
- We carry out these examinations in a dark room, using a penlight to control the amount of illumination entering the subject's eyes.
  - Exhibit a penlight.
- We use a device called a pupillometer to estimate the size of the subject's pupils.
  - o Exhibit a pupillometer.
  - Point out that the pupillometer has a series of circles or semicircles of various sizes.
  - o By lining the circles up along side the subject's pupil, the pupil's size can be determined.

- o Point out that students will have several opportunities to practice conducting dark room examinations later in the course.
- Other examinations are also conducted in the darkroom, using the penlight: i.e., examination of the nasal area and mouth for signs of drug use and for concealed contraband.

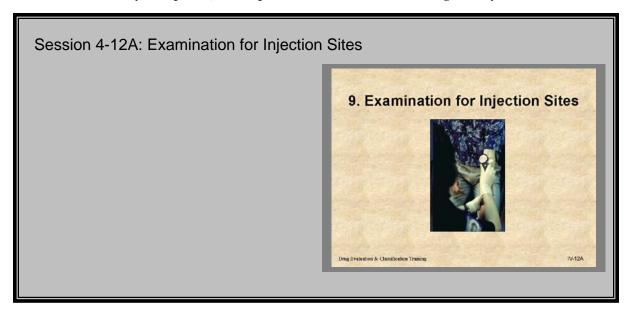


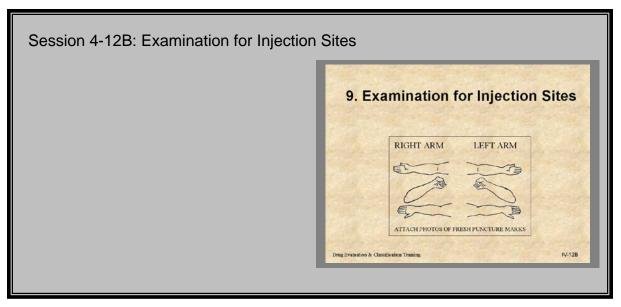


# Examination for Muscle Tone

• Certain categories of drugs can cause the user's muscles to become markedly tense, and rigid. Others may cause flaccidity, or "rubbery-like" muscle tone.

- Evidence of this muscle tone may come to light when the subject attempts to perform the divided attention tests.
- Point out that examination for muscle tone will be covered in greater depth subsequently in the course.
- Evidence of muscle tone can also be observed when taking the subject's pulse, blood pressure or while examining for injection sites.



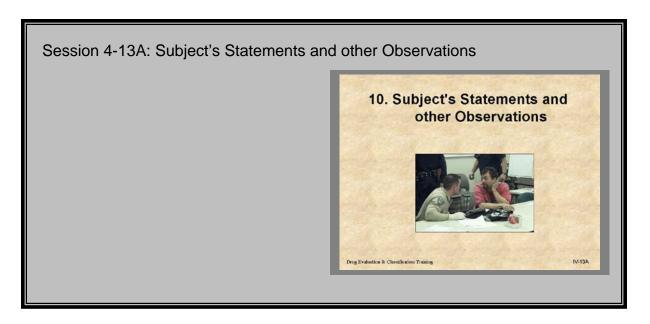


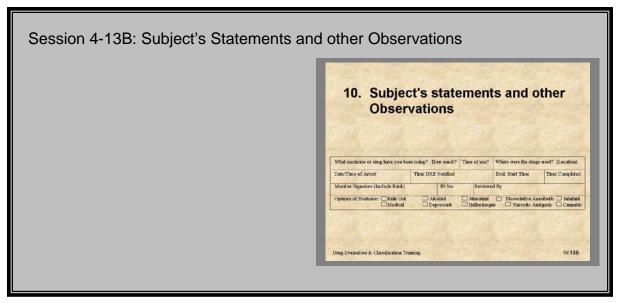
# Examination for Injection Sites

Certain drugs are commonly injected by their users, via hypodermic needles.

Ask students: "What drug is most often associated with injection via hypodermic needle?"

- Heroin is probably most commonly associated with injection, but several other types of drugs also are injected by many users.
- Uncovering injection sites on a subject provides evidence of possible drug use.



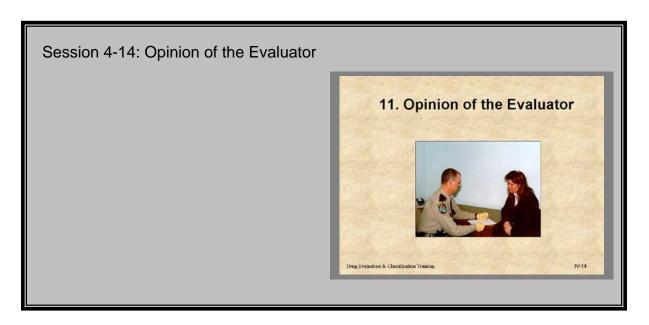


# Subject's Statement and Other Observations

At this point in the examination, the trained DRE should have reasonable grounds to believe that the subject is under the influence of a drug or drugs.

The DRE should also have at least an articulable suspicion as to the category or categories of drugs causing the impairment.

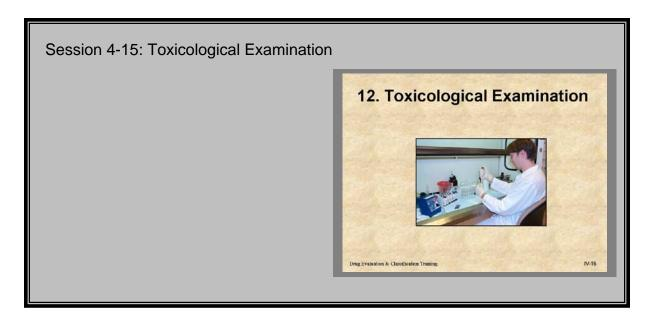
- The DRE should proceed to interview the subject to confirm their opinion concerning the drug category or categories involved.
- Emphasize that any such interview can proceed only in conformance with formal admonition and strict observance of the subject's Miranda rights.
- The DRE must carefully record the subject's statements, and any other observations that may constitute relevant evidence of drug induced impairment.
- Point out that the appropriate procedures for interviewing subjects vary with the probable category or categories of drugs involved.



#### Opinion of Evaluator

Based on all of the evidence and observations gleaned from the preceding ten steps, the DRE should be able to reach an informed conclusion as to:

- Whether the subject is under the influence of a drug or drugs, and if so,
- The probable category or categories of drugs causing impairment.
- The DRE must record a narrative summary of the facts forming the basis for their conclusion.



#### <u>Toxicological Examination</u>

The toxicological examination is a chemical test or tests designed to obtain scientific, admissible evidence to substantiate the DRE's conclusion.

Departmental policy and procedures must be followed in requesting, obtaining and handling the toxicological sample.

Solicit students' comments and questions concerning this preview of the Drug Evaluation and Classification procedures.

#### B. Interview of the Arresting Officer

The purpose of the interview of the arresting officer is to obtain a summary of the subject's actions, behaviors, etc. that led to the arrest and the suspicion that drugs other than alcohol may be involved.

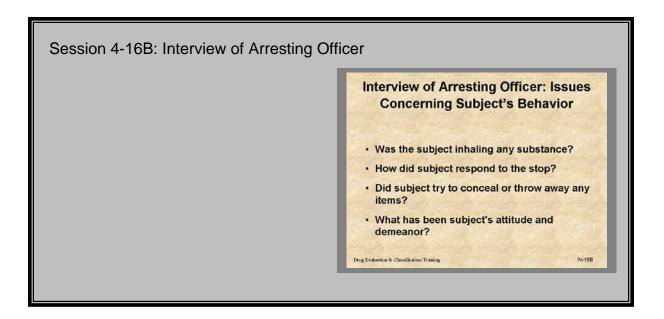
• Emphasize that DREs should form the habit of posing explicit questions to arresting officers using a systematic process. A cursory or open ended interview (e.g., "What do we have here?") may fail to elicit some relevant information, because arresting officers won't always know what is relevant to a drug examination.

# Session 4-16A: Interview of Arresting Officer Interview of Arresting Officer: Issues Concerning Subject's Behavior • Was the subject operating a vehicle? • What actions, maneuvers, etc. were observed? • Was there a crash? • Was the subject observed smoking, drinking or eating?

# Interview Behavior

Issues concerning the subject's behavior:

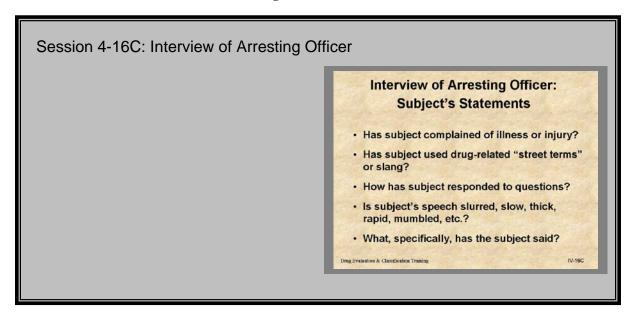
- Was the subject operating a vehicle?
- What actions, maneuvers, etc. were observed?
- Was there a crash? If yes, was the subject injured?
- Was the subject observed smoking, drinking or eating?



- Was the subject apparently inhaling any substance?
- How did the subject respond to the arresting officer's stop?
- Did the subject attempt to conceal or throw away any items or materials?
- What has been the subject's attitude and demeanor during contact with the arresting officer and have there been any changes?

Ask students to suggest any other questions that might be relevant concerning the arresting officer's observations of the subject's behavior.

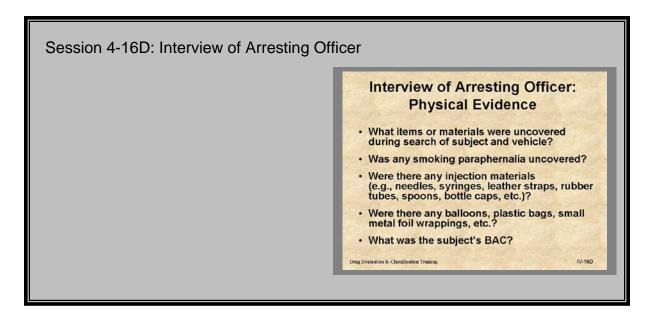
• Remind the students that they are acting as investigators and advisors to the arresting officers.



#### Interview Concerning Subject's Statements

- Has the subject complained of an illness or injury?
- Has the subject used any "street terms" or slang associated with drugs or drug paraphernalia?
- How has the subject responded to the arresting officer's questions?
- Was the subject's speech slurred, slow, rapid, thick, mumbled, etc.?
- What, specifically, has the subject said to the arresting officer?

Ask students to suggest any other questions that might be relevant concerning statements the subject made in the arresting officer's presence.



#### Interview: Physical Evidence

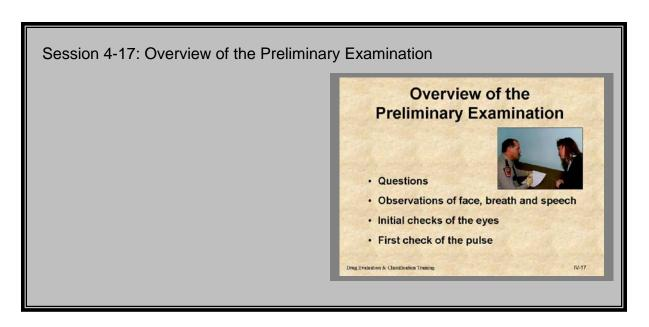
Issues concerning physical evidence:

- What items or materials were uncovered during the search of the subject or vehicle?
- Were any smoking paraphernalia uncovered?
- Were any injection materials, i.e., needles, syringes, leather straps, rubber tubes, spoons, bottle caps, etc. found?
- Were there any balloons, plastic bags, small metal foil wrappings, etc. found?
- What was the subject's blood alcohol concentration?
  - o Emphasize that the subject should be requested to submit to a breath test, if that has not already been done.

Ask students to suggest any other relevant questions concerning physical evidence.

Solicit students' comments and questions concerning the interview of the arresting officer.

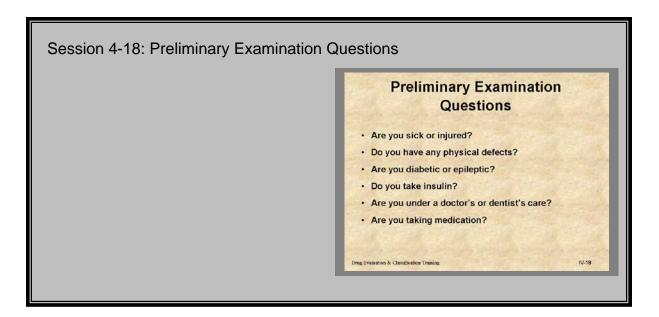
# C. The Preliminary Examination



# Preliminary Examination Overview

The preliminary examination consists of:

- Questions.
- Observations of face, breath, and speech.
- Initial checks of the eyes.
- The initial check of the subject's pulse.
  - Point out that the pulse check actually is part of the examination of the subject's vital signs. Pulse is checked three times during the drug influence evaluation.



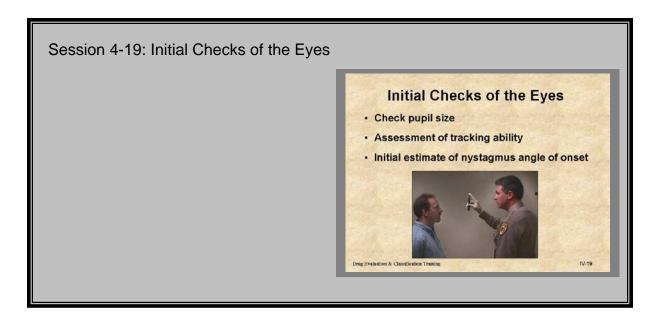
# Preliminary Examination Questions

The questions deal with injuries or medical problems the subject may have. They include:

• Point out that these questions are incorporated into the Standardized Drug Influence Evaluation Form, which the students will use during all of their practice sessions.

Briefly discuss the relevance of each question.

- Are you sick or injured?
- Do you have any physical defects?
- Are you diabetic or epileptic?
- Do you take insulin?
- Are you under a doctor or dentist's care?
- Are you taking medication?



#### Initial Checks of the Eyes

The initial checks of the subject's eyes include several particularly important items.

- Check of the size of each pupil.
  - A pupillometer is a device to estimate the size of the subject's pupils.
  - Point out that, if the two pupils are of unequal size, this may indicate that the subject is suffering from a head injury, brain tumor, or other condition that may require prompt medical attention.
  - Also point out that the influence of certain categories of drugs may be indicated if the pupils are dilated or constricted.
- Assessment of the ability of the eyes to track a moving object.
  - o Demonstrate how to use a stimulus to assess the ability of eyes to track a moving object.
  - o The presence of Nystagmus indicates the possible presence of certain categories of drugs.
  - Point out that, if the two eyes do not exhibit the same tracking ability, this too may indicate a head injury or other medical problem.
- Initial estimation of the angle of onset of Horizontal Gaze Nystagmus.

- o The approximate angle of onset may indicate the presence of some drug other than alcohol.
- Point out that certain categories of drugs cause Horizontal Gaze Nystagmus. For example, this will be true of CNS Depressants, Inhalants and Dissociative Anesthetics.
- The approximate angle of onset may indicate the presence of some drug other than alcohol.

Remind students that there is a general correspondence, or correlation, between blood alcohol concentration and the angle of onset of nystagmus. Generally speaking, the higher the BAC, the earlier the angle of onset.

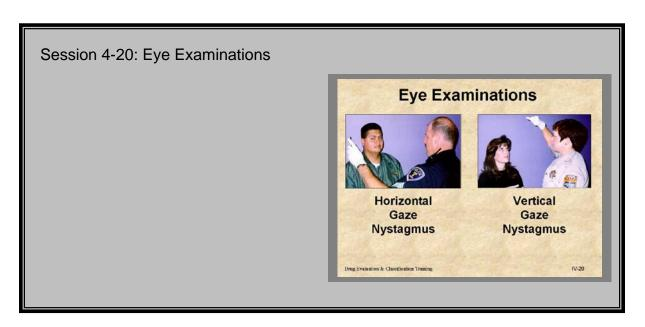
But, if the subject has also ingested some other drug that also causes Nystagmus, the angle of onset may occur even earlier than the Blood Alcohol Concentration would indicate.

• Example: Suppose you are examining a subject who is known to have a BAC of 0.05.

Based on that alcohol level alone, you would expect that the angle of onset of nystagmus would be somewhere in the neighborhood of 45 degrees. But if that subject has also ingested a Dissociative Anesthetic, the onset could occur much earlier, perhaps as soon as the eyes start to move to the side.

- Emphasize if the Nystagmus onset occurs much earlier than would be expected from the alcohol level alone, the DRE should be alert to the possible presence of some drug other than alcohol.
- But also emphasize the Nystagmus onset angle could correspond very closely to what would be expected from the alcohol level alone even though the subject has ingested large quantities of other drugs.
- For example: Cannabis, Narcotic Analgesics, CNS Stimulants and Hallucinogens do not cause nystagmus, and will not affect the angle of onset.

#### D. Examinations of the Eyes



# Eye Examinations

Selectively reveal the items on the slide.

• Emphasize that this test is a full scale, formal and precise examination, unlike the initial estimation of angle of onset conducted during the preliminary examination.

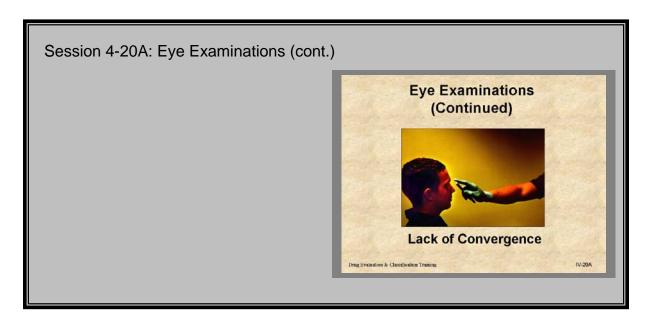
The Examinations of the Eyes consist of three tests:

#### Horizontal Gaze Nystagmus (HGN)

- Clue #1 Lack of smooth pursuit.
- Clue #2 Distinct and sustained nystagmus at maximum deviation.
- Clue #3 Angle of Onset
  - o Point out if the subject's eyes begin to jerk before they have moved to the 30 degree angle, the DRE will not attempt to estimate the angle precisely, but will simply record that the subject exhibits "immediate onset."
- Point out the importance of checking for each of these clues in every examination of the eyes.

#### Vertical Gaze Nystagmus

- Point out that Vertical Gaze Nystagmus is an involuntary jerking of the eyes (up-and-down) which occurs when the eyes gaze upward at maximum elevation.
- Select a student, and demonstrate how to perform a test of Vertical Gaze Nystagmus on that student. The instructor should hold the stimulus horizontally in front of the subject's face and about 12-15 inches in front of their face. Instruct the person to focus on the center of the stimulus, and to keep the head steady. Raise the stimulus until the subject's eyes are elevated as far as possible. Hold the eyes at that position for a minimum four seconds. If the eyes are observed to jerk noticeably, Vertical Gaze Nystagmus is present.
- Point out that certain types of drugs tend to cause Vertical Gaze Nystagmus, while others do not. Also point out that Vertical Gaze Nystagmus tends to develop with relatively high doses of certain drugs for that individual.



#### Lack of Convergence

Illustrate on the dry erase board or flip-chart different examples of Lack of Convergence.

• Point out that Lack of Convergence is the inability of the eyes to draw in toward the center (cross) while fixating on a stimulus being moved in toward the bridge of the nose.

Lack of Convergence is checked by first getting the subject to focus on and track the stimulus as it slowly moves in a circle in front of the subject's face.

- Point out that the circular motion (either left or right) serves to demonstrate that the subject is tracking the stimulus.
- Demonstrate this circular motion, using the student volunteer.

Then, the stimulus is slowly pushed in toward the bridge of the subject's nose and held for approximately one (1) second.

- Demonstrate, using the student volunteer.
- Point out that the stimulus does not actually touch the subjects nose, stopping approximately 2 inches from the nose.

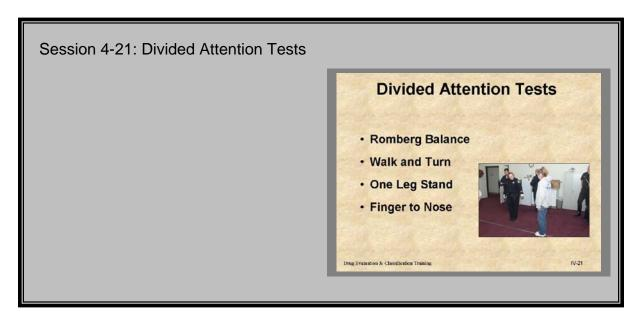
Under the influence of certain types of drugs, the eyes may not be able to converge.

Point out that many people may not be able to converge their eyes.

Excuse the student volunteer and thank him or her for participating.

Solicit students' comments and questions concerning the Examinations of the Eyes.

# E. Divided Attention Psychophysical Tests



Several Divided Attention tests used for drug examinations are the same familiar tests used for examining alcohol impaired subjects.

- Romberg Balance
  - o <u>Point out</u>: the Romberg Balance test used by DREs is a modified version of the original test developed in the 19<sup>th</sup> Century.
  - Point out that the Romberg test is administered by asking the subject to tilt their head back slightly and close the eyes, and estimate 30 seconds, when they believe 30 seconds have passed, they are to tilt their head forward, open their eyes and say "Stop."
- Walk and Turn
- One Leg Stand
  - o <u>Point out</u> that the One Leg Stand is administered twice during the DEC drug influence evaluation (one on each leg).
- Finger to Nose

Point out that all of these tests were covered in their entirety in Session III of the Pre-School

Note: Instructors may need to review the tests. If so, the tests are detailed in the participants manual for this session.

#### Walk and Turn Demonstration

#### Instructions stage:

- Select a student known to be proficient in administering the Walk and Turn test.
- Select another student to serve as the test subject.
- Instruct the student administrator to administer the Walk and Turn test to the student subject.
- Point out that officer safety is of major importance during this test.

Ask the class if anything was missed or done incorrectly.

- Excuse the students, following the demonstration, and thank them for participating.
- Point out that students' will have numerous opportunities to observe and practice the divided attention tests during the remainder of the course.

#### One-Leg Stand Test Demonstration

#### Instructions stage:

- Select a student known to be proficient in administering the One-Leg Stand test.
- Select another student to serve as the test subject.
- Instruct the student administrator to administer the One-Leg Stand test to the student subject.
- Point out that officer safety is of major importance during this test.

Ask the class if anything was missed or done incorrectly.

- Excuse the students, following the demonstration, and thank them for participating.
- Point out that students' will have numerous opportunities to observe and practice the divided attention tests during the remainder of the course.

#### Finger to Nose Demonstration

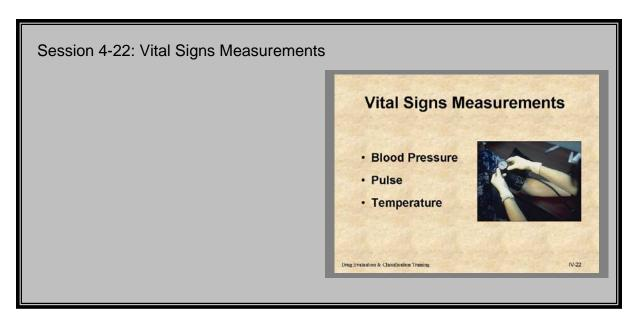
# Instructions stage:

- Select a student known to be proficient in administering the Finger to Nose test to administer the test.
- Select another student to serve as the test subject.
- Instruct the student administrator to administer the test to the student subject.

Ask the class if anything was missed or done incorrectly.

- Excuse the students, following the demonstration, and thank them for participating.
- Point out that students' will have numerous opportunities to observe and practice the divided attention tests during the remainder of the course.

# F. Examinations of Vital Signs



 Point out that these examinations will be covered in detail in Session VII.

The Vital Signs consist of three things routinely measured in basic physical examinations.

- Blood pressure.
- Pulse.
- Temperature.

These measurements require some familiar instruments. Display these items.

- Stethoscope.
- Blood pressure cuff and gauge (sphygmomanometer).
- Thermometer.

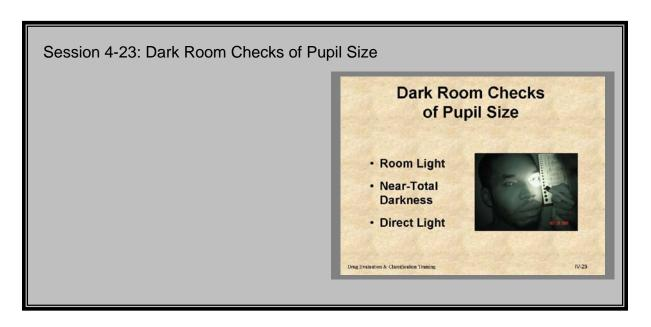
NOTE: An oral thermometer with disposable mouthpieces is recommended.

Timepiece capable of measuring in seconds.

• Point out that procedures for measuring blood pressure, pulse and temperature will be explained and practiced later in this course.

Solicit students' comments and questions concerning examinations of vital signs.

#### G. Dark Room Examinations



The principal activity that takes place during the dark room examinations is the estimation of pupil size under three lighting conditions.

- Room light.
- Near total darkness.
- Direct light.

Point out that the Room Light measurement is conducted prior to darkening the room lights. Whenever possible, the room light estimation should be conducted in the same room where the other pupil estimations are conducted.

Another officer should always accompany you and the subject into the dark room.

Point out that this is essential for officer safety. Remind students that no one should be carrying a weapon when in the presence of a subject during the dark room examination.

#### Room Light

Before turning off the lights, you will estimate the size of the subject's pupils under room light.

Point out that some departments require that the subject be handcuffed before going into the darkroom.

You must always first estimate the left pupil, then the right.

- Point out that the subject should be instructed not to try to focus on you or on the penlight, but to look "slightly up and at a specific focal point" (straight ahead and several feet away) during the estimation of pupil size.
- You must position the pupillometer alongside the eye to ensure an accurate estimation.
- After you have completed the room light estimations, turn off the lights and wait 90 seconds to allow your eyes and the subject's eyes to adapt to the dark.

# Near Total Darkness

The next check will be of pupil size under near total darkness.

- You will need the bare minimum amount of light necessary to see the subject's pupils and the pupillometer.
- You can create the necessary light by covering the tip of the penlight with your finger or thumb.
  - o Demonstrate this. Point out the reddish glow that emanates. If possible, darken the room and exhibit the reddish glow.
- The light is then brought up alongside the subjects left eye just until it is possible to distinguish the colored portion of the eye (Iris).
- Hold the pupillometer alongside the eye and locate the circle or semicircle closest in size to the pupil.
- Repeat the procedure for the right eye.

#### <u>Direct Light</u>

The third and final check will be of the pupil size under direct light.

- You will shine the full strength of the penlight directly into the subject's eye for 15 seconds.
  - o Point out that it is necessary to maintain reasonably fresh batteries in the penlight.
- Do this by bringing the light in from the side of the subject's face.
  - o Demonstrate this, using a student volunteer.
- The penlight should be held close enough to the subject's eye so that its beam fills the eye socket.

- o Demonstrate this. Point out that this will illuminate the area that usually would be discolored if the subject had a "black eye."
- When the light is initially shown into the eye, you will check for the pupil's reaction to light. Then immediately estimate the pupil size under direct light.
  - o If possible, darken the room and exhibit the illumination using a student volunteer.
- Emphasize that it is very important not to position the penlight too closely or too far away, since this will affect the constriction or dilation of the pupil.

Excuse the student and thank him or her for participating.

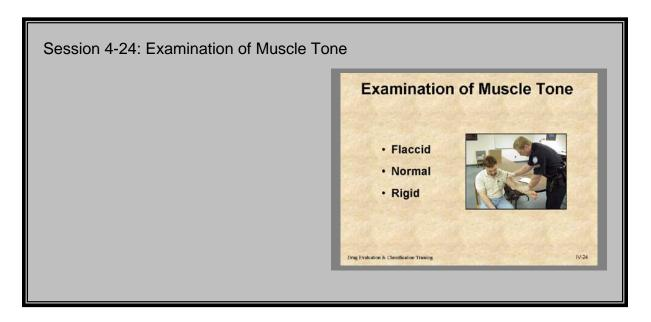
# Other Activities

Two other activities are conducted while in the darkroom.

- Examination of the nasal area.
- Examination of the oral cavity.

Solicit students' comments and questions concerning these checks of pupil size.

#### H. Examination of Muscle Tone



#### Muscle Tone

Starting with the subject's left arm, examine the arm muscles.

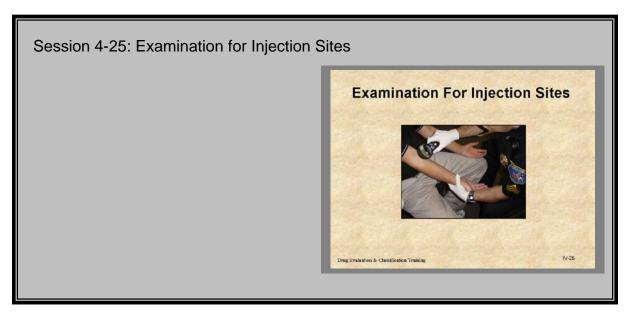
Firmly grasp the upper arm and slowly move down to determine muscle tone.

The muscles should appear flaccid, normal or rigid to the touch.

• Demonstrate.

Examine the right arm in the same fashion.

## I. Examination for Injection Sites



# Injection Sites

Some injection sites may be relatively easy to notice.

- Persons who frequently inject certain drugs develop lengthy scars, called "tracks," from repeated injections in the same veins.
- Injection of certain drugs may result in severe caustic action against the skin and flesh, producing easily observable sores.

Often, a fresh injection site may not be readily observable.

• Point out that injection sites can be observed with some drug categories. Injection sites will be covered in detail in Session XVII.

Frequently, a DRE will locate the injection site initially by touch, running the fingers along such commonly used locations as the neck, forearms, wrists, back of hand, etc.

- Emphasize that gloves should be worn when touching the subject.
- Select a student and demonstrate a tactile search for injection sites.

When the DRE locates a possible injection site, a light magnifying lens, commonly known as a "ski light" is used to provide a magnified visual examination.

- "Ski" short for schematic.
- Display this instrument. Demonstrate its use.

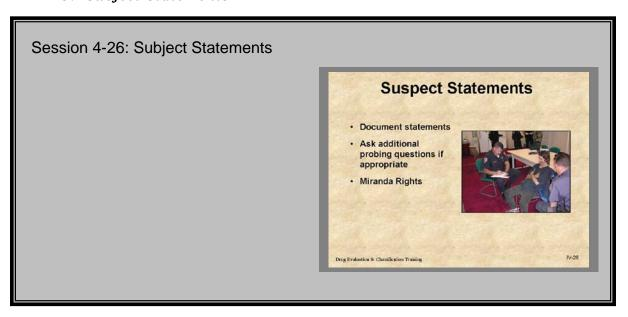
Solicit students' comments and questions concerning examination for injection sites.

<u>Point</u> out that hypodermic needles are sized according to gauge. The gauge of a needle is a measurement of the inside diameter.

• Point out that the gauge number represents how many needles of that size would be needed to equal one inch. The higher the gauge, the smaller the diameter of the needle, i.e., a 16 gauge needle is 1/16<sup>th</sup> of an inch.

During this step, the third pulse is taken.

# J. Subject Statements



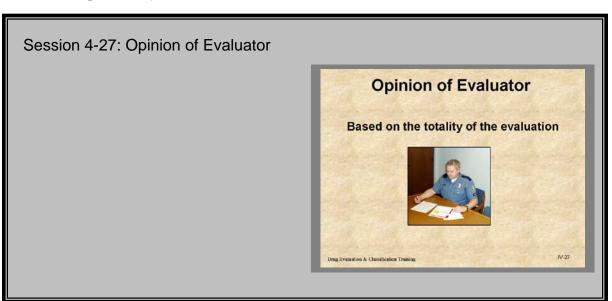
All spontaneous statements and subject's response to questions should be documented. Ask additional probing questions as appropriate.

• Remind students to make sure the subject has been advised of their constitutional rights.

• Give specific examples of probing questions, admissions and denials.

Ask students for additional examples and list all on dry erase board or flip-chart.

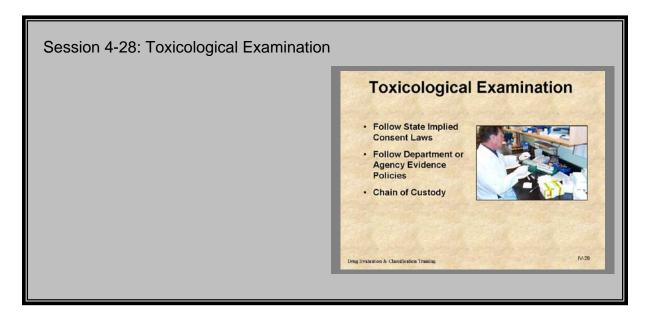
# K. Opinion of Evaluator



By this point in the evaluation, the DRE should have formed an opinion of the category or categories of drugs responsible for any observed impairment.

This opinion is based on the totality of the evaluation.

# L. Toxicological Examination



#### Toxicology Samples

Your State's implied consent statues will dictate the type of sample you can obtain; urine, blood, breath, or saliva.

 Review the students' department's policy and procedures for requesting, obtaining and handling toxicological samples.

Ask the students to relate the law of their state. The implied consent laws may vary significantly from state to state.

Have the students discuss their individual laws and possibly write their requirements on the flip-chart for comparison.

#### Specimen Containers

The type of container for collecting the sample will be dictated by the type of sample taken and the laboratory requirements where it will be tested.

Containers should be sterile and have a lid that will seal tightly. Make sure the seal is tight to prevent leaks.

#### Obtaining a Sample

Urine – normally the officer must witness the collection of the sample.

Blood – should be drawn by a qualified technician and witnessed by the officer.

- The sample must include a preservative. This is often pre-packaged in the container intended for this use.
- Samples should be refrigerated or frozen as soon as possible to minimize degeneration during storage.

#### Chain of Custody

Establish a policy dictating the chain of custody, if one does not already exist.

Establish a policy for your Department on:

- The sealing of evidence to include officer identification markings; (i.e., initials, labels, tags and packaging).
- Paperwork for the chain of custody and laboratory analysis of your sample.
- Transportation of the sample to the laboratory.

Return reporting of the laboratory analysis.

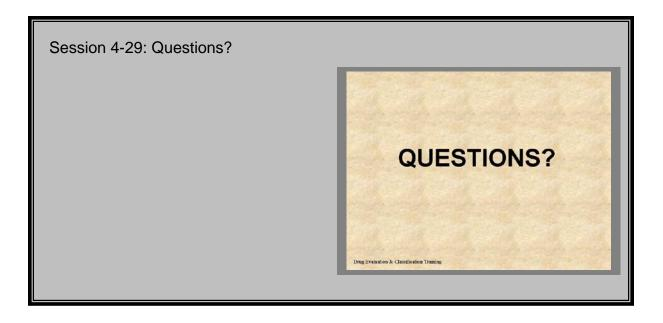
NOTE: These are issues that must be addressed with the individual agencies to insure proper and standardized procedures. Students should follow-up with the appropriate representatives from their agencies to coordinate this activity.

Solicit students' comments and questions concerning toxicological examinations.

#### M. Video Demonstrations (Optional)

• Instruct students to refer to their drug influence evaluation checklist and the drug evaluation form as they watch the video.

Show the video, "Overview of DRE Procedures." (This is the same video that is shown during Session II of the Pre-School and subsequently in Session VIII of this school).



Solicit students' comments and questions.

#### TOPICS FOR STUDY

1. Give three important reasons for conducting drug evaluation and classification evaluations in a <u>standardized</u> fashion.

Help avoid mistakes, help promote and maintain professionalism and consistency among DREs, and help secure the court's acceptance of your testimony.

- 2. What are the <u>twelve major components</u> of the drug evaluation process?
  - Breath Test 2. Interview with Arresting Officer 3. Preliminary Exam
     Eye Exam 5. Divided Attention Test 6. Vital Signs Exam 7. Dark
     Room Exam 8. Muscle Tone Exam 9. Injection Site Exam 10. Subject

Interview 11. Opinion of the Evaluator 12. Toxicology

3. How many times is <u>pulse rate</u> measured during the drug evaluation and classification interview?

#### Three

4. Are the diameters of a <u>pupillometer's circles/semi-circles</u> indicated in centimeters, millimeters or micrometers?

#### **Millimeters**

5. What <u>formula</u> expresses the approximate statistical relationship between blood alcohol concentration and nystagmus onset angle?

# BAC = 50 - Angle of Onset

6. Which of the seven categories of drugs ordinarily do not cause nystagmus?

#### CNS Stimulants, Hallucinogens, Narcotic Analgesics, Cannabis

7. How man heel-to-toe stops is the subject instructed to take, in each direction, on the Walk and Turn test?

#### Nine

8. What period of time is the subject required to estimate during the Romberg Balance test?

#### 30 seconds

9. What is systolic pressure?

The force exerted on the arteries when the heart contracts.

10. What is the name of the instrument used to measure blood pressure?

# Sphygmomanometer

11. Name the four validated clues of the One Leg Stand test.

Sways while balancing, Puts foot down, Hops, Uses arms for balance

12. Name the eight validated clues of the Walk and Turn test.

Loses balance during instructions, Starts too soon, Steps off line, Wrong number of steps, Does not touch heel-to-toe, Raises arms for balance, Improper turn.

13. Suppose you have two hypodermic needles, one is 14 gauge, the other is 20 gauge. Which needle has the smaller inside diameter?

20 gauge

# DRUG INFLUENCE EVALUATION

| Evaluator  |  |   | DRE No.                                   |   | Rolling Log No.                         |  |              |  |   |              |        |
|--|--|---|---|---|---|--|--------------|--|---|--------------|--------|
| Recorder/Witness   |  |   | Crash: Non                                |   |   |  | 6            | ase #                                      |   |              |        |
| Arrestee's Name (Last, First MI)   |  |   | ☐ Fatal  DOB                              | ☐ Inju                                    | ry Prop                                 | Race   |              | Arresting Officer (Nam                     | ne, ID l                                | No.)         |        |
| Date Examined/Time/Loc   |  | Breath Results: ☐ Refused                 |   |   |   |  |              |  | Coot Defeard                            |              |        |
|  |  |   | Instrument #                              |   |   | %  |              | Chemical Test Refused Urine Blood          |   |              |        |
| Miranda Warning Given:<br>By:  | e you eaten to   | day?                                      | When?                                     | Wha                                       | at ha                                   | we you been drinking? He                                   | ow mu        | ch? Tin                                    | ne of last drink?                       |              |        |
| Time now?  | How long?  |   | Are you sick or injured                   |   | 1? [                                    | Yes ☐ No Are you diabetic or epileptic? ☐ Yes ☐ No         |              |  |   |              |        |
| Do you take insulin?   | nave any phys  | sical defe                                | ects?  Yes [                              | ? Yes No                                  |   | Are you under the care of a doctor or dentist? Yes No      |              |  |   |              |        |
| Are you taking any medic   | o Attitude   | :   |   |   |   | Coordination:  |              |  |   |              |        |
|  | Breath:  |   |   |   | +1                                      | Face:  |              |  |   |              |        |
| Speech:  | Eyes: Reddened Conjunction   Normal Bloodshot   Normal Reddened Conjunction   Normal Reddened Co |   |   |   |   | Blindness: None Tracking: Left Eye Right Eye Equal Unequal |              |  |   |              |        |
| Corrective lens:   | Pupil si   | ze:                                       | Equal Unequal,                            |   |   | Able to follow stimulus: Eyelids:                          |              |  |   |              |        |
| ☐ Glasses ☐C   |  |   | T   |   |   | Yes No   |              | ☐ Normal<br>One L                          | ☐ Droopy<br>eg Stand                    |              |        |
| Pulse and time   | Lack of smooth   | ft Eye                                    | Right Eye   Vertical Nystagmus   Yes   No |   |   |  |              |  |   |              |        |
| 1/_<br>2/  | Lack of smooth pursuit  Maximum deviation  |   |   |   | Convergence                             |  |              |  | 0                                       |              |        |
| 3. /   | Angle of onset   |   |   |   | -                                       |  |              |  | 1                                       | 9            | 1 y @  |
| Romberg Balance  | Walk and Turn test   |   |   |   | Right eye Left eye  Cannot keep balance |  |              | 4  | ď                                       | 4            |        |
| Toniong Danaico  | 111 1031   |   | Starts too soon:                          |   |   |  | 1            |  | [                                       |              |        |
|  |  |   | Stops walking<br>Misses heel to toe       |   |   | 1 <sup>st</sup> Nine 2 <sup>nd</sup> Nine                  | L            | R  | o while heleneine                       |              |        |
|  | DEED   |   |   |   |   |  |              | Sways while balancing Uses arms to balance |   |              |        |
|  |  | /   |   | Steps off line Raises arms Actual # steps |   |  |              |  | Hopping                                 |              |        |
|  | යක්පාකකය   | <b>a</b>                                  |   |   |   |  |              |  | Puts foot down                          |              |        |
| / /\   |  |   |   |   |   |  |              |  | Type of footwear:                       |              |        |
| Internal clock   | ck Describe Turn   |   |   |   | Cannot do test (explain)                |  |              |  | Nasal area:                             |              |        |
| Est. as 30 seconds   |  |   |   |   |   |  |              |  |   |              |        |
| Draw lines t   | Pupil Si<br>Left   | ze R                                      | oom Light Darkness                        |   |   | Direct   | Oral cavity: |  |   |              |        |
|  |  |   | Right                                     |   |   |  |              | Rebound dilation                           | Page                                    | tion to Liel |        |
|  |  |   |   |   |   |  |              | Yes No                                     | Reaction to Light:                      |              |        |
| N=   |  | RIGHT ARM LEFT ARM                        |   |   |   |  |              |  |   |              |        |
| (2) (X) ~  |  |   |   |   |   |  |              |  | 7                                       |              |        |
| 0 4  |  |   |   |   |   |  |              |  | ~====================================== |              |        |
|  |  |   |   |   |   |  |              |  |   |              |        |
| (5)  |  | 3   |   |   |   |  |              |  | -                                       |              |        |
|  |  |   |   | (   |   |  |              |  |   |              | $\sim$ |
| Blood pressure   |  |   |   |   |   |  |              |  |   |              |        |
| Muscle tone: Near normal Flaccid Rigid Comments:                           |  |   |   |   |   |  |              |  |   | 2            |        |
| What medication or drug l  | nuch?  | Time of use? Where were the drugs used? ( |   |   |   |  |              | ocation)                                   |   |              |        |
| Date/Time of Arrest  | Time DRE   | Notified                                  | Evaluati                                  |   |   | Start Time   | Tim          | Time Completed                             |   |              |        |
| DRE signature (Include ra  | ID#  |   | Reviewed                                  | by:                                       |   |  | ·            |  |   |              |        |
| Opinion of Rule Out Alcohol CNS Stimulant Dissociative Anesthetic Inhalant |  |   |   |   |   |  |              |  |   |              |        |
| evaluator:   | evaluator:   |   |   |   |   |  |              |  |   |              |        |

# SESSION V

EYE EXAMINATIONS: NYSTAGMUS, CONVERGENCE, PUPIL SIZE AND REACTION TIME

# SESSION V EYE EXAMINATIONS: NYSTAGMUS, CONVERGENCE, PUPIL SIZE AND REACTION TO LIGHT

Upon successfully completing this session the student will be able to:

- State the purpose of various eye examinations in the DEC drug influence evaluation procedure.
- Describe the administrative procedures for the eye examinations.
- Describe the clues for each eye examination.
- Conduct the eye examinations and note the clues observed.
- Prepare complete, clear and accurate records of the eye examinations.

# **CONTENT SEGMENTS**

- A. Purpose of the Examinations
- B. Procedures and Clues
- C. Demonstrations
- D. Document Procedures
- E. Practice

# **LEARNING ACTIVITIES**

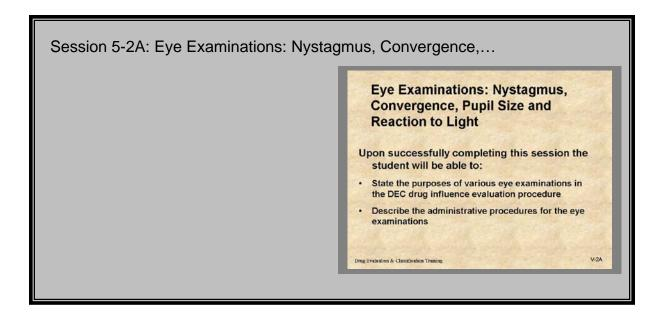
- Instructor Led Presentations
- Instructor Led Demonstrations
- Student Led Demonstrations
- · Students' Hands On Practice
- Reading Assignments

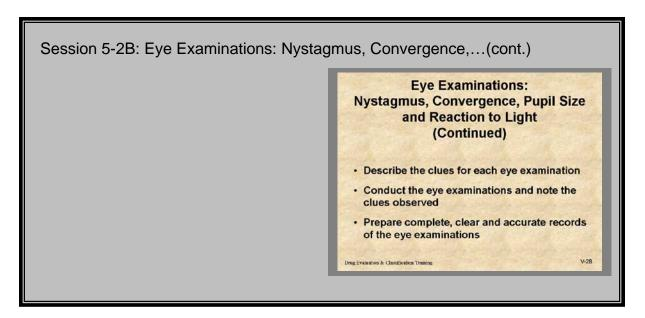
#### I. EYE EXAMINATIONS

Session 5-1: Eye Examinations

Session V

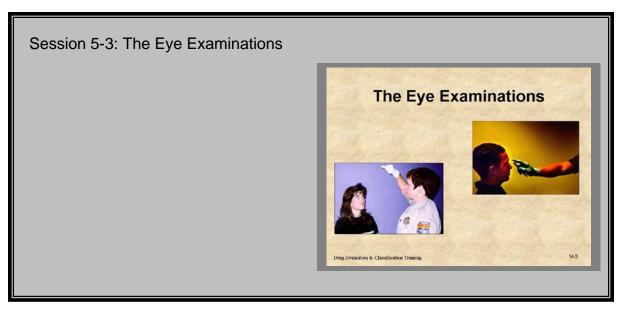
Eye Examinations





Briefly review the content, objectives and activities of this session.

# A. Purposes of the Eye Examinations



The principle purpose of all of the eye examinations is to obtain articulable facts indicating the presence or absence of specific categories of drugs.

- Certain drug categories usually cause the eyes to react in specific ways.
- Other drug categories usually do not cause those reactions.

The tests of Horizontal and Vertical Gaze Nystagmus provide important indicators of the drug categories that may or may not be present.

Ask students: "What causes Horizontal Gaze Nystagmus?" Alcohol and certain other drugs will cause Horizontal Gaze Nystagmus.

- If HGN is observed, it is likely that the subject may have ingested alcohol or another CNS Depressant, an Inhalant, a Dissociative Anesthetic, or a combination of those.
- If Vertical Gaze Nystagmus is observed, the implication may be that the subject ingested a large dose of alcohol for that individual, a Dissociative Anesthetic, such as PCP, or other Depressants or Inhalants.
- Point out that it is very unlikely that a subject would exhibit Vertical Gaze Nystagmus without also exhibiting HGN.
- By comparing the subject's blood alcohol concentration with the angle of onset of Horizontal Gaze Nystagmus, it may be possible to determine that alcohol is or is not the sole cause of the observed Nystagmus.
- Clarification: If the angle of onset is significantly inconsistent with the BAC, the implication may be that the subject has also taken a Dissociative Anesthetic, such as PCP, an inhalant, or some CNS Depressant other than alcohol.

The consistency of the angle of onset and BAC can be compared using the following formula:

Write the formula on the dry erase board or flip-chart:

$$BAC = 50 - Angle of Onset$$

• Note: Emphasize that this is not an absolute mathematical formula.

Explanation:  $BAC = 100 \times blood alcohol (i.e., if blood alcohol is 0.10, BAC = 10)$ 

Example: If onset angle is 35 degrees, then: BAC = 50 - 35 = 15

The corresponding blood alcohol concentration would be approximately 0.15.

- Keep in mind that this formula is only a statistical approximation. It is not an exact relationship for all subjects at all times.
- Emphasize this point: The formula can easily be "off" by 0.05 or more, even though the subject has consumed no drug other than alcohol.

- The purpose of comparing BAC and angle of onset is to obtain a gross indication of the possible presence of another CNS Depressant, a Dissociative Anesthetic, or an Inhalant.
- Emphasize that many other facts will also be considered that will help to determine whether Dissociative Anesthetics may be present.

The check for Lack of Convergence can provide another clue as to the possible presence of Depressants, Dissociative Anesthetics, or Inhalants.

Lack of Convergence is also an indicator of the possible presence of Cannabis.

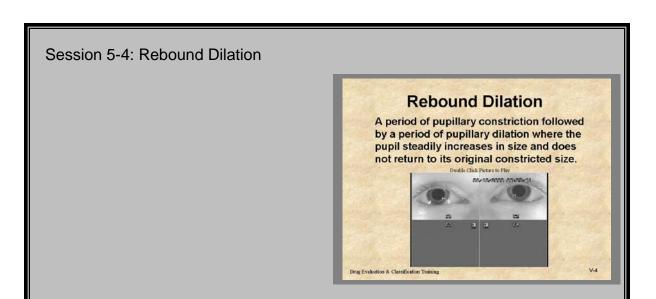
• Point out that a DRE might begin to suspect the presence of Cannabis if Lack of Convergence was observed but no nystagmus was observed.

The checks of pupil size and reaction to light provide useful indicators of the possible presence of many drug categories.

- CNS Depressants, CNS Stimulants and Narcotic Analgesics will normally cause the pupils to react very slowly or not visibly at all to light.
- CNS Stimulants and Hallucinogens normally will cause the pupils to dilate.
- Cannabis normally causes dilation of the pupils, although this isn't always observed.
- Point out: pupil dilation due to Cannabis isn't always observed in laboratory studies, but may be due to that lab dose levels are less than "street" doses.
- Some specific Inhalants may cause pupil dilation.
- Narcotic Analgesics will normally cause observable constriction of the pupils.

During the eye examinations you will also check for rebound dilation.

Note: A revision that removed the check for Hippus was approved by the IACP Technical Advisory Panel (TAP), November 2008.



Powerpoint slide V-4 includes a short video example of Rebound Dilation.

Print on dry erase board or flip-chart: "REBOUND DILATION."

- Rebound dilation is defined as a period of pupillary constriction followed by a period of pupillary dilation where the pupil steadily increases in size and does not return to its original constricted size.
- <u>Point out</u>: Rebound dilation is observed only with the estimation of pupil size under the Direct Light procedure.

Note: This revision was approved by the IACP Technical Advisory Panel (TAP), November 2008.

- <u>Point Out:</u> How the DRE's will record rebound dilation if observed by recording the constricted or the smallest size and the largest or dilated size, i.e., 3.0-4.5mm.
- Note: An example would be when the pupil is estimated at 6.0 mm in Near Total Darkness. Once the penlight is shined into the pupil, it constricts to 3.0 mm in the first 2-3 seconds. It then steadily dilates to 4.5 mm and remains at the end of the 15 second period while the direct light is shined into the eye. This 4.5 mm dilation combined with the dilated pupil will account for the signs of impairment.
- Rebound dilation has been reported with persons under the influence of Cannabis, CNS Stimulants and/or Hallucinogens.

• Point out that this term is defined in the glossary at the front of the Student's Manual.

Solicit students' comments and questions concerning the purposes of the eye examinations.

# Pupillary Unrest

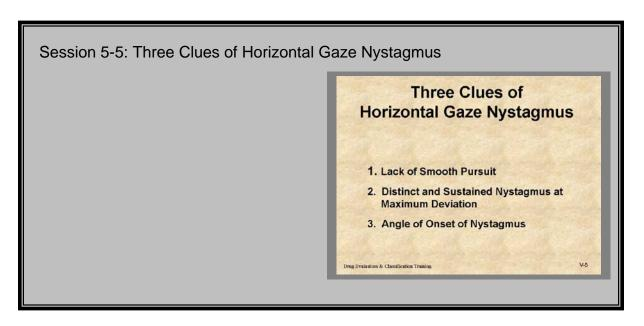
Another eye sign that may be observed by the DRE is Pupillary Unrest.

- Pupillary Unrest is defined as the continuous, irregular change in the size of the pupils that may be observed under room or steady light conditions.
- The unique indicators of Pupillary Unrest are the unevenness and fluctuations in the rate and size of the pupils under lighted conditions and its disappearance in darkness.
- Pupillary Unrest may be similar to "Hippus" which is defined as a
  rhythmic change in the pupil size of the eyes, as they dilate and
  constrict when observed in darkness independent of changes in light
  intensity, accommodation (focusing), or other forms of sensory
  stimulation.

Note: This new definition was approved by the IACP Technical Advisory Panel (TAP). November 2008.

Note: Research has shown that Hippus is primarily observed in total darkness conditions and is therefore difficult to detect under the current DRE protocol. Pupillary Unrest has at times been associated with the downside of drugs or polydrug use.

#### B. Procedures and Cues



Remind students that prior to checking for the three clues of nystagmus, they need to check for equal pupil size, equal tracking and resting nystagmus.

Horizontal Gaze Nystagmus test consists of three separate checks, administered independently to each eye.

- The first check is for "lack of smooth pursuit."
- If the subject is wearing eyeglasses, have him or her remove them.

Select a student, and demonstrate the first check of HGN on that student.

- If the subject is wearing contact lenses, note that fact on the report, but don't have the subject remove them.
- Note: Research and testing has proven that contacts will not interfere with the HGN test or cause nystagmus.
- Position the stimulus approximately 12 15 inches in front of the subject's nose.
- Hold the tip of the stimulus slightly above the level of the subject's eye.
- Point out that this procedure ensures that the subject's eyes will be wide open and easy to observe.

- Instruct the subject to hold the head still and follow the stimulus with the eyes.
- Move the stimulus smoothly, all the way to the subject's left side and back all the way to the right side.
- Point out that the stimulus should be moved at a speed that requires approximately 2 seconds to bring it from the center out all the way to the side. It should then be moved from side to side at the same speed. This means it should take approximately 4 seconds to move from the extreme left to the extreme right.
- Make at least two complete passes of the stimulus: to the left side, to the right side, back to the left side, and finally back to the right side.
- When doing this, don't pause at the center of the subject's face; move all the way to the left, then all the way to the right, then again all the way to the left and back all the way to the right, in a smooth, continuous motion.
- While the eye is moving, examine it for evidence of a lack of smooth pursuit.

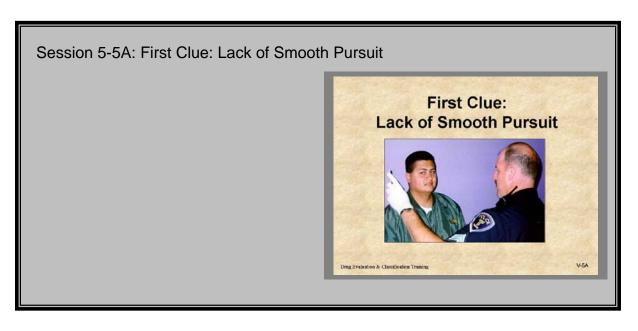
Use these or similar analogies:

- A smoothly pursing eye will move without friction, much the way that a windshield wiper glides across the windshield when it is raining steadily. An eye showing lack of smooth pursuit will move in a fashion similar to a wiper across a dry windshield.
- A smoothly pursuing eye will roll in the socket the way that a marble or ball bearing would glide smoothly across a polished pane of glass. An eye exhibiting lack of smooth pursuit would move more like that marble rolling over a sheet of heavy gauge sandpaper.

Also, check to be sure that both eyes are tracking in the same way: if one eye is moving smoothly but the other moves hesitantly or not at all, an illness or injury may be present.

Instruct students to work in pairs, taking turns checking each other's eyes for lack of smooth pursuit.

Excuse the student volunteer and thank him or her for participating.



# Students' Initial Practice of the Check for Lack of Smooth Pursuit

Monitor, coach and critique the students' practice.

Allow this practice to continue for only about 2 minutes.

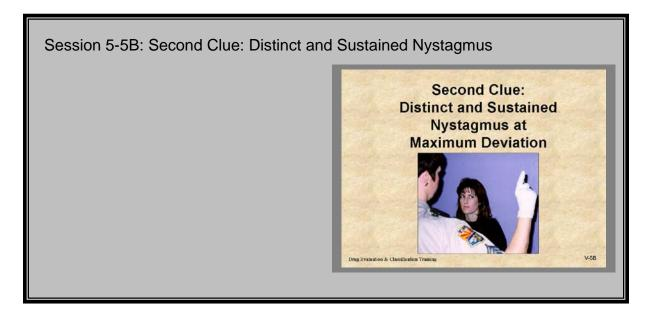
• The second check is for "distinct and sustained nystagmus at maximum deviation."

Select a student and demonstrate the second check of HGN on that student.

- Again position the stimulus as before.
- Move the stimulus all the way to the subject's left side and hold it there so that the subject's eye is turned as far to the side as possible.
- Hold the eye at that position for a minimum of 4 seconds, to check carefully for any jerking that may be present.
- Point out that for this to be a clue, the nystagmus (jerking) must be distinct and sustained.
- When you have completed this check for the left eye, repeat the process for the right eye. Then, do it once again for the left eye, and again for the right, to verify that distinct and sustained nystagmus is or is not present.

- With this cue, the examiner looks for a very distinct, unmistakable jerking.
- Point out that people exhibit slight jerking of the eye at maximum deviation, even when unimpaired, but this will not be evident or sustained for more than a few seconds. When impaired by alcohol and "D.I.D." drugs, the jerking will be larger, more pronounced, sustained for more than 4 seconds, and easily observable.
- A slight or barely visible tremor is not sufficient to consider this clue present.
- A definite, sustained jerking must be seen.

Excuse the student volunteer and thank him or her for participating.



# <u>Students' Initial Practice of the Check for Distinct and Sustained Nystagmus at Maximum Deviation</u>

Instruct students to work in pairs, taking turns checking each other's eyes for distinct and sustained nystagmus at maximum deviation.

Monitor, coach and critique the students' practice.

Allow this practice to continue for only about 2 minutes.

• The final check is for the "angle of onset."

Select a student and demonstrate the third check of HGN on that student.

Position the stimulus as before.

- Slowly move the stimulus to the subject's left side, carefully watching the eye for the first sign of jerking.
- Note: Stimulus should be moved at a speed that requires approximately four seconds to travel from center all the way out to the side.
- When you think that you see the eye jerk, stop moving the stimulus and hold it still.
- Verify that the eye is, in fact, jerking.
- Point out that, if the eye is not jerking, it will be necessary to resume moving the stimulus slowly to the side, again observing for the first sign of jerking.
- Once you have established that you have located the point of onset, estimate the angle.
- Point out that angle estimation simply requires practice.
- Then, repeat the process for the right eye.
- Then, again check onset for the left eye, and again for the right.

Excuse the student volunteer and thank him/her for participating.

Exhibit a template.

- Point out that the template will be used during practice only.
- Emphasize that if the clues of Horizontal Gaze Nystagmus are markedly different for the two eyes, a neurological or other medical problem (such as head injury) may be present.

Session 5-5C: Third Clue: Angle of Onset of Nystagmus

Third Clue:
Angle of Onset of
Nystagmus

Prog Evaluation & Closoffeetion Trailing

V55

## Students' Initial Practice of Angle Estimation

Instruct students to work in pairs, taking turns estimating angles of each other's eyes.


Instruct students that they are to try to draw their partner's eyes to three different angles:

- 30 degrees
- 35 degrees
- 40 degrees

Students will check their accuracy using the template.

Monitor, coach and critique the students' practice.

Allow this practice to continue for only about 3 minutes.



## <u>Vertical Gaze Nystagmus</u>

The Vertical Gaze Nystagmus test is very simple check of the eyes.

Select a student and demonstrate the Vertical Gaze Nystagmus test on the student.

• Position the stimulus horizontally, approximately 12-15 inches in front of the subject's nose.

- Instruct the subject to hold the head still and follow the stimulus with the eyes only.
- Raise the stimulus until the subject's eyes are elevated as far as possible.
- Watch closely for evidence of jerking.
- Point out that the examiner should keep the subject's eyes elevated for approximately four (4) seconds to verify that the jerking really is present.
- Point out that it is permissible to repeat the VGN check to verify if the jerking was or was not observed.

Excuse the student volunteer and than them for participating.

## Students' Initial Practice of the Vertical Gaze Nystagmus Test

Instruct students to work in pairs, taking turns administering the Vertical Gaze Nystagmus test to each other.

Monitor, coach and critique the students' practice.

Allow this practice to continue for only about 2 minutes.



## <u>Lack of Convergence</u>

The test for Lack of Convergence is also very simple.

Select a student and demonstrate the check for Lack of Convergence on that student.

- Lack of Convergence means an inability to cross the eyes.
- Prior to conducting the check for Lack of Convergence the DRE should determine if the subject to be tested routinely wears eyeglasses during reading and near visual tasks and if so, are they readily available for the test.
- If the subject wears glasses during reading and near visual tasks and they are readily available, ensure that the eyeglasses are worn for the check for Lack of Convergence.
- Note: In testing for LOC, the role of clear vision and focusing can have significant effect on the convergence of the eyes. In the clinical setting, the LOC check is routinely conducted with the eyeglasses on if normally worn by the subject during reading and near visual tasks. If the subject's eyeglasses are not readily available, the DRE should still conduct the test.

Note: This revision to the LOC exam was approved by the IACP Technical Advisory Panel (TAP), November 2008.

- Note: Citations for clinical use of testing with subject wearing eyeglasses for LOC:
  - o "Clinical Procedures for Ocular Examination": Kurtz and Carlson; McGraw-Hill Medical, 3<sup>rd</sup> edition, Sept. 26, 2003.
  - "A Recognized Clinical Trial of Treatments for Convergence Insufficiency in Children": Scheiman, Cotter, Cooper, et.; Arch Ophthalmol, Jan 2005.
- Position the stimulus approximately 12-15 inches in front of the subject's face.
- Instruct the person to hold their head still and follow the stimulus with the eyes only.
- Keep the object 12-15 inches away from the person's nose, and start to move the stimulus slowly in a circle, approximately the same size as the subject's face.

- Point out that this initial circular motion helps to verify that the subject has focused on the stimulus and is able to track it. Emphasize that it doesn't matter whether the circular motion is clockwise or counter-clockwise.
- Once you have verified that the subject is tracking the stimulus, move it slowly and steadily toward the bridge of the nose.
- Hold the stimulus near the bridge of the nose for approximately one (1) second. The stimulus should not come any closer than approximately two (2) inches from the bridge of the nose.
- Carefully observe the subject's eyes to determine whether both eyes converge.
- Point out that if the subject being tested is wearing contact lenses, make note of the fact and conduct the check for LOC as normal.

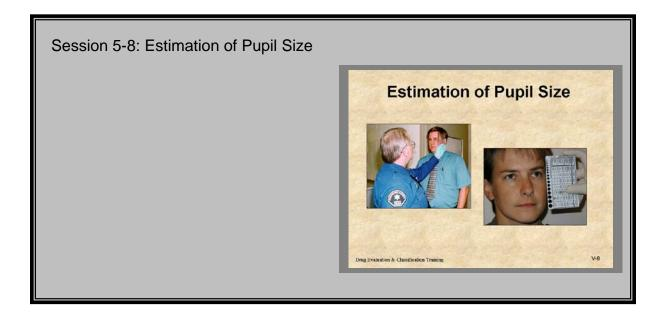
Excuse the student volunteer and thank him/her for participating.

## Students' Initial Practice of the Check for the Lack of Convergence

Instruct students to work in pairs, taking turns testing each other's eyes for Lack of Convergence.

Monitor, coach and critique the students' practice.

Allow this practice to continue for only about 2 minutes.



## Estimating Pupil Size

- The pupils of our eyes continually adjust in size to accommodate different lighting conditions.
- We use a device called a pupillometer to estimate the size of the subject's pupils.

## Exhibit a pupillometer.

 The pupillometer is held alongside the subject's eye, moved up and down until the circle or semi-circle closest in size to the pupil is located.

Demonstrate the positioning of the pupillometer.

• Pupil size estimations are recorded as the numeric value that corresponds to the diameter of the circle or semi-circle that is closest in size to the subject's pupil in each lighting condition.

Select a student and demonstrate pupil size estimation using the student.

Explain to the students that "Accomodation Reflex" is an adjustment of the eyes for viewing at various distances. Meaning the pupils will automatically constrict as objects move closer and dilate as objects move further away.

This should not be confused with pupillary unrest, the continuous, irregular change in the size of the pupils that may be observed under room or steady light conditions or with pupillary light reflex which is the pupil's normal reaction to the changes in light. Point out the importance of keeping the stimulus steady and having the subject maintain his/her focus on the stimulus.

Demonstrate the Accommodation Reflex by having the students focus on an object very close and one at a distance.

Note: Accommodation Reflex was approved for addition into this session by the IACP Technical Advisory Panel (TAP), November 2008.

Write on the dry erase board or flip-chart "The Three Lighting Conditions."

# The Three Lighting Conditions

Pupil sizes are estimated under three different lighting conditions:

- Room Light
- Near Total Darkness
- Direct Light

## Estimation of Pupil Size under Room Light

- The pupils are examined in room light prior to darkening the room.
- Point out that since room lighting conditions can vary considerably and often cannot be controlled, the range of pupil sizes may be broad.

#### Student's Initial Practice of Pupil Size Estimation

Instruct students to work in pairs, taking turns checking each other's pupils.

• After you have completed the pupil size estimations in room light, you must darken the room, wait 90 seconds, and then proceed with the darkroom exam.

Monitor, coach and critique the students' practice.

Allow this practice to continue for only about 2 minutes.

# Estimation of Pupil Size under Near Total Darkness

• For the check under near total darkness completely cover the tip of the penlight with your finger or thumb, so that only a reddish glow and no white light emerges.

#### Demonstrate this.

Select a student to participate in demonstrations of darkroom pupil estimations.

• Bring the glowing tip up toward the subject's left eye until you can just distinguish the pupil from the colored portion of the eye (iris).

Demonstrate this.

Continue to hold the glowing red tip in that position and bring the pupillometer up alongside the subject's left eye and locate the circle or semi-circle that is closest in size to the pupil.

• Repeat this procedure for the subject's right eye.

Demonstrate this.

## Estimation of Pupil Size under Direct Light

• Bring the penlight from the side of the subject's face and shine it directly into their left eye.

Demonstrate this.

• Position the penlight so that it illuminates and approximately fills the subject's eye socket.

Demonstrate this.

- Emphasize that the penlight should be positioned so that the beam just "fits" the eye socket.
- Hold the penlight in that position for 15 seconds, and bring the pupillometer up alongside the left eye.
- Find the circle or semi-circle that is closest in size to the pupil.
- Remind students to position the penlight so that the beam exactly "fits" the eye socket when the beam is brought directly into the eye.
- Repeat this procedure for the subject's right eye.


Monitor, coach and critique the students' practice.

Allow the practice to continue for only about 2 minutes.

Solicit students' comments and questions concerning the eye examinations.

## Normal Sizes for the Pupil

- For most people, even under very bright light the pupils will not constrict much below a diameter of 2.0 millimeters (mm) or dilate to a diameter of not more than 8.5 mm in near total dark conditions.
- Point out that results of studies indicated there are significant differences between the average pupil size in the three test conditions.
- Consequently, the use of three distinct pupil size ranges for each of the different testing conditions may be considered more useful in the evaluation to determine impairment vs. non-impairment.



## **Technical Terms**

Two key technical terms regarding pupil sizes are: Miosis – abnormally small pupil, i.e., constricted, and Mydriasis – an abnormally large pupil, i.e., dilated.

- For a non-impaired person, the average pupil size and range for room light is approximately 4.0 mm, with an average of normal pupil sizes ranging from 2.5 to 5.0 mm.
- For a non-impaired person, the average pupil size and range for near total darkness is approximately 6.5 mm with an average range of normal pupil sizes ranging from 5.0 to 8.5 mm.
- For a non-impaired person, the average pupil size and range for direct light is approximately 3.0 mm with an average range of normal pupil sizes ranging from 2.0 to 4.5 mm.

## Reaction to Light

Assessment of the pupil's reaction to light takes place immediately before the check of pupil size under direct light.

• Once again, start by bringing the uncovered light from the side of the subject's face directly into his or her left eye.

## Demonstrate this.

• As you bring the beam of light directly into the subject's eye, note how the pupil reacts.

## Demonstrate this.

- Under ordinary conditions, the pupil should react very quickly, and constrict noticeably when the light beam strikes the eye.
- Under the influence of certain categories of drugs, the pupil's reaction may be slow, or there may be no visible reaction at all.
- Emphasize: We consider the pupil's reaction to be slow if it takes more then one second to reach full constriction.
- Hold the direct light on the subject's eye for 15 seconds to assess pupil reaction.
- Also check for Rebound Dilation during this 15 second period.
- Caution should be used by the officer so as not to move the light beam or allow the bulb to change in light intensity.
- When you have completed this process for the left eye, repeat it for the right eye.
- Students' initial practice in assessing the pupil's reaction to light.

Have students work in pairs, checking each others pupil reaction.

#### C. Demonstrations

# <u>Demonstration of Horizontal Gaze Nystagmus</u>

Select two students to come before the class.

#### Check for Lack of Smooth Pursuit

Instruct one student to demonstrate the administration of Horizontal Gaze Nystagmus to the other student.

# Check for Distinct and Sustained Nystagmus at Maximum Deviation

Coach and critique the student administrator's performance. Make sure that the student administrator checks both eyes.

## Estimation of Angle of Onset

When the student administrator has completed the HGN test, instruct the student administrator to draw the student subject's eye to an angle of 35 degrees. Check the accuracy of this estimate, using the template.

Excuse the two students and than them for participating.

## Demonstration of Vertical Gaze Nystagmus and Lack of Convergence

Select two other students to come before the class.

Instruct one student to check the other for Vertical Gaze Nystagmus.

Coach and critique the student administrator's performance.

Instruct the second student to check the eyes of the first student for Lack of Convergence.

Excuse the two students and thank them for participating.

## Demonstration of Pupil Size Checks and Test for Reaction to Light

Select two other students to come before the class.

## Pupil Size Estimation under Room Light

Instruct one student to check the other's pupils under room light.

Coach and critique the student administrator's performance.

## Darkroom Checks of Pupil Size

- Near total darkness
- Direct light

Instruct the second student to demonstrate how to perform the dark room checks of pupil size.

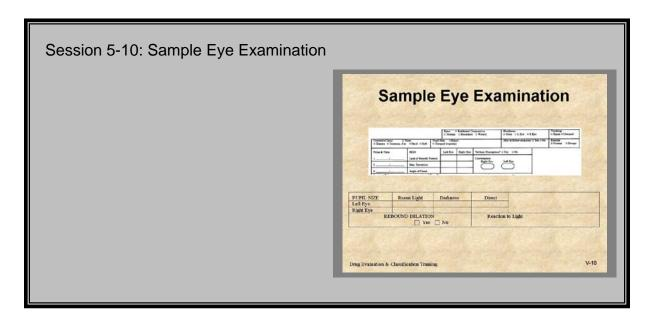
Coach and critique the student administrator's performance.

 Point out that assessment of the pupil's reaction to light takes place in conjunction with the direct light check.

Excuse the two students and thank them for participating.

Solicit students' comments and questions concerning these demonstrations of the eye examinations.

#### D. Documentation Procedures



Instruct students to turn to the Standardized Drug Influence Evaluation Form in their manuals, or handout forms to the students.

A brief examination of the eyes is made during the Preliminary Examination.

- Check for equal pupil size.
- Check for resting nystagmus.
- Assessment of tracking ability.

- Initial assessment of Nystagmus angle of onset.
- The next section of the form is devoted to the Eye Examinations.
- Point out that section of the form.

## Horizontal Gaze Nystagmus

- Emphasize that all three checks of the HGN test must be documented for each eye.
- Remind students that they must indicate the numerical number of the angle of onset and not just check-mark the box.

## Vertical Gaze Nystagmus

• Point out that "yes" implies that Vertical Gaze Nystagmus was observed, "no" implies that it was not observed.

## <u>Lack of Convergence</u>

• Point out that it will be necessary to diagram the movement of the eyes.

The darkroom eye examinations are documented in a subsequent section of the form.

- Point out the location of that section.
- Emphasize that all darkroom checks of the eyes must be performed and documented independently for each eye.

Solicit students' comments and questions concerning procedures for documenting the eye examinations.

#### E. Practice

Instruct students to practice in pairs.

Each student will conduct a complete set of eye examinations on his or her partner.

Students then will "reverse roles."

## Preliminary Eye Exams

Tell the students to record their estimations of their partner's pupil sizes on the standard Drug Influence Evaluation Form. Monitor, coach and critique students' practice.

- Check for equal pupil size.
- Check for resting nystagmus.
- Assessment of tracking ability.
- Initial estimation of nystagmus angle of onset.

## Eye Exams

Make sure each student administers a complete series of eye examinations at least once.

- Horizontal Gaze Nystagmus.
- Vertical Gaze Nystagmus.
- Lack of Convergence.

## Pupil Size Estimations

- Room Light.
- Near Total Darkness.
- Direct Light.

If possible, the training room should be at least somewhat darkened for this final stage of practice.

# Reporting out of Pupil Size Estimations

Instructor: While the students practice is still going on, print the matrix at the end of this session on the dry erase board or flip-chart.

Tell the students that we will tabulate the pupil sizes of everyone in the class, for each of the three lighting conditions. For simplicity, tell the students that we will tabulate the left eye pupil sizes only.

## Room Light Tabulation:

Direct the students' attention to the first column of the matrix.

Say: "Let's concentrate now only on the room light estimations."

Ask: "How many of you found that your partners had pupils of 2.0 mm or less in room light?" (Get a show of hands; count them; print the number in the first box of the first column).

Then ask: "How many had partners with a 2.5 mm pupil in room light?" (Count the hands and print the number in the  $2^{nd}$  box).

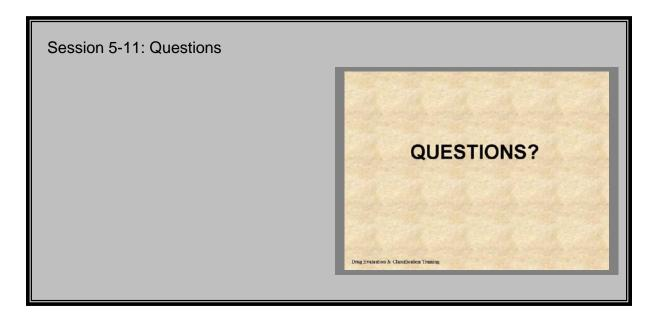
Continue this until you get to the last box in the 1<sup>st</sup> column: "How many had partners with pupils of 8.0 mm or larger?" (Count the hands; print the number).

## Near Total Darkness Tabulation:

• Repeat this process for each of the other two lighting conditions.

## **Direct Light Tabulation:**

 Make appropriate comments about the number of students whose pupils are outside the normal range of size under the various lighting levels.



| Pupil Size       | Room Light | Near Total<br>Darkness | Direct Light |
|------------------|------------|------------------------|--------------|
| 2.0 mm           |            |                        |              |
| 2.5 mm           |            |                        |              |
| 3.0 mm           |            |                        |              |
| 3.5 mm           |            |                        |              |
| 4.0 mm           |            |                        |              |
| 4.5 mm           |            |                        |              |
| 5.0 mm           |            |                        |              |
| 5.5 mm           |            |                        |              |
| 6.0 mm           |            |                        |              |
| 6.5 mm           |            |                        |              |
| 7.0 mm           |            |                        |              |
| 7.5 mm           |            |                        |              |
| 8.0 mm and above |            |                        |              |

# PARTICIPANT PROFICIENCY EXAMINATION STANDARDIZED FIELD SOBRIETY TEST BATTERY

| Participant Name: Date: |       |  |
|-------------------------|-------|--|
| I. F                    | HORIZ | ONTAL GAZE NYSTAGMUS   |
|                         | 1.    | Have subject remove glasses if worn.   |
| *                       | 2.    | Stimulus held in proper position (approximately 12"-15" from nose, just slightly above eye level.  |
|                         | 3.    | Check for equal pupil size and resting nystagmus.  |
|                         | 4.    | Check for equal tracking.  |
| *                       | 5.    | Smooth movement from center of nose to maximum deviation in approximately 2 seconds and then back across subject's face to maximum deviation in right eye, then back to center. Check left eye, then right eye. (Repeat) |
| *                       | 6.    | Eye held at maximum deviation for a minimum of 4 seconds (no white showing). Check left eye, then right eye. (Repeat)  |
| *                       | 7.    | Eye moved slowly (approximately 4 seconds) from center to 45 angle. Check left eye, then right eye. (Repeat)   |
|                         | 8.    | Check for Vertical Gaze Nystagmus. (Repeat)  |
| II.                     | WALK  | -AND-TURN  |
|                         | 1.    | Instructions given from a safe position.   |
| *                       | 2.    | Tells subject to place feet on a line in heel-to-toe manner (left foot behind right foot) with arms at sides and gives demonstration.  |
| *                       | 3.    | Tells subject not to begin test until instructed to do so and asks if subject understands.   |
| *                       | 4.    | Tells subject to take nine heel-to-toe steps on the line and demonstrates.   |
| *                       | 5.    | Explains and demonstrates turning procedure.   |
| *                       | 6.    | Tells subject to return on the line taking nine heel-to-toe steps.   |
| *                       | 7.    | Tells subject to count steps out loud.   |

| *      | 8.    | Tells subject to look at feet while walking.  |
|--------|-------|---|
| *      | 9.    | Tells subject not to raise arms from sides.   |
| *      | 10.   | Tells subject not to stop once they begin.  |
| *      | 11.   | Asks subject if all instructions are understood.  |
| III. O | NE-L  | EG STAND  |
|        | 1.    | Instructions given from a safe position.  |
|        | 2.    | Tells subject to stand straight, place feet together, and hold arms at sides.   |
|        | 3.    | Tells subject not to begin test until instructed to do so and asked if subject understands.   |
| *      | _4.   | Tells subject to raise one leg, either leg, approximately 6" from the ground, keeping raised foot parallel to the ground, and gives demonstration.            |
| *      | 5.    | Tells subject to keep both legs straight and to look at elevated foot.  |
| *      | 6.    | Tells subject to count out loud in the following manner: one thousand one, one thousand two, one thousand three, until told to stop, and gives demonstration. |
|        | 7.    | Checks actual time subject holds leg up. (Time for 30 seconds.)   |
| Inetru | etor: |   |

Note: In order to pass the proficiency examination, the student must explain and cannot omit the numbers marked with an asterisk (\*).

# SESSION VI

# PHYSIOLOGY AND DRUGS: AN OVERVIEW

## SESSION VI PHYSIOLOGY AND DRUGS: AN OVERVIEW

Upon successfully completing this session the student will be able to:

- Explain in layman's terms the general concept of human physiology.
- Explain in layman's terms the purpose and functions of major systems in the body (nervous system, circulatory system, respiratory system, etc.)
- Explain in layman's terms how drugs work in the body.
- Explain in general terms how the drug evaluation is used to detect signs or symptoms indicative of drug impairment.
- Correctly answer the "topics for study" questions at the end of this session.

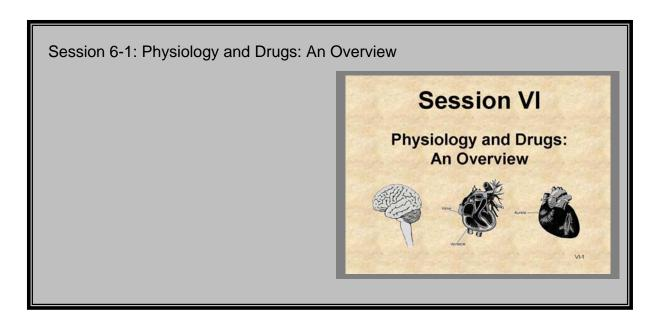
## CONTENT SEGMENTS

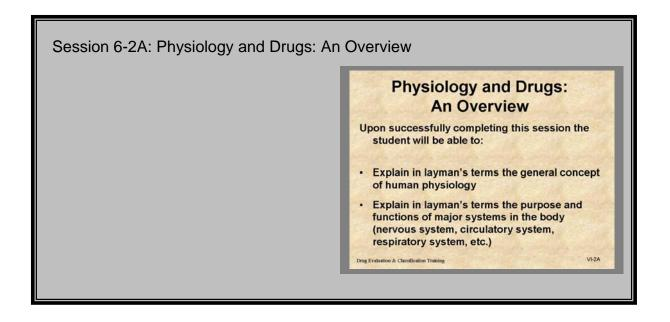
- A. Body Systems
- B. Body Systems and Body Functions Relevant to Drug Evaluations
- C. How Drugs Work
- D. Physiological Signs and Symptoms of Drugs or Medical Impairment
- E. Medical Conditions
- F. Summary

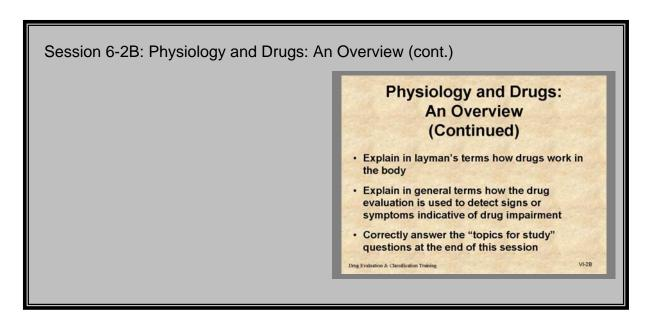
## LEARNING ACTIVITIES

- Instructor-Led Presentations
- Reading Assignments

## I. PHYSIOLOGY AND DRUGS: AN OVERVIEW







Briefly review the content, objectives and activities of this session.

#### A. Introduction

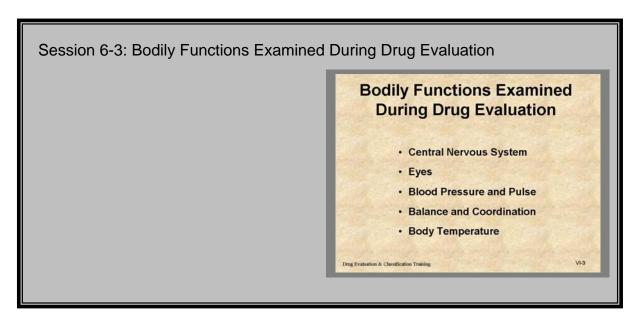
Before we can understand how drugs work, we must have a basic understanding of how the body works.

• Point out that it is not necessary to have detailed knowledge of specific functions or medical terminology. Students will not become medical specialists as a result of this limited overview, however, they should be encouraged to learn as much as possible about human physiology through additional instruction and independent reading.

We will review general concepts of how the body functions in a "normal" or "standard" human.

• Point out that all human beings are different and a "normal" or "standard" human does not exist. However, experience and scientific studies have produced a range of normal values that can be used for comparison purposes.

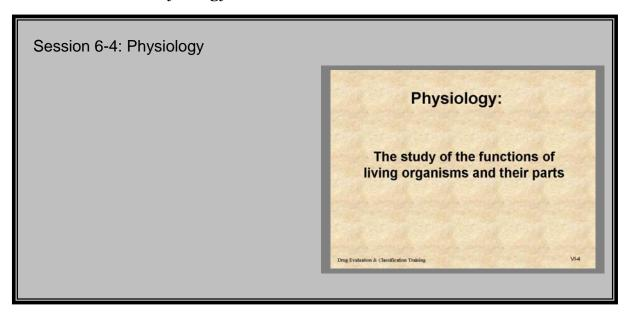
We will briefly review the chief functions of the body systems.



Primary focus will be on the systems or component parts of those systems that are examined during the drug evaluation.

- Central Nervous System
- Eyes
- Blood Pressure and Pulse
- Balance and Coordination
- Body Temperature

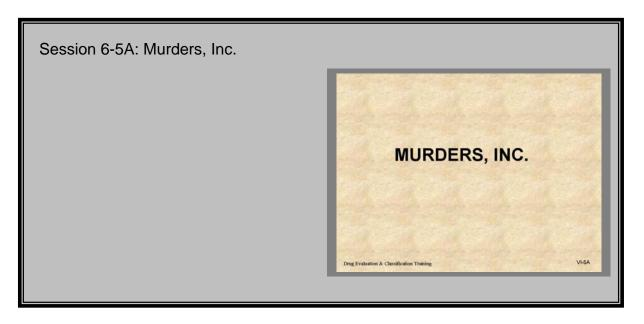
## B. Human Physiology



Physiology is the branch of biology that deals with the functions and activities of life or of living matter and of the physical and chemical phenomena involved.

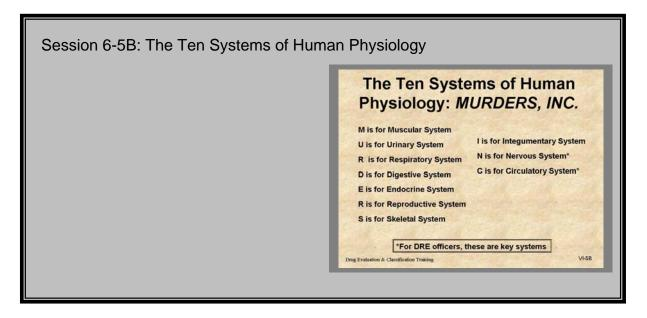
• Source: Merriam-Webster's Medical Dictionary (2008).

<u>Point out:</u> For the purposes of this course, physiology is the study of the functions of living organisms and their parts.



A convenient way of discussing human physiology is to list the ten major systems of the body.

- The phrase "MURDERS INC" helps us remember the names of the ten systems.
- Each letter stands for the name of one system.



## Muscular System

- M stands for the MUSCULAR SYSTEM
- Point out that we assess the muscular system in the drug influence evaluation when we test coordination and balance by administering divided attention tests, and when we check for muscle rigidity.

The body has three different kinds of muscles.

- The heart or cardiac muscle.
- Smooth muscles, which control the body's involuntary operations.
- Striated muscles, which carry out our voluntary movements.
  - Examples: Smooth muscles control breathing, the operation of the pyloric valve (a muscle located at the base of the stomach), dilation and constriction of pupils, and all other things that we do not consciously control.
- All three types of muscles are examined at various stages of the drug influence evaluation.

## Urinary System

- U is for the URINARY SYSTEM.
- Point out that drugs can usually be detected in the urine, and that collection of a urine specimen or other suitable bodily substance is an important part of the drug influence evaluation.
- The system consists of two kidneys, the bladder, ureters connecting the kidneys to the bladder, and the urethra, which transports the urine out of the body.
- Kidneys filter waste or harmful products, such as drugs and their metabolites, from the blood, and dump these waste products into the bladder.

## Respiratory System

- The first R in "MURDERS INC" stands for the RESPIRATORY SYSTEM.
- Point out that some drugs cause the user to breath slowly and shallowly, while others cause rapid breathing.

- The major parts of the Respiratory System are the lungs and the diaphragm.
- The diaphragm is a smooth muscle that draws the air into the lungs and forces it out.
- Lungs take in oxygen and transfer it to the blood, and remove carbon dioxide and some other waste products from the blood, and expel them into the outside air.
- Point out that important clues of drug use, i.e., odors of alcoholic beverages, marijuana, chemicals, etc. may be present on a suspect's breath.

## Digestive System

- D stands for the DIGESTIVE SYSTEM.
- Major components of this system are the tongue, teeth, esophagus, stomach, intestines, liver, and pancreas.
- The Digestive System breaks down large particles of food, until they
  are of a size and chemical composition that can be absorbed in the
  blood.
- Remind students that, when drugs are taken orally, they might be retained in the stomach for a while, until any food that is there has been broken down sufficiently to allow passage into the small intestine.

## Endocrine System

- E is for the ENDOCRINE SYSTEM.
- The Endocrine System is made up of a number of different glands that secrete hormones.

INSTRUCTOR, FOR YOUR INFORMATION: the glands that make up the Endocrine System include the Thyroid, Parathyroid, Pituitary and Adrenal glands, as well as portions of the pancreas, testes and ovaries.

• Hormones are complex chemicals that travel through the blood stream and that control or regulate certain body processes.

Print HORMONES on the dry erase board or flip-chart.

• Some drugs can mimic the effects of certain hormones, or can react with the hormones in ways that alter the hormones' effects.

#### <u>Reproductive System</u>

• The second R in "MURDERS INC" stands for the REPRODUCTIVE SYSTEM.

The functions of the reproductive system fall into two categories:

- self-producing (cytogenic), and
- hormone producing (endocrinic).

We are primarily concerned with hormone production since the hormones produced by the reproductive system aid the nervous system in its regulatory role.

 Point out that the Reproductive and Skeletal Systems are the only major components of physiology and that are not directly involved in the drug influence evaluation.

## Skeletal System

- S is for the SKELETAL SYSTEM.
- Consists of bones, cartilage and ligaments.
- The Skeletal System provides support to the body, permits movement, and forms blood cells.


## Integumentary System

- The I in "INC" stands for the INTEGUMENTARY SYSTEM.
- Consists of the skin, hair, fingers and toe nails, and accessory structures.
- Point out that DREs examine the skin for hypodermic injection sites, and for sweating, clamminess, and temperature.
- The chief functions of the Integumentary System include protection of the body, control of the body temperature, excretion of wastes (i.e. through sweat) and sensory perception.

## Nervous System

N is for the NERVOUS SYSTEM.

- EMPHASIZE that the Nervous System is one of the most important components of physiology, as far as the drug influence evaluation is concerned.
- This system consists of the brain, the brain stem, the spinal cord and the nerves.
- Nerves keep the brain informed of changes in the body's external and internal environments.
- CLARIFICATION: Nerves carry messages to the brain from the sense organs (eyes, ears, nose, etc, and also from pain sensors).
- Nerves also carry messages from the brain to the body's muscles, tissues and organs.
- CLARIFICATION: The brain uses nerves to send messages commanding the heart to beat, the fingers to move, the pupils to dilate, etc.
- The nervous system controls, coordinates and integrates all
  physiological processes, so that normal body functions can be
  maintained.

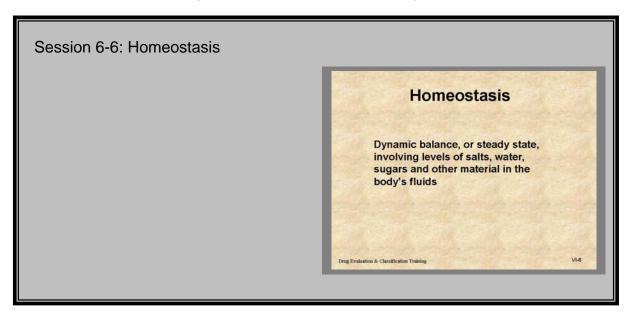


## Circulatory System

- C is for the CIRCULATORY SYSTEM.
- Point out that this is another very important component of physiology, as far as the drug influence evaluation is concerned.

- For our purposes, the most important parts of the Circulatory System are the heart, the blood vessels (e.g., arteries, veins, capillaries, etc) and the blood.
- Blood is the body's primary transport mechanism: it carries food, water, oxygen, hormones, antibodies, etc. to the body's tissues and organs.
- Blood is also primarily responsible for carrying heat throughout the body.
- Blood is the main transport mechanism for bringing drugs to the brain.
- The heart, of course, pumps the blood and causes it to circulate throughout the body.

Solicit students' comments and questions about "MURDERS INC," the ten major systems of human physiology. Point out that much more will be said about the last two systems (Nervous and Circulatory) later in this session.



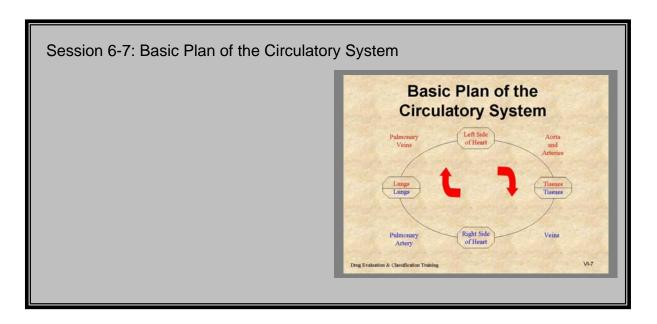
#### *Homeostasis*

Homeostasis is the dynamic balance, or steady state, involving levels of salts, water, sugars and other materials in the body's fluids.

- Human body is exposed to a constantly changing external environment.
- Changes are neutralized by the internal environment the blood.

- Oxygen, foods, water and other substances are constantly leaving bodily fluids to enter cells, while carbon dioxide and other wastes are leaving the cells to enter these fluids.
- Yet, the chemical composition of these fluids remains within very narrow limits.
- This phenomenon is called homeostasis.
- Point out that "homeo" means elements and "stasis" means balance.
- Point out that the rhythm of the heart, breathing, constancy of body temperature, and the steady level of blood pressure under specific circumstances or conditions are all manifestations of homeostatic mechanisms at work within the body.
- Drugs interfere with the homeostatic mechanisms and produce signs and symptoms that can be recognized by a trained DRE.

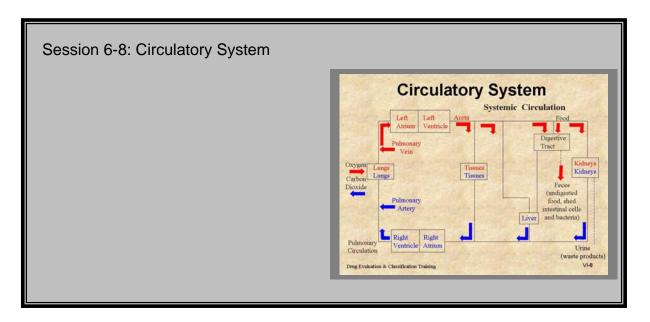
## C. Major Systems and Body Functions of Concern in Drug Evaluations



## <u>Heart and Circulatory System</u>


- Circulation is a closed system, where blood is propelled by contractions of the heart.
- Blood is driven into arteries, arteries divide into smaller and smaller branches and finally into meshwork of fine capillaries which pervade body tissues.

- Point out that arteries constrict to aid distribution of blood.
- Meshwork joins up again to form small veins which become larger trunks as they travel centrally towards the heart.
- Point out that blood does not come into direct contact with the cells, but rather stays in the blood vessels.



There are two separate circulation systems:

- Systemic system involves the whole body and is driven by the left side of the heart.
- Pulmonary system deals with the passage of blood through the lungs and is driven by the right side of the heart.



The heart is the pump and has two sides:

Consists of the left atrium and ventricle. The upper chamber (atrium) receives blood from the great veins, the lower chamber discharges blood into the great arteries.

- Left side pumps blood through the aorta and the arteries to the tissues.
- Blood, after passing through the tissues, returns via the veins to the right side.
- Right side pumps blood through the pulmonary artery to the lungs and returns it to the left side of the heart again via the four pulmonary veins.

Consists of the right atrium and ventricle.

 NOTE: The pulmonary artery is the only artery that carries deoxygenated blood; all other arteries carry blood that has received fresh oxygen from the lungs. Likewise, the pulmonary vein is the only vein that carries blood rich in oxygen; all other veins carry blood depleted of oxygen back to the heart.

The normal heart continues to beat regularly and continuously, with a rest interval never longer than a fraction of a second.

- Heart rate is the number of beats per minute.
- Point out that heart rate is regulated by the autonomic nervous system: sympathetic nerve fibers insure that the heart beats fast enough to maintain circulation during any activity. Parasympathetic nerve fibers tend to slow the heart. This coordinated nerve supply assures that the heart does not beat too fast or too slowly.
- Pulse rate is the number of pulsations per minute.
- For the DEC program, the normal range is 60-90 pulsation beats per minute.
- Blood pressure (BP) is the force of the blood circulating in the arteries.
- Point out that some people may exhibit irregular (or arrhythmic) heart beats, i.e. where the interval between pulses varies.
- BP is categorized as systolic or diastolic BP.

Ask students to define "systolic" and "diastolic."

- Systolic pressure is the maximum force that occurs during contraction.
- Diastolic pressure represents the minimum force that occurs when the heart relaxes.
- Point out that physical conditioning can also affect blood pressure and pulse rate.

Both systolic and diastolic pressures are measured and recorded as follows:

120 systolic 80 diastolic

Demonstrate proper method of recording on flip-chart or dry erase board.

• Point out that the normal range of BP varies widely based on a number of factors, including age. The normal range of systolic pressure is 120 to 140. The normal range of diastolic is 70 to 90.

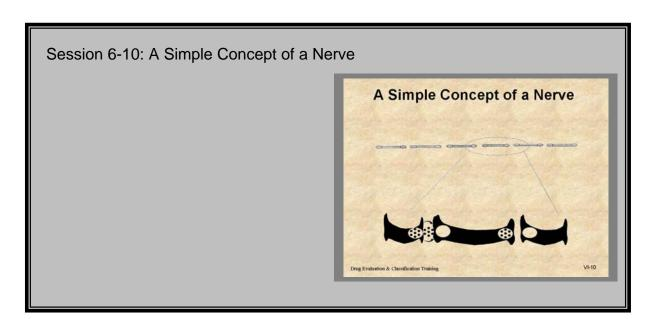
### <u>Control Systems</u>

The functions of the organs of the body are controlled in two ways:

This is a function of the endocrine system.

Remind students that the hormones modify the activity of specific organs.

- One, by sending "chemical messengers" known as hormones via the blood stream from an endocrine gland where they are produced.
- Second, system of control is by means of the nervous system.



# A Simplified Concept of a Nerve

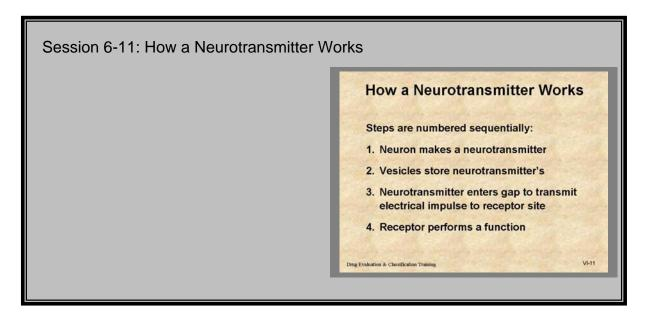
- Clarification: Nerves are often pictured as telephone or telegraph wires.
- The nerves that carry messages to and from the brain often are pictured as "wires" that carry electrical signals.
- A more accurate, but still simplified concept would envision a nerve as
  a series of broken wire segments, with the segments separated by
  short spaces, or gaps.
- We can imagine messages running along the "wire segments" in much the same manner that electrical impulses run along telephone wires.

## Point to the close up of the gap.

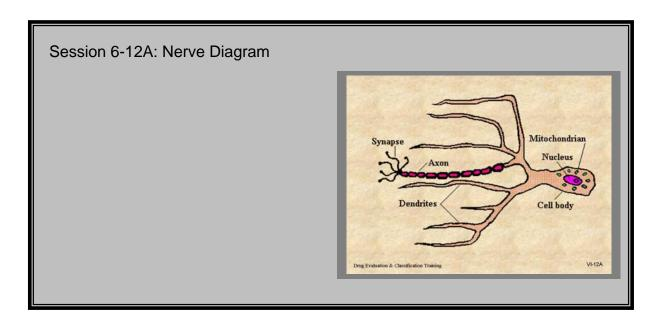
- When the message reaches the end of the "wire segment," it triggers the release of chemicals that flow across the gap, and contact the next "wire segment."
- When the chemical contacts the next wire segment, it generates an electrical impulse which runs along the wire until it reaches the next gap.
- At that gap, the message again triggers the release of chemicals that flow across to the next "wire segment," and the process continues.

• Point out that this concept of a nerve as a series of separated "wire segments" is not a true physical model. But it does accurately convey the basic idea of message transmission along nerves.

Solicit students' questions about this concept.

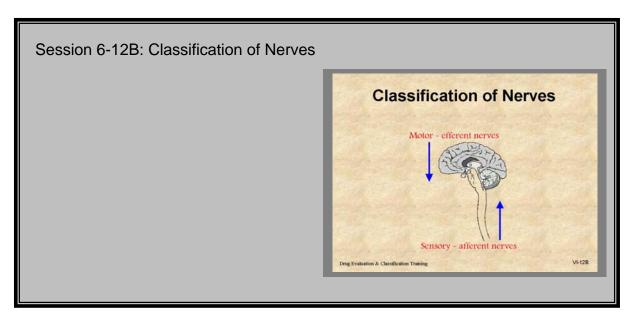


- In our simple model of nerves, each "wire segment" corresponds to a nerve cell, called a neuron.
- The chemical that flows across the gaps separating neurons is called a neurotransmitter.
  - Clarification: neurotransmitters are the body's chemical messengers.
- The body has a number of different neurotransmitters; each carries a different chemical message.



- Each neuron, or "wire segment" has three main parts:
  - o the cell body
  - the axon
  - o the dendrite
- The axon is the part of the neuron that sends out the neurotransmitter, or chemical messenger.
- Point out that by using a baseball analogy, the Axon would be the "pitcher" of the neurotransmitter and the dendrite is the "catcher" of the neurotransmitter.
- The dendrite is the part that receives the neurotransmitter.
- The gap between two neurons is called a synapse, or synaptic gap.

Solicit students' questions about nerve cells (neurons).



### Classification of Nerves

Some nerves carry messages away from the brain, to the body's muscles and organs.

- These are called motor, or efferent nerves.
- The brain uses motor nerves to send commands to the heart to beat, the lungs to breathe, the muscles to contract or expand, and so forth.

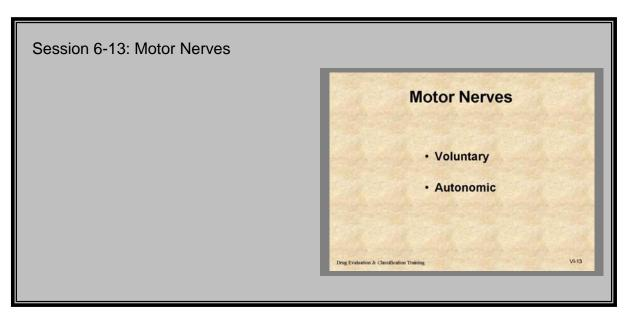
Other nerves carry messages to the brain, i.e. from the eyes, ears and other senses, from the muscles, etc.

- These are called Sensory, or Afferent nerves.
- The brain decodes the messages that come along the sensory nerves to monitor the condition of the body and of the outside world.

A fundamental notion: if something interferes with the messages the brain sends along the motor nerves, the brain's control over the heart, the lungs, the muscles and other organs will be distorted.

Another fundamental notion: if something interferes with the messages the brain receives from the sensory nerves, the brain's perception of the outside world and of the body's status will be distorted.

• Point out that, basically, this is how drugs work: they interfere with transmission or reception of the messages that travel along nerves.



There are two sub-systems of motor nerves.

- The voluntary nerves send messages to the striated muscles that we consciously control.
- The autonomic nerves send messages to the muscles and organs that we do not consciously control, i.e. smooth muscle and cardiac muscle.

On the dry erase board or flip-chart print the word "autonomic," and draw two lines from the word one line angling down toward the left, the other angling down toward the right.

The Autonomic sub-system is divided into two groups.

Write "Sympathetic" at the end of one line, "Parasympathetic" at the end of the other.

- The Sympathetic nerves command the body to react in response to fear, stress, excitement, etc.
- CLARIFICATION: Sympathetic nerves control the body's "fight or flight" responses.
- EXAMPLES: Sympathetic nerves carry the messages that cause: blood pressure to elevate, pupils to dilate, sweat glands to activate, hair to stand on end, heartbeat to increase and strengthen, blood vessels of the skin to constrict, the walls of the hollow viscera to relax (inhibiting digestion).

- Parasympathetic nerves carry messages that produce relaxed and tranquil activities.
- EXAMPLES: Parasympathetic nerves carry messages that cause: pupils to constrict, heartbeat to slow, peripheral blood vessels to dilate, blood pressure to decrease.
- Certain neurotransmitters (i.e. chemical messengers) aid in the transmission of messages along sympathetic and parasympathetic nerves.
- Some drugs mimic the action of these neurotransmitters: when taken into the body, these drugs artificially cause the transmission of messages along sympathetic or parasympathetic nerves.
- Drugs that mimic the neurotransmitter associated with sympathetic nerves are called sympathomimetic drugs.

Write "Sympathomimetic" on the dry erase board or flip-chart.

• Sympathomimetic drugs artificially cause the transmission of messages that produce elevated blood pressure, dilated pupils, etc.

Ask students to name a category of drugs that would be considered sympathomimetic.

- Examples: CNS Stimulants, Hallucinogens, and to some extent Dissociative Anesthetics and Cannabis.
- Drugs that mimic neurontransmitters associated with parasympathetic nerves are called parasympathomimetic drugs.

Write "Parasympathomimetic" on the dry erase board or flip-chart.

 Parasympathomimetic drugs artificially cause the transmission of messages that produce lowered blood pressure, drowsiness, etc.

Ask students to name a drug category that would be considered parasympathomimetic.

• Examples: Narcotic Analgesics and CNS Depressants.

# Session 6-14: Neurotransmitters Neurotransmitters ("Chemical Messengers") Norepinephrine (Noradrenaline) Acetylcholine Dopamine Serotonin Gama Amino Butric Acid (GABA)

### Neurotransmitters

Although there are more than 100 chemicals in the brain, only about two dozen probably are true neurontransmitters.

Among the primary neurontransmitters that have been identified are:

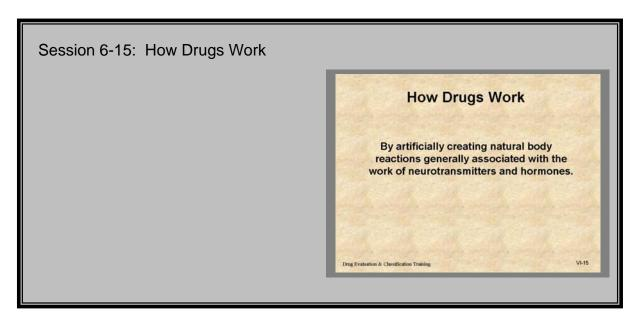
Write these neurotransmitters on the dry erase board or flip-chart.

- Norepinephrine (also called Noradrenaline)
  - Point out that Norepinephrine is a neurotransmitter that produces effects on the body that are similar to the effects produced by Adrenaline (a hormone). Many neuro-transmitters correspond to hormones that produce similar effects.
- Acetylcholine
  - Acetylcholine plays a role in muscle control, and affects neuromuscular or myoneural junctions.
- Dopamine
  - Dopamine plays a role in mood control and is used in treating Parkinson's Disease.
- Serotonin

- o Serotonin is a vasoconstrictor, thought to be involved in sleep, wakefulness, and sensory perception. Tryptophan is a precursor to serotonin, and has been used to treat insomnia.
- Gama Amino Butric Acid (Abbreviated GABA)
  - GABA inhibits various neurotransmitters and also causes a release of growth hormones.
- Endorphins and Enkephalins
  - o These are the body's natural pain relievers.
- There are many drugs that artificially induce the effects of neurotransmitter and hormones.

Solicit students' questions and comments about nerves and neurotransmitter.

### D. How Drugs Work



In very simple terms, drugs work by artificially creating natural body reactions generally associated with the work of neurotransmitters and hormones.

Therapeutic doses of legitimate prescription and over the counter drugs are designed to produce mild and carefully controlled simulations of the natural action of neurotransmitters and hormones.

Ask students: What drug do many people take to overcome artificially the drowsiness they feel in the morning?

- Large, abusive doses of drugs may produce greatly exaggerated simulations of the natural action of hormones and neurontransmitters, sometimes with disastrous results.
- Example: Cocaine (a sympathomimetic drug) may artificially create a message commanding the heart to beat so rapidly that cardiac arrest results.

When a person ingests a drug and artificially simulates the natural action of hormones and neurontransmitters, the body's dynamic balance is disrupted.

- Remind students that the body struggles to maintain homeostasis, the dynamic balance of salts, sugars, and other substances.
- The body automatically responds to the presence of the drug by producing other hormones and chemicals that can oppose the drug's effects, and bring the body back into balance.

### Example Number One

If a person ingests a stimulant drug that mimics neurotransmitters associated with the sympathetic nerves, the body may react by excreting hormones that depress the bodily functions that the drug is exciting.

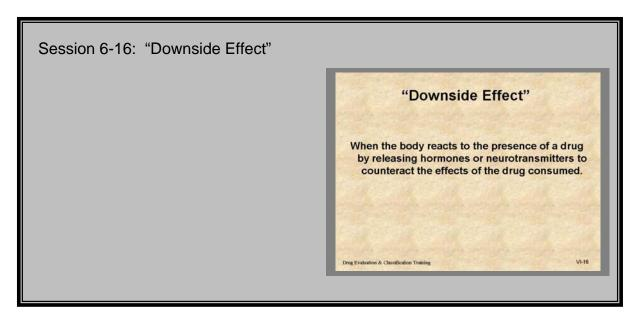
• If a person ingested Cocaine, for example, the Cocaine would artificially stimulate the body functions. The body would then produce hormones and neurotransmitters to slow down the body functions to try to maintain homeostasis.

# Example Number Two

If a person ingests a drug that depresses some bodily function, the body may pour out one of its natural chemicals that stimulate that same function.

- An interesting situation can occur when the drug is no longer psychoactive.
- The chemicals produced by the body in an effort to counteract the drug may still be active.
- These natural chemicals have exactly the opposite effect on the body that the drug had: after all, that is precisely why the body produced those chemicals.
- As a result, the person may feel, appear and act in a manner exactly
  opposite to the way he or she would feel, appear and act when under
  the influence of the drug.

### Downside



- It is not uncommon for a DRE to encounter someone on the "downside."
- Example: Ask students if they have ever experienced this situation...After drinking several drinks, they become drowsy, go to bed and fall asleep quickly. But, after a few hours, when it is still the middle of the night, they suddenly awaken and are wide awake, unable to fall asleep again. What has happened is that the alcohol has worn off, but the natural CNS Stimulants the body produced to counteract the alcohol are still around.
- We call this situation being on the "downside" of the drug.

Write "Downside" on the dry erase board or flip-chart.

• Example: with cocaine (a drug that is metabolized, or broken down by the body fairly quickly) the user may be exhibiting drowsiness and general depression by the time the DRE is called to the scene.

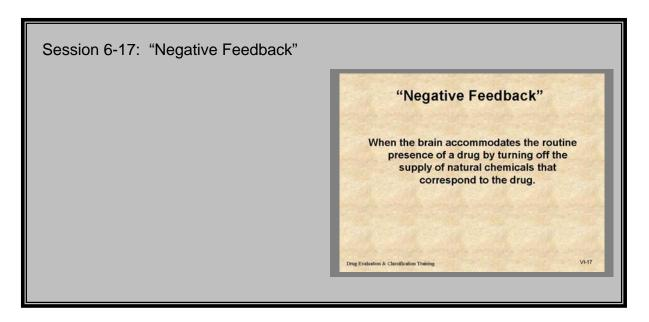
The concept of "downside" will be especially important to us when we discuss the effects of CNS Stimulants and drug combinations.

- Point out that persons on the "downside" can be dangerous when trying to operate a motor vehicle.
- Point out that two common examples of "downside" occur with Cocaine and Methamphetamine. Both drugs stimulate the body.

• Then the body attempts to "counteract" the stimulant effects. When the effects of the drug diminish, the results may mimic a CNS Depressant or a Narcotic Analgesic.

Solicit students' questions about Downside.

Negative Feedback



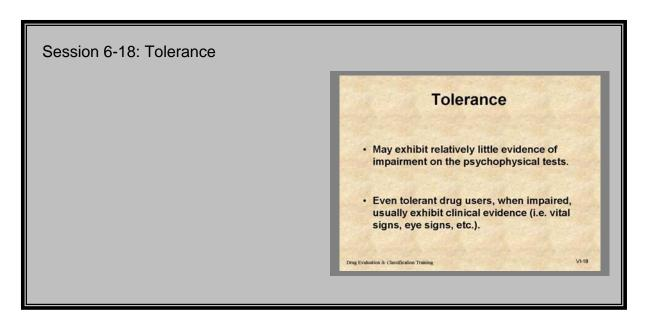
Write "Negative Feedback" on the dry erase board or flip-chart.

Another interesting effect that drugs can produce is called Negative Feedback.

Write "The Body Quits Producing the Natural Chemicals" on the dry erase board or flip-chart.

- By taking the drug, the person artificially simulates the action of certain hormones and / or neurotransmitters.
- If the person continues to take the drug, the body may simply cease producing the natural chemicals that the drug simulates.
- In effect, the body comes to rely on the drug to supply itself with those chemicals.
- Example of Negative Feedback: when people regularly use heroin, cocaine, or marijuana, their bodies may cease producing the

- neurotransmitters and hormones known to be crucial for proper pain relief, stress reduction, mental stability and motivation.
- Point out that because of this Negative Feedback, the user becomes dependent on the drug to cope with the stresses and strains of daily life.
- One result of this may be increased tolerance to the drug: since the body isn't producing its own natural chemicals, it can more easily stand the drug.



Write "Increased Tolerance" on the dry erase board or flip-chart.

- Emphasize: Habitual users of drugs may develop tolerance to the drug. As a result, they may exhibit relatively little evidence of impairment on the psychophysical tests.
- Even tolerant drug users, when impaired, usually exhibit clinical evidence (i.e., in the vital signs and eye signs such as HGN).

### Physical Dependence

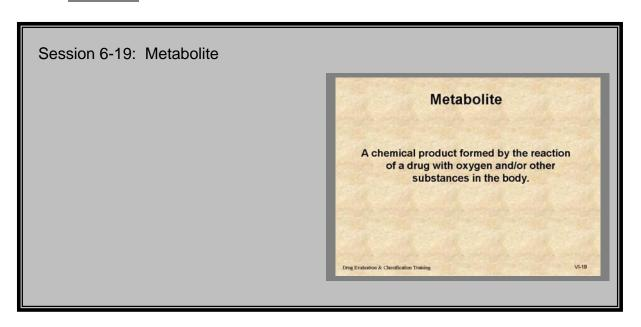
Write "Physical Dependence" on the dry erase board or flip-chart.

Another result may be physical dependence, or addiction.

Pose this question to the class: Why do people take drugs? Solicit responses.

- In simplest terms, people take drugs because they like the feelings the drugs produce.
- The artificial simulation of the natural action of hormones and neurotransmitters appears to permit the user to create any feeling or mood he or she desires.
- As time goes on, and negative feedback develops, the user find that he or she can only achieve those feelings and moods if the drug is taken.

# **Metabolite**



One final concept is important for an understanding of how drugs work.

• A Metabolite is a product of metabolism which is the chemical changes that take place when the drug reacts with enzymes and other substances in the body.

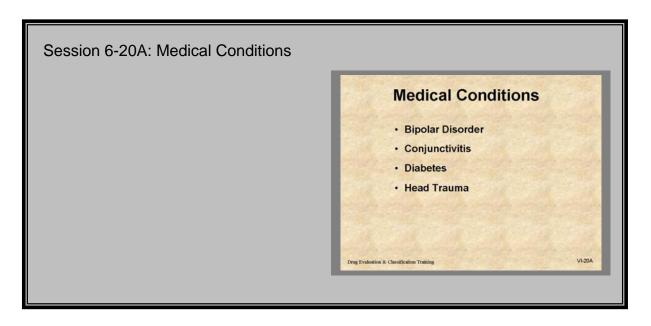
Write "Metabolite" on the dry erase board or flip-chart.

Instructor information: Metabolism is defined as the combined chemical and physical processes that take place in the body involving the distribution of nutrients and resulting in growth, energy production, the elimination of wastes, and other body functions. There are two basic phases of metabolism: anabolism, the constructive phase during which molecules resulting from the digestive process are built up into complex compounds that form the tissues and organs of the body; and catabolism, the destructive phase during which larger molecules are broken down into simpler substances with the release of energy.

- The body uses chemical reactions to beak down the drug, and ultimately to eliminate it.
- Example: when we drink alcohol, we initiate a series of chemical reactions that ultimately transform the alcohol into harmless carbon dioxide and water.
- Sometimes, metabolites of the original drug are themselves drugs, and cause impairment.
- For example, the body quickly metabolizes heroin into morphine, and
  it is the morphine that actually produces the effects the heroin user
  experiences.

Solicit students' questions and comments about how drugs work.

### E. Medical Conditions which Mimic Drug Impairment

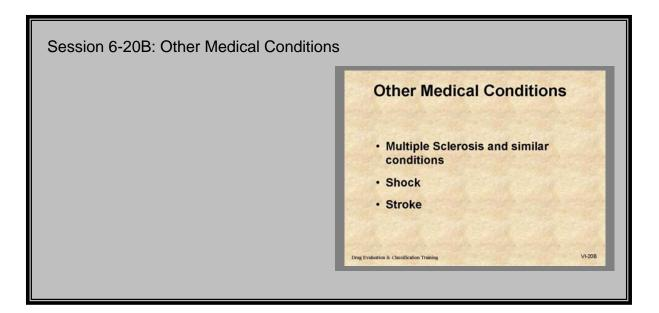


Certain medical conditions or injuries may cause signs and symptoms similar to those of drug impairment.

Refer students to the list contained in their manuals.

Point out that many of the conditions listed are serious enough to prevent driving:

- Bipolar Disorder (Manic Depression) a condition characterized by the alteration of manic and depressive states.
- Conjunctivitis inflammation of the conjunctiva.
  - Conjunctivitis is a condition caused by infection, allergy, or irritation of the mucous membrane lining of the eyes, resulting in a "pink eye" appearance. A casual observer might mistake this for the bloodshot conditions associated with Cannabis or alcohol.
- Diabetes a condition that can result in insulin shock (taking too much insulin) which may produce tremors, increased blood pressure, rapid respiration, lack of coordination, headache, confusion, and seizures.
  - o The most common problem with diabetics arises when they take too much insulin, so that their blood sugar levels become extremely low. They may be very confused, sweat profusely, and exhibit increased pulse rate and increased blood pressure.
- Head Trauma normally due to a severe blow or bump to the head.
  - Head trauma may injure the brain and create disorientation, confusion, lack of coordination, slowed responses and speech impairment.
  - o Point out that head trauma may produce disorientation, confusion, unequal pupil size, unequal tracking ability of the eyes, or the drooping of one eyelid while the other remains normal.



- Multiple Sclerosis (MS) a degenerative muscular disorder.
  - MS is a progressive disease in which the nerve fibers of the brain and spinal cord lose their myelin cover. Some signs and symptoms are abnormal sensations in the face or extremities, weakness, double vision, etc.
- Shock a sudden or violent disturbance in the mental or emotional faculties.
  - o A shock victim may be dazed, uncoordinated, non-responsive.
- Stroke a medical condition caused by a rupture or obstruction (as if by clot) of an artery of the brain.
  - O Point out that stroke may produce many of the same indicators as will head trauma. In addition, stroke victims may have pupils that are markedly different in size, and one pupil may exhibit no visible reaction to light while the other reacts normally.
  - o Point out that there will be noticeably a difference in their physical appearance.
- Others Carbon Monoxide poisoning, Seizures, Endocrine disorders, Neurological conditions, Psychiatric conditions and infections.

Review physiologic changes that may be mistaken for drug induced symptoms. For example, strenuous exercise increases heart rate and rate of respiration; surprise, fear and pain dilate the pupils markedly. Normal conditions can affect vital signs:

- Exercise
- Excitement
- Fear
- Anxiety
- Depression
- Other

### F. Summary

Briefly review main points of the lesson.

Basic understanding of how the body works is necessary to:

- Understand why the drug evaluation is conducted in a systematic manner.
- Understand why the results, when viewed in their totality, provide reliable indicators of impairment within broad categories of drugs.
- Emphasize that research in drug intoxication and the interaction with neurotransmitters and neuronhormones is in its infancy. There are many unknowns.
- This limited overview will not qualify students as medical specialists.
- The knowledge gained during this session must be supplemented by additional reading and/or instruction.
- The body of knowledge in this area is being constantly expanded.
- Point out that the best response to questions regarding bodily functions and or specific drug interactions is "I don't know. I conducted a series of evaluations and documented my observations. Based on my training and experience the results of my observations are consistent with those produced by persons impaired by \_\_\_\_\_."
- The body maintains homeostasis (equilibrium) by constantly adjusting to changes in the external and internal environment:
- Point out that the body functions as a total unit in an integrated and coordinated manner.
- When drugs are introduced into the body this process comes into play.

When drugs interact in the body they tend to:

- speed things up, or
- slow things down, or
- confuse signals, or
- block signals, or
- some combination of the above.

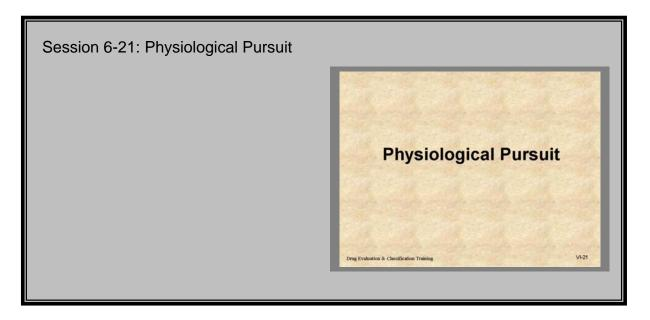
Point out that this is a very simplistic overview of how drugs work.

The effects of drugs can be detected and / or observed in the drug evaluation.

# **Drug Evaluations**

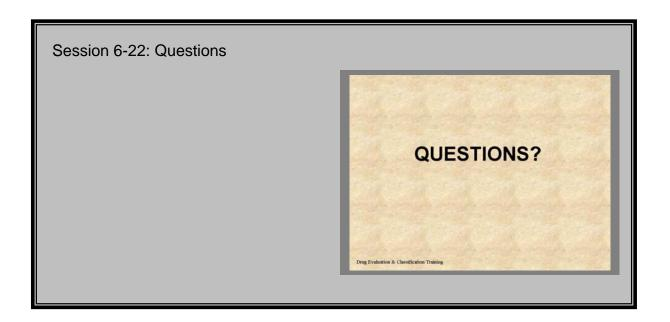
Detailed instructions on procedures and expected results will be covered in following sessions.

Solicit and answer students' questions.



## Physiological Pursuit

 For review of the Physiology and Drugs session, questions can be asked of the students as if it were a game of Trivial Pursuit. See attachment.



#### TOPICS FOR STUDY

1. What is a neurotransmitter? What is a hormone?

A neurotransmitter is a chemical that passes from the axon of one nerve cell to the dendrite of the next cell, and that carry messages across the gap between the two nerve cells.

Hormones are chemicals produced by the body's endocrine system that are carried through the blood stream to the target organ. They exert great influence on the growth and development of the individual, and they aid in the regulation of numerous body processes.

2. What is a dendrite? What is an axon? What is a synapse?

The dendrite is the part of a neuron (nerve cell) that receives a neurotransmitter.

The axon is the part of a neuron (nerve cell) that sends out a neurotransmitter.

The synapse is the gap or space between two neurons (nerve cell).

3. Do arteries carry blood toward the heart or away from the heart?

Arteries carry blood away from the heart.

4. What is unique about the Pulmonary Artery?

The pulmonary artery is the only artery that carries blood depleted of oxygen.

5. What are the two types of nerves that make up the Autonomic Nervous Sub-System?

Sympathetic Nerves and Parasympathetic Nerves

6. Is Cocaine sympathomimetic or parasympathomimetic? What about Heroin?

Cocaine is a sympathomimetic drug. Heroin is a parasympathomimetic drug.

7. Explain the concept of the "downside effect." Explain the concept of "Negative Feedback."

Downside effect occurs when the body reacts to the presence of a drug by producing hormones or neurotransmitters to counteract the effects of the drug consumed. Negative Feedback occurs when the brain becomes accustomed to the presence of drugs and stops producing the natural chemicals that correspond to the drug.

8. What do we call the nerves that carry messages away from the brain? What do we call the nerves that carry messages toward the brain?

The nerves that carry messages away from the brain are called the Motor Nerves, or the Efferent Nerves.

The nerves that carry messages toward the brain are called the Sensory Nerves, or the Afferent Nerves.

### INSTRUCTIONS FOR PHYSIOLOGICAL PURSUIT

- 1. Preparation and Rules of the Game
  - a. Ahead of time, secure five like items as prizes (such as lottery scratch off tickets).
  - b. Select two teams of five students each. Appoint a captain for each team. (Usually home team and visitors team. Attempt to balance teams and avoid "sharks".)
  - c. Appoint a time keeper.
  - d. Appoint a score keeper.
  - e. Select a panel of instructor judges.
  - f. On a flip-chart or dry erase board, mark as follows:

| Questions                       | Score       |         |
|---------------------------------|-------------|---------|
|                                 | <u>Home</u> | Visitor |
| 1.                              |             |         |
| <ul><li>2.</li><li>3.</li></ul> |             |         |
| 3.                              |             |         |
| 4.                              |             |         |
| 5.                              |             |         |
| 6.                              |             |         |
| 7.<br>8.                        |             |         |
| 8.                              |             |         |
| 9.                              |             |         |
| 10.                             |             |         |
| 11.                             |             |         |
| 12.                             |             |         |
| 13.                             |             |         |
| 14.                             |             |         |
| 15.                             |             |         |

- g. Place the teams on opposite sides of the room in view of the screen.
- h. Selectively reveal the questions.
- i. Cover all the questions with two pieces of paper. When a question is selected, reveal the question using the two papers to cover all others and turn the projector on long enough to read the question and repeat it. Then turn the projector off. The team getting the question has 20 seconds to discuss and come up with the "correct" answer. The captain can answer the question or designate a team member to do so.

j. The judges decide if the answer is correct. If not, the other team may answer. If neither team gets the answer, no points are scored and the game goes on to the next question.

# 2. Playing the Game

- a. To start the game, flip a coin and have the team captains call the result while the coin is in the air. The winning team captain can elect to receive or pass the first question selection to the opposing team.
- b. The selected team stars with the question selection and the selection alternates until the game ends.
- c. As the questions are selected, the score keeper crosses out those selected. He also awards one point to the team answering the question correctly.
- d. "No coaching from the audience."
- e. The team with the most points after 14 questions wins. If the score is tied, use the last question to the break tie.

## QUESTIONS FOR PHYSIOLOGICAL PURSUIT

1. Name the major body systems.

Muscular, Urinary, Respiratory, Digestive, Endocrine, Reproductive, Skeletal, Integumentary, Nervous, and Circulatory.

2. What vein carries oxygenated blood?

Pulmonary vein. The pulmonary vein returns oxygenated blood from the lungs to the left side of the heart. The left side of the heart then pumps the oxygenated blood via arteries throughout the body. The pulmonary artery carries de-oxygenated blood from the right side of the heart to the lungs.

3. What is the function of the endocrine system?

The endocrine system is composed of ductless glands that release chemical messengers, called hormones, into the bloodstream. The function is the regulation of various bodily processes by the production and release of hormones.

4. Explain the "downside" effect of a drug.

The "downside" effect of a drug refers to the post euphoric stage of a drug's effects. As the effects of a drug wear off, the individual may display effects that are essentially the opposite of the "high" state that was brought about by the drug. This effect is in part due to the body's attempt to counteract the effects of a drug.

5. Define homeostasis.

Homeostasis is basically a physiological equilibrium or dynamic balance. Homeostasis refers to the body's mechanisms that keep the levels of fluids, salts, chemicals and other internal substances in a safe balance. The regulation of temperature is an example of homeostasis at work.

6. Hair and nails are part of what system?

The Integumentary system. This system also includes the skin.

7. Name the two circulatory systems.

The systemic circulatory system, which is driven by the left side of the heart, and pulmonary circulatory system, driven by the heart's right side.

8. The functions of the organs of the body are controlled by what two systems?

The endocrine and nervous system.

9. Define synapse, axon, and dendrite.

These structures are all part of the nerve cell, or neuron. The axon is the part of the neuron that releases neurotransmitter from a terminal into the synapse. An electrical impulse causes the axon to release the neurotransmitter. The synapse is the gap between nerve cells and is also called the synaptic gap. The dendrite refers to a structure that receives the chemical message from the neurotransmitter. There are often many dendrites on each neuron. The neurotransmitter fits into receptor sites on the dendrite and causes an electrical message to be sent to the neuron's body.

10. Define neurotransmitter and hormone.

Both are chemical messengers. Neurotransmitters are chemicals that send messages within the nervous system. Hormones are released by glands in the endocrine system into the bloodstream.

11. \_\_\_\_\_ nerves carry messages AWAY from the brain to the body's muscles and organs.

Efferent, or Motor nerves. These nerves cause a motor response. Afferent nerves send sensory messages to the brain. The central nervous system interprets these messages and if appropriate, calls for a response through the efferent nerves.

12. The \_\_\_\_\_ nervous system commands the body to react to stress, fear, and excitement.

The Sympathetic nervous system, a division of the Autonomic Nervous System, produces the body's "fight or flight" response to real or perceived danger. Drugs that mimic the activation of the sympathetic nervous system are "sympathomimetics". CNS Stimulants have effects closest to the effects of sympathetic nervous system activation.

13. Explain "negative feedback."

Refers to the body's response to taking a drug that has effects similar to natural internal chemicals. After repeated exposure to the drug, the body responds by slowing, or even stopping the production of the internal chemical. In time, the body begins to rely on the drug. An example of negative feedback involving legitimate substances is insulin dependant diabetics. Once an individual begins to take insulin, the person's body will eventually stop making its own insulin. The person must obtain insulin by administering it.

14. What two types of nerves make up the autonomic nervous subsystem?

The Sympathetic and Parasympathetic nerves. The sympathetic nervous system initiates the body's "fight or flight" response to real or perceived danger. The parasympathetic nervous system parallels or balances the sympathetic nervous system. This system initiates calming and digestive processes.

### 15. Define metabolite.

A metabolite is the by-product of the body's chemical breakdown of various substances for elimination. Metabolites may or may not be psychoactive by themselves. Often times a toxicological analysis will disclose various metabolites of a drug, rather than the parent drug.

# SESSION VII EXAMINATION OF VITAL SIGNS

## SESSION VII EXAMINATION OF VITAL SIGNS

Upon successfully completing this session the student will be able to:

- Explain the purposes of the various vital signs examinations in the drug influence evaluation procedure.
- Explain the administrative procedures for these examinations.
- Explain the cues obtained from these examinations.
- Document the examinations of vital signs accurately and completely.
- Correctly answer the "topics for study" at the end of this session.

### CONTENT SEGMENTS

- A. Purpose of the Examinations
- B. Procedures and Cues
- C. Demonstrations
- D. Documentation Procedures
- E. Practice

### LEARNING ACTIVITIES

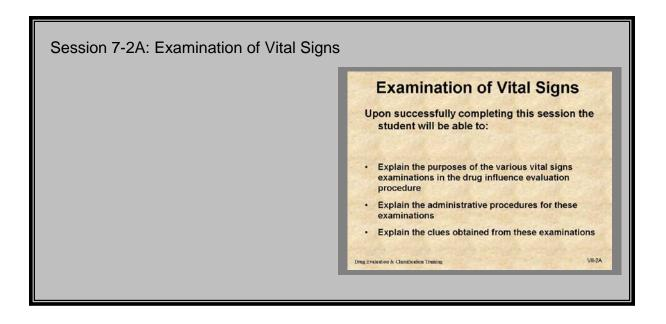
- Instructor-Led Presentations
- Instructor-Led Demonstrations
- Audio Tape Presentation
- Student-Led Demonstrations
- · Students' Hands On Practice
- Reading Assignments

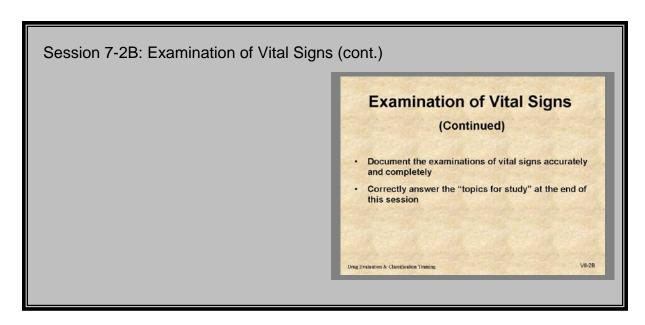
## I. EXAMINATIONS OF VITAL SIGNS

Session 7-1: Examination of Vital Signs

Session VII

Examination of Vital Signs





Briefly review the content, objectives and activities of this session.

# A. Purposes of the Examinations

The vital signs that are relevant to the drug influence evaluation include:

Point out these vital signs on the wall chart.

- Pulse Rate
- Blood Pressure
- Temperature

Different types of drugs affect these vital signs in different ways.

• Certain drugs tend to "speed up" the body and elevate these vital signs.

### Clarification:

- Pulse may quicken
- Blood pressure may rise
- Temperature may rise

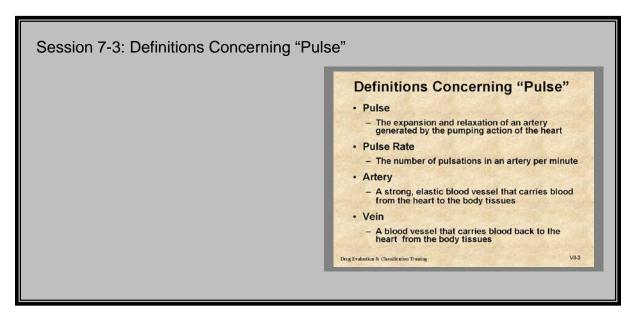
Other drugs tend to "slow down" the body and lower these vital signs.

### Clarification:

- Pulse may slow
- Blood pressure may drop

Systematic examination of the vital signs gives us much useful information concerning the possible presence or absence of various categories of drugs.

### B. Procedures and Cues



### Measurement of Pulse Rate

Pulse is the expansion and relaxation of an artery generated by the pumping action of the heart.

Pulse Rate is the number of pulsations in an artery per minute.

• Point out that pulse rate is equal to the number of contractions of the heart per minute.

An artery is a strong, elastic blood vessel that carries blood from the heart to the body tissues.

Instructor, for your information: technically speaking, pulse rate is not quite the same thing as heart beat rate. There are rare and very serious conditions that could cause the heart to beat so weakly that it is unable to force blood through some or all arteries. In that case, there might be no discernable pulse even though the heart is beating. But with a normal, healthy heart, pulse rate will equal heart beat rate.

A vein is a blood vessel that carries blood back to the heart from the body tissues.

When the heart contracts, it squeezes blood out of its chambers into the arteries.

The surging blood causes the arteries to expand.

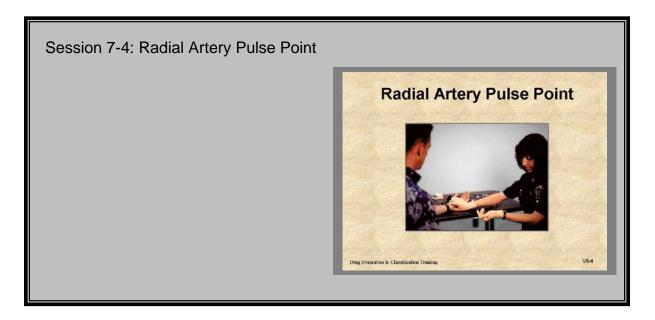
By placing your fingers on the skin next to an artery and pressing down, you can feel the artery expand as the blood surges through.

• Emphasize: the "surge" can be felt as the blood is squeezed from the heart through an artery. The pulse cannot be felt in a vein.

By keeping your fingers on the artery and counting the number of pulses that occur in one minute, you will measure the pulse rate.

Demonstrate this, by holding your fingers on your own radial artery.

Pulse is easy to measure, once you locate an artery close to the surface of the skin.



### Radial Artery

One convenient pulse point involves the radial artery.

- The radial artery can be located in or near the natural crease of the wrist, on the side of the wrist next to the thumb.
- Point to the radial artery pulse point on your own wrist.
- Hold your left hand out, with the palm down.

Demonstrate this.

• Place the tips of your right hand's index finger and middle finger into the crease of your wrist, and exert a slight pressure.

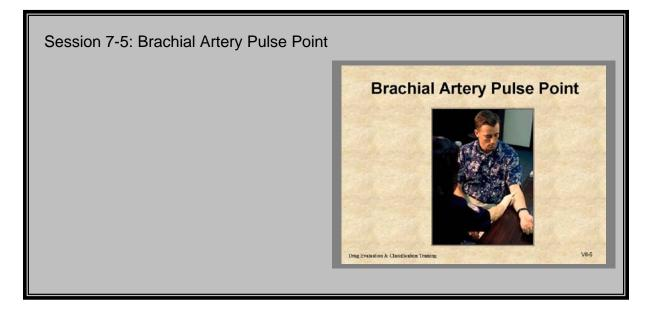
### Demonstrate this.

• Allow your left hand to curl downward.

### Demonstrate this.

• You should be able to feel the pulse in your radial artery.

Ask students whether they can feel their pulses. Coach any students who have difficulty in locating the pulse.



### Brachial Artery

Another pulse point involves the brachial artery.

- The brachial artery can be located in the crook of the arm, halfway between the center of the arm and the side of the arm closest to the body.
- Point to the brachial artery pulse point in your own arm.
- Instruct students to roll up their sleeves, if necessary, to expose their brachial artery pulse points.

Hold your left hand out, with the palm up.

### Demonstrate this.

• Place the tips of your right hand's index and middle fingers into the crook of your left arm, close to the body, and exert a slight pressure.

### Demonstrate this.

• You should be able to feel the pulse in your brachial artery.

Ask students whether they can feel their pulses. Coach any students who have difficulty locating the pulse.

### Carotid Artery

Another pulse point involves the carotid artery.

- The carotid artery can be located in the neck, on either side of the Adam's apple.
- Point out the carotid artery pulse point on your own neck.
- Place the tips of your right hand's index and middle fingers alongside the right side of your Adam's apple.

### Demonstrate this.

You should be able to feel the pulse in your carotid artery.

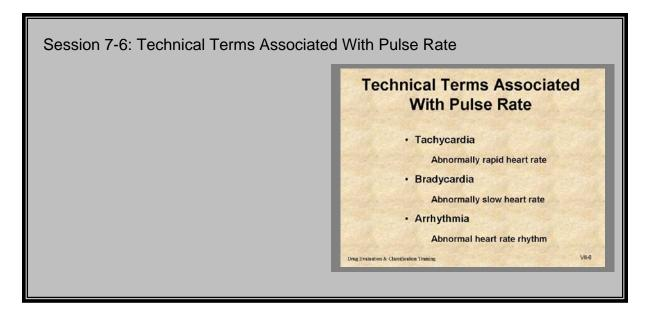
Ask students whether they can feel their pulses. Coach any students who have difficulty locating the pulse.

### Basic Do's and Don'ts of Measuring Pulse

Note, however, that there is wide variation in "normal" human pulse rate.

- Don't use your thumb to apply pressure while measuring a subject's pulse.
- Point out that there is an artery located in the thumb close to the surface of the skin. If you apply pressure with the thumb, you may wind up measuring your own pulse when you think you are measuring the subject's.

- If you use the carotid artery pulse point, don't apply pressure to both sides of the Adam's apple: this can cut off the supply of blood to the brain.
- When measuring the pulse rate, use time intervals of 30 seconds.
- Point out that pulse rate is always expressed as "beats per minute." When you count the beats during an interval of 30 seconds, you must double the result to obtain the pulse rate.



### Some Technical Terms Associated with Pulse Rate

- Tachycardia: abnormally rapid heart rate.
- Bradycardia: unusually slow heart rate.
- Arrhythmia: abnormal heart rhythm.

### Students' Initial Practice at Measuring Pulse Rate

- Instruct students to work in pairs, taking turns measuring each other's pulse.
- Tell students to record on paper their partner's pulse rate.
- Monitor, coach and critique the students' practice.
- Allow the practice to continue for only about 5 minutes.

PRINT the following lists on the dry erase board or flip-chart.

• Point out that the "normal range" of pulse rate is 60 - 90 beats per minute.

TABULATE the numbers of students whose pulse rates were in each of the listed intervals.

### Measurement of Blood Pressure

Blood Pressure is the force that the circulating blood exerts on the walls of the arteries.

- Blood pressure is measured in millimeters of mercury.
- Example: a blood pressure of 120 means that the blood is pressing on the walls of the artery with enough force to push liquid mercury 120 millimeters up a glass tube.
- Point out that 120 millimeters is approximately four and threequarter inches.
- We commonly abbreviate "millimeters of mercury" as mmHg.

Print "mmHg" on the dry erase board or flip-chart.

Instructor, for your information: "Hg" is the chemical symbol for the element mercury. It comes from Hydrargyrum, the Latin word for mercury.

# Session 7-7: Definitions Concerning Blood Pressure Definitions Concerning Blood Pressure Blood Pressure The force that the circulating blood exerts on the walls of the arteries Systolic Pressure The maximum blood pressure, reached as the heart contracts Diastolic Pressure The minimum pressure, reached when the heart is fully expanded

- Blood Pressure changes constantly as the heart contacts and relaxes.
- Blood Pressure reaches its maximum as the heart contracts and sends the blood surging through the arteries. This is called the systolic pressure.
- Blood Pressure reaches its minimum when the heart is fully expanded. This is called the diastolic pressure.
- It is always necessary to measure and record both the systolic and diastolic blood pressure.
- Remind students that "systolic" is the higher number, "diastolic" the lower number.

### Memory aid:

Systolic: "S" for "Superior" Diastolic: "D" for "Down"

### <u>Sphygomomanometer</u>

The device used for measuring blood pressure is called a sphygomomanometer.

The sphygomomanometer has a special cuff that can be wrapped around the subject's arm and inflated with air pressure.

Exhibit a sphygmomanometer.

Write "SPHYGMOMANOMETER" on the dry erase board or flip-chart.

Select a student to come before the class. Have the student sit in a chair facing the class, and roll up a sleeve (if necessary) to expose a bicep.

- Advise students to check for birth control implants in the upper left arm. If the subject has an implant, blood pressure should be taken on the right arm and documented.
- Instruct the student to elevate the arm and squeeze the fist several times; explain that this helps to drain blood from the arm.
- As the pressure in the cuff increases, the cuff squeezes tightly on the arm.
- Wrap the cuff around the student volunteer's arm and inflate it.
- When the pressure gets high enough, it will squeeze the artery completely shut.

Ask the student volunteer whether they can feel the pressure of the cuff.

• Blood will cease flowing through the brachial artery. And, since the brachial artery "feeds" the radial artery, blood will also cease flowing through the radial artery.

Ask students: "What artery is located in the crease of the elbow?" (Point to that location on the student volunteer's arm).

- If we slowly release the air in the cuff, the pressure on the arm and on the artery will start to drop.
- Release the pressure in the cuff on the student volunteer's arm.
- Eventually, the pressure will drop enough so that blood will once again start to flow through the artery.

Ask students: "How far must the pressure in the cuff drop before the blood can start to squeeze through the artery?"

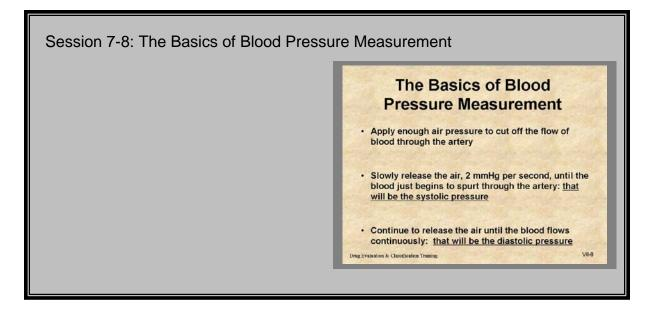
• Blood will start flowing in the artery once the pressure inside the artery equals the pressure outside the artery.

- The two pressures will become equal when the air pressure in the cuff drops down to the systolic pressure.
- When that happens, blood will spurt through the artery each time the heart contracts.

Ask students: "What would happen if we allowed the pressure in the cuff to drop down to the systolic level, and held the air pressure at that level?"

- Point out that the blood would spurt through the artery each time the heart contracted, but would cease flowing when the heart expanded.
- Once the air pressure in the cuff drops down to the diastolic level, the blood will flow continuously through the artery.

Ask students: "How far down must the air pressure in the cuff drop before the blood will flow through the artery continuously?"



### Overview of Procedures for Measuring Blood Pressure

• Apply enough air pressure to the cuff to cut off the flow of blood through the artery.

Demonstrate, using the student volunteer (apply pressure to the cuff).

- Slowly release the air pressure until the blood just begins to spurt through the artery: that level will be the systolic pressure.
- Slowly release the pressure in the cuff.

• Continue to release the air pressure until the blood flows continuously through the artery: that level will be the diastolic pressure.

### Ask students:

- "How can we tell when the blood starts to spurt through the artery?"
- "How can we tell when the blood is flowing continuously through the artery?"
- We can listen to the spurting blood, using a stethoscope.

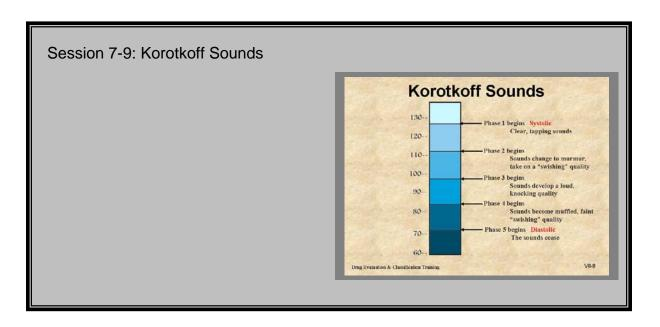
### Exhibit a stethoscope.

• Apply the stethoscope to the skin directly above the artery.

### Demonstrate, using the student volunteer.

- Apply pressure to the cuff, enough to cut off the flow of blood.
- When no blood is flowing through the artery, we hear nothing through the stethoscope.
- Inflate the cuff on the student volunteer's arm.
- Slowly release the air from the cuff, letting the pressure start to drop.
- Release the air in the cuff.
- When we drop to the systolic pressure, we start to hear a spurting sound.
  - o Note: this begins as a clear, tapping sound.
- As we continue to allow the air pressure to drop, the surges of blood become steadily longer.
  - o Note: the sounds take on a swishing quality, and become fainter.
- When we drop to the diastolic pressure, the blood flows steadily and all sounds cease.

Excuse the student volunteer and thank them for participating.




### Korotkoff Sounds

The sounds that we listen to are called Korotkoff Sounds. They are divided into 5 phases:

Note: Slide VII-9A contains a sound clip of the Korotkoff sounds.

- Phase 1 the first appearance of clear, tapping sounds that gradually increase in intensity.
  - o Point out that the beginning of Phase 1 corresponds to the systolic pressure.
- Phase 2 the sounds change to a murmur and take on a swishing quality.
- Phase 3 the sounds develop a loud, knocking quality (not quite as clear as the Phase 1 sounds).
- Phase 4 the sounds become muffled and again have a faint swishing quality.
- Phase 5 the sounds cease.
  - o Point out that the beginning of Phase 5 corresponds to the diastolic pressure.





### Familiarization with the Sphygmomanometer

 Hand out stethoscopes and sphygmomanometers (one per each student is desirable. At minimum, there should be one for every four students).

The compression cuff contains an inflatable rubber bladder.

- Point out the components of the sphygmomanometer on the visual.
- Point out that blood pressure cuffs come in three sizes: child, adult, and extra large, depending on the size of the bladder.

A tube connects the bladder to the manometer, or pressure gauge.

• Clarification: the manometer displays the air pressure inside the bladder. In the DEC program, we use an aneroid (without fluid) pressure gauge.

Another tube connects the bladder to the pressure bulb, which can be squeezed to inflate the bladder.

The pressure control valve permits inflation of the bladder and regulates the rate at which the bladder is deflated.

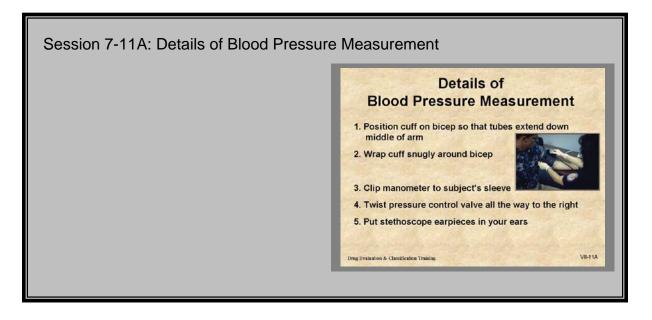
To inflate the bladder, the pressure control valve must be twisted all the way to the right.

### Demonstrate this.

When the valve is twisted all the way to the right, air can be pumped into the bladder, but no air can escape from the bladder.

To deflate the bladder, twist the valve to the left.

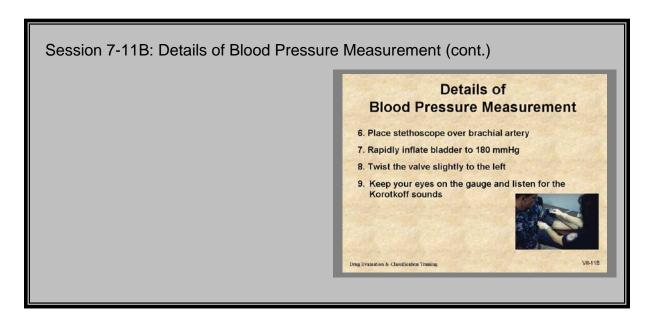
The more the valve is twisted to the left, the faster the bladder will deflate.



### Details of Blood Pressure Measurement

Select a student to serve as a blood pressure subject. Demonstrate the procedures using the student.

- If it proves difficult to hear the Korotkoff sounds, simply have the subject elevate the arm and squeeze the fist several times, to drain the arm: the Korotkoff sounds louder.
- The manometer (pressure gauge) may be clipped on the subject's sleeve, so that it is readily viewable.
- Twist the pressure control valve all the way to the right.



- Put the stethoscope earpieces in your ears.
- Make sure the earpieces are turned forward, i.e. toward the nose.
- Place the diaphragm or bell of the stethoscope over the brachial artery.
- Rapidly inflate the bladder to a pressure of at least 180.
  - o Point out that, if the subject's blood pressure is very elevated, it may be necessary to inflate the bladder to a higher pressure.
- Twist the pressure control valve slightly to the left to release the pressure slowly.
  - Emphasize the need to release the pressure slowly. If the pressure drops too fast, the needle will sweep down the gauge too quickly to be read accurately.
- The pressure should be released at a speed that takes one full second for the needle to move a single gradation (i.e. 2 millimeters of mercury) on the gauge.

- Keep your eyes on the gauge and listen for the Korotkoff sounds.
  - o Point out that the needle on the pressure gauge generally will "bounce" slightly when blood starts to spurt through the artery.

Excuse the student and thank him or her for participating. Solicit students' questions concerning these procedures.

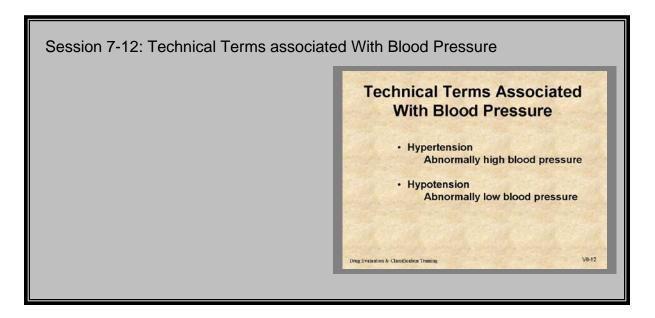
Point out that "normal" values of blood pressure are:

Systolic: 120 - 140Diastolic: 70 - 90

• Note, however, that "normal" people can have significantly different blood pressures: there is wide variation in human blood pressure.

### Do's and Don'ts of Blood Pressure Measurement

• If you inflate the bladder and then need to repeat the measurement, wait at least three minutes to allow the subject's artery's to return to normal.



### Some Technical Terms Associated with Blood Pressure

- Hypertension: abnormally high blood pressure.
- Hypotension: abnormally low blood pressure.

### Students Initial Practice at Measuring Blood Pressure

If at least one sphygmomanometer and stethoscope are available for every two students, instruct students to practice in pairs. Otherwise, assign students to practice in teams of 3 or 4 members. Monitor, coach and critique the students' practice.

Allow this practice to continue for only about 10 minutes.

• Remind students that when they measure and record blood pressure it is not necessary to use the symbols "mmHg." Simply record the numbers.

### Measurement of Temperature

- Body temperature is measured using an oral thermometer.
- Note: a digital thermometer with plastic sleeves is recommended.

### Exhibit this.

- Point out that when measuring temperature to ensure that the thermometer remains under the subject's tongue. DRE's should also try to refrain from letting the subject's drink hot or cold fluids immediately prior to measuring temperature.
- Make sure that a fresh disposable mouthpiece is used each time.

Solicit students' comments and questions concerning this overview of procedures and cues.

### C. Demonstrations

### Pulse Rate Measurement

Select two students to come before the class.

Radial artery pulse point:

• Instruct the first student to measure the second student's pulse using the radial artery pulse point. (Simultaneously, the instructor should measure the subject's pulse using a carotid artery pulse point).

Carotid artery pulse point:

• Instruct the second student to measure the first student's pulse using the carotid artery pulse point. (Simultaneously, the instructor should measure the subject's pulse using a radial artery pulse point).

Excuse the two students and thank them for participating.

### Blood Pressure Measurement

Select two other students to come before the class.

- Instruct the first student to measure the second student's blood pressure.
- Have the students reverse roles.

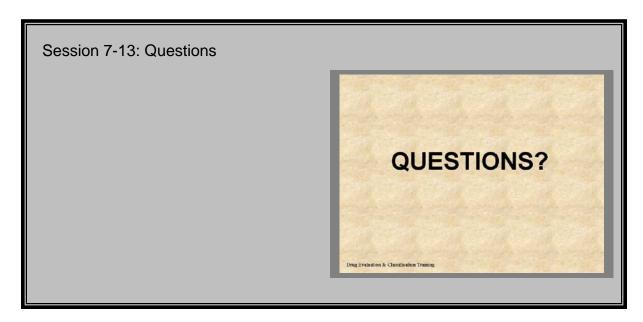
Excuse the two students and thank them for participating.

### D. Documentation Procedures

Review the sections of the Standardized Form used to record vital signs measurements.

### E. Practice

- Instruct students to practice in teams of 2-4 members, taking in turns measuring each other's vital signs.
- Monitor, coach and critique the students' practice.



### TOPICS FOR STUDY

1. Where is the Radial Artery pulse point?

### Crease of the wrist

2. Why should you never attempt to feel a subject's pulse with your thumb?

### You can mistakenly measure your own pulse

3. Does an artery carry blood to the heart or from the heart?

### Away from the heart

4. What does the symbol "Hg" represent?

### Mercury (Hydrargyrum)

5. What is Diastolic pressure?

### The pressure when the heart relaxes

6. When do the Korotkoff Sounds begin?

At the systolic level when the blood begins to spurt through the brachial artery.

7. Name and describe the major components of a Sphygmomanometer.

## Compression cuff, Pressure bulb, Manometer, Pressure control valve, Tubes

8. Which of the seven categories of drugs generally will cause blood pressure to be elevated?

CNS Stimulants, Hallucinogens, Dissociative Anesthetics, Inhalants, Cannabis

### SESSION VIII

# DEMONSTRATIONS OF THE EVALUATION SEQUENCE

### SESSION VIII DEMONSTRATIONS OF THE EVALUATION SEQUENCE

Upon successfully completing this session the student will be able to:

 Describe the sequence in which examinations and other activities are performed during the drug influence evaluation procedure.

### **CONTENT SEGMENTS**

- A. Live Demonstrations
- B. Video Demonstrations

### **LEARNING ACTIVITIES**

- Instructor Led Presentations
- Instructor Led Demonstrations
- Video Presentations
- Reading Assignments

### I. DEMONSTRATIONS OF THE EVALUATION SEQUENCE

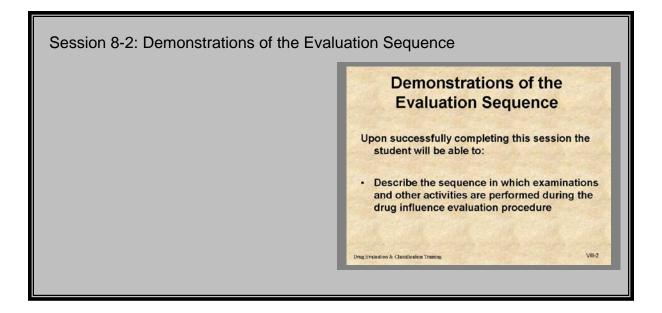
Session 8-1: Demonstrations of the Evaluation Sequence

Session VIII

Demonstrations of the Evaluation Sequence

Will

W



Briefly review the objectives, content and activities of this session.

### A. Live Demonstrations

For these live demonstrations, students must be grouped into teams of not more than 12 members. Each team must be taken to a separate classroom. At lease two instructors must work with each team. This is to ensure that all students have the opportunity for a close and detailed observation of the demonstrations.

- Instructors should conduct at least two complete demonstrations of the evaluation sequence, articulating each step in the process.
- Instruct students to follow along with copies of the report form.
- Hand-out a 12-Step checklist to the students if needed.

### Preliminary Examinations

Select a student or one of the volunteer drinkers for Session XII (prior to drinking) to serve as the "subject" for the preliminary examination.

### Preliminary eye checks:

- equal tracking
- equal pupil size
- resting nystagmus
- blindness
- eyelids
- initial check for nystagmus

Ask each question, exactly as it should be asked during an actual preliminary examination.

Explain the kinds of clues and evidence that may be gleaned during the preliminary examination.

Ensure that the student examiner checks:

- The student subject's eyes for tracking, equal pupil size, resting nystagmus, and eyelid condition.
- The student subject's pulse.

Solicit students' comments or questions about the preliminary examination.

Excuse the student subject and thank him/her for participating in the demonstration.

### Eye Examinations

Select another student or <u>a volunteer drinker</u> to serve as the "subject" for the eye examinations, which will include:

- Horizontal Gaze Nystagmus
- Vertical Gaze Nystagmus
- Lack of Convergence

Conduct a complete demonstration of an eye examination.

Explain the kinds of clues and other evidence that may be seen during the eye examinations.

Solicit students' comments or questions about the eye examinations.

Excuse the student and thank him or her for participating in the demonstration.

### Psychophysical Tests

Select another student or a volunteer drinker to serve as the "subject" for the psychophysical tests, which include:

- Romberg Balance
- Walk and Turn
- One Leg Stand
- Finger to Nose

Conduct a complete set of psychophysical tests on the student subject.

Explain the kinds of clues and other evidence that may be gleaned during the psychophysical tests.

Solicit students' comments or questions about the psychophysical tests.

Excuse the student subject and thank them for participating in the demonstration.

### <u>Vital Signs Examinations</u>

Select another student to serve as the "subject" for the vital signs examinations, which include:

- Blood Pressure
- Temperature
- Second Check of Pulse

Conduct a complete set of vital signs examinations on the student subject.

Explain the kinds of clues and other evidence that may be gleaned during the vital signs examinations.

Solicit students' comments or questions about the vital signs examinations.

Excuse the student subject, and thank them for participating in the demonstration.

### Dark Room Examinations

Select another student to serve as the "subject" for the dark room examination which includes;

Pupil Size Estimations:

- room light
- near total darkness
- direct light

Point out that this portion of the drug influence evaluation procedure is to be carried out in a darkened room. However, this demonstration will be conducted in normal room light, so that all students can observe the proper procedures for using the pen light.

Conduct a complete set of "darkroom" examinations on the student subject.

Explain the kinds of clues and other evidence that may be gleaned during the dark room examinations.

Reaction to Light

Point out that the checks of the oral and nasal cavities actually are part of the examination for signs of ingestion.

- Check of Nasal Area
- Check of Oral Cavity

Solicit students' comments or questions about the dark room examinations.

Excuse the student subject and thank them for participating in the demonstration.

### Examination for Muscle Tone and Injection Sites and Third Check of Pulse

Select another student to serve as the "subject" for this portion of the examination.

Point out that Heroin is not the only drug that abusers inject: "puncture marks" in the skin may also be found on the arms (and elsewhere) of abusers of several other drugs.

Explain how to check for injection sites and muscle rigidity on the student subject.

Solicit students' comments or questions about this portion of the examination.

Excuse the student subject, and thank them for participating in the demonstration.

### Final Interview

Explain the kinds of clues and other evidence that may be gleaned during the final interview.

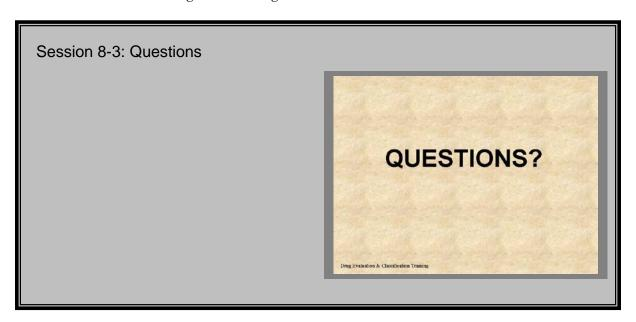
- Statements made by subject
- Behavior during entire evaluation

Give examples of typical statements or behaviors of drug impaired subjects.

Solicit students' comments or questions about the final interview.

### Opinions of Evaluator

Point out that students subsequently will learn the clues and indicators of the various categories of drugs.



Solicit students' comments and questions concerning the entire drug influence evaluation procedure.

• Be sure to conduct at least two complete, live demonstrations of the drug influence evaluation procedure.

### B. Review of the 12-Step Process

Show the video of the 12-Step Process as the review.

# SESSION IX CENTRAL NERVOUS SYSTEM DEPRESSANTS

### SESSION IX CENTRAL NERVOUS SYSTEM DEPRESSANTS

Upon successfully completing this session the student will be able to:

- Explain a brief history of the CNS Depressant category of drugs.
- Identify common drug names and terms associated with this category.
- Identify common methods of administration for this category.
- Describe the symptoms, observable signs and other effects associated with this category.
- Explain the typical time parameters, i.e. onset and duration of effects, associated with this category.
- List the clues that are likely to emerge when the drug influence evaluation is conducted for a person under the influence of this category of drugs.
- Correctly answer the "topics for study" questions at the end of this session.

### CONTENT SEGMENTS

- A. Overview of the Category
- B. Possible Effects
- C. Onset and Duration of Effects
- D. Overdose Signs and Symptoms
- E. Expected Results of the Evaluation

### LEARNING ACTIVITIES

- Instructor-Led Presentations
- Instructor Led Demonstrations Classification Exemplars
- Reading Assignments
- Video Presentations
- Slide Presentations

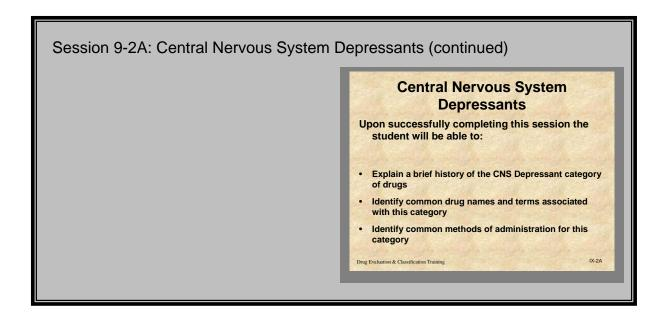
### I. CENTRAL NERVOUS SYSTEM DEPRESSANTS

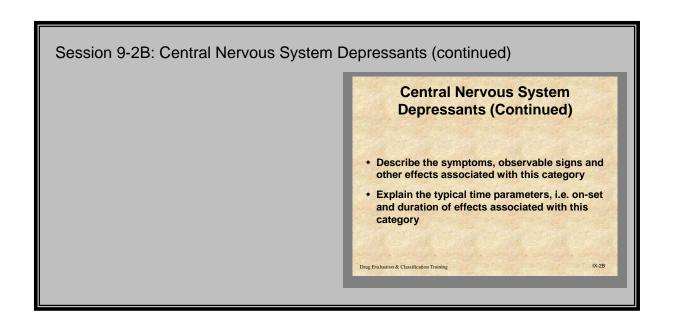
Session 9-1: Central Nervous System Depressants

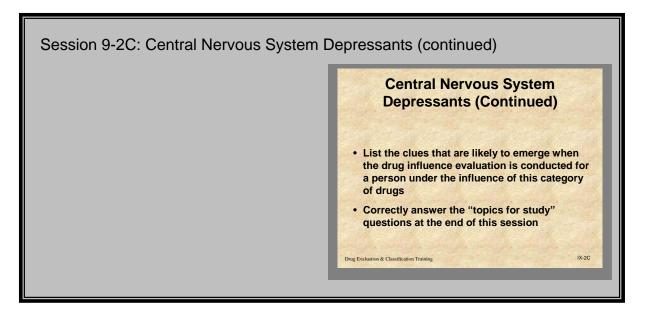
Session IX

Central Nervous
System Depressants

Living Company Compan







Briefly review the objectives, content and activities of this session.

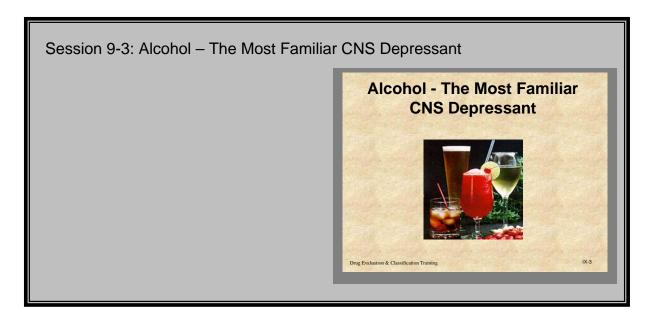
### A. Overview of the Category

### CNS Depressants

Central Nervous System Depressants slow down the operations of the brain.

• Point out that other common names for CNS Depressants are "downers" and "sedative-hypnotics."

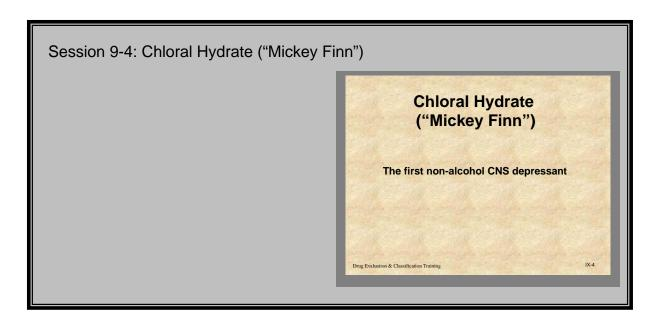
- Depressants first affect those areas of the brain that control a person's conscious, voluntary actions.
- Judgment, inhibitions and reaction time are some of the things that CNS Depressants affect first.
- As the dose is increased, depressants begin to affect the parts of the brain that control the body's automatic processes.
  - Heartbeat
  - o Respiration
  - o Etc.



The CNS Depressant category includes the single most commonly abused drug in America.

Ask this question: "What is the single most commonly abused drug?"

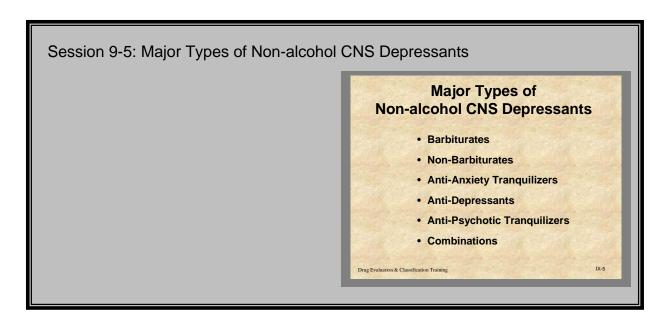
- Alcohol has been used and abused since prehistoric times.
- Alcohol and its effects are familiar to most people.
- Alcohol is a model for the CNS Depressant category: with some exceptions, all depressants produce effects that are quite similar to the effects of alcohol.
- Point out that the remainder of the session will focus on the non-alcohol CNS depressants.



### Chloral Hydrate

Non-alcohol CNS Depressants have been around for more than 150 years.

- The first non-alcohol CNS Depressant was Chloral Hydrate.
- It was developed in 1832
- Chloral Hydrate was derived from alcohol.
- It is commonly referred to as "Mickey Finn" or "Knockout drops" because its fast acting effects.
- Chloral Hydrate is still produced and prescribed today.
- "Felsule" and "Noctec" are two registered brand names of Chloral Hydrate.



### <u>Subcategories of CNS Depressants</u>

There are six major subcategories of CNS Depressants other than alcohol.

### **Barbiturates**

- More than 250 different barbiturates have been produced; of these, about 50 have been accepted for medical use.
- Derivatives of Barbiturate Acid.
- First produced in 1864.
- Very common in use and abuse today.

### Non-Barbiturates

- Note: Chloral Hydrate belongs to the non-barbiturate subcategory.
- Synthetic compounds with a variety of chemical structures.
- Avoid some of the undesirable side effects of barbiturates.
  - o i.e. sleepiness or drowsiness
- Still produce physical and psychological dependence.

### **Anti-Anxiety Tranquilizers**

The Anti-Anxiety Tranquilizers are also known as the "minor tranquilizers." They include the group of drugs known as the "Benzodiazepines" examples of which are Valium, Xanax, and Librium.

- First produced in 1950.
- In very wide spread use.
- Frequently abused.

### Anti-Depressants

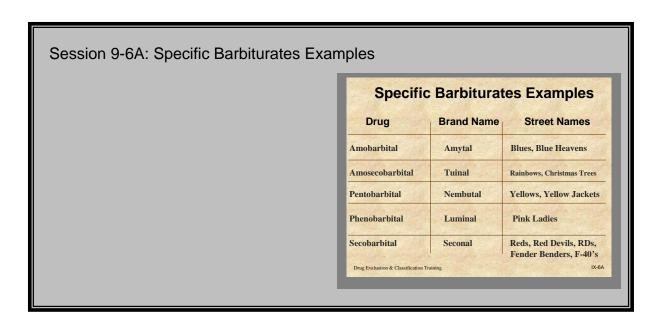
- <u>Point out</u> that it is not a contradiction to call one subcategory of CNS Depressants the Anti-Depressants. It is psychological depression that they are "anti." Prozac is an anti-depressant but generally doesn't have psychoactive properties or side effects.
- Sometimes called the "mood elevators."
- <u>Point out</u> that many anti-depressants may cause CNS Stimulant effects.
- <u>Point out</u> that Anti-Depressants can produce side effects which may mimic many of the signs associated with CNS Stimulants.

### Anti-Psychotic Tranquilizers

- <u>Point out</u> that the Anti-Psychotic Tranquilizers are generally more powerful than the Anti-Anxiety Tranquilizers.
- Sometimes called the "major tranquilizers."
- Anti-psychotic tranquilizers were first introduced in the early 1950's. They
  provide a way to manage schizophrenia and other mental disorders, and
  allow psychiatric patients to be released from hospitals and to lead fairly
  normal lives.
- The most familiar Anti-Psychotic Tranquilizer is "Thorazine."

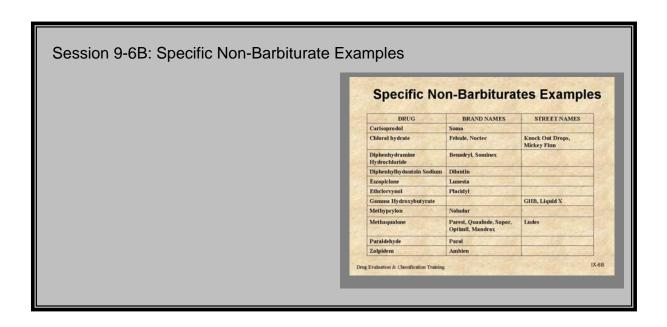
### Combinations of the other five subcategories

- Examples of specific common CNS Depressants.
- Note: Briefly review these examples.
- Emphasize that students are not expected to memorize the names of these various CNS Depressants. But, if they see the names, they should be able to recognize them as depressants.



### The Barbiturates

- Amobarbital (Trade name "Amytal") Street names "blues"; "blue heavens."
- Amosecobarbital (Trade name "Tuinal") Street names "rainbows"; "Christmas Trees"
  - o NOTE: This is a combination of Amobarbital and Secobarbital.
- Pentobarbital (Trade name "Nembutal") Street names "yellows"; "yellow jackets"
  - o According to the "Physician's Guide to Psychoactive Drugs." 1 ounce of 80 proof alcohol is equivalent to about 15 milligrams of Phenobarbital.
- Phenobarbital (Many trade names) Street name "pink ladies"
- Secobarbital (Trade name "Seconal") Street names "reds"; "red devils"; "RDs"; "fender benders"; F-40s"



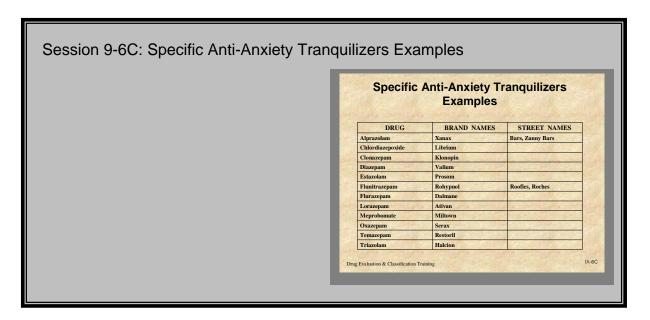
If available, display slides of these various drugs.

### The Non-Barbiturates

- Point out that primary medical use for the Non-Barbiturate is the treatment of insomnia.
- Note: The absence of street names implies only that illicitly manufactured versions of these drugs are not common. The legally manufactured versions are abused, however.
- Carisoprodol (Trade name "Soma")
- Chloral Hydrate (Trade names "Felsule"; "Noctec") (Street names "Knockout drops"; "Mickey Finn")
- Diphenhydramine Hydrochloride (Trade names "Benadryl"; "Sominex"; "Dramamine")
- Diphenhylhydanoin Sodium (Trade name "Dilantin")
- Eszopiclone (Trade name "Lunesta")
- Ethchlorvynol (Trade name "Placidyl")
- Gamma Hydroxybutyrate (Street name "GHB"; "GBL"; "Liquid X"; "1,4-butanediol")

•

- Methyprylon (Trade name "Noludar")
- Methaqualone (Trade names "Parest"; "Quaalude"; "Sopor"; "Optimil"; "Mandrax") (Street name "ludes")
  - Note: Methaqualone continues to be pharmaceutically manufactured in Mexico, trade name "Mandrax.
- Paraldehyde (Trade name "Paral")
- Zolpidem (Trade names "Ambien")

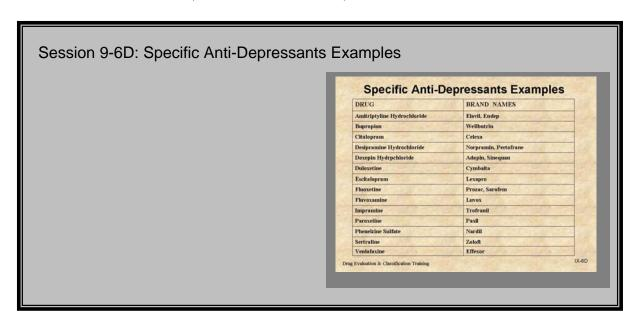


If available, display slides of these various drugs.

### The Anti-Anxiety Tranquilizers

- Alprazolam (Trade name "Xanax")
- Chlordiazepoxide (Trade name "Librium")
- Clonazepam (Trade name "Klonopin")
- Diazepam (Trade name "Valium")
  - o Tens of millions of prescriptions for these anti-anxiety tranquilizers are written in America each year.
- Estazolam (Trade name "ProSom")

- Flunitrazepam (Trade name "Rohypnol") (Street name "Roofies"; "Roches")
- Flurazepam (Trade name "Dalmane")
- Lorazepam (Trade name "Ativan")
- Meprobamate (Trade name "Miltown"; "Probate")
- Oxazepam (Trade name "Serax")
- Temazepam (Trade name "Restoril")
- Triazolam (Trade name "Halcion")

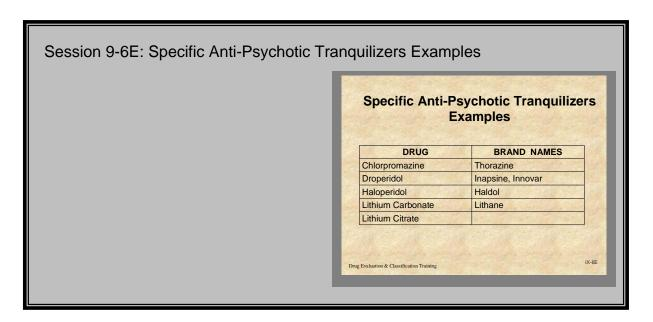


If available, display slides of these various drugs.

### The Anti-Depressants

- Amitriptyline Hydrochloride (Trade names "Elavil"; "Endep")
- Bupropion (Trade name "Wellbutrin")
- Citalopram (Trade name "Celexa")
- Desipramine Hydrocholoride (Trade names "Norpramin"; "Pertofrane")
- Doxepin Hydrochloride (Trade names "Adapin"; "Sinequan")
- Duloxetine (Trade name "Cymbalta")

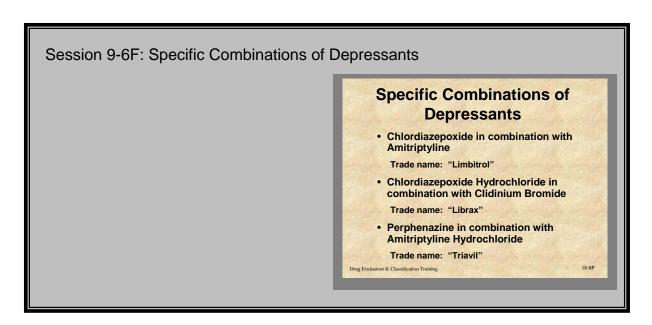
- Escitalopram (Trade name "Lexapro")
- Fluvoxamine (Trade name "Luvox")
- Fluoxetine (Trade names "Prozac"; "Sarafem")
  - Prozac generally does not have psychoactive properties in therapeutic doses.
- Imipramine (Trade name "Trofranil")
- Paroxetine (Trade name "Paxil")
- Phenelzine Sulfate (Trade name "Nardil")
- Sertraline (Trade name "Zoloft")
- Trazodone (Trade name "Desyrel")
- Venlafaxine (Trade name "Effexor")



### The Anti-Psychotic Tranquilizers

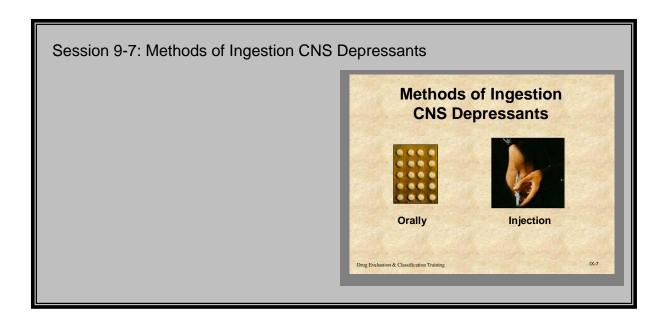
- Chlorpromazine (Trade name "Thorazine")
- Droperidol (Trade name "Inapsine")
- Haloperidol (Trade name "Haldol")
- Lithium Carbonate (Trade name "Lithane")

• Lithium Citrate



### The Combinations

- Chlordiazepoxide in combination with Amitriptyline (trade name "Limbitrol")
  - o "Limbitrol" is a combination of an anti-anxiety tranquilizer and an anti-depressant.
- Chlordiazepoxide Hydrochloride in combination with Clidinium Bromide (Trade name "Librax")
  - o Point out that "Librax" is a combination of a benzodiazepine and an antispasmodic, used to relax the muscles in the stomach wall.
- Perphenazine in combination with Amitriptyline Hydrochloride (Trade name "Triavil" and "Etrafon")
- Point out that "Triavil" is a combination of an anti-psychotic tranquilizer and an anti-depressant.



### <u>Methods of ingestion of CNS Depressants</u>

- Most common and easiest method is orally.
- Some abusers prefer to use intravenous injection for Barbiturates.
- Some abusers experience a "flash" or "rush" from intravenous injection of Barbiturates, that they do not experience from oral ingestion.
- The injection paraphernalia used for Barbiturates are very similar to those used for Heroin.

### Examples:

- Spoon, for heating and dissolving the barbiturate
- Cotton, for filtering the solution when drawing it into the needle.
- Hypodermic syringe
- Tourniquet

However, the Barbiturate abuser will use a larger hypodermic needle because the barbiturate solution is thicker than the heroin solution.

• Note: The "gauge" of a hypodermic needle indicates the width of the needle's inside diameter. The smaller the number, the larger the needle. For example, a 16 gauge needle is larger in diameter than a 20 gauge needle.

The injection sites on the skin of a Barbiturate abuser appear quite different from those of an Heroin addict.

A large swelling, about the size of a quarter or fifty cent piece frequently will appear at the Barbiturate injection site.

• Point out that these effects result from the skin's reaction to the high alkaline content of the barbiturate solution.

Necrosis may occur: i.e. a decaying of the body's tissue at the injection site.

If available, display a slide showing ulcerated injection sites.

The dead tissue may begin to separate from the living tissue, producing ulcerations.

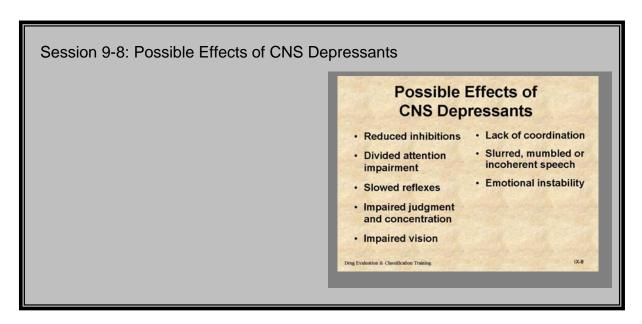
• Point out that these ulcerations resemble burns placed on the skin by the tip of a cigarette.

The Barbiturate user who injects the drug usually will not display the same type of track marks as the heroin addict who uses repeated injections along the same vein.

Barbiturate abusers often will inject in parts of the body other than the forearm, and will commonly exhibit the characteristic swellings at random locations on the extremities.

Solicit students' questions and comments about the overview of CNS Depressants.

# B. Possible Effects

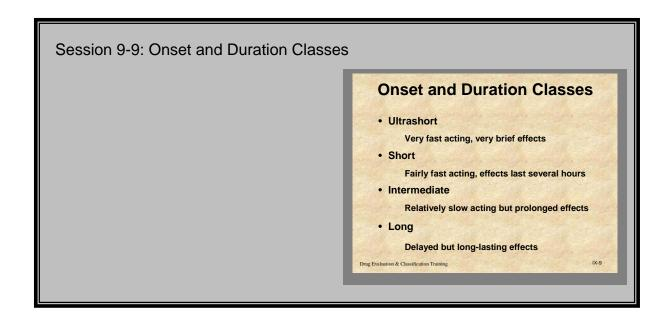


CNS Depressants produce impairments of the human mind and body that essentially mirror alcohol impairment.

Point out that these effects will not necessarily appear in a predictable sequence as dose increases.

- Reduced social inhibitions
- Divided attention impairment
- Clarification: impede the person's ability to concentrate on more than one thing at a time.
- Slowed reflexes
- Impaired judgment and concentration
- Impaired vision
- Elaboration: ability to focus eyes may be impaired; "double vision" may develop.
- Lack of coordination
- Slurred, mumbled, or incoherent speech
- Emphasize: the extent to which a CNS Depressant user will exhibit these effects will depend, in part, on the user's tolerance to these drugs. Person's habituated to a drug often won't exhibit its effects as clearly as will a novice user.
- Produce a variety of emotional effects, such as euphoria, depression, suicidal tendencies, laughing or crying without provocation, etc.
- Generally speaking, a person under the influence of CNS Depressants will look and act drunk.
- Anti-Depressants may cause dry, sore throat, dry mouth, blurred vision, urinary retention, muscle twitching, restlessness, and increased anxiety.

Solicit students' questions and comments concerning possible effects of CNS Depressants.



Selectively reveal.

## C. Onset and Duration Effects

Depressant drugs can be grouped loosely into four classes based on how quickly they take effect and how long their effects last.

Ask students: "Why is there little or no street abuse of the ultrashort CNS Depressants?"

Solicit responses.

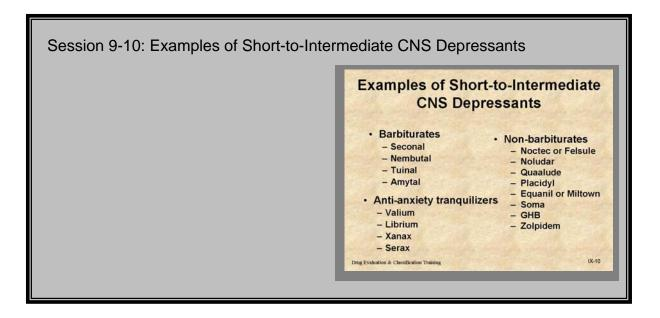
Guide respondents to bring out the point that abusers seek drugs that will produce reasonable long lasting effects. Effects that last for only a few minutes aren't attractive or satisfying to most drug abusers.

## $\underline{Ultrashort}$

Ultrashort: very fast acting, very brief effects.

- Take effect in a matter of seconds.
- Effects last only a few minutes.
- Very rarely are the "drugs of choice" for drug abusers.
- Ultrashort depressants are sometimes used at the beginning of a surgical operation, in conjunction with an inhaled anesthetic.

- Clarification: to provide a momentary sedation to ease the patient's anxiety and allow for the proper administration of the anesthetic.
- Psychiatrists sometimes use ultrashort depressants at the beginning of a session, to reduce the client's inhibitions and foster a free and open communication.
- Point out that this is sometimes called "truth serum."
- Common example of an ultrashort depressant is Thiopental, brand name "Pentothal."



#### **Short**

Short: fairly fast acting, effects last for several hours.

- Point out that short acting depressants are attractive to many drug abusers because:
  - o They produce effects reasonably quickly.
  - o The effects last long enough to "enjoy."
  - The effects don't last so long that the user is in a prolonged state of impairment.
- Generally take effect in 10-15 minutes.
- Effects last for approximately 4 hours.
- This is the most commonly abused class of CNS Depressants.

#### Anti-Depressants Exceptions

- Methagualone and alcohol may cause the pulse to be increased.
- Some anti-depressants may cause elevated body temperature, pulse rate, and pupil dilation.
- Methagualone or Soma usually will cause pupils to dilate.

Anti-Depressants may cause dry mouth, sore throat, blurred vision, urinary retention, muscle twitching, restlessness, and increased anxiety.

- Short acting Depressants frequently are prescribed as a treatment for insomnia.
- They also may be used as a pre-anesthetic medication to calm a patient prior to surgery.
- Common example of a short acting Depressant, Secobarbital, brand name "Seconal."

## Intermediate

Intermediate: relatively slow acting, but prolonged effects.

- "Tuinal" i.e. two-in-all, is in between short and intermediate depressants.
- Point out that Tuinal is a combination of a fast acting drug (10-20 minutes onset, due to the Seconal) with prolonged effects (up to 8 hours, due to the Amytal).
- Generally take effect in about 30 minutes.
- Effects typically last about 6 8 hours.
- Fairly often abused, especially by users who desire a longer lasting state of intoxication.
- Medical use of this class of drugs is similar to that of short acting Depressants (i.e. treat insomnia, etc.)
- Common example of an intermediate Depressant: Amobarbital, brand name "Amytal"; "Tuinal."
- A popularly abused drug is Amobarbital in combination with Secobarbital.

Solicit students' questions and comments about the overview of CNS Depressants.

#### Long

Long: delayed but long lasting effects.

Ask students: "Why don't drug abusers usually prefer the long acting depressants?"

- Generally take effect about one hour after ingestion.
- Effects typically last 8 14 hours.
- Generally not the "drugs of choice" for abusers.
- However, some people will abuse the long acting Depressants if the more popular short and intermediate types are not readily available.
- Long acting Depressants are used medically in the control of epilepsy and of other conditions that can cause convulsions.
- They can also be used to provide continuing sedation to patients suffering from extreme anxiety.
- Example of a long acting depressant: Barbital, brand name "Veronal."
  - o Barbital, also marketed under the name of Veronal, was the first commercially marketed barbiturate used as a sleeping aid.

# Alcohol as a Specific Example

Ask students: "How would you classify alcohol in terms of the onset and duration of its effects?"

Probe question: Suppose an average person drank two shots of whiskey. How long would it be before he or she started to feel the effects? (Solicit Responses).

Probe question: How long would the average person continue to feel the effects of those two shots?

## (Solicit Responses)

Guide students toward the conclusion that alcohol would be classified as a short or short to intermediate depressant.

#### Other examples of Short to Intermediate Depressants

• Point out that these are frequently abused CNS Depressants, but they are not the only depressants that are abused.

#### **Barbiturates**

- Seconal ("reds")
- Nembutal ("yellows")
- Tuinal ("rainbows")
- Amytal ("blues")

#### Non-Barbiturates

- Noctec or Felsule ("Mickey Finn")
- Noludar
- Quaalude ("Ludes")
- Placidyl
- Equanil or Miltown
- Soma
- Gamma Hydroxybutyrate (GHB)
- Zolpidem

#### **Anti-Anxiety Tranquilizers**

- Valium
- Librium
- Xanax
- Serax
- Klonopin
- Ativan
- Rohypnol

Point out that Rohypnol is currently not legally manufactured in the United States and is illegal to possess. However, it is legally manufactured and prescribed in other countries along with GHB, it is known as one of the "date rape" drugs.

#### D. Overdose Signs and Symptoms

Overdoses of the Central Nervous System Depressants produce symptoms essentially identical to those of alcohol overdoses.

- Subject will become extremely drowsy and may pass out.
- The heartbeat (pulse) will slow.
- Respiration will become shallow.
- Skin may feel cold and clammy.

One major danger with CNS Depressant overdoses is death from respiratory failure.

A sufficiently high dose of CNS Depressant will suppress the portions of the brain that control respiration.

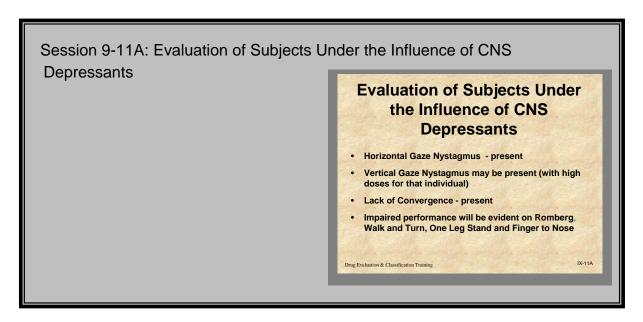
- This situation only rarely occurs from alcohol intoxication: usually, a drinker will pass out before he or she consumes enough alcohol to suppress respiration completely.
- With other depressants, it is relatively easy to take a fatal overdose.
- Point out that CNS Depressants are often used as a means of suicide.

Another major danger with CNS Depressants occurs when they are combined with alcohol.

- Clarification: the combination of alcohol and certain other CNS Depressants may produce an effect greater than the sum of the effects of the two drugs independently.
- There is at lease an additive effect when alcohol and another depressant are taken together.
- With many CNS Depressants, there may be a more then additive effect.
- Coroners have reported a number of cases in which neither the <u>alcohol</u> level nor the depressant level independently would have been close to a fatal dose.
- It is not possible to predict how great an effect will occur when alcohol is mixed with another depressant.
- However, it is clear that the combination is always risky.

Solicit students' questions and comments concerning overdoses of CNS Depressants.

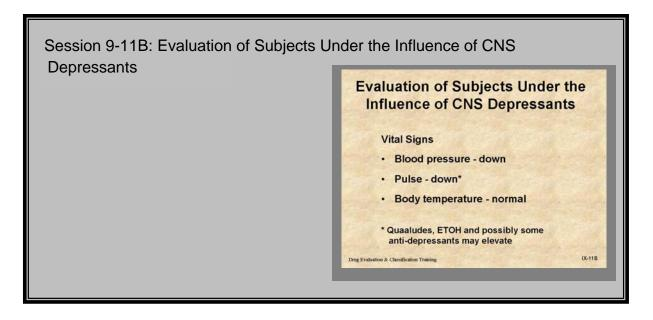
#### E. Expected Results of the Evaluation



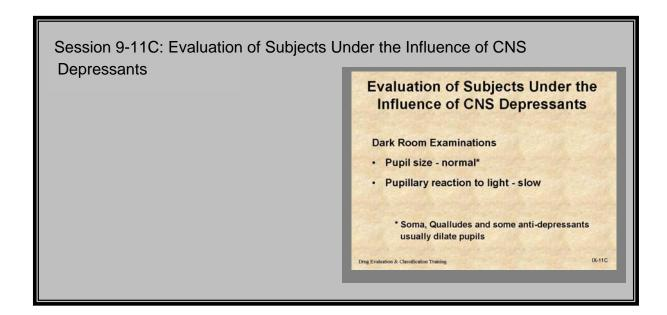
## Observable Evidence of Impairment

Point out that, if a person is under the influence of a combination of alcohol and some other CNS Depressant, the onset angle of HGN will not be consistent with the person's BAC; in other words, the eyes will start to jerk earlier than would be expected due to the alcohol alone.

- Horizontal Gaze Nystagmus will be present with suspects under the influence of CNS Depressants.
- Vertical Gaze Nystagmus may be present, with high doses, of depressants for that individual.
- Performance on Romberg, Walk and Turn, One Leg Stand, and Finger to Nose tests will be similar to that of suspects impaired by alcohol.
- Point out that subject's perception of time (on Romberg) may be slowed, i.e. may estimate "30 seconds" after more than 30 seconds has elapsed.



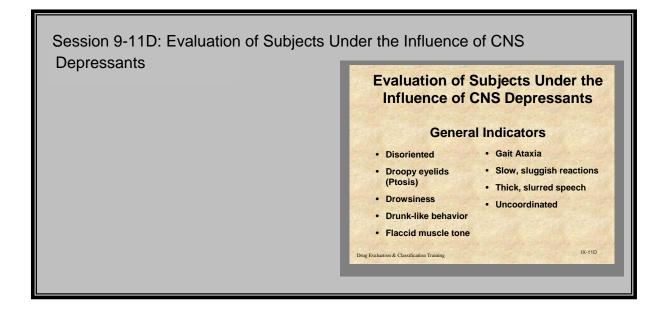
- Blood pressure will be down.
- Pulse will be down.
- Body temperature generally will be normal.



- Pupil size generally will be normal.
- Pupillary reaction to light will be slowed.

#### Possible exceptions:

- Methagualone and alcohol may cause the pulse to be increased.
- Some anti-depressants may cause elevated body temperature, pulse rate, and pupil dilation.
- Methagualone or Soma usually will cause pupils to dilate.



#### General Indicators

- disoriented
- droopy eyes (ptosis)
- drowsiness
- drunk-like behavior
- flaccid muscle tone
- gait ataxia
- slow, sluggish reactions
- thick, slurred speech
- uncoordinated

Note: speech may also be incoherent.

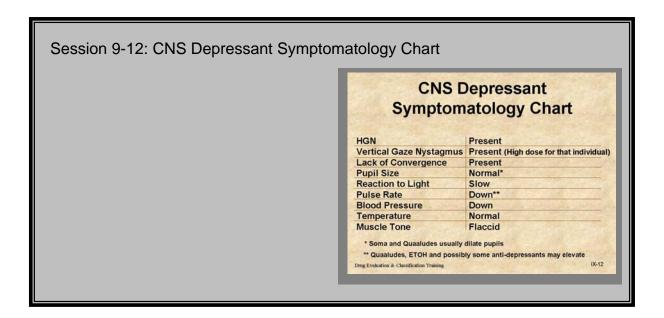
Analogy: drunken behavior without the odor of alcoholic beverages.

• But remind students: suspects may have consumed alcohol and some other CNS Depressant. Hence, odor of alcoholic beverage may also be present.

## Anti-Depressant Exceptions:

- Some Anti-Depressants may cause elevated body temperature, pulse rate, and pupil dilation.
- Anti-Depressants may cause dry, sore throat, dry mouth, blurred vision, urinary retention, muscle twitching, restlessness, and increased anxiety.

#### Summary



#### *Demonstrations*

Video Demonstrations

Show video of subject(s) under the influence of CNS Depressants. Relate behaviors and observations to the CNS Depressant Symptomatology Chart.

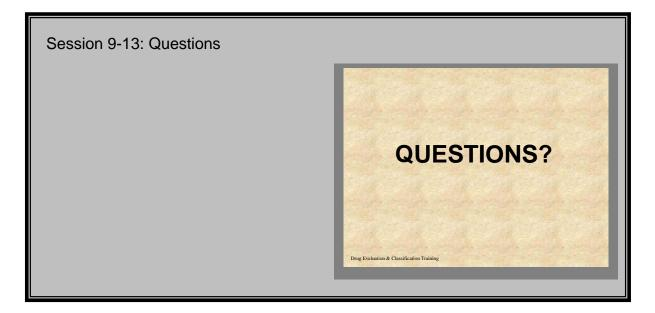
## Drug Evaluation and Classification Exemplar Demonstrations

Refer students to the exemplars found at the end of section IX of their student manuals.

Point out that the one-page narrative in the example exemplars are not to be constued as the recommended or approved narrative report. The actual narrative report submitted by DREs will be more detailed.

Relate the items on the exemplars to the CNS Depressant Symptomatology Chart.

Solicit students' questions or suggestions concerning Expected Results of the Evaluation of subjects under the influence of Depressants.



#### TOPICS FOR STUDY

1. Name the six major subcategories of CNS Depressants.

Barbiturates, Non-barbiturates, Anti-Anxiety Tranquilizers, Anti-Depressants, Anti-Psychotic Tranquilizers, Combinations

2. Name the four groups of Depressants based on onset and duration time factors.

Ultra short, Short, Intermediate, Long

3. To which subcategory of Depressants does Thorazine belong? To which subcategory does Chloral Hydrate belong? To which subcategory does Xanax belong?

Anti-Psychotic Tranquilizers, Non-barbiturates, Anti-Anxiety Tranquilizers

4. Name a CNS Depressant that usually causes the pupils to dilate.

Soma, Methaqualone

5. What is the generic name for the drug that has the trade name "Prozac"?

Fluoxetine

|  | Di   | RUG IN                                    | FLUEN                  | CE EVA   | II                                      | UATION   |                                 |                            |  |  |  |
|--|--|---|------------------------|--|---|--|---------------------------------|----------------------------|--|--|--|
| Evaluator PFC David Pacoe, B.C.                              | DRE# Rolling   |   | Log#                   |  | <u> </u>                                |  |                                 |                            |  |  |  |
| Recorder/Witness   | 5293 20<br>Crash: ⊠ None                                   |   | 73                     | Session IX - #1 Case # 07-100455                                   |   |  |                                 |                            |  |  |  |
| Sgt. Tom Woodward, M<br>Arrestee's Name (Last, First,        | ☐ Fatal ☐ Injury ☐ Property                                |   |                        |  |   |  |                                 |                            |  |  |  |
| Cockroft, Carolyn L.   | Date of Bir<br>4/21/64                                     |   | Race<br>W              | Arresting Officer (Name, ID#) Officer Mike Gregor, MTA P.D. #30125 |   |  |                                 |                            |  |  |  |
| Date Examined / Time /Locat                                  | Breath Rest  |   | st Refused             | Om   |   | Themical Test  |                                 |                            |  |  |  |
| 08-06-07, 0145 Tun   | Results: 0.00 Instrument #: 1                              |   |                        | 100324 Test or tests refused □                                     |   |  |                                 |                            |  |  |  |
| Miranda Warning Given<br>Given By: Ofc. Gregor               | <ul><li>✓ Yes What have</li><li>✓ No Chicke</li></ul>      | ve you eaten to<br>n Soun                 | What have y<br>Nothing | you be   | •                                       | How much? Time of last drink?  N/A N/A                     |                                 |                            |  |  |  |
| Time now/ Actual   | n Soup 8 pm Nothing ow long Are you sick or injured?       |   |                        |  | Are you diabetic o                      | _ N/A  |                                 |                            |  |  |  |
| Midnight/0215 Do you take insulin?                           | ☐ Yes ⊠ No   |   |                        |  | ☐ Yes ⊠ No                              |  |                                 |                            |  |  |  |
| ☐ Yes ⊠ No   |  | ou have any physical defects?<br>Yes ⊠ No |                        |  |   | Are you under the care of a doctor or dentist?  ☐ Yes ⋈ No |                                 |                            |  |  |  |
| Are you taking any medication                                | or drugs?  | Attitude:                                 |                        |  |   |  | Coordination                    | ·                          |  |  |  |
| ☐ Yes ☐ No "None of Speech:                                  |  | Sullen                                    | , With-drawr           | n, non-respo   |   |  | es Poor, Stumbling, Staggering  |                            |  |  |  |
| Slurred at times   | Nor  | ih Odor:<br>mal                           |                        |  |   | ace:<br>Vormal   |                                 |                            |  |  |  |
| Corrective Lenses: ⊠ Nor □ Glasses □ Contacts, if            | Eyes: ☐ Reddened Conjunctiva ☐ Normal ☐ Bloodshot ☒ Watery |   |                        |  | Blindness: Tracking:                    |  |                                 |                            |  |  |  |
| Pupil Size:  | so Hard Soft   | [ ] INOITHAL                              | Vertical Nys           | *  |   | None Left   ble to follow stimul                           | ~ 1                             | ⊠ Equal □ Unequal          |  |  |  |
| ☐ Unequal (ex  |  |   | ☐ Yes                  |  |   | tole to follow stimul                                      |                                 |                            |  |  |  |
| Pulse and time   | HGN  | Left Eye                                  | Right Ey               | e  | <u> </u>                                | <del></del>  | 26                              | ONE LEG STAND 23           |  |  |  |
| 1. 60 / 0222   | Lack of Smooth Pursuit                                     | Yes                                       | Yes                    |  | Cor                                     | nvergence  |                                 | 60 @                       |  |  |  |
| 2. <u>58</u> / <u>0230</u><br>3. <u>58</u> / <u>0244</u>     | Maximum Deviation  Angle of Onset                          | Yes                                       |                        | $\Box$   |   |  |                                 | (a) (b)                    |  |  |  |
| 3. 58 / 0244<br>Romberg Balance                              | Walk and Turn test   | 35  | 35                     | Ri   | ght eve                                 | c Left eve   | 4                               | OR Pa                      |  |  |  |
|  | 1                    | М   | Cannot                 | keep balance   | <u>x</u>                                |  | 1                               |                            |  |  |  |
| 2" 2" 2" 2"  |  | -   | Starts t               | oo soon  | X                                       |  | J                               |                            |  |  |  |
|  |  | , 1                                       |                        |  | I* N                                    | line 2 <sup>nd</sup> Nine                                  | L R                             | ways while balancing (2/2) |  |  |  |
| YY   | 600 SON 1000   | posop                                     | Stops v                | valking  |   |  |                                 | ises arms to balance (2/1) |  |  |  |
| 1 1  |  | L L                                       |                        | heel-toe   | XX                                      | x x  |                                 | lopping (1/0)              |  |  |  |
|  |  | 101 [01                                   | Steps o                | ff line  | Х                                       |  | ⊠ ⊠ P                           | uts foot down (1/1)        |  |  |  |
|  | Took two extra step  | s at end                                  | Raises                 | urms   | xx x                                    |  | 1                               |                            |  |  |  |
|  |  |   |                        | steps taken  | 9                                       |  |                                 |                            |  |  |  |
| Internal clock 46 estimated as 30 seconds                    | Describe Turn<br>Lost balance                              |   | Cann<br>N/A            | ot do test (c  | expla                                   | ain)   |                                 | footwear:                  |  |  |  |
| Draw lines to s  | oots touched   | PUPIL SIZ                                 | ZE Room lig            |  | ness                                    | Direct   | Loafers<br>Nasal area:          |                            |  |  |  |
|  |  | Left Eye                                  | 2.5 – 5.1              |  | •••••                                   | 2.0 - 4.5  | Clear                           |                            |  |  |  |
| <b>a</b> (1  | 17 🗥   |   | 4.0                    | 6,0  | j                                       | 3.5  | Oral cavity                     |                            |  |  |  |
|  | \ \ \ \ \ \ \ \ \ \ \ \ \ \ \ \ \ \ \                      | Right Eye                                 | e 4.0                  | 6.0  | <u> </u>                                | 3.5  | Clear                           | •                          |  |  |  |
| ~ 交介   | マカ .   |   |                        |  |   | 3.5  |                                 |                            |  |  |  |
| (2) (1)  | RE   |   |                        |  | ND DILATION                             |  | REACTION TO LIGHT:              |                            |  |  |  |
|  | Z _  | <b></b>                                   | RICH                   | TARM   |   | ☐ Yes     No   |                                 | OW                         |  |  |  |
| 0  | X 737  |   | ~                      | 1 AMIL   |   |  | LEFT A                          | KIVI                       |  |  |  |
| (5)  | 1 6  | 1   |                        | >  |   |  | (                               | -73                        |  |  |  |
|  | • 4  |   |                        |  | - X                                     | N quadrate (1977)  | $\overline{}$                   |                            |  |  |  |
|  |  |   |                        | -118   | <i>Y</i>                                | 4  | Part 1                          |                            |  |  |  |
|  |  |   |                        |  |   |  |                                 |                            |  |  |  |
| 7.7  | <b>.</b>   |   |                        |  |   |  |                                 | $\sim$                     |  |  |  |
| Blood pressure   | Temperature  |   | <b></b>                | ***************************************                            |   |  |                                 | <b>三</b>                   |  |  |  |
| Muscle tone:   | 95.8   | 3.7 .4 *                                  |                        |  | -                                       |  |                                 |                            |  |  |  |
| ☐ Normal ☐ Flaccid Comments:                                 | ☐ Rigid  | Nothing o                                 | oserved                |  |   |  |                                 |                            |  |  |  |
| What drugs or medications have                               |  | much?                                     |                        | Time   | e of u                                  | se? Where we   | ere the drugs i                 | used? (Location)           |  |  |  |
| "I told you, it's none of your bus<br>Date / Time of arrest: | iness" No re<br>Time DRE was notified:                     | sponse                                    | tion start time:       | Nor  | espon                                   | ise No respon  | ise                             |                            |  |  |  |
| 08/06/07 0115  | 0140   | 0145                                      | aon sunt time:         | Evaluation 0300  | comp                                    |  | recinct/Station:<br>unnel Stati | ion                        |  |  |  |
| Officer's Signature:   |  | DRE#                                      | Reviewed/ap            | proved by / da   | ite;                                    |  |                                 |                            |  |  |  |
| Opinion of Evaluator:  | Rule Out Alcohol   | 5293                                      | <u> </u>               | CNS Stimulant  |   | FT xx  |                                 |                            |  |  |  |
|  | Medical CNS Dep  | ressant                                   |                        | CNS Stimulani<br>  Hallucinogen                                    | ٤                                       | ☐ Dissociative ☐ Narcotic Ans                              |                                 | ☐ Inhalant<br>☐ Cannabis   |  |  |  |
|  |  |   |                        |  | *************************************** |  |                                 | Revised. 06/07             |  |  |  |

#### DRUG INFLUENCE EVALUATION NARRATIVE

Suspect: Cockroft, Carolyn

- **1. LOCATION:** The evaluation was conducted at Tunnel Command Processing Room at the Maryland Transportation Authority Police Department.
- **2. WITNESSES:** Arresting Officer Mike Gregor of the Maryland Transportation Authority P.D and Sgt. Tom Woodward of the Maryland State Police.
- 3. BREATH ALCOHOL TEST: Cockroft's breath test was 0.00%
- 4. NOTIFICATION AND INTERVIEW OF THE ARRESTING OFFICER: Writer was notified that Officer Gregor had arrested a subject for DUI and was requesting a drug evaluation. Writer contacted Officer Gregor at the M.T.A. Tunnel Command office where it was determined that the suspect had been observed driving at 30 MPH on I-95 near the tunnel. When contacted, the suspect appeared dazed and disoriented. She was unable to perform the roadside SFST's as directed and was arrested for DUI.
- **5. INITIAL OBSERVATION OF SUSPECT:** Writer first observed the suspect in the Processing Room. She was quiet, withdrawn and slow to respond to questions. When she would try to walk, she would stumble and several times nearly fell.
- 6. MEDICAL PROBLEMS AND TREATMENT: None observed or stated.
- 7. PSYCHOPHYSICAL TESTS: Romberg Balance: The suspect exhibited a 2" front to back and side to side sway. She estimated 30 seconds in 46 seconds. Walk and Turn: The suspect lost her balance during the instructions, started too soon, stepped off the line, missed heel to toe, raised her arms for balance, staggered to the right while turning and took two extra steps returning back down the line. One Leg Stand: The suspect swayed, raised her arms for balance, hopped and put her foot down. Finger to Nose: The suspect missed the tip of her nose on five of the six attempts.
- 8. CLINICAL INDICATORS: The suspect exhibited six clues of HGN and a Lack of Convergence. Two of her pulse readings were below the normal range and her Systolic blood pressure was below the normal range.
- 9. SIGNS OF INGESTION: None were evident.
- 10. SUSPECT'S STATEMENTS: The suspect admitted taking "some medicine" her brother gave her. She also stated she did not know what the medicine was.
- 11. DRE'S OPINION: In my opinion Cockroft is under the influence of a CNS Depressant and unable to operate a vehicle safely.
- 12. TOXICOLOGICAL SAMPLE: The suspect provided a urine sample for analysis.
- 13. MISCELLANEOUS:

Rev. 3/08

|   |   | DR                 | RUG IN  | FLUEN                        | CE EV  | ALU                               | UATIO                                | ON                                    |                       |                       |                     |  |
|---|---|--------------------|---|------------------------------|--|-----------------------------------|--------------------------------------|---------------------------------------|-----------------------|-----------------------|---------------------|--|
| Officer Jason Craven, Ca  | DRE# Rolling Log # 4480 07-28                                   |                    |   | Session IX - #2              |  |                                   |                                      |                                       |                       |                       |                     |  |
| Officer Travis Herbert, CHP   |   |                    | Crash: ⊠ None ☐ Fatal ☐ Injury ☐ Property                     |                              |  | Case # 07-445690                  |                                      |                                       |                       |                       |                     |  |
| Arrestee's Name (Last, First, Middle)   |   |                    | Dute of Birt<br>3/11/70                                       |                              | Race   | Arresting Officer (Name, ID#)     |                                      |                                       |                       |                       |                     |  |
| Date Examined / Time /Locatio   | Henry, Michael James  |                    |   |                              | W  | Sgt. Helena Williams, CHP #113408 |                                      |                                       |                       |                       |                     |  |
| 09-06-07 2110 Hours<br>Miranda Warning Given  | Breath Results: Test Refused ☐<br>Results: 0.00 Instrument #: 2 |                    |   | 200548 Test or tests refused |  |                                   |                                      |                                       | d 🗆                   |                       |                     |  |
| Given By: Sgt. Williams   | burger 10 pm Nothing  |                    |   |                              |  |                                   | w much? Time of last drink?  //A N/A |                                       |                       |                       |                     |  |
| 10 pm / 2115  | ow long Are you sick or injured?  ☐ Yes ☒ No                    |                    |   |                              | Are you diabetic or epileptic?  ☐ Yes ⊠ No                                   |                                   |                                      |                                       |                       |                       |                     |  |
| Do you take insulin? ☐ Yes ⊠ No   | ou have any physical defects?<br>Yes ⊠ No                       |                    |   |                              | Are you under the care of a doctor or dentist?  ⊠ Yes □ No Doctor for Stress |                                   |                                      |                                       |                       |                       |                     |  |
| Are you taking any medication or drugs?  ☑ Yes □ No "Just Xanax"  |   |                    | Attitude:<br>Withdrawn, Cooperative                           |                              |  |                                   | Coordination: Poor, Slow, Sluggish   |                                       |                       |                       |                     |  |
| Speech: Breat   |   |                    | h Odor:   |                              |  |                                   | Face:                                |                                       |                       |                       |                     |  |
|   | Slurred, thick at times Alco                                    |                    |   | hol Beverage                 |  |                                   |                                      | Normal                                |                       |                       |                     |  |
| Corrective Lenses: ⊠ None ☐ Glasses ☐ Contacts, if so ☐ Hard ☐ Soft   |   |                    | Eyes: ☐ Reddened Conjunctiva<br>☑ Normal ☐ Bloodshot ☐ Watery |                              |  | Blindness:  ☑ None ☐ Left ☐ Righ  |                                      |                                       | Right                 | Tracki                |                     |  |
| Pupil Size:   Equal  Unequal (exp   |   |                    | Vertical Nystagmus ☐ Yes ⊠ No                                 |                              |  | 1                                 | Able to follow stimulus  ☑ Yes ☐ No  |                                       |                       | Eyelids Normal Droopy |                     |  |
| Pulse and time  | HGN   |                    | Left Eye  | Right Ey                     | /e   | Convergence 29                    |                                      |                                       | 29                    | ONE LE                | EG STAND 27         |  |
| 1. <u>62</u> / <u>2130</u><br>2. <u>60</u> / <u>2142</u>  | Lack of Smoo  |                    | Yes<br>Yes  |                              |  | 3 E 0 0 0                         |                                      |                                       |                       | 9 4 16                |                     |  |
| 3. 58 / 2200  | Angle of Ons  |                    | 35  | 35                           |  | Pinkt m                           | \$ \                                 |                                       |                       |                       |                     |  |
| Romberg Balance   | Walk and turn test  Cannot keep balance XX                      |                    |   |                              |  |                                   |                                      |                                       |                       |                       |                     |  |
| 3" 3" 0" 0"   | M Starts too soon   |                    |   |                              |  |                                   |                                      |                                       | •                     |                       |                     |  |
|   | (SISTEMENTED L'Nine 2"Nine L R                                  |                    |   |                              |  |                                   |                                      |                                       | while balancing (3/2) |                       |                     |  |
| 1 7 7   | CEC250  | a marke            | ത്രത്ത  | ~~~                          | walking<br>heel-toe  |                                   |                                      |                                       | ⊠ ⊠                   | Uses an               | ms to balance (2/2) |  |
|   | \ \   | 1                  |   |                              | off line   | X                                 |                                      | X                                     |                       | Hopping               | g<br>ot down (1/2)  |  |
|   | М   | M Raises arros XXX |   |                              |  |                                   |                                      |                                       |                       |                       |                     |  |
|   | Slow, rubb  | ***********        | variable Actual sterns token                                  |                              |  |                                   | 9 9                                  |                                       |                       |                       |                     |  |
| Internal clock 50 estimated as 30 seconds  Describe Turn Lost balance   |   |                    | Cannot do test (e   |                              |  |                                   | explain) Type o                      |                                       |                       | f footwe              | ear:                |  |
| Draw lines to spe   | ots touched   |                    |   | 2.5 - 5.0 5.0 - 8.5          |  |                                   |                                      | Direct Nasal area:<br>2.0 - 4.5 Clear |                       |                       |                     |  |
| A 17  | <b>A</b> // \\  |                    | Left Eye 4.5 6  |                              |  | .5                                | 3                                    | Oral cavity:<br>Clear                 |                       |                       |                     |  |
| <b>(</b> }  |   | Right Eye          | e 4.5   | 4.5 6.:                      |  | .5 3,5                            |                                      |                                       |                       |                       |                     |  |
|   |   |                    | PEROUNE   |                              |  |                                   |                                      | UND DILATION   RE                     |                       |                       | ON TO LIGHT:        |  |
|   |   | 7 '                |   |                              |  |                                   | ☐ Yes ☒ No S                         |                                       |                       | Slow                  |                     |  |
| 0 X = X 3   |   |                    | RIGHT ARM   |                              |  |                                   | LEFT ARM                             |                                       |                       |                       |                     |  |
| (5)   | Charles Andrews   |                    |   |                              |  |                                   |                                      |                                       |                       |                       |                     |  |
|   |   |                    |   |                              |  |                                   |                                      |                                       |                       |                       |                     |  |
|   |   |                    |   |                              |  | ,                                 |                                      |                                       |                       |                       |                     |  |
|   |   |                    |   |                              |  |                                   | $\sim$                               |                                       |                       |                       |                     |  |
| Blood pressure<br>106/66  | Temperal<br>98.6  |                    |   |                              |  |                                   | _                                    |                                       |                       | _                     |                     |  |
| Muscle tone:  □ Normal □ Fluccid □ Rigid Nothing observed   |   |                    |   |                              |  |                                   |                                      |                                       |                       |                       |                     |  |
| Comments:<br>What drugs or medications have   |   | - 1                | much?   |                              | Ti   | me of t                           | ise?                                 | Where we                              | ere the drug          | s used? //            | Location)           |  |
| Xanax A con Dute / Time of arrest: Time DRE was notified:   |   | ple 6 pr           |   |                              | pen.   | m McDonald's                      |                                      |                                       |                       |                       |                     |  |
| 09/06/07 2015 Hours   | Evaluation start time: Evaluation com<br>2110 2210              |                    |   |                              | ompletion time: Precinct/Station:<br>West Sac                                |                                   |                                      |                                       |                       |                       |                     |  |
| Officer's Signature: DRE# Reviewed/approved by / date:  Lason Craven 4480 CR 9/10/07  |   |                    |   |                              |  |                                   |                                      |                                       |                       |                       |                     |  |
| Original Property of the Control of | Rule Out  | Alcohol            | 4480  |                              | 9/10/07<br>CNS Stimul  | ant                               | П.                                   | Dissociativo                          | Anasthetic            |                       | ☐ Inhalant          |  |
|   |   | CNS Dep            | ressant   |                              | Hallucinoge  |                                   |                                      | Associativo<br>Varentie An            |                       |                       | Connelie            |  |

#### DRUG INFLUENCE EVALUATION NARRATIVE

Suspect: Henry, Michael J.

- **1. LOCATION:** The evaluation took place at the West Sacramento CHP office.
- 2. WITNESSES: Arresting Officer, Sergeant Helena Williams and Officer Travis Herbert, CHP.
- **3. BREATH ALCOHOL TEST:** Henry's breath test was a 0.00%
- 4. NOTIFICATION AND INTERVIEW OF THE ARRESTING OFFICER: Writer was requested to conduct a drug evaluation for Sergeant Williams at the West Sacramento CHP office. Sergeant Williams advised that she had located the suspect slumped over in the driver's seat of a vehicle stopped in the S/B traffic lane of S.R. 99. Sergeant Williams further advised that the suspect appeared to be impaired and performed poorly on the SFST's.
- **5. INITIAL OBSERVATION OF SUSPECT:** Writer first observed the suspect in a slumped position in a chair next to the interview room desk. The suspect was mumbling, had thick, slurred speech and was slow to respond to questions.
- **6. MEDICAL PROBLEMS AND TREATMENT:** The suspect stated he was under the care of a doctor for stress.
- 7. PSYCHOPHYSICAL TESTS: Romberg Balance: The suspect swayed approximately 3" front to back and estimated 30 seconds in 50 seconds. Walk and Turn: The suspect lost his balance twice during the instructions, stepped off the line, missed heel to toe three times, raised his arms for balance and lost his balance while turning. One Leg Stand: Suspect swayed, raised his arms and put his foot down once while standing on the left foot and twice while standing on the right foot. Finger to Nose: Suspect missed the tip of his nose on each attempt.
- **8. CLINICAL INDICATORS:** Henry exhibited HGN and a Lack of Convergence. One of his pulse rates was below the normal range. His blood pressure was below the normal range.
- 9. SIGNS OF INGESTION: None observed.
- **10. SUSPECT'S STATEMENTS:** The suspect admitted taking Xanax. He stated he takes the Xanax three times a day for stress.
- 11. DRE'S OPINION: In my opinion Henry is under the influence of a CNS Depressant and was unable to operate a vehicle safely.
- **12. TOXICOLOGICAL SAMPLE:** The suspect provided a urine sample.
- 13. MISCELLANEOUS: The suspect voluntarily produced a pill bottle containing his Xanax pills. The prescription for 30 pills had been filled two days earlier. There were only 12 pills remaining in the bottle.

Rev. 03/08

# SESSION X CENTRAL NERVOUS SYSTEM STIMULANTS

## SESSION X CENTRAL NERVOUS SYSTEM STIMULANTS

Upon successfully completing this session the student will be able to:

- Explain a brief history of the CNS Stimulant category of drugs.
- Identify common drug names and terms associated with this category.
- Identify common methods of administration for this category.
- Describe the symptoms, observable signs and other effects associated with this category.
- Describe typical time parameters, i.e. onset and duration of effects, associated with this category.
- List the clues that are likely to emerge when the drug influence evaluation is conducted for a person under the influence of this category of drugs.
- Correctly answer the "topics for study" questions at the end of this session.

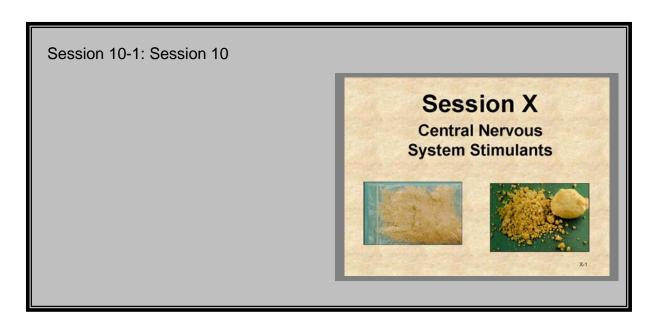
#### CONTENT SEGMENTS

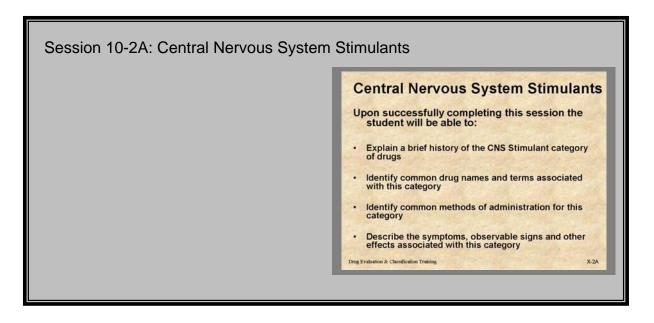
- A. Overview of the Category
- B. Possible Effects
- C. Onset and Duration Effects
- D. Overdose Signs and Symptoms
- E. Expected Results of the Evaluation

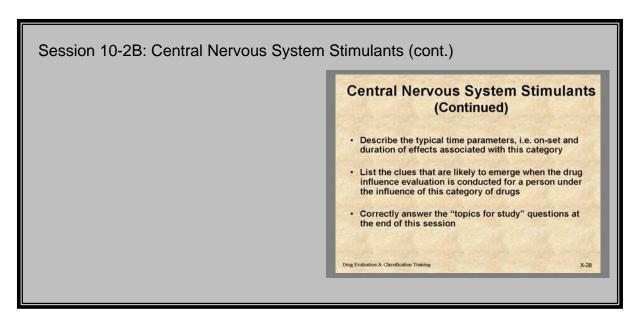
#### LEARNING ACTIVITIES

- Instructor Led Presentations
- Review of the Drug Evaluation and Classification Exemplars
- Reading Assignments
- Video Presentations
- Slide Presentations

#### I. CENTRAL NERVOUS SYSTEM STIMULANTS







Briefly review the objectives, content and activities of this session.

## A. Overview of the Category

CNS Stimulants speed up the operation of the Central Nervous System.


- "Speed Up" does not mean "improve."
- Emphasize that abuse of CNS Stimulants does not make the brain work "better" or "smarter." Rather, they induce the brain to cause many of the body's organs to work harder, but not better.
- The "speeding up" results in increased heartbeat, pulse, respiration, blood pressure, and temperature.

All of these effects can lead to physical harm to the stimulant user.

However, Robert Louis Stevenson wrote "The Strange Case of Dr.
Jekyll and Mr. Hyde" while under the influence of Cocaine. He wrote
sixty thousand words in six days.

The "speeding up" also produces nervousness, irritability and an inability to concentrate or think clearly.

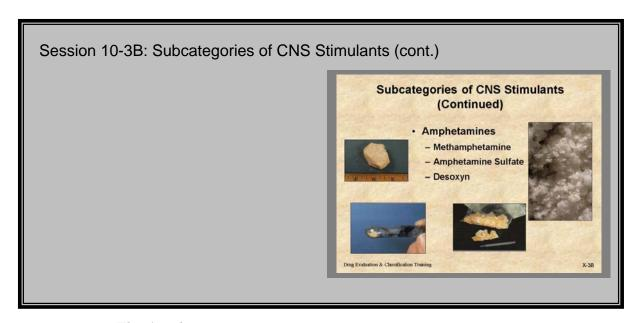
These psychological effects can lead to unpredictable and bizarre behavior by the stimulant user.



# Subcategories of CNS Stimulants

There are three major subcategories of Central Nervous System Stimulants.

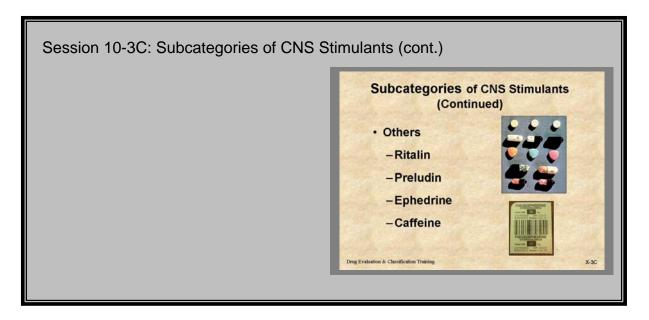
Cocaine



- The Amphetamines
  - o Point out that the Amphetamines include a large number of individual drugs, only a few of which are listed on Visual X-3B.


## Examples:

- Methamphetamine
- o Amphetamine Sulfate
- o Desoxyn



#### • Others

- o Point out that there are many "other" CNS Stimulants (i.e., non-Cocaine and non-Amphetamines); the ones listed on the visual are only a few of those.
- o Ritalin (methylphenidate hydrochloride)
- o Preludin (phenmetrazine hydrochloride)
- Ephedrine
- Caffeine
- Point out that we will focus on Cocaine and the Amphetamines, because they are the most widely abused CNS Stimulants. But, the students should be aware that there are many other stimulant drugs.



#### Cocaine

Cocaine derives from the coca plant.

Coca plant: Scientific name "Erythroxylon Coca."

- The plant is native to South America.
- Cocaine is made from the leaves of the coca plant.
- Note: the coca plant should not be confused with the cocoa plant, from which chocolate is made.
- Archaeological evidence indicates that natives of Peru chewed coca leaves 5,000 years ago.
- Sigmund Freud personally experimented with Cocaine for approximately 3 years.
- Small quantities of Cocaine originally were included in the formula of Coca Cola.
  - Use of Cocaine in products as Coca Cola was outlawed by the Pure Food and Drug Law of 1906.

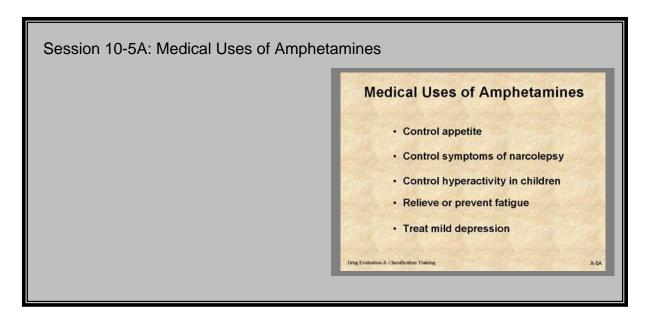
# **Amphetamines**

Amphetamines were first synthesized near the end of the 19th Century.

The first use of Amphetamines for medical purposes began in the 1920's.

Initial medical application was to treat colds.

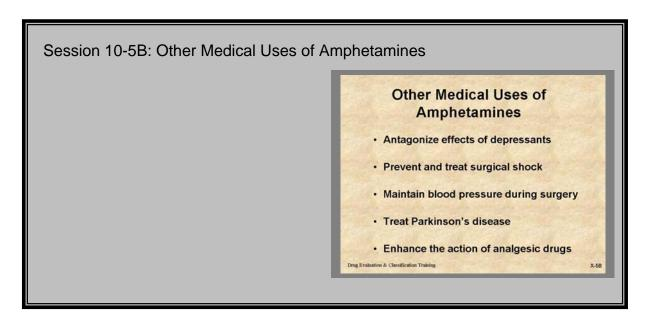
- Amphetamines cause the nasal membranes to shrink.
- This gives temporary relief from stuffy nasal passages.
- Point out that much more effective drugs have been developed to treat cold symptoms. Amphetamines are no longer prescribed as cold remedies.



Present day medical purposes for amphetamines include:

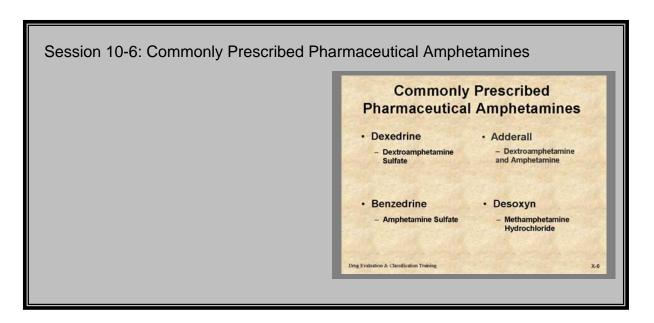
- Control appetite.
  - Many over the counter appetite control products contain CNS Stimulants as their active ingredient.
- Control symptoms of narcolepsy.
  - Narcolepsy: an extremely rare disorder that causes the individual to fall asleep compulsively, often several hundred times per day.
- Control certain hyperactive behavioral disorders.

- Example: Ritalin is commonly prescribed for children diagnosed with ADD or similar disorders.
- Relieve or prevent fatigue to allow persons to perform essential tasks of long duration.
  - The U.S. Air Force previously gave pilots amphetamines to keep them alert on long flights. Amphetamines have also had other short term military applications.
- Treat mild depression.




- Antagonize the effects of depressant drugs.
  - Remind students that two drugs are antagonistic when the signs and symptoms of one are opposite to the signs and symptoms of the other.
- Prevent and treat surgical shock.
- Maintain blood pressure during surgery.
- Treat Parkinson's Disease.
  - o Parkinson's Disease: a form of paralysis characterized by muscular rigidity, tremor and weakness.
- Enhance the action of certain analgesic (pain killer) drugs.

Numerous pharmaceutical companies manufacture Amphetamines for these purposes.



## Examples of common pharmaceutical Amphetamines:

- Dexedrine (dextroamphetamine) used to treat narcolepsy and hyperkinetic behavior, and for weight control. (Street names "Dexies"; "Hearts")
- Note: Dexedrine probably is the most commonly prescribed Amphetamine.
- Benzedrine (Amphetamine Sulfate) used to treat narcolepsy, hyperkinetic behavior and weight problems. (Street names "Bennies"; "Whites"; "Cartwheels")
- Desoxyn (Methamphetamine Hydrochloride, also known as Desoxyephedrine) used in weight reduction.
- Adderall (Combination of Dextroamphetamine and Amphetamine)

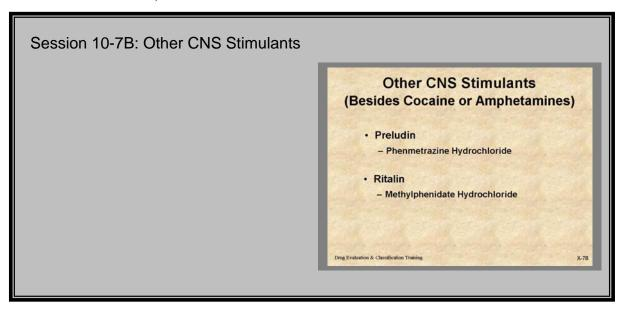


Large quantities of Amphetamines are also illegally manufactured in this country.

If available, display slides of illicitly manufactured methamphetamine and amphetamine sulfate.

- The most commonly abused illicit Amphetamine is Methamphetamine.
- Methamphetamine Hydrochloride is a white to light brown crystalline powder, or clear chunky crystals resembling ice. Methamphetamine base is a liquid.
- The majority of street Methamphetamine is produced in Clandestine laboratories.
  - Note: Clandestine production normally involves the reduction of lephedrine or d-pseudoephedrine over red phosphorus with hydroiodic acid, or reduction with sodium or lithium in condensed liquid ammonia.
- Medicinally, Methamphetamine is used in the treatment of:
  - Narcolepsy
  - o Attention Deficit Disorder (ADD)
  - o Attention Deficit Hyperactivity Disorder (ADHD)

- Methamphetamine is also known as Methedrine or Methamphetamine Hydrochloride.
- It's more common street names are "speed"; "crank"; "ice"; "crystal"; "meth"; and "water."



# Other CNS Stimulants

There are some other CNS Stimulants, apart from Cocaine or the Amphetamines.

Preludin is a licitly manufactured CNS Stimulant that is not an Amphetamine:

## If available, display slides of Preludin and Ritalin.

- Generic name Phenmetrazine Hydrochloride.
- Used in weight control.
- Has all of the basic effects of Amphetamine.

Ritalin is another licitly manufactured, non-Amphetamine CNS Stimulant:

Ask students if they know of any children for whom Ritalin has been prescribed.

Generic name Methylphenidate Hydrochloride.

- Used to treat mild depression, hyperkinetic behavior, narcolepsy and drug induced lethargy produced by CNS Depressants.
- Has many of the basic clinical effects of Amphetamine.
- Remind the students that we will focus on Cocaine and the Amphetamines for our discussion of CNS Stimulants and their effects.

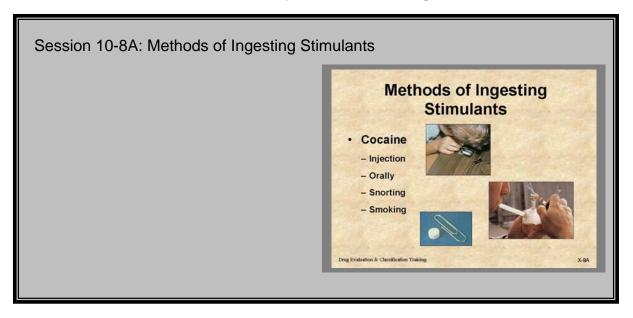
## <u>Ephedrine</u>

Ephedrine is a licitly manufactured stimulant used in diet aides and body building supplements. It can also be found in herbal preparations and numerous over-the-counter (OTC) substances.

## Cathine and Cathinone

Cathine and Cathinone are the two psychoactive chemicals derived from the Khat plant. It originates from the sub-Sahara regions of Africa.

- Also known as "cat."
- Methcathinone is illicitly manufactured from common household chemicals. Effects are very similar to Methamphetamine.



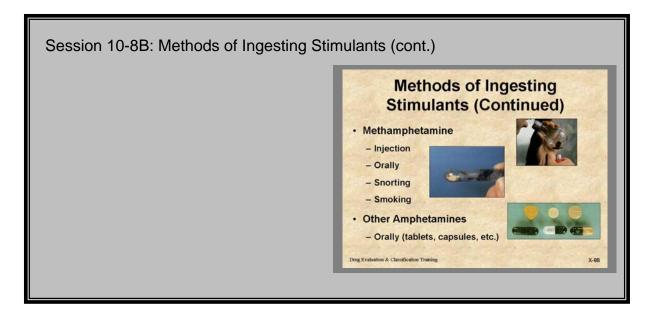
## Methods of Ingestion of CNS Stimulants

There are a variety of ways in which the different CNS Stimulants may be ingested.

Cocaine is commonly insufflated (snorted), smoked, injected and taken orally.

In order to be smoked, a pure form of Cocaine is required.

- Much of the Cocaine sold in this country is mixed with other materials, or chemically bonded to other elements.
- Various chemical processes can be used to "free" the Cocaine from other elements and impurities.
- One such process produces pure Cocaine in the form of small chunks.
- These chunks are known as "Crack" or "Rock Cocaine."
  - o Note: the term "Crack" derives from the cracking sound produced when the chunks are burned for smoking.
- Licitly manufactured Amphetamines are taken orally, in the form of tablets, capsules and liquid elixirs.

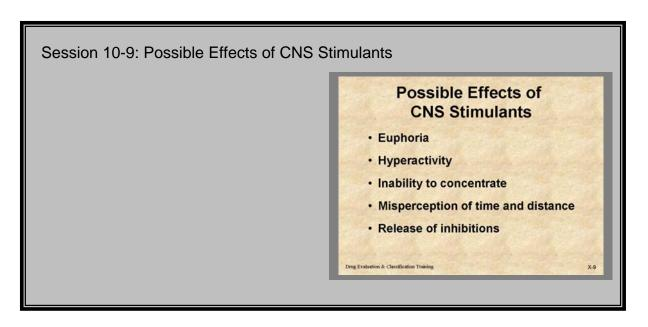


- Illicitly manufactured Methamphetamine most commonly is injected or smoked but sometimes may be snorted or taken orally.
- Point out that bruising often will be seen around a Methamphetamine injection site.
- The smokeable forms of Methamphetamine are known as "Crystal Meth" or "Ice." They contain the same active chemical compound as powdered Methamphetamine, but undergo a re-crystallization process in which some impurities are removed.
- Point out that "Ice" is a clear crystal similar in appearance to rock candy, crushed ice, or broken glass.

- Point out that "Crystal Meth" is less pure and has a cloudy appearance or maybe yellowish, tan, or even brown in color.
- Amphetamine Sulfate usually is produced in tablet form (called "mini bennies") and is taken orally.

Solicit students questions and comments about the overview of CNS Stimulants.

# B. Possible Effects



Both Cocaine and the Amphetamines produce euphoria, a feeling that there are no problems.

- A feeling of super strength and absolute self confidence may also be present.
- With Cocaine, but not with Amphetamines, there is an anesthetic effect, and the dulling of pain may contribute to the euphoria.

Stimulant users tend to become hyperactive, indicated by a nervousness, extreme talkativeness, and an inability to sit still.

CNS Stimulants tend to release inhibitions, allowing users to commit acts that they normally would avoid.

Stimulant users misperceive time and distance.

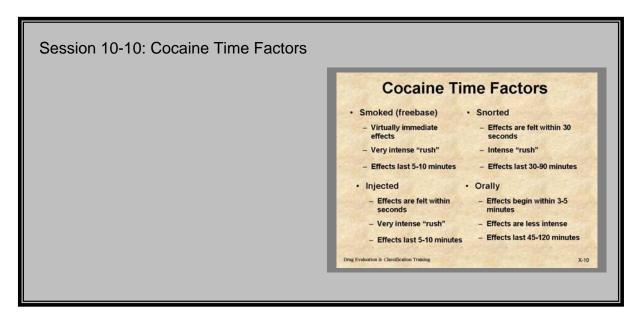
• Example: to the subject, time seems to be speeded up, so that 2 hours may seem like two minutes.

Persons under the influence of CNS Stimulants become easily confused, and lose the ability to concentrate or to think clearly for any length of time.

• Point out that this lack of concentration makes it very difficult for the user to perform divided attention tests successfully.

Solicit students' questions and comments concerning possible effects of CNS Stimulants.

# C. Onset and Duration of Effects



The onset and duration of effects are quite different for Cocaine as compared to Amphetamines.

- Generally speaking, Cocaine's effects are much briefer than are Amphetamine's.
- The time parameters of Cocaine vary with the method of ingestion.
- Note: Subjects that have ingested both Cocaine and Alcohol will
  produce a metabolite known as "Cocaethylene"; which has a half-life of
  four hours possibly extending the effects of Cocaine longer than the
  normal.

#### Cocaine: Smoked

When Cocaine is smoked, or "freebased," the drug goes immediately to the lungs, and is absorbed into the blood stream very rapidly.

• The smoker begins to feel the effects of the Cocaine virtually immediately.

- Note: Injection sites will be discussed in Session XVII (Narcotic Analgesics).
- The "rush," or euphoria is reported to be very intense.
- However, the euphoric effects only last 5-10 minutes after the Cocaine is smoked.

### Cocaine: Snorted

When Cocaine is snorted (insufflated), the onset of effects is not quite as rapid as with smoking or injecting.

- Point out that snorting remains a very popular method of ingesting Cocaine.
- The user typically feels the onset of effects within 30 seconds after snorting the drug.
- Although the "rush" occurs, it is not quite as intense as it is when the Cocaine is smoked or injected.
- The effects from snorting usually last from 30 90 minutes.

#### Cocaine: Injected

When Cocaine is injected, the drug is passed directly to the blood stream, where it is carried swiftly to the brain.

- The effects are felt within seconds.
- The onset of effects is very intense.
- The effects usually last 5-15 minutes. (Source: "Disposition of Toxic Drugs and Chemicals in Man")

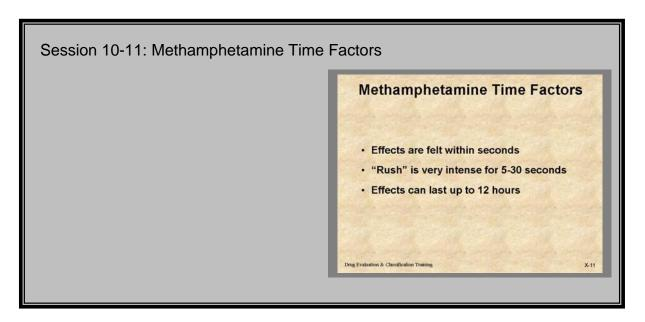
# **Cocaine:** Oral Ingestion

- Oral ingestion of Cocaine usually is the least preferred method.
- Clarification: the effects of Cocaine taken orally may last from 45 120 minutes.
- The user generally does not begin to feel the effects for 3-5 minutes.
- The effects are not as intense as they are with other methods of ingestion.

• However, the effects may last 15-30 minutes longer than with other methods.

With all methods of ingestion, the duration of Cocaine's effects tend to be briefer than the effects of most other drugs.

- Point out that it is very possible that a Cocaine user may not be examined by a DRE until at least 30 minutes following the use of the drug. Often, much more time will have elapsed. For this reason, Cocaine use may be difficult to ascertain from the drug evaluation.
- As the effects wear off, it becomes very difficult to observe evidence of impairment.
- If the subject is not evaluated by a DRE fairly soon after the subject has been apprehended, the DRE may not uncover evidence of the CNS Stimulant.



## Methamphetamine: Injected

When Methamphetamine is injected, the initial effects are very similar to the injection of Cocaine.

- The user beings to feel the effects within a few seconds.
- The "rush" is very intense, and lasts at a high level of intensity for 5 30 seconds.
- Unlike Cocaine, Methamphetamine's effects are longer and may last up to 12 hours after injection.

## Methamphetamine: Smoked

When Methamphetamine is smoked, the rush is very intense, and the effects are long lasting. The user stays "high" for 4-8 hours with residual effects lasting up to 12 hours.

• Source: Drugs and Human Performance Fact Sheets, NHTSA (2004).

#### Methamphetamine: Snorted

When Methamphetamine is snorted or taken orally, the onset takes longer, the rush is much less intense, and the effects are much briefer.

Solicit students' comments and questions concerning time parameters of Cocaine and Methamphetamine.

# D. Overdose Signs and Symptoms

Overdose of Cocaine or Amphetamines can cause the pleasurable effects to turn into panic and often violent behavior. If the overdose is caused by Cocaine, it is commonly referred to as Cocaine Psychosis or Cocaine Delirium.

Write on dry erase board or flip-chart "Cocaine Psychosis or Cocaine Delirium."

- Subject may become very confused and aggressive.
- Subject may suffer convulsions and faint or pass into a coma.
- Heartbeat (pulse) will increase, possibly dramatically.
- Hallucinations may occur.
  - Example: The feeling that bugs are crawling under the skin is also known as "Coke Bugs."

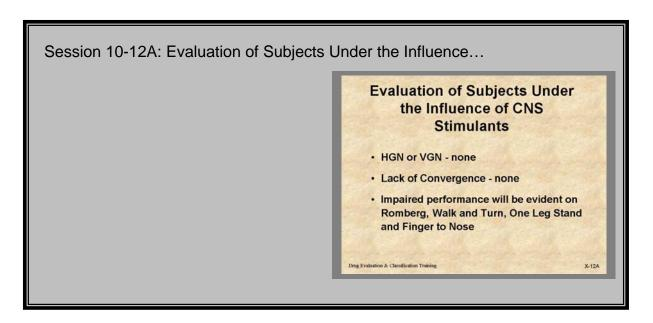
Death can occur from sudden respiratory failure, or from heart arrhythmia, leading to cardiac arrest.

 Note: It is important that officers are aware of this to avoid custody deaths.

Another danger is that subjects may attempt to treat CNS Stimulant overdoses with Barbiturates, possibly leading to overdose of CNS Depressants.

Solicit students' comments and questions concerning overdoses of CNS Stimulants.

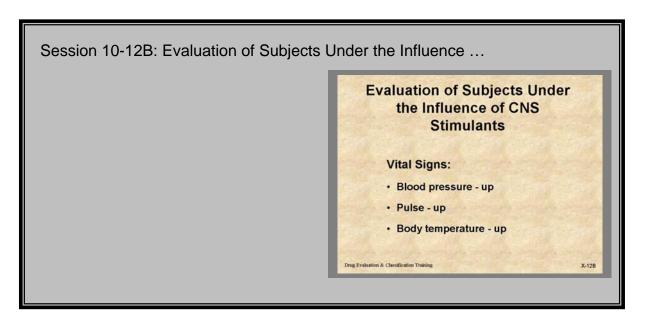
#### E. Expected Results of the Evaluation



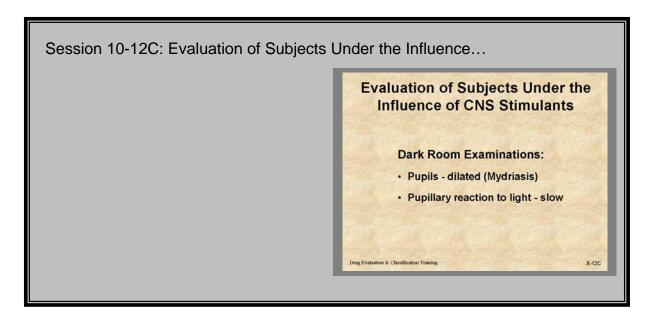
#### Observable Evidence of Impairment

- Horizontal Gaze Nystagmus will not be present with subjects under the influence of CNS Stimulants.
- Vertical Gaze Nystagmus will not be present.
- Lack of Convergence will not be evident.
- Performance on Romberg will be impaired.
- Point out that CNS Stimulants impair the user's perception of time, so that the subject's estimate of 30 seconds, on the Romberg test, may be sped up.
- Performance on Walk and Turn may be impaired due to the subject's hyperactivity and inability to concentrate.
  - o Example: subject may start too soon on the Walk and Turn, and may tend to walk fast, thus losing balance or missing heel-to-toe.
- Performance on the One Leg Stand may be impaired due to the subject's hyperactivity.
  - Example: subject may also count very rapidly on the One Leg Stand test.
- Performance on the Finger to Nose test will be impaired.

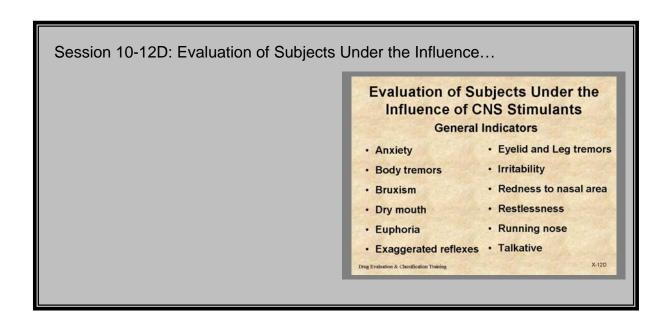
o His or her finger movements may be abrupt, jerky and inaccurate.

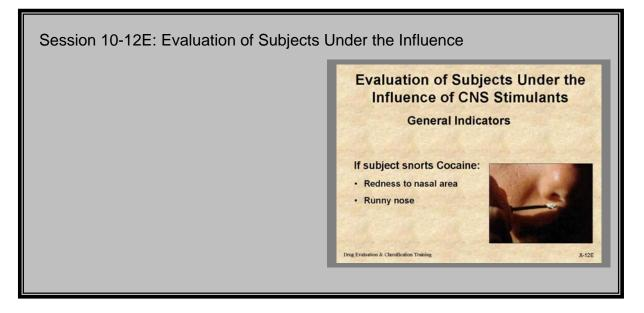


- Blood pressure will generally be elevated.
- Pulse generally will be increased.
- Body temperature generally will be elevated.



- Pupils generally will be dilated.
  - o The technical term for "dilated pupils" is Mydriasis.
- Pupil reaction to light generally will be slow.





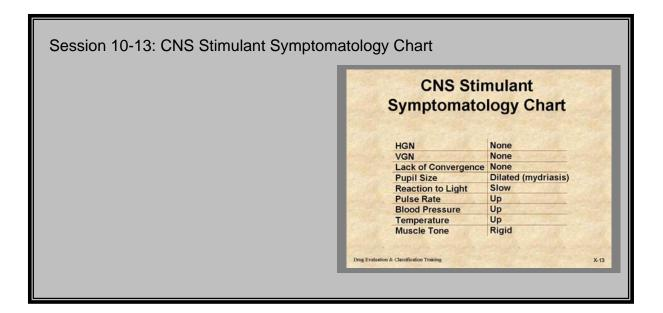
## **General Indicators**

- anxiety
- body tremors
- bruxism (grinding teeth)
- dry mouth
- euphoria
- excited
- exaggerated reflexes
- eyelid and leg tremors
- increased alertness
- insomnia
- irritability

- redness to nasal area
- restlessness
- rigid muscle tone
- runny nose
- talkative

Note: Indicators associated with the nasal area may be evident if the subject is in the habit of snorting Cocaine.

#### **Summary**



#### Demonstrations

Show DVD of subject(s) under the influence of CNS Stimulants. Relate behavior/observations to the CNS Stimulant Symptomatology Chart.

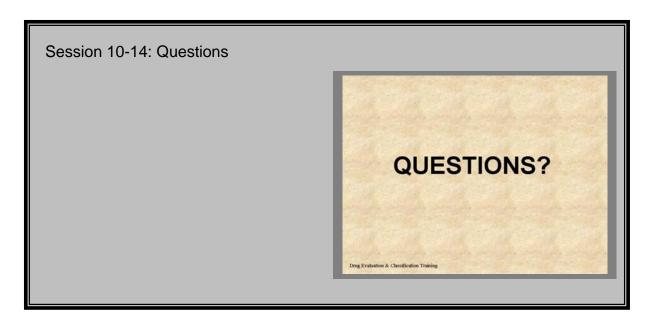
Video Demonstrations

Drug Evaluation and Classification Exemplar Demonstrations

<u>Point out</u> that the one-page narrative in the example exemplars are not to be construed as the recommended or approved narrative report. The actual narrative report submitted by DREs will be more detailed.

Refer students to the exemplars found at the end of Section X in their student manuals.

Relate the items on the exemplars to the CNS Stimulant Symptomatology Chart.



Solicit students' questions or comments concerning expected results of the evaluation of subjects under the influence of CNS Stimulants.

#### TOPICS FOR STUDY

1. Why is it sometimes difficult for a DRE to obtain evidence of CNS Stimulant influence when examining a cocaine user?

Cocaine, in general, is a fairly fast-acting, but short duration drug. When smoked, the user feels a "rush," or very intense euphoria, but the effects only continue for 5-10 minutes. When injected, the effects begin quickly but only last 45-90 minutes.

2. What kinds of illicitly manufactured Amphetamines are most commonly abused?

The two most commonly illicitly abused amphetamines are Methamphetamine and Amphetamine Sulfate.

3. Name two CNS Stimulants other than Cocaine or the Amphetamine compounds.

#### Ritalin and Preludin

4. How do CNS Stimulants usually affect the blood pressure and pulse rate?

CNS Stimulants usually elevate both blood pressure and pulse rate.

5. True or False: A person under the influence of a CNS Stimulant alone usually will not exhibit Horizontal Gaze Nystagmus?

#### True

6. What is "bruxism"?

Grinding the teeth. This behavior is often seen in persons who are under the influence of Cocaine or other CNS Stimulants.

| Evaluator Sgt. Ross Batson, Arkansas H.P.  | DRE#  | Delling  | W 14                               | -   |                          |  |  |  |  |  |
|--|---|--|------------------------------------|---|--------------------------|--|--|--|--|--|
| 1 SEL ROSS Datson, Arkansas 11.1.  | DRE # Rolling Log #<br>7883 07-014  |  |                                    | ALUATION Session X - #1   |                          |  |  |  |  |  |
| Recorder/Witness Pam Mays, Arkansas CJI  | Crash: ⊠ None  ☐ Fatal ☐ Injury ☐ Property  |  |                                    | Case # 07-44580   |                          |  |  |  |  |  |
| Arrestee's Name (Last, First, Middle)  | Date of Birth   | Sex  | Arresting Officer (Name, ID#)      |   |                          |  |  |  |  |  |
| Hedlund, James R.  | 7/10/63   | M  | TFC Jeff Hust Arkansas H.P. #11340 |   |                          |  |  |  |  |  |
| Date Examined / Time /Location<br>02-08-07 2230 Pulaski Co. Jail   | Breath Result<br>Results: 0.00  |  | t Refused  rument #: 60            |   |                          |  |  |  |  |  |
|  | ve you eaten tod  | ALL DESCRIPTION OF THE PARTY OF |                                    | 500458 Test or tests refused  Type you been drinking? How much? Time of last drink? |                          |  |  |  |  |  |
| Given By: TFC Hust   | bar About   | 6 pm   | Nothing                            |   |                          |  | N/A  |  |  |  |
|  | When did you last sleep? How long Are you sick or injured? Are you diabetic or epileptic? |  |                                    |   |                          |  |  |  |  |  |
|  | Last night / 2 - 3 hours  |  |                                    |   |                          |  |  |  |  |  |
|  | Yes ⊠ No  | ysical defects?  |                                    |   | ☐ Yes ⊠ No               | care of a do   | etor or dentist?   |  |  |  |
| Are you taking any medication or drugs?  | Attitude:   |  |                                    | Coordination:   |                          |  |  |  |  |  |
| ☐ Yes ☒ No  Speech: Quick, Slurred at times Bre  |   | ve, Cooperat   | ive                                | Poor, Quick, Unsteady   |                          |  |  |  |  |  |
| The first of the control of the cont | th Odor: Norm   | 7777-0   | *                                  | Face: Normal  |                          |  |  |  |  |  |
| Corrective Lenses: ⊠ None ☐ Glasses ☐ Contacts, if so ☐ Hard ☐ Soft  |   | dened Conjunct  Bloodshot  |                                    |   | ndness:<br>None 🔲 Left 🗖 | Tracking:  ☑ Equal ☐ Unequal   |  |  |  |  |
| Pupil Size:   Equal  Unequal (explain)   |   | Vertical Nys ☐ Yes   |                                    | Ab  | le to follow stimu       |  | Eyelids Normal Droopy  |  |  |  |
| Pulse and time HGN   | Left Eye  | Right Ey   |                                    | -   |                          | 34   | ONE LEG STAND 37   |  |  |  |
| 1102 /2240   | it No   | No   | No                                 |   | vergence                 | 60 60  |  |  |  |  |
| 2. 100 / 2253 Maximum Deviation  | No  | No   | □ (-                               | -   |                          |  | 9 9  |  |  |  |
| 3. 100 / 2305 Angle of Onset   | None  | None   | Ri                                 | ight eve  | Left eve                 |  | (R) (L)  |  |  |  |
| Romberg Balance Walk and Turn test   |   | Cannot   | keep balance                       | xx  |                          |  |  |  |  |  |
|  | and the same  | Misses<br>Steps o  | valking<br>heel-toe                | 1st Nin   | ne 2 <sup>nd</sup> Nine  |  | Sways while balancing (1/1)<br>Uses arms to balance (2/2)<br>Hopping (2/0)<br>Puts foot down (1/1) |  |  |  |
| Walked quickly   |   | Raises :   | steps taken                        | XXX   |                          | Counte   | d quickly  |  |  |  |
| Internal clock Describe Turn   |   | Cann   | ot do test (                       | explai  | in)                      | Type of  | f footwear:  |  |  |  |
| 22 estimated as 30 seconds Quick, spun around  Draw lines to spots touched   | PUPIL SIZ   | N/A E Room lig   | ht Dark                            | ness  | Direct                   | Boots<br>Nasal are   | a:   |  |  |  |
| 21 am miles to spots touched   | Left Eye  | 2.5 - 5.   |                                    | 8.5   | 2.0 - 4.5<br>5.5         |  | powder left nostril  |  |  |  |
| B (C )) A  |   | 0.0  | 9.                                 |   |                          | Oral cavi  | ty:  |  |  |  |
|  | Right Eye   | 6.0  | 9.                                 | 5.5   |                          | Clear  |  |  |  |  |
| (2) (1) (1) (A)  |   | REBOUND DILA   |                                    |   |                          |  | ON REACTION TO LIGHT: Slow   |  |  |  |
|  |   | RIGH   | TARM                               |   |                          |  | ARM  |  |  |  |
|  | E   | -  | 7                                  |   |                          |  |  |  |  |  |
| (5)   \( \sigma \) \( \lambda \)   |   |  | -                                  | _   |                          | <u></u>  |  |  |  |  |
| Quick movements  |   |  | -                                  | <b>3</b>  |                          | The state of the s |  |  |  |  |
|  |   |  |                                    |   |                          |  |  |  |  |  |
| Blood pressure Temperature   | -   | =  |                                    | _   | _                        | >  |  |  |  |  |
| Blood pressure Temperature 142/96 99.8   |   | 5  |                                    | _   |                          |  | ~3   |  |  |  |
| Muscle tone: Normal Flaccid Rigid  | Nothing o   | bserved  |                                    |   |                          |  |  |  |  |  |
| Comments:  | w much?   |  | Tin                                | ne of us  | se? Where w              | ere the drug   | s used? (Location)   |  |  |  |
| "Nothing" N/. Date / Time of arrest: Time DRE was notifie  | 1   | tion start time:   | N/A                                | 4   | N/A                      | Precinct/Statio  |  |  |  |  |
| 02/08/07 2120 2205   | 2230  | don sant time:   | 2335                               | compl   |                          | North Pre  |  |  |  |  |
| Officer's Signature:   | DRE # 7883  | Reviewed/ap  | proved by / d                      | late:   |                          |  |  |  |  |  |
| Opinion of Evaluator: Rule Out Alcoh   |   |  | CNS Stimula                        |   | ☐ Dissociativ            |  | ☐ Inhalant ☐ Cannabis  |  |  |  |

#### DRUG INFLUENCE EVALUATION NARRATIVE

Suspect: Hedlund, James R.

- 1. **LOCATION:** The evaluation of James Hedlund was conducted at the Pulaski County Jail.
- 2. WITNESSES: Arresting Officer, TPC Jeff Hust, Arkansas State Police and Pam Mays of the Arkansas Criminal Justice Institute.
- **3. BREATH ALCOHOL TEST:** Hedlund's breath test was a 0.00%.
- 4. NOTIFICATION AND INTERVIEW OF THE ARRESTING OFFICER: The writer was contacted by Trooper Hust requesting a drug evaluation. Writer contacted Trooper Hust at the County Jail where it was determined that he had stopped the suspect for driving 100 mph and for driving without headlights on I-30 East. The suspect was excited, talkative and very restless. He performed poorly on the roadside SFST's and was arrested for DUI.
- 5. INITIAL OBSERVATION OF SUSPECT: Writer first observed the suspect in the interview room with Trooper Hust. The suspect was rocking back in forth in his chair and could not remain still. His speech was fast and his reflexes were quick and exaggerated.
- **6.** MEDICAL PROBLEMS AND TREATMENT: None observed and none stated.
- 7. **PSYCHOPHYSICAL TESTS:** Romberg Balance: Suspect swayed approximately 3" front to back and estimated 30 seconds in 22 seconds. Walk & Turn: Suspect started too soon, lost his balance twice during the instructions, raised his arms for balance and made an abrupt quick turn. One Leg Stand: Suspect swayed, raised his arms, hopped and put his foot down once standing on the left foot and once while standing on the right foot. Finger to Nose: Suspect missed the tip of his nose on four of the six attempts.
- 8. CLINICAL INDICATORS: The suspect's pulse, blood pressure and temperature were above the normal ranges. His pupils were dilated in all three lighting levels and they reacted slowly to light.
- **9. SIGNS OF INGESTION:** White powder residue was located in the suspect's left nostril.
- 10. SUSPECT'S STATEMENTS: The suspect denied using any drugs.
- 11. **DRE'S OPINION:** In my opinion Hedlund is under the influence of a CNS Stimulant and unable to operate a vehicle safely.
- 12. TOXICOLOGICAL SAMPLE: The suspect provided a urine sample.
- 13. MISCELLANEOUS: Rev. 03/08

|  |   | DR         | UG I  | NFI                            | LUENC  | E EV                    | AL                               | UA                                       | ATION  |  |                           |  |  |
|--|---|------------|---|--------------------------------|--|-------------------------|----------------------------------|--|--|--|---------------------------|--|--|
| Evaluator  |   |            | DRE # Rolling Log #   |                                |  |                         | Session X - #2                   |  |  |  |                           |  |  |
| Sgt. Frank Barnes, Oklahoma City P.D.  Recorder/Witness  |   |            | 2894 07-10<br>Crash: ⊠ None   |                                |  |                         | Case # 07-22876                  |  |  |  |                           |  |  |
| Sgt. Charlie Phillips, Oklahoma City P.D.  Arrestee's Name (Last, First, Middle)   |   |            | ☐ Fatal ☐ Injury ☐ Property  Date of Birth Sex Race   |                                |  |                         | Arresting Officer (Name, ID#)    |  |  |  |                           |  |  |
| Kohlhepp, Kim J.   |   |            | 8/24/7  |                                | F  | W                       | 100000                           | 1. 1. 1. 1. 1. 1. 1. 1. 1. 1. 1. 1. 1. 1 | r David Stein                                    | D #8895  |                           |  |  |
| Date Examined / Time /Location   |   |            | Breath Re   |                                |  | t Refused               | ☐ Chemical Test: Urine ☐ Blood ☒ |  |  |  |                           |  |  |
| 08/02/07 2315 Oklaho   | Results: 0.00 Instrument #:   |            |   |                                | The second secon |                         |                                  |  |  |  |                           |  |  |
| Miranda Warning Given<br>Given By: F. Barnes 2317  | e you eaten today? When? What have  |            |   |                                |  | Time of last drink? N/A |                                  |  |  |  |                           |  |  |
| Given By: F. Barnes 2317   |   |            |   |                                |  |                         |                                  |  |  |  |                           |  |  |
| Midnight/2322 Yesterday 4 hours ☐ Yes ⋈ No ☐ Yes ⋈ No  |   |            |   |                                |  |                         |                                  |  |  |  |                           |  |  |
| Do you take insulin?  Do you have any physical defects?  Are you under the care of a doctor or dentist?  Yes ⋈ No  Yes ⋈ No  |   |            |   |                                |  |                         |                                  |  |  | ctor or dentist?   |                           |  |  |
| Are you taking any medication of   | r drugs?  |            | Attitude:   |                                |  |                         |                                  | Coordination:                            |  |  |                           |  |  |
| ☐ Yes ☑ No "I don't do   |   |            |   | perat                          | tive, restles  | S                       | Poor, jittery, stumbling         |  |  |  |                           |  |  |
| Speech:<br>Very talkative, rapid   |   | Breath     | Odor:   |                                |  |                         |                                  | Face:<br>Normal                          |  |  |                           |  |  |
| Corrective Lenses: None  |   | LINOH      |   | Redde                          | ened Conjunc   | tiva                    | _                                | Blindness: Tracking:                     |  |  |                           |  |  |
| ☐ Glasses ☐ Contacts, if s   |   | Soft       | ☑ Normal ☐ Bloodshot ☐ Watery   |                                |  |                         | 1                                |  |  |  |                           |  |  |
| Pupil Size: ⊠ Equal  ☐ Unequal (expl   | (ain)   |            |   | Vertical Nystagmus  ☐ Yes ☒ No |  |                         |                                  | Able                                     | e to follow stim                                 |  | Eyelids Normal  Droopy    |  |  |
| Pulse and time   | HGN   |            | Left l  | Eye                            | Right Ey   |                         |                                  | 0  |  | 34   | ONE LEG STAND 35          |  |  |
| 1. 100 / 2328  | Lack of Smooth  | n Pursuit  | 1   | No                             | No   |                         |                                  | Conve                                    | ergence  |  | 18) 21)                   |  |  |
| 2. 108 / 2341  | Maximum Dev   | iation     | _   | No                             | No   | $\exists$ (             | _                                | →)                                       | $(\leftarrow)$                                   |  |                           |  |  |
| 3. 104 / 2355  | Angle of Onset  |            | l N   | one                            | None   |                         | Right                            | teve                                     | Left eve   |  | $\mathbb{R}^{\mathbb{R}}$ |  |  |
| Romberg Balance  | Walk and Tur  | n test     |   |                                | Cannot   | keep balanc             | e                                |  |  |  |                           |  |  |
| 77   | Starts too soon  Stops walking  Misses heel-toe  Steps off line  Raises arms  Actual steps taken  Starts too soon  1st Nine  2nd Nine  W Sways while balancing  W Uses arms to balance (2)  Hopping (1/0)  Puts foot down (1/1) |            |   |                                |  |                         |                                  | Hopping (1/0)<br>Puts foot down (1/1)    |  |  |                           |  |  |
| Internal clock<br>20 estimated as 30 seconds   | Describe Tu<br>Swivel turn, on  |            | motion  |                                | Canr<br>N/A  | ot do tes               | t (ex                            | plair                                    | n)   | Type of  | footwear: Heels (removed) |  |  |
| Draw lines to sp   |   | ic quick i | PUPIL   | SIZE                           | Room li  |                         | ırknes                           |  | Direct   | Nasal area   |                           |  |  |
|  |   |            | Left  | Eve                            | 2.5 – 5.<br>6.5  |                         | $\frac{0-8.9}{9.0}$              |  | <b>2.0 – 4.5</b><br>6.0                          | Red, ulo   | cerated                   |  |  |
| A 11   | 11 1  |            | Len Lye   |                                | 0.5  | 9.                      |                                  | 0.0                                      |  | Oral cavity:   |                           |  |  |
|  | ) 45  | ١          | Right   | Eye                            | 6.5  | 9.0                     |                                  | 0 6.0                                    |  | Clear  |                           |  |  |
| - N = 12   | 34.   |            |   |                                |  |                         |                                  |  |  |  |                           |  |  |
| (2)  |   |            |   |                                |  |                         |                                  |  | UND DILATION REACTION TO LIGHT:  ☐ Yes ☑ No Slow |  |                           |  |  |
| 0  |   |            | RIGHT ARM   |                                |  |                         |                                  |  |  | LEFT ARM   |                           |  |  |
|  |   |            |   |                                |  |                         |                                  |  | _  |  |                           |  |  |
| (5)  | 1 /6  | _          |   |                                |  |                         |                                  |  |  | 19   |                           |  |  |
| Eyelid trem  | ors   |            |   |                                |  |                         |                                  |  |  | all the same of th |                           |  |  |
|  |   |            |   |                                |  |                         |                                  |  |  |  |                           |  |  |
|  |   |            |   |                                |  |                         |                                  |  |  |  | $\sim$                    |  |  |
| Blood pressure   | Temperati   | ire        | -   |                                | =  |                         | _                                |  |  |  |                           |  |  |
| 144/104  | 99.8  |            |   |                                | 7  |                         |                                  | _  |  |  | 1                         |  |  |
| Muscle tone:  ☑ Normal ☐ Flaccid   | Nothing observed  |            |   |                                |  |                         |                                  |  |  |  |                           |  |  |
| Comments:  What drugs or medications have you been using? How much?  Time of use? Where were the drugs used? (Location)  |   |            |   |                                |  |                         |                                  |  |  |  |                           |  |  |
| "I don't use drugs anymore."   |   |            | Marin Marine Sheet and a state of the state |                                |  |                         | Refus                            | sed                                      | Refuse   | i  |                           |  |  |
| Date / Time of arrest: 08/02/07 2240   | Time DRE was<br>2305  | nothhed    | 100   | valuati<br>315                 | on start time:   | 8/03/0                  |                                  | omple<br>0035                            | etion time:                                      | Precinct/Static  | OII:                      |  |  |
| Officer's Signature: DRE # Reviewed/approved by / date:  |   |            |   |                                |  |                         |                                  |  |  |  |                           |  |  |
| Oninion of Evaluation —  | n   | 7          | 2894  |                                | L  | S                       |                                  |  |  |  | Invi                      |  |  |
| The state of the s |   | Alcohol    |   |                                |  | ☐ CNS Stin☐ Hallucing   |                                  |  | ☐ Dissociate                                     | ve Anesthetic<br>Analgesic   | ☐ Inhalant<br>☐ Cannabis  |  |  |

#### DRUG INFLUENCE EVALUATION NARRATIVE

Suspect: Kohlhepp, Kim J.

- 1. **LOCATION:** The evaluation was conducted at the Oklahoma County Jail.
- **2. WITNESSES:** The evaluation was witnessed by the arresting officer; Officer David Steiner and by Sergeant Charlie Phillips of the Oklahoma City P.D.
- **3. BREATH ALCOHOL TEST:** Kohlhepp's breath test was 0.00%.
- 4. NOTIFICATION AND INTERVIEW OF THE ARRESTING OFFICER: The writer was contacted by Officer Steiner requesting a drug evaluation. After arriving at the County Jail, Officer Steiner reported that he had stopped the suspect for driving 65 mph in a 30 mph zone and for failing to stop at a traffic signal. The suspect was very talkative and restless. She was unable to perform the SFST's as directed and was arrested for DUL.
- 5. INITIAL OBSERVATION OF SUSPECT: Writer first observed the suspect in the interview room standing next to Officer Steiner. She was very fidgety and could not stand still. When told to sit down she would sit for a few seconds and then quickly get back up.
- **6. MEDICAL PROBLEMS AND TREATMENT:** None observed and none stated.
- 7. PSYCHOPHYSICAL TESTS: Romberg Balance: Suspect swayed approximately 2" side to side and estimated 30 seconds in 20 seconds. Walk & Turn: Suspect stepped off the line twice, raised her arms for balance and turned using an abrupt swivel-like movement. One Leg Stand: Suspect swayed, raised her arms, hopped once when standing on the left foot, and put her foot down one time while standing on each foot. Finger to Nose: Suspect missed the tip of her nose on each attempt and had eyelid tremors.
- 8. **CLINICAL INDICATORS:** The suspect's pulse, blood pressure and temperature were above the normal ranges. Her pupils were dilated in all three lighting conditions.
- **9. SIGNS OF INGESTION:** The suspect's nostrils were red and ulcerated.
- **10. SUSPECT'S STATEMENTS:** She denied using drugs, stating "I don't use drugs anymore."
- 11. **DRE'S OPINION:** In my opinion Kohlhepp is under the influence of a CNS Stimulant and unable to operate a vehicle safely.
- **12. TOXICOLOGICAL SAMPLE:** The suspect provided a blood sample.
- **MISCELLANEOUS:** There was an outstanding warrant for the suspect for failure to appear on a charge of possession of methamphetamine.

Rev.03/08

# **SESSION XI**

PRACTICE: EYE EXAMINATIONS

## SESSION XI PRACTICE: EYE EXAMINATIONS

Upon successfully completing this session the student will be able to:

- Conduct examinations of pupil size and reaction to light under both lighted and darkened room conditions.
- Describe the eye examination procedures.
- Document the results of the eye examinations.

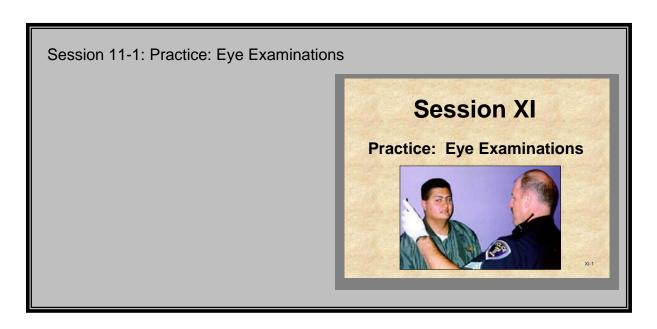
#### **CONTENT SEGMENTS**

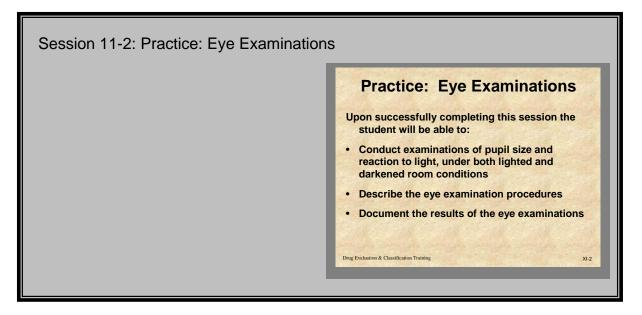
- A. Procedures for this Session
- B. Room Light Examinations
- C. Dark Room Examinations
- D. Session Wrap-Up

#### **LEARNING ACTIVITIES**

- Instructor Led Presentations
- Students' Hands-On Practice
- Instructor Led Coaching
- Student Led Coaching

#### I. PRACTICE: EYE EXAMINATIONS





Briefly review the objectives, content and activities of this session.

# A. Procedures for this Session

## Team Assignments

- Participants will work in three or four member teams.
- Make team assignments.

- At any given time, one member of the team will be engaged in conducting and recording eye examinations of another member.
- The remaining member(s) will help coach and critique the student who is conducting the examinations.
  - o Emphasize that students can help each other learn by pointing out errors of omission or commission.

#### Team Practice

- Participants will take turns serving as test administrator, test subject and coach.
- Teams initially will practice under lighted room conditions.
- Check pupil size under normal room light.
- Check reaction to light and pupil size using a penlight in a lighted room.
  - O Clarification: students will shine a penlight directly into the subject's eye. Demonstrate this, using a student subject
- Teams subsequently will practice under darkened room conditions.
- Check pupil size in near total darkness.
- Check reaction to light and pupil size under direct light.
- Students will record their estimations using Eye Examinations Data Sheet.
  - Point out the copies of the Eye Examination Data Sheet in the Student's Manual.

Solicit students' questions concerning procedures for this practice session.

#### B. Room Light Examinations

# Pupil Size Estimation

- Pupil size estimation, under room light.
- Pupil reaction and size estimation, under direct light.

Monitor teams and coach students as necessary and appropriate.

When the first student completes the two estimations, have the team members exchange roles. Continue this process.

Sequence of roles should be as follows:

- Test Administrator
- Test Subject
- Coach
- Test Administrator (continue cycle)

Terminate this segment after 20 minutes, or after each student has twice served as a test administrator (whichever comes first).

#### C. Dark Room Examinations

#### Pupil Size Estimation

- Pupil size estimation, under near total darkness.
- Pupil reaction and size estimation, under direct light.

Allow students approximately 90 seconds for their eyes to adapt to the darkened conditions.

Monitor teams and coach students as necessary and appropriate.

When the first student completes the two checks, have the team members exchange roles. Continue this process.

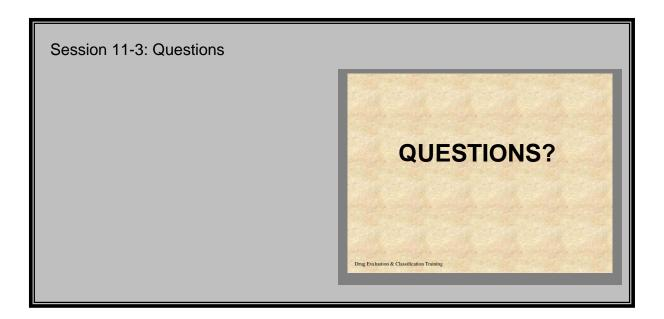
Sequence of roles should be as follows:

- Test Administrator
- Test Subject
- Coach
- Test Administrator (continue cycle)

Terminate this segment after 25 minutes, or after each student has twice served as a test administrator (whichever comes first).

#### D. Session Wrap-Up

 Offer appropriate comments and observations about the students' performance.



Solicit students' comments concerning the practice session.

# SESSION XII ALCOHOL WORKSHOP

#### SESSION XII ALCOHOL WORKSHOP

Upon successfully completing this session the student will be able to:

- Correctly administer the preliminary clinical examinations and psychophysical tests used in the drug influence evaluation procedure.
- Observe and record the subject's performance on the preliminary clinical examinations and psychophysical tests.
- Determine the level of impairment based on the results of the subject's preliminary clinical examinations and psychophysical tests.


#### **CONTENT SEGMENTS**

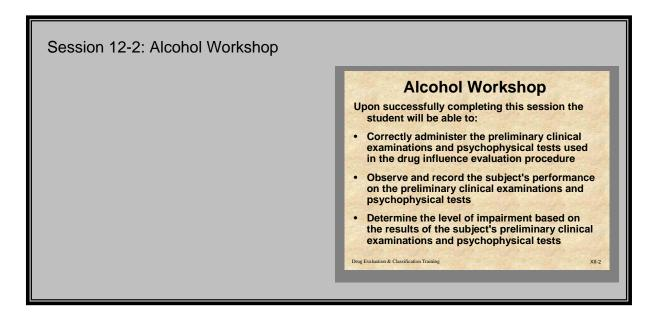
- A. Procedures
- B. Hands-On Practice
- C. Session Wrap-Up

#### **LEARNING ACTIVITIES**

- Instructor Led Presentations
- Student Led Practice
- Instructor Discussion

#### I. ALCOHOL WORKSHOP



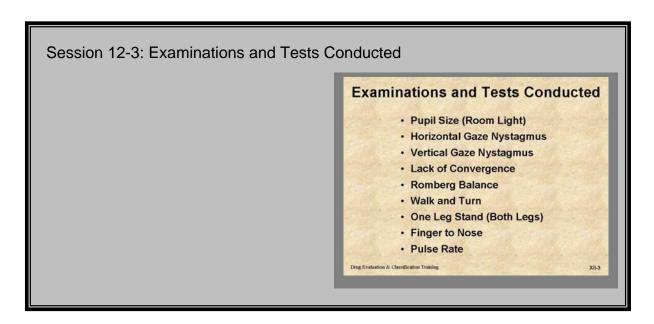


Briefly review the objectives, content and activities of this session.

#### A. Procedures

Students will work in three or four member teams during this session.

- Make team assignments.
- Each team will administer a battery of tests to each volunteer.



The preliminary clinical examinations and psychophysical tests include:

- Pupil Size Estimation (Room Light)
- Horizontal Gaze Nystagmus
- Vertical Gaze Nystagmus
- Lack of Convergence
- Romberg Balance
- Walk and Turn
- One Leg Stand (both legs)
- Finger to Nose
- Pulse Rate

Point out that for the DEC drug influence evaluation, it is helpful to estimate angle of onset for HGN, and to relate it to BAC.

• Results/observations of all tests will be recorded on the standard Drug Evaluation Report form.

Point out that copies of the report form are in the Student's Manual. Each team will need one report form for each volunteer.

For each volunteer, team members should perform the following duties:

- One team member will administer the tests to the volunteer.
- One team member will record the results on the report form.
- The other team member(s) will assist the test administrator in observing the volunteer's performance on the tests.

Emphasize that team members will take turns performing the various duties, as they deal with the different volunteers.

Some volunteers will have BACs above 0.10, others will have lower BACs.

The following safety precautions will be strictly enforced:

- No weapons will be present.
- Volunteers will not be left unattended at any time.

Solicit students' questions concerning the procedures for the Alcohol Workshop.

#### B. Hands-On Practice

#### <u>Test Administration</u>

Test recording:

- Monitor teams as they test the volunteers.
- Make sure that each student takes at least one turn as a test administrator.
- Coach students, as necessary, to improve their performance as test administrators.
- Terminate the hands on practice after 75 minutes, or after each team has tested 5 volunteers (whichever occurs first).

#### C. Session Wrap-Up

#### <u>Feedback</u>

Record teams' assessments of each volunteer's probable BAC status on the dry erase board or flip-chart (see next page for a sample dry erase board array).

Feedback of teams' assessments:

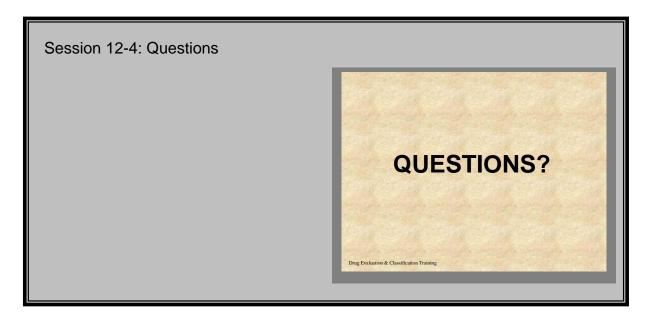
Ask each team briefly to describe the evidence that led the members to their conclusions about a particular volunteer's BAC.

Record each volunteer's actual BAC on the dry erase board array.

#### Feedback of volunteer's BACs:

• Make appropriate comments concerning teams' assessment of the volunteers' BACs. These comments should take into account such factors as absorption and elimination rates, differences in tolerance to alcohol, volunteers' medical conditions, etc.

## <u>Discussion</u>



Solicit students' comments or questions concerning the alcohol workshop.

# SAMPLE DRY ERASE BOARD ARRAY FOR RECORDING TEAMS' ASSESSMENTS

# TEAMS' ESTIMATES OF BAC

| Volunteer | .05 or<br>less | .0607 | .0809 | .1011 | .1213 | .1415 | .16 or<br>more | Actual<br>BAC |
|-----------|----------------|-------|-------|-------|-------|-------|----------------|---------------|
|           |                |       |       |       |       |       |                |               |
|           |                |       |       |       |       |       |                |               |
|           |                |       |       |       |       |       |                |               |
|           |                |       |       |       |       |       |                |               |
|           |                |       |       |       |       |       |                |               |
|           |                |       |       |       |       |       |                |               |
|           |                |       |       |       |       |       |                |               |
|           |                |       |       |       |       |       |                |               |
|           |                |       |       |       |       |       |                |               |

(TABLE ENTRIES REPRESENT TEAMS' "VOTES")

# SESSION XIII

# PHYSICIAN'S DESK REFERENCE (PDR) AND OTHER REFERENCE SOURCES

# SESSION XIII PHYSICIAN'S DESK REFERENCE (PDR) AND OTHER REFERENCE SOURCES

Upon successfully completing this session the student will be able to:

- Explain how the various sections of the PDR can provide information that will:
  - Aid in the drug influence evaluation;
  - Aid in courtroom testimony.
- Use the PDR in a practical exercise.
- Describe other references available to assist DREs.

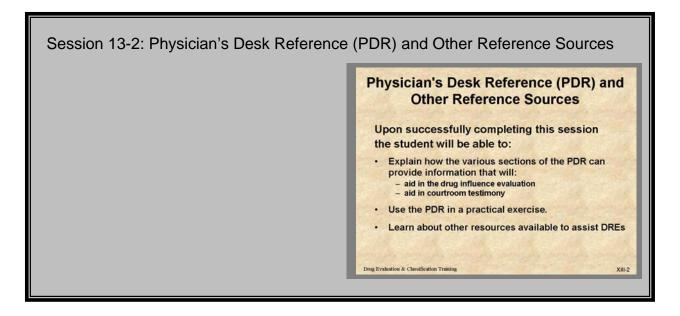
#### I. PHYSICIAN'S DESK REFERENCE (PDR)

Session 13-1: Physician's Desk Reference (PDR) and Other Reference Sources

Session XIII

Physician's Desk Reference (PDR) and Other Reference Sources

I DESTRUCTION OF THE PROPERTY OF THE P



Briefly review the objectives, content and activities of this session.

- Point out that the PDR has been admitted as a "learned treatise" in previous court cases.
- Point out that we will use the PDR for prescription drugs.

#### A. Procedures

Due to the unique nature of this session, instructors teaching this session should strive to develop innovative and interactive creative learning activities.

#### PDR

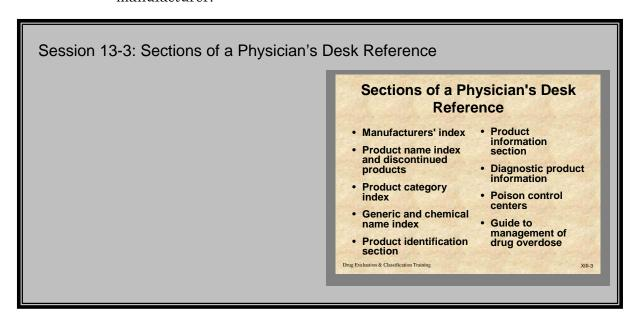
- PDR is published annually.
- Many versions are published:
  - o PDR for prescription drugs
  - o PDR for non-prescription drugs
  - o PDR for ophthalmology

There are other PDR publications in addition to these.

• Exhibit copy of a PDR.

PDR supplements are published periodically as new products are introduced during the year.

- Function of the publisher is compilation, organization and distribution of information.
- Product descriptions are prepared by the manufacturer, and edited and approved by their respective medical directors.
- Additional information on the various drugs can be obtained from the manufacturer.



#### Sections of a PDR

Point out that the sections are color coded for easy use.

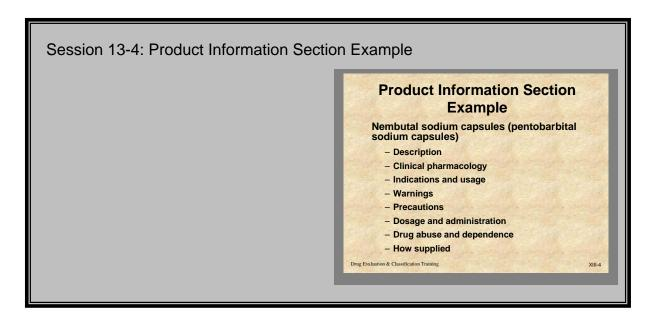
- Manufacturers Index (Section 1).
  - List of manufacturers (with phone numbers) who have provided prescribing information.
- Product Name Index and Discontinued Products (Section 2).
  - Alphabetical listing of products available and a listing of discontinued products.
  - o Newer editions of the PDR will have a merging of Sections 2 and 4.
- Product Category Index (Section 3).
  - o Products listed according to appropriate category.
- Generic and Chemical Name Index (Section 4).
  - o Products listed under generic and chemical name headings according to the principal ingredient(s).
- Product Identification Section (Section 5).
  - o Point out that this section contains actual size, full color reproductions.
- Product Information Section (Section 6).
  - Point out that this section describes composition, action, uses, administration, dosage, contraindications, precautions, side effects, the form in which supplied and other information concerning use.
  - o It also includes common names, generic compositions, or chemical names.
- Diagnostic Product Information (Section 7).
  - o Diagnostic product descriptions.
- Poison Control Centers.
  - o List of centers and emergency telephone numbers.
- Guide to Management of Drug Overdose.
  - Information concerning drug over dosage.

#### Use of the PDR in DEC Program

- To identify prescription drugs.
  - o This information is contained in the product identification section.
- To identify the effects of prescription drugs for comparison with observed effects.
  - o This information is contained in the product information section.

#### How to use the PDR

- Identification of an unknown product.
  - o Demonstrate how to identify a tablet, capsule, etc. using the product identification section.
- Identification of drug pharmacology.
  - o Demonstrate how to use the product identification section.



o Example: Nembutal sodium capsules (pentobarbital sodium capsules).

# Location and acquisition of agency's PDR(s)

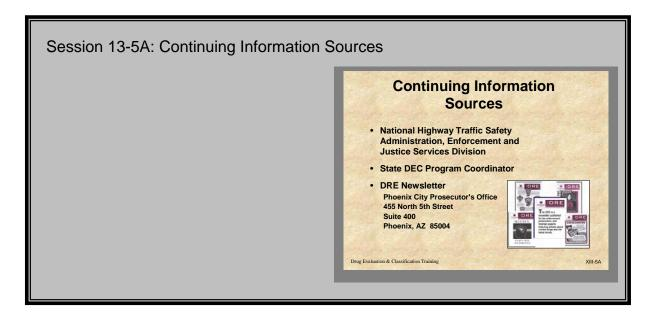
• Point out that PDRs can be obtained from physicians, hospitals, etc. It is not essential to have the current version for typical enforcement.

#### B. Practical Exercise

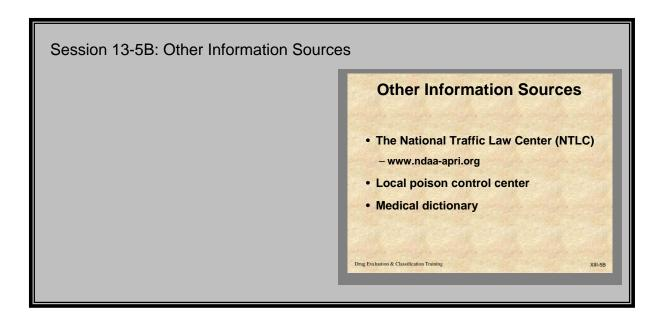
Assign students to small groups and provide photographs or examples of typical prescription drugs encountered during enforcement contacts. Have the group identify the drugs and describe typical "actions" or symptoms that can be observed and documented during a drug influence evaluation.

- Small group exercise.
  - o Each group must have a PDR.
- Group reports.

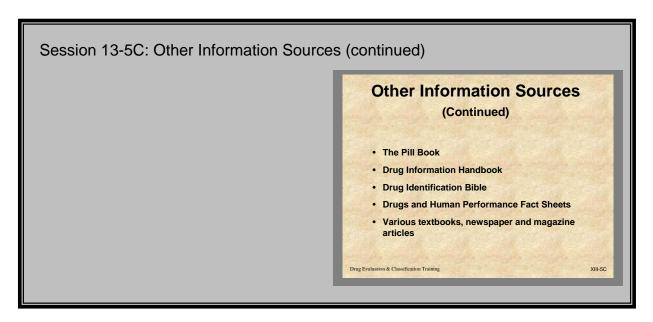
#### C. Other Resources



- National Highway Safety Administration, Enforcement and Justice Services Division.
- State Drug Evaluation and Classification Program Coordinator.
- "The DRE" Newsletter.
  - o Published by the Phoenix City Prosecutor's Office, Phoenix, Arizona.

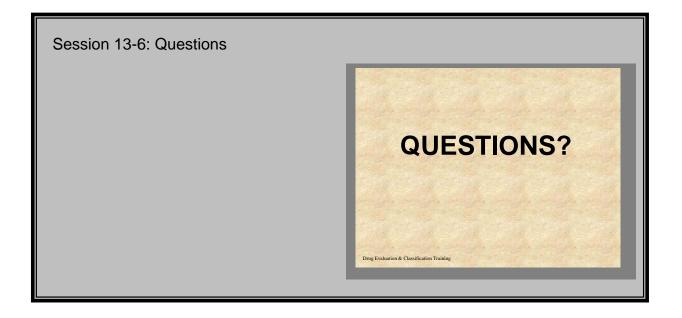


- The National Traffic Law Center (NTLC).
  - o NTLC is part of the American Prosecutors Research Institute (APRI).
- Local Poison Control Center.
- Medical Dictionaries.



- The Pill Book, The Drug Identification Bible, and other consumer's guides to drugs.
- Drugs and Human Performance Fact Sheets

- o Produced by U.S. DOT-NHTSA, Report No. DOT 809 725, March 2004.
- Newspaper and magazine articles on drugs and drug impaired driving, including counter-culture magazines such as "High Times."
- Software programs such as Pharmacists, Body Works, Mosbey's Medical Dictionary and other programs are available on disks and CDs.
- Various resources are available through online services and the Internet.
  - o Point out that the IACP Drug Evaluation and Classification Program website is www.decp.org
- Other texts.
  - o Discuss some other useful and reliable texts known to you.



# SESSION XIV HALLUCINOGENS

#### SESSION XIV HALLUCINOGENS

Upon successfully completing this session the student will be able to:

- Explain a brief history of the Hallucinogen category of drugs.
- Identify common drug names and terms associated with this category.
- Identify common methods of administration for this category.
- Describe the symptoms, observable signs and other effects associated with this category.
- Describe typical time parameters, i.e. onset and duration of effects, associated with this category.
- List the clues that are likely to emerge when the drug influence evaluation is conducted for a person under the influence of this category of drugs.
- Correctly answer the "topics for study" questions at the end of this session.

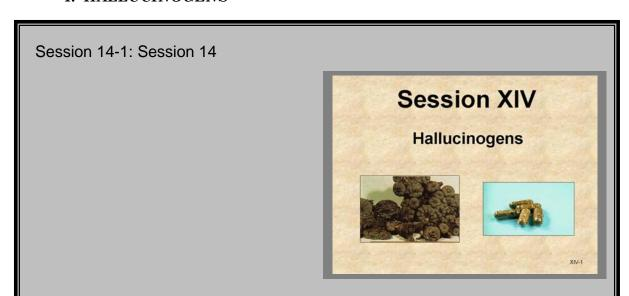
#### CONTENT SEGMENTS

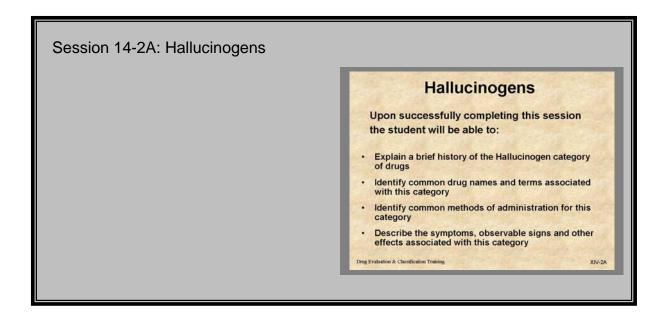
- A. Overview of the Category
- B. Possible Effects
- C. Onset and Duration Effects
- D. Overdose Signs and Symptoms
- E. Expected Results of the Evaluation

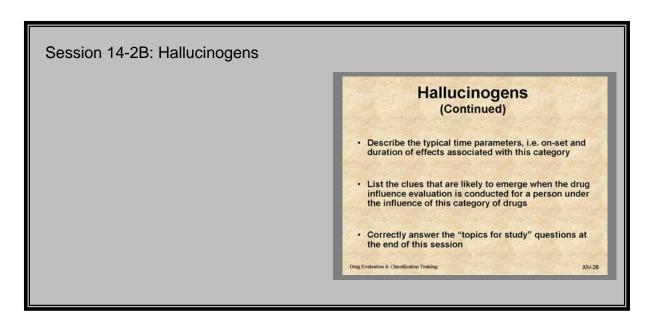
#### LEARNING ACTIVITIES

- Instructor-Led Presentations
- Review of Drug Evaluation and Classification Exemplars
- Reading Assignments
- Video Presentations
- Slide Presentations

#### I. HALLUCINOGENS







Briefly review the objectives, content and activities of this session.

### A. Overview of the Category

Hallucinogens are drugs that affect a person's perceptions, sensations, thinking, self awareness and emotions.

- The word "Hallucinogen" means something that causes hallucinations.
  - o Definition from <u>The Random House College Dictionary</u> (Revised Edition, 1980)

A hallucination is a sensory experience of something that does not exist outside the mind.

- Seeing, hearing, smelling, tasting or feeling something that isn't really there.
- Having distorted sensory perceptions, so that things look, sound, smell, etc. differently than they really are.

Hallucinogenic drugs usually produce what are called <u>pseudo-hallucinogens</u>: i.e. the user typically is aware that what he or she is seeing, hearing, smelling, etc. isn't real, but is a product of the drug.

 But emphasize that the fact that the user knows the hallucinations aren't real doesn't make those hallucinations any less dangerous if they occur while driving.



#### <u>Synesthesia</u>

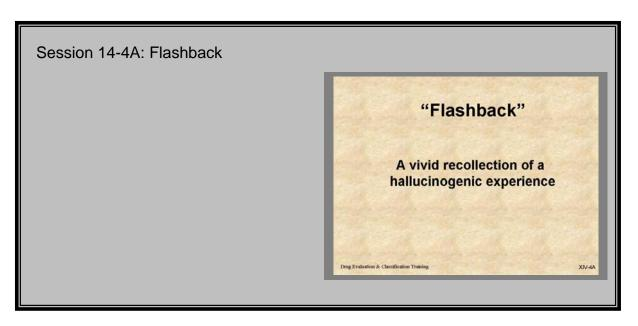
One common type of hallucination produced by these drugs is called Synesthesia, which is a sensory perception disorder, in which an input via one sense is perceived by the brain as an input via another sense. In its simplest terms, it is a transportation of senses.

- Note: Synesthesia may occur naturally in an insignificant percentage of the population.
- Examples: The user may "see a flash of color, or some other sight, when the telephone rings."
- Sounds for example, may be transposed into sights.
- Sights may be transposed into odors.
- The user may "smell" a particular fragrance when he or she looks at something painted yellow.

The illusions and distorted perceptions produced by hallucinogenic drugs may be very alarming, even terrifying.

- They may produce panic and uncontrolled excitement.
- Point out that the expression "bad trip" refers principally to these panic filled reactions to Hallucinogens.
- The user may be unable to cope with the terror, and may attempt to flee wildly.

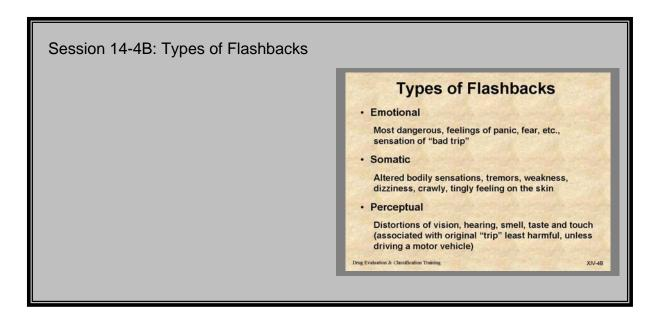
• A user who is emotionally or mentally unstable may become psychotic in response to this frightening experience.



### <u>Flashback</u>

A terrifying "bad trip" sometimes may be re-experienced as a flashback.

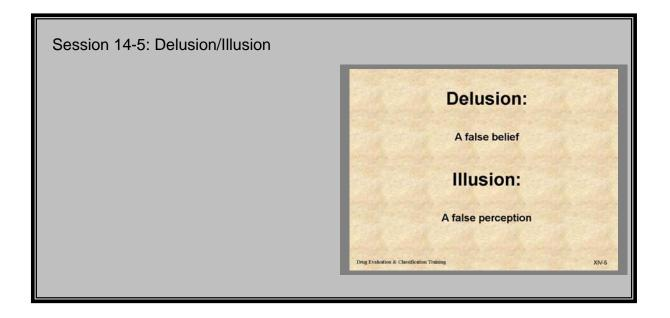
- In simple terms, a flashback is a vivid recollection of a portion of an hallucinogenic experience.
- A flashback does not occur because of a residual quantity of drug in the user's body.
- Instead, a flashback essentially is a very intense daydream.
- But point out that subsequent use of the drug may precipitate a flashback, by causing the user to re-experience the frightening illusions of the previous "bad trip."



# Types of Flashback

There are three types of flashback:

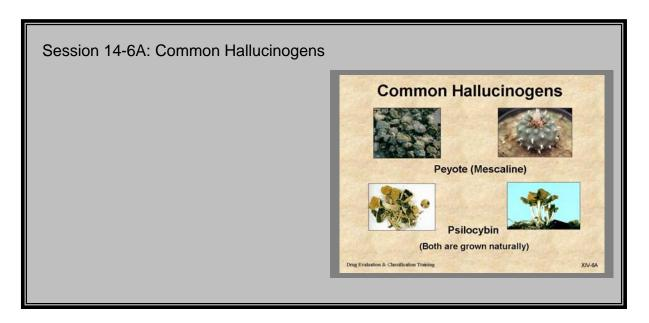
- Emotional: feelings of panic, fear, etc; the sensations of a "bad trip."
- Somatic: Altered body sensations, tremors, weakness, dizziness, crawly, tingly feelings on the skin.
- Perceptual: Distortions of vision, hearing, smell and/or other senses.
- These distortions are "re-runs" of the original "trip."



### Illusion and Delusion

Remember that hallucinogens produce illusions, delusions, or both.

- A delusion is a false belief.
- Example of a delusion: "I am an Elephant."
- An illusion is a false perception, i.e. a misrepresentation of what the senses are receiving.
- Example of an illusion: "I see an Elephant."



Because they often make the user appear to be insane, Hallucinogens sometimes are called psychotomimetic drugs.

Write "PSYCHOTOMIMETIC" on the dry erase board or flip-chart.

- "Psychotomimetic" means "something that mimics psychosis." A psychosis is a major mental disorder. It implies a loss of touch with reality.
- Point out some Hallucinogens may create a psychotomimetic response in the user, meaning that they literally appear to have psychosis.

Some Hallucinogens come from natural sources, while others are synthetically manufactured.

Instructor, for your information: Other naturally occurring Hallucinogens include nutmeg, jimson weed, morning glory seeds, salvia divinorum, and bufontenine, a substance found in the glands of certain toads.

- Note: Some regional or local Hallucinogens may be discussed in more detail.
- Peyote, Psilocybin and Salvia Divinorum are examples of naturally occurring Hallucinogens.
- LSD, MDA, MDMA, DMT, STP, TMA and 2CB are examples of synthetically manufactured Hallucinogens.
- LSD: Lysergic Acid Diethylamide.
- Point out that STP is also known as DOM (2, 5-dimethoxy-4-methylamphetamine). STP is an abbreviation for "Serenity, Tranquility and Peace."

Instructor, for your information: Drugs such as MDA, MDMA, STP, and TMA all contain amphetamine based compounds. They are for this reason sometimes called "psychedelic amphetamines." In essence, they are high powered CNS Stimulants that cause hallucinations.

- TMA: Trimethoxyamphetamine
- DMT: Dimethyltryptamine
- MDMA is an abbreviation for 3,4-Methylenedioxymethamphetamine and is commonly referred to as "Ecstacy." It is an hallucinogen that also acts as a stimulant. It produces an energizing effect, as well as distortions in time and perception and enhance enjoyment from tactile experiences.
- MDA is an abbreviation for 3,4-Methylenedioxyamphetamine. It is normally produced as a clear liquid, or as a white powder in capsule or tablet form.
- Peyote is a small, spineless cactus.

If available, show slides of the peyote cactus and /or other peyote examples.

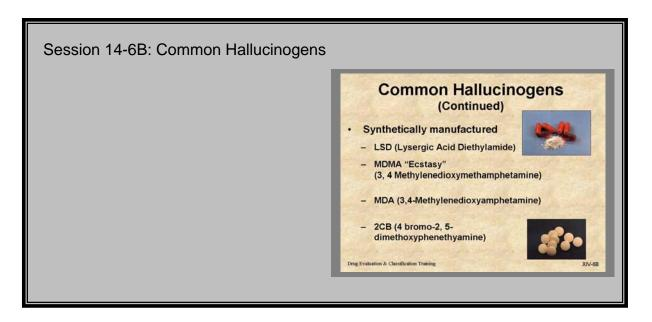
• The active, hallucinogenic ingredient in peyote is Mescaline.

- Mescaline is a chemical relative of adrenaline. Effects may be similar to those that would result from a massive rush of adrenalin.
- Mescaline was first isolated from Peyote in 1856. It was named after the Mescalero Apaches.
- Peyote is used legally in religious ceremonies of the Native American Church.
- Psilocybin is a drug found in a number of different species of mushrooms of the genus Psilocybe.
- There are over 100 known species of mushrooms that contain psilocybin and psilocin. Source: Drug Identification Bible, 2004/2005 Edition.
- These mushrooms also have been used in Native American religious ceremonies for thousands of years.
- An unstable derivative of Psilocybin, called Psilocin, is also found in these mushrooms and also has hallucinogenic properties.
- Psilocybin is chemically very similar to serotonin, a neurotransmitter that is found in the brain.
- The effects of psilocybin may be similar to what would happen if the brain were suddenly flooded with Serotonin.

### If available, show slides of Psilocybin Mushrooms.

- Salvia Dinvinorum, also known as S. divinorum or Salvia, is a naturally occurring Hallucinogen.
- Salvia divinorum is a perennial herb in the mint family native to certain areas of Mexico. The plant, which can grow to over three feet in height, has large green leaves, hollow square stems and white flowers with purple calyces, can also be grown successfully outside of this region.
- Salvia divinorum has been used by the Mazatec Indians for its ritual divination and healing. The active constituent of Salvia divinorum has been identified as Salvinorin A.
- It was not until August 2002 that researchers discovered that Salvia divinorum acts at the kappa opiate receptor (KOR) site, where much of human reception is regulated.

- According to a National Survey on Drug Use and Health Report published by SAMHSA in February 2008, it is estimated that 1.8 million persons aged 12 or older used Salvia divinorum in their lifetime.
- There are several methods of ingesting Salvia with varying durations of hallucinogenic effects:
  - o Dried leaves of Salvia can be smoked like marijuana, in a bong, pipe or as a joint, with the effects lasting up to 15-30 minutes.
  - o Fresh leaves can be chewed a quid. The leaves of Salvia produce extractions of Salvinorin A before the leaves are removed from the mouth. Effects from chewing Salvia can last up to one hour.
  - Salvinorin A can also be vaporized and inhaled by heating the leaves in a pipe of tin foil and the vapors inhaled through a glass pipe.
- Effects of Salvia divinorum include: intense hallucinations; feelings of floating through space or flying; twisting and spinning. Physical effects include dizziness; nausea; lack of coordination; slurred speech, confused sentence patterns; decreased heart rate and chills.
- Some common street names for Salvia divinorum include: Salvia, Sally D, Magic Mint, Maria Pastora, and Diviner's Sage.
- Salvia is not listed under the Controlled Substance Act (CSA) or approved for medical use.
  - Source: DEA Office of National Control Policy Bulletin, November 2008.



LSD is perhaps the most famous of the synthetically manufactured Hallucinogens.

### If available, show slides of various forms of LSD.

- "LSD" is an abbreviation of Lysergic Acid Diethylamide.
- It was first produced in 1938, although its hallucinogenic properties were not discovered until 1943.
- LSD was used in psychotherapy during the 1940's and early 1950's.
  - o Example: it was occasionally used in the treatment of alcoholism.
- Although LSD is a synthetic drug, it was first derived from Ergot, a fungus that grows on rye and other grains.

### Write "LSD derived from Ergot, a fungus" on the dry erase board or flip chart.

- In the Middle Ages, when people accidentally ate this fungus, their resulting bizarre behavior was thought to stem from possession by the Devil.
- Ergot is still used medically to treat migraine headaches.
- Sandoz Laboratories markets a combination of caffeine and Ergot called Cafergot.

2CB (4-Bromo-2, 5-Dimethoxyphenethylamine) is a popular drug first synthesized in 1974.

- 2CB is considered both a psychedelic and an entactogen.
- Note: "Entactogen" is a term used by psychiatrists to classify Ecstacy (MDMA). It literally means "touching within."
- 2CB is a white powder usually found in pressed tablets or gel caps.
- 2CB is sometimes referred to as "Venus"; "Nexus"; and "bromomescaline."

MDA, STP, and TMA are synthetically manufactured hallucinogens that sometimes are called "Psychedelic Amphetamines."

- They are chemically related to Amphetamines and produce many effects similar to those of CNS Stimulants.
- They are also chemically related to Mescaline.
- MDA is an abbreviation for 3, 4-Methylenedioxyamphetamine.
- Among users, MDA sometimes is referred to as the "Mellow Drug of America."
- TMA is an abbreviation for 3, 4, 5-Trimethoxyamphetamine.
- Point out that there are many more Hallucinogens beyond those listed in this session.

An important fact about Hallucinogens is that they are not addictive, in the sense that cessation of use does not produce withdrawal signs or symptoms; however, regular users do develop tolerance to these drugs.

• But point out that many people repeatedly abuse these non-addictive drugs because they enjoy the hallucinogenic effects they produce.

#### Methods of Ingestion of Hallucinogens

- The most common method of ingesting Hallucinogens is orally.
- Some Hallucinogens can also be smoked.
- Point out that some Hallucinogens such as LSD can be absorbed through the skin. Officers should make it a practice to wear protective gloves when handling any suspected drugs.
- Some users inject LSD.
- MDA can also be insufflated, or "snorted."

Solicit students' comments or questions on this overview of Hallucinogens.

#### B. Hands-On Practice

The effects of Hallucinogens vary widely, and are affected by the user's personality, mood and expectations, and by the surroundings in which the drug is taken.

Generally, Hallucinogens intensify whatever mood the user is in at the time the drug is taken.

- If the user is depressed, the drug will deepen the depression.
- If the user is feeling pleasant, the drug will heighten that feeling.
- If the user expects that the drug will help him or her achieve new insights or an expanded consciousness, the "trip" will seem to have that effect.

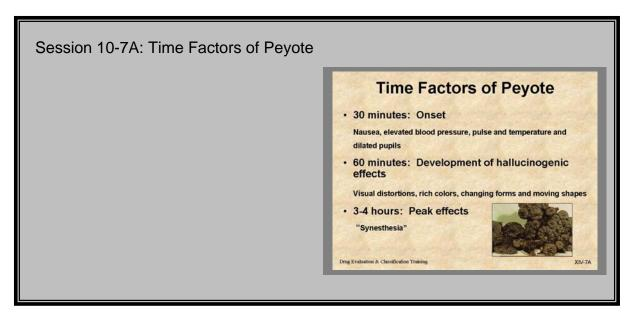
However, Hallucinogens also often uncover mental or emotional flaws that the user was unaware of possessing.

Therefore, many users who expect a positive experience with the drug will encounter instead the panic of a "bad trip."

The most common effect of the Hallucinogen is hallucination: the distorted perception of reality, often with a mixing of senses that makes it virtually impossible for the drug influenced user to function in the real world.

Solicit students' comments or questions on this overview of Hallucinogens.

### C. Onset and Duration of Effects

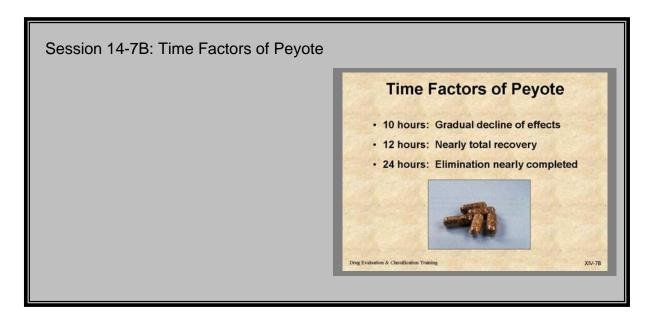


### Time Factors of Peyote

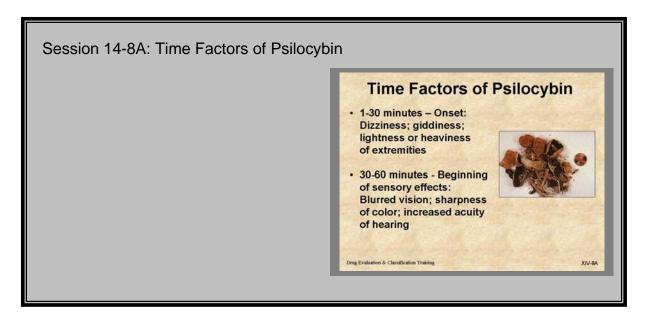
The time parameters associated with Hallucinogens vary from drug to drug.

The effects of Peyote (Mescaline) begin to be felt within approximately one-half hour after eating the cactus "buttons."

- 30 minutes: nausea, possibly leading to vomiting; mild rise in blood pressure, pulse, temperature and heart rate; pupils dilate.
- One hour: sensory changes begin; visual distortions accompanied by rich colors; objects take on new forms and begin to move; shapes "come alive."
- 3-4 hours: sensory changes reach their peak; synesthesia (mixing of senses) commonly occurs.



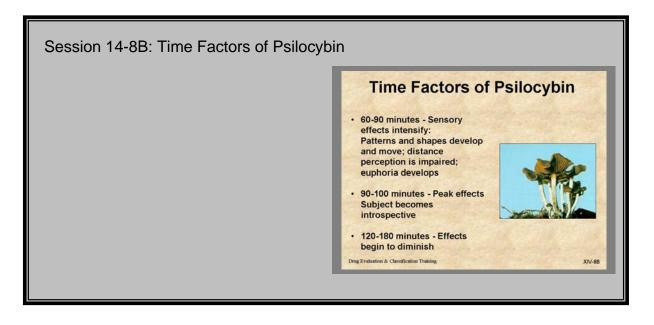
- 10 hours: gradual decline in effects.
- 12 hours: nearly total recovery from effects.
- $\bullet$   $\,$   $\,$  24 hours: approximately 87% of the Mescaline has been excreted from the body.



### Time Factors of Psilocybin

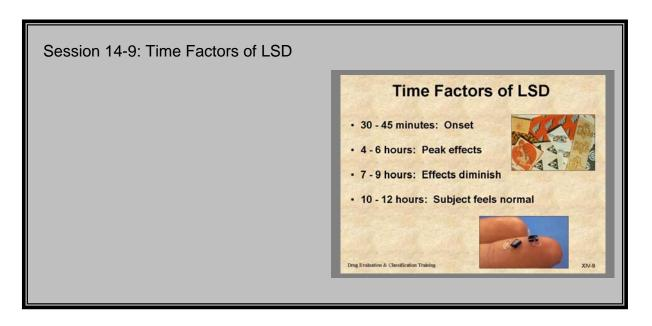
Psilocybin also begins to exert its effects within one-half hour.

- 1-30 minutes: dizziness, light headed feeling, giddiness; the extremities (hands, feet, etc.) may feel very light or very heavy.
- 30 60 minutes: vision blurs; colors become brighter, leave longer lasting after images; objects take on sharp visual definition; hearing becomes more acute.



• 60 – 90 minutes: color patterns and shapes start to develop; the surfaces of objects appear to develop waves and wave-like patterns; distance perception becomes impaired; feelings of euphoria develop.

- 90 100 minutes: body sensations increase, along with mental perceptions; user commonly becomes introspective.
- 120 180 minutes: effects start to diminish.



LSD's effects begin to be felt within 30 - 45 minutes.

- 30 45 minutes: blood pressure, pulse and temperature rise; pupils dilate; hair starts to stand on end (Piloerection); nausea, dizziness and headache development.
- 4-6 hours: effects reach their peak.
- 7-9 hours: effects diminish.
- 10-12 hours: user feels normal.

MDMA's effects usually begin within several minutes to a half hour if taken orally.

- Psychological effects include confusion, depression, anxiety and paranoia.
- The duration effects can last from 1-12 hours depending on dosage.

2CB's effects are dose related.

• Lower doses (5-15mg) produces enhanced sensual sensations and feelings of being "in one's body."

• At higher doses (15-30mg) it produces intense visual effects that includes moving objects with "trails" behind them and colors appearing from nowhere.

Onset and duration of effects of other Hallucinogens vary widely from about two hours to about 24 hours.

### D. Overdose Signs and Symptoms

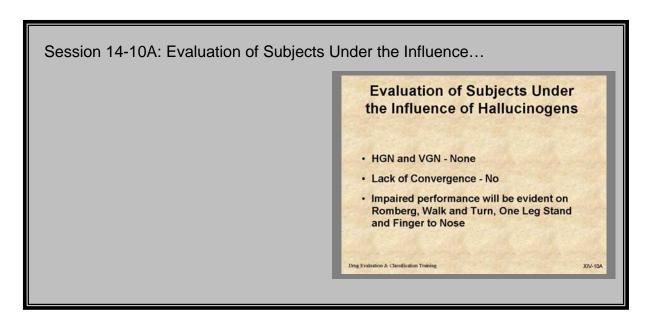
The most common danger of an overdose of Hallucinogen is an intense "bad trip," which can result in severe and sometimes permanent damage.

- It is unlikely that other Hallucinogens would directly result in death from overdoses.
- However, an overdose can be extremely dangerous and indirectly result in death.
- The extreme panic and agitation of a "bad trip" have been known to result in suicide, or in accidental death as the user attempts to flee the hallucinations.
- Sometimes Hallucinogens induce a perception of invulnerability in the user, leading to bizarre and very dangerous behavior, and death.
- Example: at least one LSD user was killed when he attempted to stop a train. Others have died from jumping off buildings believing they can fly.

Some evidence suggests that prolonged use of LSD may produce organic brain damage, leading to impaired memory, reduced attention span, mental confusion and impaired ability to deal with abstract concepts.

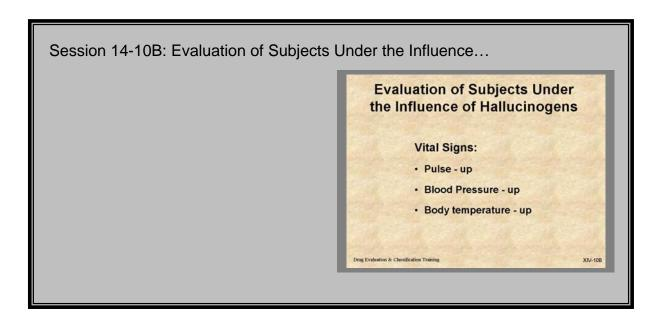
Solicit students' comments and questions concerning time factors.

### E. Expected Results of the Evaluation



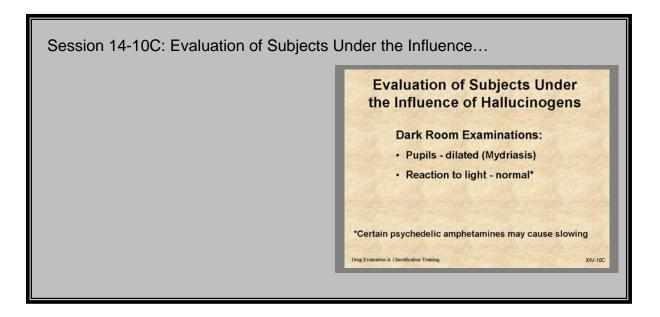
# Observable Evidence of Impairment

- Point out that some subjects under the influence of Hallucinogens may not be able to understand or complete the tests, especially if the subject is hallucinating.
- Neither Horizontal Gaze nor Vertical Gaze Nystagmus will be present.
- Lack of Convergence will not be evident.
- Performance on the Romberg balance test will be impaired, particularly in the subject's estimation of the passage of 30 seconds.
- Emphasize that DRE officers conducting evaluations on subjects under the influence of hallucinogens should be especially careful due to the bizarre and unpredictable behavior of these subjects.
- Performance on the Walk and Turn, One Leg Stand, and Finger to Nose tests will be markedly impaired due to the subject's severe visual distortion, impaired perception of distance and decreased muscle coordination.

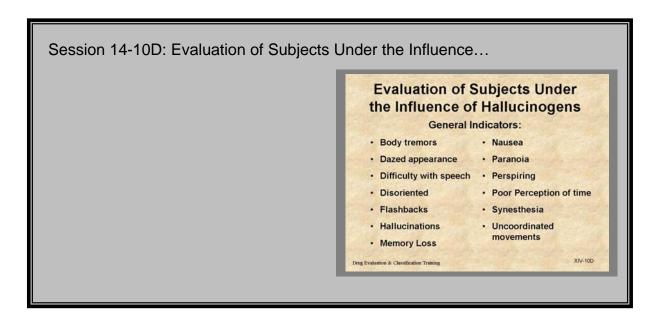


### Vital Signs

- Pulse will generally be up
- Blood pressure generally will be elevated
- Body temperature generally will be up




- Pupils generally will be dilated
- Reaction to light will usually be normal. Certain Psychedelic Amphetamines may cause slowing of the pupil's reaction to light.



### **General Indicators**

- body tremors
- dazed appearance
- difficulty with speech
- disoriented
- flashbacks
- hallucinations
- memory loss
- nausea
- paranoia
- perspiring
- piloerection (LSD)
- poor perception of time and distance
- synesthesia
- uncoordinated



### <u>Demonstrations</u>

Video Demonstrations.

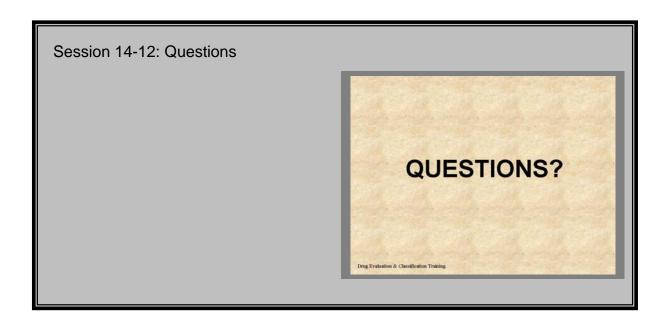
Show video of subject(s) under the influence of Hallucinogens. Relate behavior and observations to the Symptomatology Chart.

Point out that the one-page narrative in the example exemplars are not to be construed as the recommended or approved narrative report. The actual narrative report submitted by DREs will be more detailed.

### Drug Evaluations and Classification Exemplar Demonstrations

Refer students to the exemplars found at the end of Section XIV of their student manuals.

Relate the items noted on the exemplars to the Symptomatology Chart.



Solicit students' questions or comments concerning expected results of the evaluation of subjects under the influence of Hallucinogens.

#### TOPICS FOR STUDY

1. What does "synesthesia" mean?

A sensory perception disorder, in which an input via one sense is perceived by the brain as another sense. "Hearing" a phone ring and "seeing" the sound as a flash of light. Synesthesia sometimes occurs with persons under the influence of hallucinogens.

2. What is a "flashback"? What are the three types of "flashback"?

A flashback is a vivid recollection of a portion of an hallucinogenic experience. Essentially, it is a very intense daydream. There are three types: (1) emotional – feelings of panic, fear, etc.; (2) somatic – altered body sensations, tremors, dizziness, etc.; (3) perceptual – distortions of vision, hearing, smell, etc.

3. Name two naturally occurring Hallucinogens.

Peyote, Psilocybin, Nutmeg, Jimson Weed, Morning Glory seeds, and/ or Bufotenine

4. What is a "bad trip"?

An hallucination where the user becomes panic-stricken by what he/she is seeing or hearing, and may become uncontrollably excited, or even try to flee from the terror.

5. What does "psychotomimetic" mean?

Literally "mimicking psychosis," or "impersonating insanity." A drug is considered psychotomimetic if persons who are under the influence of the drug look and act insane while they are under the influence of that drug.

6. What is an "illusion"? What is a "delusion"?

An "illusion" is a false perception, i.e. a misrepresentation of what the senses are receiving. A "delusion" is a false belief.

7. What is the difference between "hallucinations" and "pseudo-hallucinations"?

The difference is that the user typically knows that what he/ she is seeing, hearing, smelling, etc. is not real, but is a product of the drug with a "pseudo-hallucinogen."

8. What is "piloerection"?

Literally, "hair standing up," or goose bumps. This condition of the skin is often observed in persons who are under the influence of LSD.

|   |                           | DF         | RUG II                             | NFI     | LUENC                              | E EVA              | LI  | JATION   |  |  |  |  |  |
|---|---------------------------|------------|------------------------------------|---------|------------------------------------|--------------------|---|--|--|--|--|--|--|
| Evaluator   | DRE # Rolling             |            |                                    | Log#    |                                    |                    | ANY LIAY SOCIETATION PROTECT                    |  |  |  |  |  |  |
| Sgt. Barry Dixson, Char<br>Recorder/Witness               | ves Co.                   |            | 8744 07-2<br>Crash: ⊠ None         |         |                                    |                    |   | Session XIV #1   |  |  |  |  |  |
| Tpr. Michael Champion<br>Arrestee's Name (Last, First,    |                           |            | ☐ Fatal                            | ☐ In    | jury   Prope                       | erty               |   |  | A STATE OF THE STA |  |  |  |  |
| Hoeckle, Rebecca S.                                       | Middle)                   |            | Date of B<br>9/23/6                |         | Sex<br>F                           |                    |   | sting Officer (Name, ID#)  Michael Champion, New Mexico SP #3238 |  |  |  |  |  |
| Date Examined / Time /Locati                              | ion                       |            | Breath Re                          |         |                                    | Refused [          | трт.  | ivilender Cha  | Chemical Tes   |  |  |  |  |
|   | Chaves Co. Jai            |            | Results: 0                         |         |                                    | ument #: 133       |   |  |  | sts refused  |  |  |  |
| Miranda Warning Given<br>Given By: Tpr. Champion          |                           | "Nothir    | g, I'm fas                         | •       | "I don't drink"                    |                    |   | How much?  | Time of last drink? N/A  |  |  |  |  |
| Time now/ Actual  | When did you la           |            |                                    |         | you sick or inj                    |                    | Are you diabetic or epileptic?                  |  |  |  |  |  |  |
| 7 pm / 2040 Do you take insulin?                          | Last night                | 6-7 hour   |                                    | ⊠ 1     | Yes No U                           | pset stoma         | ich   | ☐ Yes ☒ N<br>Are you under t                                     |  | -1110  |  |  |  |
| ☐ Yes ☑ No  |                           |            | Yes ⊠ N                            |         | ical defects?                      |                    |   | ☐ Yes ⊠ No   |  | ctor or dentist?   |  |  |  |
| Are you taking any medication  ☐ Yes ☒ No                 | n or drugs?               |            | Attitu                             |         | vn, distracte                      | d                  | Coordination:<br>Very poor, difficulty standing |  |  |  |  |  |  |
| Speech: Rapid, stuttering                                 | h Odor: So                |            |                                    | zu      | Face: Flushed                      |                    |   |  |  |  |  |  |  |
| Corrective Lenses: No                                     | Corrective Lenses:   None |            |                                    |         |                                    | va                 | B   | Blindness:   | Tracking:  |  |  |  |  |
| ☐ Glasses ☐ Contacts, i                                   |                           | ☐ Soft     | ☑ Normal ☐ Bloodshot               |         |                                    |                    |   | None ☐ Left  |  | ☑ Equal ☐ Unequal  |  |  |  |
| Pupil Size:   |                           |            | Vertical Ny ☐ Yes                  |         |                                    |                    |   | Able to follow stin  |  | Eyelids Normal Droopy  |  |  |  |
| Pulse and time  | HGN                       |            | Left I                             | Eye     | Right Eye                          |                    | Co  | nvergence  |  | ONE LEG STAND  |  |  |  |
| 1. 104 / 2040   | Lack of Sme<br>Maximum I  |            | -                                  | No      | No                                 | 1                  |   | 5  |  | ① ② ③  |  |  |  |
| 2. <u>112</u> / <u>2057</u><br>3. 104 / 2112              | Angle of On               |            |                                    | No      | No                                 | _                  |   |  | ′  | _  |  |  |  |
| 3. 104 / 2112<br>Romberg Balance                          | Walk and                  |            | LN                                 | one     | None                               |                    | Right eve Left eve                              |  | -  | OR LO  |  |  |  |
|   |                           |            |                                    |         | Cannot k                           | eep balance        | balance XXX                                     |  |  |  |  |  |  |
| Unable to stand   | 1/1                       | DE GE      |                                    | - 1     | Misses h<br>Steps off<br>Raises an | alking seel-toe    | 1 <sup>st</sup> Nine 2 <sup>nd</sup> 3          |  |  | Sways while balancing (1/0) Uses arms to balance (0/0) Hopping (0/0) Puts foot down (3/0) ppped for safety reasons |  |  |  |
| Internal clock  | Describe '                | Turn       | Actual steps taken  Cannot do test |         |                                    |                    |   | ain)   | `  | footwear: Leather sandals  |  |  |  |
| N/A estimated as 30 seconds                               | N/A                       |            | T avenue                           |         | Test sto                           | pped for safe      | ifety reasons                                   |  |  |  |  |  |  |
| Draw lines to s   | spots touched             |            | PUPIL                              | SIZE    | Room light 2.5 - 5.0               |                    |   | Direct<br>2.0 – 4.5  | Nasal area   | a:   |  |  |  |
|   |                           |            | Left                               | Eye     | 7.0                                | 8                  |   | 6.5  |  |  |  |  |  |
| B ((  | 1) 4                      |            | Dist                               | г.      |                                    |                    |   |  | Oral cavit<br>Clear  | ty:  |  |  |  |
|   | -16                       |            | Right                              | Lye     | 7.0                                | 8.5                |   | 6.5  | Cicai  |  |  |  |  |
| 2 7 31  | 10, N                     | 1          |                                    |         |                                    | RE                 | REBOUND DILATION                                |  |  | REACTION TO LIGHT:   |  |  |  |
|   | 1                         | 7          |                                    |         | RIGH                               | ΓARM               |   |  |  | FT ARM   |  |  |  |
| (1) X =   | X                         | 3/         |                                    |         | ~                                  |                    |   |  |  |  |  |  |  |
| (5)   |                           | 6          |                                    |         | -                                  | ,                  |   |  |  |  |  |  |  |
| 0,  | 1 2                       | -7         |                                    |         |                                    | 1                  | 3   |  | 1  |  |  |  |  |
|   |                           |            |                                    |         |                                    |                    | 9   |  | don't  |  |  |  |  |
|   |                           |            |                                    |         | (_                                 |                    |   |  |  |  |  |  |  |
| Di J  |                           |            | 4                                  | 4       |                                    |                    | _   |  | _  | $\sim$   |  |  |  |
| Blood pressure<br>148/104                                 | Temper<br>100             |            |                                    | 5       |                                    |                    |   |  |  |  |  |  |  |
| Muscle tone:  Normal   Flace                              |                           | Rigid      | Nothin                             | g obs   | served                             |                    |   |  |  |  |  |  |  |
| Comments: Rigidity in arms What drugs or medications have |                           | ? How      | much?                              |         |                                    | Tin                | ne of   | use? Where   | were the drugs   | s used? (Location)   |  |  |  |
| "My medium doesn't permit de<br>Date / Time of arrest:    |                           | N/A        |                                    | alueti  | on atast times                     | N/A                | A   | N/A  |  |  |  |  |  |
| 07/29/07 1930   | 2010                      | vas nouhed |                                    | aluatio | on start time:                     | Evaluation<br>2135 | com   | pletion time:  | Precinct/Statio  | on:  |  |  |  |
| Officer's Signature:                                      | 1 11 11 11                |            | DRE#                               | -       | Reviewed/app                       |                    | late:   |  |  |  |  |  |  |
| Opinion of Evaluator:                                     | Rule Out                  | Alcohol    | 8744                               |         |                                    | CNS Stimular       | nt Dissociative Anesthetic Inhalant             |  |  |  |  |  |  |
|   | ☐ Medical                 | CNS De     |                                    |         |                                    | Hallucinogen       |   |  |  |  |  |  |  |

Suspect: Hoeckle, Rebecca S.

- 1. **LOCATION:** The evaluation took place at the Chaves County Jail.
- 2. WITNESSES: The arresting officer, Trooper Michael Champion of the New Mexico State Police witnessed and recorded the evaluation.
- **3. BREATH ALCOHOL TEST:** Hoeckle's breath test was a 0.00%.
- **4. NOTIFICATION AND INTERVIEW OF THE ARRESTING OFFICER:** Writer was contacted by Trooper Champion and requested to conduct a drug evaluation on Hoeckle. Writer contacted Trooper Champion at the jail where he advised that he had found the suspect stopped at a green light in downtown Roswell. When contacted, the suspect appeared dazed and disoriented. She pointed to the traffic light and told Trooper Champion that "God is light and the light is God." She was unable to perform the roadside SFST's and was arrested for DUI.
- **5. INITIAL OBSERVATION OF SUSPECT:** The suspect was seated next to the Intoxilyzer and was staring straight ahead. She slowly turned and asked "Are you God?" Writer replied by giving her my name and asking for consent to conduct a drug evaluation on her. She replied, "The gods sent you therefore you must be good." Her speech was rapid and she stuttered slightly.
- **6. MEDICAL PROBLEMS AND TREATMENT:** The suspect indicated that she had an upset stomach and was not feeling good.
- 7. PSYCHOPHYSICAL TESTS: The suspect was unable to stand without assistance. It was necessary to terminate the Romberg Balance, Walk and Turn and One Leg Stand tests for her safety. The Finger to Nose test was conducted while she was seated. She missed the tip of her nose on all six attempts.
- **8. CLINICAL INDICATORS:** The suspect's pupils were dilated in two of the lighting levels. Her pulse, blood pressure and temperature were above the normal ranges.
- 9. SIGNS OF INGESTION: The suspect's breath was sour smelling and was rancid.
- 10. SUSPECT'S STATEMENTS: The suspect stated she was fasting for religious reasons and that her medium forbids the use of alcohol and drugs. She further stated that her religious leader is a man "whose body is of fire and air and whose spirit is of light." She also indicated that she had just attended a service conducted by the medium.
- 11. DRE'S OPINION: In my opinion Hoeckle is under the influence of a Hallucinogen and unable to operate a vehicle safely.
- 12. TOXICOLOGICAL SAMPLE: The suspect provided a urine sample.
- 13. MISCELLANEOUS:

Rev. 3/08

|  |  | DR  | UG II                                  | NFL                                   | UEN          | CE EV                                   | AL                 | UA                                     | TION                                   |                             |                           |  |  |  |
|--|--|---|--|---------------------------------------|--------------|---|--------------------|--|--|-----------------------------|---------------------------|--|--|--|
| Evaluator  |  | 1975  | DRE # Rolling Log #<br>007401 05-07-09 |                                       |              |   | Session XIV #2     |  |  |                             |                           |  |  |  |
| Sergeant Allan Kolak, C                          | Coral Gables P   | .D.   | Crash: None (                          |                                       |              |   |                    | Case # 04-DRE-0123                     |  |                             |                           |  |  |  |
| Kyle Clark, IPTM                                 |  |   | ☐ Fatal                                | ☐ Fatal ☐ Injury ☐ Property           |              |   |                    |  | Arresting Officer (Name, ID#)          |                             |                           |  |  |  |
| Arrestee's Name (Last, First,                    | Middle)  |   | 7/18/8                                 | G621/2/17/1                           | Sex<br>F     | Race<br>W                               |                    |  | Darrel Keh                             |                             | Co S O                    |  |  |  |
| Warburton, Cindy T.  Date Examined / Time /Locat | ion  | _   | Breath Re                              |                                       |              | st Refused                              |                    | cpury                                  |  |                             |                           |  |  |  |
| 05/10/07 2300                                    | Naples   | J.C.  | Results:                               |                                       |              | strument #:                             |                    |  |  |                             |                           |  |  |  |
| Miranda Warning Given                            | ⊠ Yes  | What hav  | e you eater                            | today                                 | ? When?      | What hav                                | e you              | been o                                 | drinking? H                            | Time of last drink?         |                           |  |  |  |
| Given By: Dpty. Kehne                            | □ No   | Spaghe  |  |                                       | lunch        | Nothin                                  | g                  |  |  |                             |                           |  |  |  |
| Time now/ Actual                                 | When did you la  |   |  |                                       | you sick or  |   |                    | Are you diabetic or epileptic?         |  |                             |                           |  |  |  |
| 7:00 PM/2310                                     | Yesterday  |   | nrs.                                   | -                                     |              | "I feel ho                              | t."                |  | Yes ⊠ No<br>re you under the           | e care of a doc             | tor or dentist?           |  |  |  |
| Do you take insulin?  ☐ Yes ⋈ No                 |  |   | ou have any<br>Yes ⊠ N                 |                                       | cai defects  |   |                    |  | Yes ⊠ No                               | care of a doc               | nor or denust:            |  |  |  |
| Are you taking any medicatio                     | n or drugs?  |   | Attit                                  | ude:                                  |              |   |                    |  | 100 2110                               | Coordination                | E .                       |  |  |  |
| ☐ Yes ⊠ No                                       |  |   |  | Distracted, paranoid                  |              |   |                    |  | Poor, staggering                       |                             |                           |  |  |  |
| Speech: Rambling, incohe                         | rent at times  | Breat   | h Odor: No                             | Odor: Normal                          |              |   |                    |  | Face: Perspiring                       |                             |                           |  |  |  |
| Corrective Lenses: No                            |  |   | Eves:                                  | Eyes: Reddened Conjunctiva            |              |   |                    |  | Blindness: Tracking:                   |                             |                           |  |  |  |
| Glasses Contacts,                                | THE PARTY OF THE P | ☐ Soft  | ⊠ Nom                                  | ☑ Normal ☐ Bloodshot ☐ Watery         |              |   |                    |  | None   Left                            | F3420 CARD                  | ☑ Equal ☐ Unequal         |  |  |  |
| Pupil Size:                                      |  |   |  | Vertical Nystagmus                    |              |   |                    |  | to follow stim                         |                             | Eyelids Normal            |  |  |  |
| ☐ Unequal (e                                     |  |   | 17.6                                   | Care                                  | ☐ Yes        |   |                    |  | ⊠ Yes □ N                              | 18                          | ONE LEG STAND 31          |  |  |  |
| Pulse and time                                   | HGN  |   | Left                                   | Eye                                   | Right E      | ye                                      |                    | Conve                                  | ergence                                | 10                          | ONE LEG STAND 31          |  |  |  |
| 1. 112 / 2314                                    | Lack of Sme  | WEST OF THE PERSON OF STREET  | t ]                                    | No No                                 |              |   |                    |  | (2)(7)                                 |                             |                           |  |  |  |
| <b>2.</b> 116 / 2325                             | Maximum I  |   |  | No No                                 |              |   |                    |  |  |                             |                           |  |  |  |
| 3. 116 / 2340                                    | Angle of Or  |   | _ N                                    | one                                   | Nor          | ne                                      | Righ               | t eve                                  | Left eve                               | -                           | $\mathbb{R}$ $\mathbb{L}$ |  |  |  |
| Romberg Balance                                  | Walk and   | M M   | M S                                    | М                                     | Cann         | ot keep balan                           | ce _               | XX                                     |  | _                           |                           |  |  |  |
| 0" 0" 3" 3"                                      | 1  | ΪÏ  | l i                                    | 1 1                                   | Start        | s too soon                              | X                  |  |  |                             | •                         |  |  |  |
| 00   | (2)  | D 000   | 1                                      | NE                                    | <u>ت ا</u>   | 100 30011                               |                    | I P                                    |  |                             |                           |  |  |  |
|  |  | •   | ~~~                                    | Stops walking                         |              |   |                    |  | 1" Nine 2" Nine                        |                             |                           |  |  |  |
|  | CO Sec   | LOCE T-   |  | Misses heel-toe                       |              |   |                    |  | XX X \ \ \ \ \ \ \ \ \ \ \ \ \ \ \ \ \ |                             |                           |  |  |  |
|  | 1 !  | 1 1 1   |  |                                       |              |   | XXX XXX    Hopping |  |  |                             |                           |  |  |  |
|  |  | M   | S M                                    |                                       |              |   |                    |  | ⊠ Puts foot down (1/1)                 |                             |                           |  |  |  |
| / /\   | Leg treme  | ors   |  |                                       |              | s arms                                  |                    | onstan                                 | nt constant                            | I on trop                   | mara                      |  |  |  |
|  | Leg trem   | 013   |  |                                       | Actu         | al steps taken                          |                    | 9                                      | 8                                      | Leg trer                    | T. (1/24/2007)            |  |  |  |
| Internal clock                                   | Describe   |   |  | Cannot do test                        |              |   |                    |  | (explain) Type of footwear:            |                             |                           |  |  |  |
| 10 estimated as 30 seconds                       |  |   | nearly fel                             | nearly fell N/A PUPIL SIZE Room light |              |   |                    | ess                                    | Direct                                 | Sandals<br>Nasal area:      |                           |  |  |  |
| Draw lines to                                    | spots touched  | 1   | rorn                                   | JOILE                                 | 2.5 -        |   |                    |  | 2.0 - 4.5                              | Clear                       |                           |  |  |  |
|  |  |   | Left                                   | Eye                                   | 6.           | 0                                       | 9.0                | )                                      | 5.5                                    |                             |                           |  |  |  |
| R (/   | 1)   | <b>A</b>  |  |                                       |              |   |                    |  |  | Oral cavit                  | ty:                       |  |  |  |
|  | ₹// =  |   | Righ                                   | t Eye                                 | 6.0          |   | 9.0                |  | 5.5 Clear                              |                             | r                         |  |  |  |
| No   | SA   |   |  |                                       |              |   |                    |  |  |                             | I may converse a verse    |  |  |  |
| 2701 31  | KI KI  | 1   |  | R                                     |              |   |                    |  | D DILATION  ☐ Yes                      |                             | REACTION TO LIGHT: Normal |  |  |  |
| 0  | D 2  | <u> </u>  |  | RIGHT ARM                             |              |   |                    |  | _ 103 M                                |                             |                           |  |  |  |
| 4  |  | 3   |  |                                       | KIG          | III ARI                                 | 1                  | LEFT ARM                               |  |                             |                           |  |  |  |
|  | 1  | ^   |  | E                                     | 2            |   | 7                  |  |  | -                           |                           |  |  |  |
| (5)  | 117  | 78  |  | 2                                     |              |   | -                  |  |  |                             |                           |  |  |  |
| Onanad har ayes                                  | _  |   |  |                                       |              |   | 2                  | 3                                      |  |                             |                           |  |  |  |
| Opened her eyes.                                 |  |   |  |                                       |              | -/                                      |                    | 3                                      |  | -                           |                           |  |  |  |
|  |  |   |  |                                       | (            |   |                    |  |  |                             |                           |  |  |  |
|  |  |   |  |                                       | $\leq$       |   | _                  |  | -                                      | >                           |                           |  |  |  |
| Blood pressure                                   |  | erature   |  | •                                     | 5            |   |                    |  |  |                             |                           |  |  |  |
| 150/102  | 99   | 9.8   | -                                      |                                       |              |   |                    | _ 6.53                                 | - T                                    |                             | 7                         |  |  |  |
| Muscle tone:                                     | ecid   | ⊠ Rigid   | Nothi                                  | ng ob                                 | served       |   |                    |  |  |                             |                           |  |  |  |
| Comments:  | 1  | 0   17  | my my al-0                             |                                       |              |   | Time               | e of use                               | u? Whore                               | were the drug               | gs used? (Location)       |  |  |  |
| What drugs or medications h Nothing              | ave you been usir  | ig? Ho  | w much?                                |                                       |              |   | N/A                |  | No ans                                 |                             | go useur (Location)       |  |  |  |
| Date / Time of arrest:                           | Time DRE   |   | d: E                                   |                                       | on start tim | 100000000000000000000000000000000000000 | ation              |  | etion time:                            | Precinct/Station<br>Traffic | on:                       |  |  |  |
| 05/10/07 2230                                    | 2240   |   |  | 300                                   | n .          | 2355                                    |                    |  |  |                             |                           |  |  |  |
| Officer's Signature:                             |  |   | DRE #                                  |                                       | Reviewed     | l/approved l                            | by / da            | ate:                                   |  |                             |                           |  |  |  |
| Opinion of Evaluator:                            | ☐ Rule Out   | ☐ Alcoh   |  |                                       |              | ☐ CNS St                                | imulan             | ulant Dissociative Anesthetic Inhalant |  |                             |                           |  |  |  |
|  | ☐ Medical  | A THE STATE OF STATE | Depressant                             |                                       |              | ⊠ Hallucii                              |                    |  | ☐ Narcotic                             |                             | ☐ Cannabis                |  |  |  |
|  | -  |   |  |                                       |              |   |                    |  |  |                             | Revised. 06/07            |  |  |  |

Suspect: Warburton, Cindy T.

- 1. **LOCATION:** The evaluation was conducted at the Naples Jail Center.
- 2. WITNESSES: DRE State Coordinator, Kyle Clark witnessed and recorded the evaluation.
- **3. BREATH ALCOHOL TEST:** Warburton's breath test was 0.00%.
- 4. NOTIFICATION AND INTERVIEW OF THE ARRESTING OFFICER: The writer was on-duty when informed by dispatch that Deputy Kehne was requesting a drug evaluation. Writer contacted Deputy Kehne at the Jail Center where he advised the suspect had been arrested after driving along the gravel shoulder of Beach Road passing other vehicles. According to Deputy Kehne, the suspect pointed to his baton and shouted "Look out, there's a big snake hanging from your belt!" She was very paranoid acting and also claimed that the overhead lights on the patrol car were bleeding into her eyes and skin.
- 5. INITIAL OBSERVATION OF SUSPECT: Writer first observed the suspect sitting in the interview room. She appeared paranoid and disoriented. At one point she pointed to the clock on the wall and shouted, "Keep that off me, keep it away from me!"
- **6. MEDICAL PROBLEMS AND TREATMENT:** None observed and none stated.
- 7. PSYCHOPHYSICAL TESTS: Romberg Balance: Suspect swayed approximately 3" side to side and estimated 30 seconds in 10 seconds. Walk & Turn: Suspect started walking too soon, lost her balance during the instructions, missed heel to toe, stopped walking, stepped off the line, raised her arms, staggered while turning and only took eight steps on the return. One Leg Stand: Suspect swayed, raised her arms, and put her foot down. Finger to Nose: Suspect missed the tip of her nose on each attempt. She also opened her eyes and shouted, "I can't feel my face!" "My face is missing!"
- **8. CLINICAL INDICATORS:** The suspect's pulse, blood pressure and temperature were above the normal ranges. The suspect's pupils were dilated.
- 9. SIGNS OF INGESTION: None observed.
- 10. SUSPECT'S STATEMENTS: The suspect stated that she felt hot and denied drug use.
- 11. **DRE'S OPINION:** In my opinion Warburton is under the influence of a Hallucinogen and unable to operate a vehicle safely.
- **12. TOXICOLOGICAL SAMPLE:** The suspect provided a blood sample.
- 13. MISCELLANEOUS: The suspect was wearing an "XTC" tee-shirt.

Rev. 03/08

|  |  | DF   |  |  |  |   | LU   | JATION  |  |   |  |  |  |
|--|--|--|--|--|--|---|--|---|--|---|--|--|--|
| Evaluator  | m D.D  |  | DRE  | #  | Rolling L  | ng Log#   |  |   |  |   |  |  |  |
| Officer David Rencken Recorder/Witness   |  |  | 005308 2007<br>Crash: ⊠ None                   |  |  |   |  |   | Session XIV #3   |   |  |  |  |
| Tim Gaffney, Phoenix   | P.D.   |  | ☐ Fatal ☐ Injury ☐ Pro                         |  |  |   | Let Court  | Case # 07-001428  |  |   |  |  |  |
| Arrestee's Name (Last, First,  | Middle)  |  | Date of I                                      |  | Sex  |   |  | ting Officer (Nan   |  | D.D. #0046  |  |  |  |
| Buchanan, Lew B.  Date Examined / Time /Local  | tion   |  | 6/19/<br>Breath R                              |  | M Test   | B Refused □   |  | cer Terry McC   |  | arthy, Tucson P.D. #8846 Chemical Test: Urine □ Blood ⊠                                       |  |  |  |
| 01-25-07 0115  | Central Test                                     | ting   | Results:                                       |  |  | iment #: 10   |  |   |  | al Test: Urine ☐ Blood ☒ t or tests refused ☐   |  |  |  |
| Miranda Warning Given  | ☐ Yes  |  | e you eaten today? When?                       |  |  | What have you   |  | en drinking?  | How much?  |   |  |  |  |
| Given By: D. Gregory   | ☐ No   | Pizza  | about  |  |  | Beer  | Z<br>Territoria  |   | wo   | 8pm   |  |  |  |
| Time now/ Actual   | When did you la                                  |  | ow long  |  | ou sick or inju  |   | Are you diabetic or epileptic?   |   |  |   |  |  |  |
| 10pm/ 0125   | Last night                                       | 3 hrs.   |  | 1  | es 🗆 No I  | might throw   | up   | ☐ Yes ☒ N   |  |   |  |  |  |
| Do you take insulin?  ☐ Yes ⋈ No   |  |  | ou have any<br>Yes ⊠ l                         |  | al defects?  |   |  | Are you under to  ☐ Yes ☑ No                                  |  | doctor or dentist?  |  |  |  |
| Are you taking any medication  | on or drugs?                                     |  | Attit  |  |  |   |  | I Tes MIN   | Coordina   | tion:   |  |  |  |
| ☐ Yes ⊠ No   | Withdrawn/cooperative                            |  |  |  |  | Very poor - staggering  |  |   |  |   |  |  |  |
| Speech: Difficulty in speaki   | Odor: Normal                                     |  |  |  |  | ace: Dazed, pers  |  |   |  |   |  |  |  |
| Corrective Lenses: No  | one  | _  | Eyes:  | Redden                                     | ed Conjunctiv  | /a  | В  | lindness:   |  | Tracking:   |  |  |  |
| ☐ Glasses ☐ Contacts,  |  | ☐ Soft   |  | ☐ Normal ☐ Bloodshot                       |  |   | D  | None Left   |  | ⊠ Equal □ Unequal   |  |  |  |
| Pupil Size: 🛭 Equal  | 1000   |  | Vertical Ny                                    |  |  |   |  | ble to follow stin  |  | Eyelids Normal  |  |  |  |
| Unequal (c   | explain) HGN                                     |  | 1.7-63   | Erre                                       | ☐ Yes ☒  | No  |  | ☑ Yes ☐ 1   | No   | ☐ Droopy  |  |  |  |
|  | 10000000000000000000000000000000000000           |  | Left   | Lye  | Right Eye  |   | Cor  | nvergence   |  | ONE LEG STAND   |  |  |  |
| 1. <u>116</u> / <u>0130</u>  | Lack of Sme                                      |  | 1  | No   | No   | 1 /   |  |   |  | Dara  |  |  |  |
| 2. 112 / 0147  | Maximum I  |  | No   |  | No   | 1   | _  |   | '  |   |  |  |  |
| 3. 104 / 0200<br>Romberg Balance   | Angle of On<br>Walk and                          |  | l N  | one  | None   | R   | Right eve Left eve   |   | _  |   |  |  |  |
| _  | vv alk alid                                      | ram test   |  |  | Cannot ke  | eep balance   | X  | XX  |  |   |  |  |  |
| 3" 3" 3" 3"  |  |  |  |  | Starts too   | soon  |  |   |  | •   |  |  |  |
|  | (D)  | (DO)   | (4) (D)  | DE   | D  | -   | 1011   | e and see   | L R  | L R   |  |  |  |
| $\varphi \varphi$  | 1  | 167 EV   | TEVET  | Stops walking I" Nine 2 <sup>nd</sup> Nine |  |   |  |   |  | □ Sways while balancing (1/0)   |  |  |  |
|  | at the   | I WILLIAM  | THE WAY  | 27 100                                     | Misses he  | eel-toe   | $\overline{}$  |   |  | Uses arms to balance (0/0)  |  |  |  |
|  |  |  |  |  | Steps off  |   |  |   |  | Hopping (0/0)   |  |  |  |
|  |  | 1.0  | c .  |  | Raises an  | _   |  | _   |  | Puts foot down (3/0)  |  |  |  |
|  | Test stopp                                       | ned for sa   |  | one-                                       |  |   |  |   |  |   |  |  |  |
|  |  |  |  | 0113-                                      |  |   |  | -   | Stopp  | ped test for safety reasons   |  |  |  |
| Internal clock   | could not  | maintain   |  | 0113-                                      | Actual sto   | eps taken   |  |   |  | ped test for safety reasons   |  |  |  |
| Internal clock<br>35 estimated as 30 second  | could not  Describe                              | maintain<br>Turn                                   |  | 0113-                                      | Actual sto   | t do test (   |  |   | Type   | of footwear:  |  |  |  |
|  | could not  Describe                              | maintain<br>Turn                                   |  |  | Canno Stepped  | t do test ( off line 3 ti t Dark  | mes d  | Direct  | Type   | of footwear:  |  |  |  |
| 35 estimated as 30 second  | could not  Describe                              | maintain<br>Turn                                   | PUPIL  | SIZE                                       | Canno Stepped Room ligh 2.5 – 5.0                          | t do test ( off line 3 ti t Dark 5.0 -                                  | mes d<br>mess<br>- 8.5   | Direct<br>2.0 – 4.5   | Type o   | of footwear:  |  |  |  |
| 35 estimated as 30 second  | could not  Describe                              | maintain<br>Turn                                   | balance  | SIZE                                       | Canno Stepped  | t do test ( off line 3 ti t Dark  | mes d<br>mess<br>- 8.5   | Direct  | Type o<br>Runni<br>Nasal<br>Clear  | of footwear:<br>ing shoes<br>area:  |  |  |  |
| 35 estimated as 30 second  | could not  Describe                              | maintain<br>Turn                                   | PUPIL Left                                     | SIZE                                       | Cannor Stepped Room light 2.5 - 5.0 6.5                    | t do test ( off line 3 ti t Dark 5.0- 9.                                | mes d<br>mess<br>- 8.5   | Direct<br>2.0 – 4.5<br>6.0                                    | Type o<br>Runni<br>Nasal   | of footwear:<br>ing shoes<br>area:  |  |  |  |
| 35 estimated as 30 second  | could not  Describe                              | maintain<br>Turn                                   | PUPIL  | SIZE                                       | Canno Stepped Room ligh 2.5 – 5.0                          | t do test ( off line 3 ti t Dark 5.0 -                                  | mes d<br>mess<br>- 8.5   | Direct<br>2.0 – 4.5   | Type of Runni Nasal Clear Oral c   | of footwear:<br>ing shoes<br>area:  |  |  |  |
| 35 estimated as 30 second  | could not  Describe                              | maintain<br>Turn                                   | PUPIL Left                                     | SIZE                                       | Cannor Stepped Room light 2.5 - 5.0 6.5                    | t do test ( off line 3 ti t Dark 5.0 - 9.                               | mes d<br>mess<br>- 8.5<br>0  | Direct   2.0 - 4.5   6.0   6.0   ND DILATION                  | Type of Runni Nasal Clear Oral c Clear   | of footwear:<br>ing shoes<br>area:  |  |  |  |
| 35 estimated as 30 second  | could not  Describe                              | maintain<br>Turn                                   | PUPIL Left                                     | SIZE                                       | Canno   Stepped   Room light   2.5 - 5.0   6.5             | t do test ( off line 3 ti t Dark 5.0 - 9.                               | mes d<br>mess<br>- 8.5<br>0  | Direct<br>  2.0 - 4.5<br>  6.0                                | Type of Runni Nasal Clear Oral c Clear   | of footwear: ing shoes area: eavity:  REACTION TO LIGHT: Normal                               |  |  |  |
| 35 estimated as 30 second  | could not  Describe                              | maintain<br>Turn                                   | PUPIL Left                                     | SIZE                                       | Cannor Stepped Room light 2.5 - 5.0 6.5                    | t do test ( off line 3 ti t Dark 5.0 - 9.                               | mes d<br>mess<br>- 8.5<br>0  | Direct   2.0 - 4.5   6.0   6.0   ND DILATION                  | Type of Runni Nasal Clear Oral c Clear   | of footwear: ing shoes area: avity:  REACTION TO LIGHT:                                       |  |  |  |
| 35 estimated as 30 second  | could not  Describe                              | maintain<br>Turn                                   | PUPIL Left                                     | SIZE                                       | Canno   Stepped   Room light   2.5 - 5.0   6.5             | ops taken  t do test ( off line 3 ti t Dark 5.0- 9.                     | mes d<br>mess<br>- 8.5<br>0  | Direct   2.0 - 4.5   6.0   6.0   ND DILATION                  | Type of Runni Nasal Clear Oral c Clear   | of footwear: ing shoes area: eavity:  REACTION TO LIGHT: Normal                               |  |  |  |
| 35 estimated as 30 second  | could not  Describe                              | maintain<br>Turn                                   | PUPIL Left                                     | SIZE                                       | Canno   Stepped   Room light   2.5 - 5.0   6.5             | t do test ( off line 3 ti t Dark 5.0 - 9.                               | mes d<br>mess<br>- 8.5<br>0  | Direct   2.0 - 4.5   6.0   6.0   ND DILATION                  | Type of Runni Nasal Clear Oral c Clear   | of footwear: ing shoes area: eavity:  REACTION TO LIGHT: Normal                               |  |  |  |
| 35 estimated as 30 second  | could not  Describe                              | maintain<br>Turn                                   | PUPIL Left                                     | SIZE                                       | Canno   Stepped   Room light   2.5 - 5.0   6.5             | ops taken  t do test ( off line 3 ti t Dark 5.0- 9.                     | mes d<br>mess<br>- 8.5<br>0  | Direct   2.0 - 4.5   6.0   6.0   ND DILATION                  | Type of Runni Nasal Clear Oral c Clear   | of footwear: ing shoes area: eavity:  REACTION TO LIGHT: Normal                               |  |  |  |
| 35 estimated as 30 second  | could not  Describe                              | maintain<br>Turn                                   | PUPIL Left                                     | SIZE                                       | Canno   Stepped   Room light   2.5 - 5.0   6.5             | ops taken  t do test ( off line 3 ti t Dark 5.0- 9.                     | mes d<br>mess<br>- 8.5<br>0  | Direct   2.0 - 4.5   6.0   6.0   ND DILATION                  | Type of Runni Nasal Clear Oral c Clear   | of footwear: ing shoes area: eavity:  REACTION TO LIGHT: Normal                               |  |  |  |
| 35 estimated as 30 second  | could not  Describe                              | maintain<br>Turn                                   | PUPIL Left                                     | SIZE                                       | Canno   Stepped   Room light   2.5 - 5.0   6.5             | ops taken  t do test ( off line 3 ti t Dark 5.0- 9.                     | mes d<br>mess<br>- 8.5<br>0  | Direct   2.0 - 4.5   6.0   6.0   ND DILATION                  | Type of Runni Nasal Clear Oral c Clear   | of footwear: ing shoes area: eavity:  REACTION TO LIGHT: Normal                               |  |  |  |
| B P P P P P P P P P P P P P P P P P P P  | could not Describe N/A spots touched             | maintain Turn  1 1 1 1 1 1 1 1 1 1 1 1 1 1 1 1 1 1 | PUPIL Left                                     | SIZE                                       | Canno   Stepped   Room light   2.5 - 5.0   6.5             | ops taken  t do test ( off line 3 ti t Dark 5.0- 9.                     | mes d<br>mess<br>- 8.5<br>0  | Direct   2.0 - 4.5   6.0   6.0   ND DILATION                  | Type of Runni Nasal Clear Oral c Clear   | of footwear: ing shoes area: eavity:  REACTION TO LIGHT: Normal                               |  |  |  |
| Draw lines to  Blood pressure  | could not Describe N/A spots touched  Temper     | maintain Turn  1 1 3 6                             | PUPIL Left                                     | SIZE                                       | Canno   Stepped   Room light   2.5 - 5.0   6.5             | ops taken  t do test ( off line 3 ti t Dark 5.0- 9.                     | mes d<br>mess<br>- 8.5<br>0  | Direct   2.0 - 4.5   6.0   6.0   ND DILATION                  | Type of Runni Nasal Clear Oral c Clear   | of footwear: ing shoes area: eavity:  REACTION TO LIGHT: Normal                               |  |  |  |
| Blood pressure 146/102   | could not Describe N/A spots touched             | maintain Turn  1 1 3 6                             | PUPIL Left                                     | SIZE                                       | Canno   Stepped   Room light   2.5 - 5.0   6.5             | ops taken  t do test ( off line 3 ti t Dark 5.0- 9.                     | kness d kness - 8.5 0 0  | birect 2.0 - 4.5 6.0 6.0 ND DILATION Yes                      | Type of Runni Nasal Clear Oral c Clear   | of footwear: ing shoes area: eavity:  REACTION TO LIGHT: Normal                               |  |  |  |
| Blood pressure  146/102  Muscle tone:  | could not Describe N/A spots touched  Temper 100 | maintain Turn  1 1 3 6                             | PUPIL Left                                     | SIZE                                       | Canno   Stepped   Room light   2.5 - 5.0   6.5             | ops taken  t do test ( off line 3 ti t Dark 5.0- 9.                     | kness d kness - 8.5 0 0  | Direct   2.0 - 4.5   6.0   6.0   ND DILATION                  | Type of Runni Nasal Clear Oral c Clear   | of footwear: ing shoes area: eavity:  REACTION TO LIGHT: Normal                               |  |  |  |
| Blood pressure 146/102  Muscle tone: Normal   Flace  | Temper 100                                       | maintain Turn  1 1 3 6 cature 0.5                  | PUPIL Left Right                               | SIZE                                       | Canno   Stepped   Room light   2.5 - 5.0   6.5             | ops taken  t do test ( off line 3 ti d Dark 5.0- 9.  RE                 | N N N N N N N N N N N N N N N N N N N  | Interior instruction Direct 2.0 - 4.5 6.0 6.0 ND DILATION Yes | Type of Runni Nasal Clear Oral of Clear  | of footwear: ing shoes area:  REACTION TO LIGHT: Normal FT ARM                                |  |  |  |
| Blood pressure  146/102  Muscle tone:  Normal   Flace  Tomments: Arms, neck, face  Nothing   | Temper 100                                       | maintain Turn  1 3 6 cature 0.5 3 Rigid g? How     | PUPIL Left                                     | SIZE                                       | Canno   Stepped   Room light   2.5 - 5.0   6.5             | t do test ( off line 3 ti d Dark 5.0- 9. RE                             | kness d kness - 8.5 0 0  | Nothing observ  | Type of Runnin Nasal Clear Oral of Clear Ora | of footwear: ing shoes area: eavity:  REACTION TO LIGHT: Normal                               |  |  |  |
| Blood pressure  146/102  Muscle tone:  Normal   Flace comments: Arms, neck, face what drugs or medications has Nothing Onte / Time of arrest:                                    | Temper 100                                       | maintain Turn  1 3 6  rature 0.5  Rigid  g? How No | PUPIL Left Right                               | Eye Eye                                    | Canno   Stepped   Room light   2.5 - 5.0   6.5             | ps taken  t do test ( off line 3 ti off line 3 ti off S.0- 9.  RE  TARM | No. 10 mes of or answer  | Nothing observ  | Type of Runnin Nasal Clear Oral of Clear Ora | of footwear: ing shoes area:  avity:  REACTION TO LIGHT: Normal  PT ARM  ugs used? (Location) |  |  |  |
| Blood pressure  146/102  Muscle tone:  Normal   Flace Comments: Arms, neck, face What drugs or medications has Nothing Date / Time of arrest:  11/25/07 0055                     | Temper 100                                       | maintain Turn  1 3 6  rature 0.5  Rigid  g? How No | PUPIL Left Right  / much? answer  Ev 01        | Eye Eye at Eye                             | Actual sto Canno's Stepped Room light 2.5 - 5.0 6.5  RIGHT | t do test ( off line 3 ti d Dark 5.0- 9.  RE                            | Ness de Servicio de la Companya de l | Nothing observer wer Refus                                    | Type of Runnin Nasal Clear Oral c Clear oral | of footwear: ing shoes area:  avity:  REACTION TO LIGHT: Normal  PT ARM  ugs used? (Location) |  |  |  |
| Blood pressure  146/102  Muscle tone:   Normal   Flace Comments: Arms, neck, face What drugs or medications ha Nothing Date / Time of arrest:   1/25/07   0055                   | Temper 100                                       | maintain Turn  1 3 6  rature 0.5  Rigid  g? How No | PUPIL Left Right  r much? answer  Upic DRE #   | Eye Eye Faluation  115                     | Cannov Stepped Room light 2.5 - 5.0 6.5 RIGHT              | t do test ( off line 3 ti d Dark 5.0- 9.  RE                            | Ness de Servicio de la Companya de l | Nothing observer wer Refus                                    | Type of Runnin Nasal Clear Oral c Clear oral | of footwear: ing shoes area:  avity:  REACTION TO LIGHT: Normal  PT ARM  ugs used? (Location) |  |  |  |
| Blood pressure 146/102  Muscle tone: Normal   Flace Comments: Arms. neck. face What drugs or medications ha Nothing Date / Time of arrest: Dolf/25/07 0055 Difficer's Signature: | Temper 100                                       | maintain Turn  1 3 6  rature 0.5  Rigid  g? How No | PUPIL Left Right  r much? answer  DRE # 005306 | Eye Eye Faluation  115                     | Canno Stepped Room light 2.5 – 5.0 6.5  RIGHT Reviewed/app | t do test ( off line 3 ti d Dark 5.0- 9.  RE                            | None of to a nown  | Nothing observer Refuse letters were Refuseletion time:       | Type of Runnin Nasal Clear Oral c Clear oral | of footwear: ing shoes area:  REACTION TO LIGHT: Normal FT ARM  ugs used? (Location) ation:   |  |  |  |

Suspect: Buchanan, Lew B.

- **1. LOCATION:** The evaluation was conducted in the Central Testing Room at the Tucson Police Department.
- **2. WITNESSES:** The evaluation was witnessed by the arresting officer; Officer Terry McCarthy of the Tucson Police Department and Tim Gaffney of the Phoenix P.D.
- **3. BREATH ALCOHOL TEST:** Buchanan's breath test was 0.02%.
- 4. NOTIFICATION AND INTERVIEW OF THE ARRESTING OFFICER: The writer was dispatched to Central Testing to conduct a drug evaluation for Officer McCarthy. Officer McCarthy stated that he had observed the suspect driving 20 miles under the posted speed limit on E. Broadway Street. He also observed the suspect's vehicle drifting from lane to lane. The suspect preformed poorly on the SFST's and was arrested for DUI.
- 5. INITIAL OBSERVATION OF SUSPECT: Writer first observed the suspect in the breath testing room. He was swaying slightly as he stood and appeared dazed and disoriented. He responded slowly to my greeting, but was cooperative and responsive to my questions. He was perspiring heavily and had rambling speech.
- **6. MEDICAL PROBLEMS AND TREATMENT:** Suspect stated he felt nauseous.
- 7. **PSYCHOPHYSICAL TESTS:** Romberg Balance: Suspect swayed approximately 3" in a circular motion and estimated 30 seconds in 35 seconds. Walk & Turn and One Leg Stand: Suspect was unable to perform the tests. Both were terminated for safety reasons. Finger to Nose: Suspect missed the tip of his nose on each attempt.
- 8. **CLINICAL INDICATORS:** The suspect's pupils were dilated in all three lighting levels. The suspect's pulse, blood pressure and temperature were above the normal ranges.
- 9. SIGNS OF INGESTION: None were observed.
- **10. SUSPECT'S STATEMENTS:** The suspect admitted drinking "a couple of beers" but denied any other drug use.
- 11. **DRE'S OPINION:** In my opinion Buchanan is under the influence of Alcohol (ETOH) and a Hallucinogen and was unable to operate a vehicle safely.
- 12. TOXICOLOGICAL SAMPLE: The suspect provided a blood sample.
- **MISCELLANEOUS:** A small baggy of dried mushrooms were located in the suspect's coat pocket. He denied ownership and said he didn't know what they were.

Rev. 03/08

# SESSION XV

PRACTICE: TEST ADMINISTRATION

# SESSION XV PRACTICE: TEST ADMINISTRATION

Upon successfully completing this session the student will be able to:

- Analyze the results of a complete drug influence evaluation and identify the category or categories of drugs affecting the individual examined.
- Articulate the basis for the drug category identification.

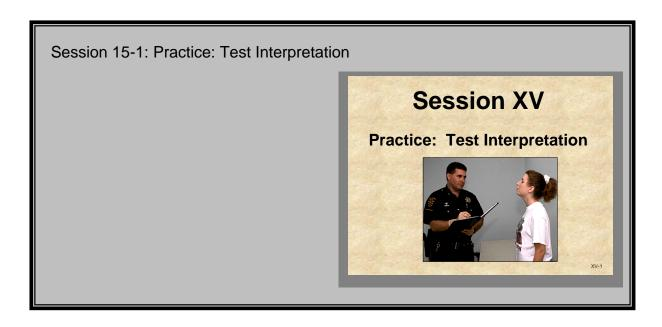
### **CONTENT SEGMENTS**

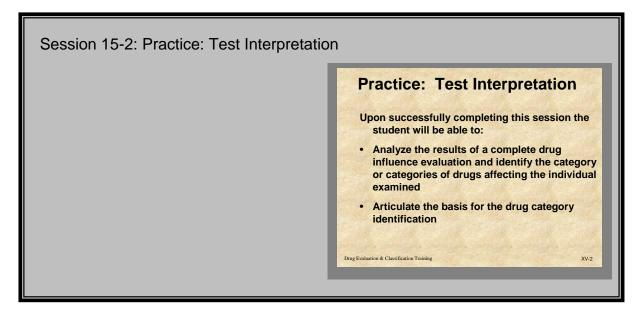
- A. Components of the Process
- B. Interpretation Practice

### **LEARNING ACTIVITIES**

- Instructor Led Demonstrations
- Small Group Practice
- Participant Led Presentations

### I. PRACTICE: TEST ADMINISTRATION





Briefly review the objectives, content and activities of this session.

### A. Interpretation Demonstrations

Case One: Subject Adams

Direct students to review the "Subject Adams" exemplar in Section XV of their manuals.

### Preliminary examination:

- Review the results of the Preliminary Examination of Subject Adams.
- Ask students: "What category or categories of drugs would produce preliminary examination results consistent with this exemplar?" Probe to draw out the bases for students' responses.

#### Eye examinations:

- Review the results of the Eye Examinations of Subject Adams.
- Ask students to discuss the category or categories of drugs that would cause these eye examination results.

### Psychophysical tests:

- Review the results of the Psychophysical Tests of Subject Adams.
- Ask students to discuss the category or categories of drugs that would produce these psychophysical test results.

### Vital Signs examinations:

- Review the results of the Vital Signs Examinations of Subject Adams.
- Ask students to discuss the category or categories of drugs that would produce these results.

#### Dark room examinations:

- Review the results of the Dark Room Examinations of Subject Adams.
- Ask students to discuss the category or categories of drugs that would produce these results.

#### Other evidence and additional observations:

• Review the results of the examinations for injection sites and muscle rigidity, and of the final interview of Subject Adams.

#### Narrative report:

• Briefly review the narrative report on the reverse side of the "Adams" exemplar. Point out that the DRE's opinion is missing from this sample.

#### Opinions of evaluator:

 Point out that the evidence indicates that Subject Adams is under the influence of CNS Depressants.

Solicit students' questions concerning this demonstration.

### Case Two: Subject Baker

Direct students to review the "Subject Baker" exemplar.

### Preliminary examination:

- Review the results of the Preliminary Examination of Subject Baker.
- Ask students: "What category or categories of drugs would produce preliminary examination results consistent with this exemplar?" Probe to draw out the bases for students' responses.

#### Eye examination:

- Review the results of the Eye Examinations of Subject Baker.
- Ask students to discuss the category or categories of drugs that would cause these eye examination results.

### Psychophysical tests:

- Review the results of the Psychophysical Test of Subject Baker.
- Ask students to discuss the category or categories of drugs that would produce these psychophysical test results.

### Vital Signs examinations:

- Review the results of the Vital Signs Examinations of Subject Baker.
- Ask students to discuss the category or categories of drugs that would produce these results.

#### Dark Room examinations:

- Review the results of the Dark Room Examinations of Subject Baker.
- Ask students to discuss the category or categories of drugs that would produce these results.

Other evidence and additional observations:

 Review the results of the examinations for injection sites and muscle rigidity, and of the final interview of Subject Baker.

### Narrative Report:

- Briefly review the narrative report on the reverse side of the "Baker" exemplar. Point out that the DRE's Opinion is missing from this sample.
- Ask students to comment on the category or categories of drugs that would be consistent with all of the evidence on this exemplar.

#### Opinions of Evaluator:

• Point out that the evidence indicates that Subject Baker is under the influence of CNS Stimulants.

Solicit students' questions concerning this demonstration.

### B. Interpretation Practice

#### Team Practice

Assign students to work in teams of three or four members.

Tell teams that they are to review three exemplars (Subjects Charles, Dodge, and Edwards). Team members are to discuss the evidence among themselves and reach a conclusion concerning the category or categories of drugs, if any.

Teams will present their conclusions to the entire class.

Review and discussion of exemplars by teams.

Allow teams approximately 15 minutes to review the three exemplars and reach their conclusions.

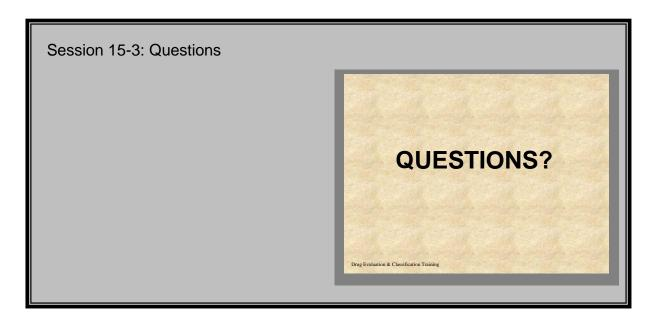
### Feedback of Results

Poll the teams to determine their conclusions concerning the category or categories of drugs present in each subject.

- Subject Charles
- Subject Dodge
- Subject Edwards

Offer approximate comments concerning the teams performance.

# C. Session Wrap-Up



Solicit students' comments and questions concerning this practice session.

| DRUG INFLUENCE EVALUATION  |   |                        |  |                    |                 |               |                             |   |                               |                          |                             |                         |    |
|--|---|------------------------|--|--------------------|-----------------|---------------|-----------------------------|---|-------------------------------|--------------------------|-----------------------------|-------------------------|----|
| Evaluator Deputy Josh Warner Boy   | DRE # Rolling Log # 07-035                |                        |  | Г                  | Session XV - #1 |               |                             |   |                               |                          |                             |                         |    |
| Deputy Josh Warner, Bou  |   |                        | Crash:   | ⊠ N                | None            |               | Ca                          | Case # 07-10025                                       |                               |                          |                             |                         |    |
| Deputy Mark George, Bor<br>Arrestee's Name (Last, First, Mi  | ulder Co. S.O.                            |                        | Date of F  |                    | njury Prop      | Race          |                             |   | ing Officer (Name             | e ID#\                   |                             |                         |    |
| Adams, Frances A.  | iddie)                                    |                        | 1/1/6  |                    | M               | W             |                             |   | ity Mark Georg                |                          |                             |                         |    |
| Date Examined / Time /Location   | 7000                                      |                        | Breath Re  |                    |                 | st Refused    |                             |   |                               | hemical Tes              | hemical Test: Urine   Blood |                         |    |
| 10/06/07 10:30 pm<br>Miranda Warning Given   | County Jail                               | Vhat have              | Results: (   |                    | y? When?        | trument #:    |                             |   |                               |                          |                             |                         |    |
| Given By: Dpty. George   | I =                                       | Iambur                 |  | 1 toda             | Noon            | Water         | e you                       | you been drinking? How much? Time of last drink?  N/A |                               |                          |                             |                         |    |
| Time now/ Actual W   | hen did you last:                         | sleep? He              | ow long  | Are                | you sick or i   |               |                             | Are you diabetic or epileptic?                        |                               |                          |                             |                         |    |
| 10:30 pm/ 10:40 pm L<br>Do you take insulin?   | ast night                                 | 5 hr                   |  |                    | Yes No          |               |                             |   | ☐ Yes ⊠ No                    | 6 1                      |                             | 1                       |    |
| ☐ Yes ⊠ No   |   |                        | Yes ⊠ N  |                    | sical defects?  |               |                             |   | Are you under the  ☐ Yes ☒ No | care of a do             | ctor or o                   | ientist?                |    |
| Are you taking any medication of   | Attitu                                    | ude:                   |  |                    |                 |               |                             | Coordinatio   |                               |                          |                             |                         |    |
| ☐ Yes ☐ No   | Coo                                       | Cooperative            |  |                    |                 |               | Poor, stumbling, staggering |   |                               |                          |                             |                         |    |
| Slow, slurred, thick   |   | Nor                    | mal  |                    |                 |               |                             | Normal  |                               |                          |                             |                         |    |
| Corrective Lenses; ⊠ Nonc ☐ Glasses ☐ Contacts, if s   |   | 0.0                    | Eyes: ☐ Reddened Conjunctiva ☐ Normal ☐ Bloodshot ☐ Watery |                    |                 |               |                             | Blindness:  ☑ None ☐ Left ☐ Right                     |                               |                          | Track                       | king:<br>qual □ Unequal |    |
| Pupil Size:  | o Hard                                    | JUIL                   |  | Vertical Nystagmus |                 |               |                             |   | ble to follow stimu           |                          | Eyeli                       |                         |    |
| ☐ Unequal (expl  |   |                        | 1  |                    | ☐ Yes           | ⊠ No          |                             |   | ☑ Yes ☐ No                    | )                        |                             | □ Droopy                |    |
| Pulse and time   | HGN                                       |                        | Left   | Eye                | Right Ey        |               | (                           | Con   | vergence                      | 26                       | ONE LEG STAND               |                         | 24 |
| 4 58 / 2235  | Lack of Smoot<br>Maximum Dev              |                        |  | Yes                |                 | -             |                             | -   | 5                             |                          |                             | (22(27)                 |    |
| 2. <u>56</u> / <u>2252</u><br>3. <u>58</u> / <u>2305</u>   | Angle of Onset                            |                        |  | <u>es</u>          | Yes<br>35       | -             |                             |   |                               |                          |                             | 77                      |    |
| Romberg Balance  | Walk and Tu                               |                        |  | 33                 |                 |               | Right                       |   |                               | 1                        | $\Omega$                    | (R) (L) (R)             |    |
| 2" 2" 3" 3"  | S M                                       | S                      | M  |                    | Canno           | keep balanc   | e                           | XX  |                               | -                        |                             |                         |    |
| 00   | 000                                       | 00                     | (F)  | DŒ                 | Starts          | oo soon       |                             |   |                               | L R                      |                             |                         |    |
| 0.0  |   |                        |  |                    |                 |               |                             | 1" Nine 2" Nine                                       |                               |                          |                             | (3/2)                   |    |
|  | de la | TOTA                   | Stops walking Misses heel-toe                              |                    |                 |               |                             | XX X 🛭 🗆  |                               |                          | Uses arms to balance (2/2)  |                         |    |
|  | 11  | S                      | M M  | SI                 | 1               |               | 1                           | XX  |                               |                          | Hopping (0/0)               |                         |    |
|  |   |                        | 141 141  | .5 1               |                 |               | -                           | X   |                               | ☐ ☑ Puts foot down (1/1) |                             | oot down (1/1)          |    |
|  |   |                        |  |                    | Actual          | steps taken   | -                           | 9   |                               | -                        |                             |                         |    |
| Internal clock   | Describe Turn                             |                        |  |                    | Canr            | ot do tes     | t (ex                       | _   |                               | Type of                  | footwe                      | ar:                     |    |
| 42 estimated as 30 seconds  Draw lines to sp   |   | vards                  | N/A PUPIL SIZE   Room light   Dar                          |                    |                 |               | rlmos                       | kness Direct Nasal                                    |                               |                          |                             |                         |    |
| Draw lines to sp   | ots toucheu                               |                        |  |                    | 2.5 - 5         | 2.5 – 5.0 5.0 |                             |   | 2.0 - 4.5                     | Clear                    |                             |                         |    |
| 0 //   | 11 A                                      |                        | Left   | Eye                | 4.0             | 4.0 6         |                             |   | 3.0                           | 0.1                      |                             |                         |    |
|  | )) <b>A</b>                               |                        | Right  | Eve                | 4.0             |               | 6.0                         | 5.0 3.0   |                               | Oral cavity:<br>Clear    |                             |                         |    |
| 1/   | 76  |                        |  | -,-                | 4.0             | 4.0           |                             | 5.0   |                               | 100000                   |                             |                         |    |
| 200  | >, KTV                                    |                        | R  |                    |                 |               |                             |   |                               |                          |                             | ION TO LIGHT:           |    |
| The state of the s | 72  |                        | RIGHT ARM  |                    |                 |               |                             |   | ☐ Yes ☒ N                     | 51011                    |                             |                         |    |
| (4)  | 13  |                        |  |                    | ~ KIGI          | II AKWI       |                             | _   | _                             | LEFI                     | LEFT ARM                    |                         |    |
| 6  |   |                        |  | Ę                  |                 |               | 7                           |   |                               |                          |                             |                         |    |
| 010  | / /6/                                     |                        |  |                    |                 |               | 5                           | 5   |                               |                          |                             |                         |    |
|  |   |                        |  |                    |                 |               |                             |   |                               |                          | _                           | -                       |    |
| Slow hand mo   | wemente                                   |                        |  |                    |                 |               |                             |   |                               |                          |                             |                         |    |
|  |   |                        |  |                    |                 |               |                             |   |                               |                          |                             |                         |    |
| Blood pressure<br>104/64   | Temperati                                 | ire                    |  | •                  | 5               |               | _                           | _   | _                             |                          | _                           |                         |    |
| Muscle tone:   | 97.6                                      |                        | 1  |                    |                 |               |                             | M   | o marks visible               |                          |                             | ,                       |    |
| ☐ Normal ☐ Flaccid Comments: Very relaxed  | □ R                                       | igid                   |  |                    |                 |               |                             | IN  | o marks visible               | -                        |                             |                         |    |
| What drugs or medications have   | you been using?                           |                        | much?  |                    |                 |               | Time o                      |   |                               | vere the drug            | s used?                     | (Location)              |    |
| "None" Date / Time of arrest:  | Time DRE was                              |                        | used Ev  | aluati             | ion start time: |               | Refus                       |   |                               | Precinct/Statio          | on:                         |                         |    |
| 10/06/07 9:50PM  | 10:15 pm                                  |                        | 10   | 0:30               | pm              | 11:40         | pm                          |   |                               |                          |                             |                         |    |
| Officer's Signature:   |   |                        | DRE # 00735  | 9                  | Reviewed/a      | pproved by    | / date                      | e:  |                               |                          |                             |                         |    |
| Opinion of Evaluator:  | Rule Out                                  | Alcohol                |  |                    |                 | CNS Stim      | ulant                       | nt Dissociative Anesthetic Inhalant                   |                               |                          | ☐ Inhalant                  |                         |    |
|  | Medical D                                 | epressant Hallucinogen |  |                    |                 |               | Narcotic Analgesic Cannabis |   |                               |                          | ☐ Cannabis                  |                         |    |

Suspect: Adams, Frances A.

- 1. **LOCATION:** The evaluation was conducted at the Boulder County Jail.
- **2. WITNESSES:** The evaluation was witnessed and recorded by Deputy Mark George of the Boulder County S.O.
- **3. BREATH ALCOHOL TEST:** Adams' breath test was a 0.00%.
- 4. NOTIFICATION AND INTERVIEW OF THE ARRESTING OFFICER: Writer was contacted by radio and advised to contact Deputy George at the Boulder Co. Jail for a drug evaluation. Deputy George advised that he arrested Adams for DUI after observing him commit numerous traffic violations and performing poorly on the SFST's.
- 5. INITIAL OBSERVATION OF SUSPECT: Writer first observed the suspect in the interview room at the jail. His head was tilted forward, his eyes were closed and his breathing was deep and slow. He responded slowly to questions and his speech was slow, slurred and thick.
- 6. MEDICAL PROBLEMS AND TREATMENT: None noted or stated.
- 7. PSYCHOPHYSICAL TESTS: The suspect had difficultly performing the psychophysical tests. Romberg Balance: Suspect had an approximate 3" side to side sway and a 2" front to back sway. He estimated 30 seconds in 42 seconds. Walk & Turn: Suspect lost his balance twice during the instructions, missed heel to toe five times, stopped while walking three times, turned improperly, stepped off the line twice and used his arms for balance. One Leg Stand: Suspect lost his balance, used his arms for balance and put his foot down. Finger to Nose: Suspect missed the tip of his nose on five of the six attempts.
- 8. **CLINICAL INDICATORS:** Suspect had six clues of HGN and a Lack of Convergence. His pulse and blood pressure were below the normal ranges.
- 9. SIGNS OF INGESTION: Nothing observed.
- 10. SUSPECT'S STATEMENTS: Suspect stated he was very sleepy and denied using drugs.
- 11. **DRE'S OPINION:** In my opinion Adams is under the influence of a *CNS Depressant* and unable to operate a vehicle safely.
- **12. TOXICOLOGICAL SAMPLE:** The suspect provided a blood sample.
- 13. MISCELLANEOUS:

Rev. 03/08

| DRUG INFLUENCE EVALUATION                           |  |          |                                    |   |                                |  |                     |                            |                         |                     |                  |            |   |  |
|---|--|----------|------------------------------------|---|--------------------------------|--|---------------------|----------------------------|-------------------------|---------------------|------------------|------------|---|--|
| Evaluator Trooper Jim Klock, New You                | DRE # Rolling Log # 7-021  |          |                                    | Γ   | Session XV - #2                |  |                     |                            |                         |                     |                  |            |   |  |
| Recorder/Witness Sergeant Doug Paquette, Ne         | Crash:   | □ 1      | None<br>Injury   Prop              |   | Са                             | ase #  | # 07-1128845        |                            |                         |                     |                  |            |   |  |
| Arrestee's Name (Last, First, Midd<br>Baker, Sam B. | Arrestee's Name (Last, First, Middle)  |          |                                    |   |                                | Pate of Birth Sex Race Arresting Officer (Name, ID#)  10/15/72 M B Trooper Jim Guerriere, NYSP #5525 |                     |                            |                         |                     |                  |            |   |  |
| Date Examined / Time /Location                      | Breath Re  | esults   | s: Te                              |   | Chemical Test: Urine ☑ Blood ☐ |  |                     |                            | d 🗌                     |                     |                  |            |   |  |
| 07/04/07, 2230, Coopers<br>Miranda Warning Given    | town PD  | What hav | Results: (                         | ay? When?   | trument #:                     | 2 3201 Test or tests refused □ ve you been drinking? How much? Time of last drink?                   |                     |                            |                         |                     |                  |            |   |  |
| Given By: Tpr. Guerriere                            | □ No   | Milksha  | hake 3 hrs. ago "No, nothi         |   |                                |  |                     |                            |                         |                     |                  |            |   |  |
|   | en did you la<br>is morning  |          | ow long                            | Yes No  | njured?                        |  |                     |                            |                         |                     |                  |            |   |  |
| Do you take insulin?  ☐ Yes ⋈ No                    |  |          |                                    | thave any physical defects?  Are you under the care of a do  Yes ⋈ No  Yes ⋈ No |                                |  |                     |                            |                         |                     |                  | entist?    |   |  |
| Are you taking any medication or of                 | drugs?   |          | Attitu                             | ude:  | ativa                          |  |                     |                            | _ res \ ro              | Coordination:       |                  |            |   |  |
| ☐ Yes ⋈ No Speech:                                  |  |          | Odor:                              | рега  | ative                          |  |                     | Fac                        |                         | Poor, stum          | bling            |            |   |  |
| Rapid. slurred at times  Corrective Lenses:   None  |  | Ran      |                                    | Redo  | dened Conjunc                  | tiva   | $\dashv$            |                            | ormal sweaty<br>ndness: |                     | Track            | ing:       |   |  |
| ☐ Glasses ☐ Contacts, if so                         | ☐ Hard [   | Soft     |                                    |   | Bloodshot                      | ☐ Watery   | _                   |                            | None Left [             |                     | ⊠ Eq             | ual Unequa | l |  |
| Pupil Size:   |  |          |                                    |   | Vertical Ny:                   | ⊠ No   |                     | Ab                         | le to follow stim       | lo                  | Eyeli            | ☐ Droopy   |   |  |
|   | HGN  |          | Left                               |   | Right Ey                       | re   | (                   | Conv                       | vergence                | 40 (                | ONE LEG STAND 38 |            |   |  |
| 70 / 2233   | Lack of Smo<br>Maximum D   |          |                                    | No<br>No  | No<br>No                       | +  | _                   | -                          |                         |                     |                  | 27         |   |  |
| 3. 88 / 2253  | Angle of On  |          | _                                  | one   |                                |  | Right               | teve                       | Left eve                |                     | 0                | R (L)      |   |  |
|   | Walk and Turn test  Cannot keep balance  |          |                                    |   |                                |  |                     |                            | 4                       |                     |                  |            |   |  |
| 3" 3" 2" 2"   | 1  |          | Steen welling                      |   |                                |  |                     | <sup>st</sup> Nir          | ne 2 <sup>nd</sup> Nine |                     |                  |            |   |  |
|   |  |          |                                    |   |                                |  | F                   | X                          |                         |                     | g (0/0)          |            |   |  |
|   | Walked ra  | pidly    |                                    |   | Raises                         | arms<br>steps taken  |                     | XXX                        | x xx                    | Counte              |                  |            |   |  |
| Internal clock                                      | Describe T   | urn      |                                    | Cannot do test (explain)  |                                |  |                     |                            |                         | Type of fe          | ootwea           |            |   |  |
| 21 estimated as 30 seconds  Draw lines to spot      |  |          | N/A PUPIL SIZE   Room light   Dark |   |                                |  |                     | Athletic shoes Nasal area: |                         |                     |                  |            |   |  |
|   |  |          | Left                               | Eye   | 2.5-5<br>6.5                   |  | $\frac{0-8.0}{8.0}$ | .5                         | 6.0                     | Redness, runny nose |                  |            |   |  |
| B (C  | 1) 1   |          |                                    | _   |                                |  | 8.0                 |                            |                         | Oral cavit          | ty:              |            |   |  |
| 1 1   | ~ (h -   | T        | Right                              | Right Eye 6.5   |                                |  |                     |                            | 6.0                     | Clear               | Cical            |            |   |  |
| (2) (1) (2)   | > 1/   | 1        |                                    | REBOUND DILATION REACTION TO Slow   |                                |  |                     |                            |                         |                     | ON TO LIGHT      | :          |   |  |
| 4   | 7  |          |                                    |   | RIGI                           | IT ARM   |                     |                            |                         | LEFT                |                  |            |   |  |
| \ \\ \\ \\ \\ \\ \\ \\ \\ \\ \\ \\ \\ \             | 1  | 77       |                                    | E   | =                              |  | ,                   |                            |                         | ( _                 | _                | 7          |   |  |
| (5)   | 1 2  | 6\       |                                    |   |                                |  | 3                   | λ                          |                         | 1                   |                  |            |   |  |
| Quick and jerky n                                   | novements  |          |                                    |   |                                | -  | ~                   | 7                          |                         | 1                   | _                |            |   |  |
|   |  |          |                                    |   |                                | _  |                     | _                          |                         | /                   | _                | $\supset$  |   |  |
| Blood pressure                                      | Temper   |          |                                    |   | =                              |  |                     |                            |                         |                     | _                |            |   |  |
| Muscle tone:  Normal ☐ Flaccid                      | 99.  | Rigid    |                                    |   |                                |  |                     | Old                        | d scars left in         | side forearm        | ı                | 7          |   |  |
| Comments: What drugs or medications have you        | ou been using  |          | v much?                            |   |                                |  | Time<br>N/A         | of u                       |                         | were the drugs      | used?            | (Location) |   |  |
|   | Time DRE v   |          |                                    |   | tion start time:               | Evaluat  |                     | ompl                       | No an                   | Precinct/Station    | n:               |            |   |  |
| 07/04/07 2130<br>Officer's Signature:               | 2200   |          | DRE#                               | 230   | Reviewed/a                     | pproved by   | / date              | e:                         |                         | Troop C             |                  |            |   |  |
|   | 10716   Opinion of Evaluator:   Rule Out   Alcohol   Medical   CNS Depressant   Hallucinogen   Narcotic Analgesic   Cannabis |          |                                    |   |                                |  |                     |                            |                         |                     | Parisad 06/07    |            |   |  |

Suspect: Baker, Sam B.

- 1. **LOCATION:** The evaluation was conducted at the Cooperstown Police Department.
- **2. WITNESSES:** The evaluation was witnessed and recorded by Sergeant Doug Paquette of the New York State Police.
- **3. BREATH ALCOHOL TEST:** Baker's breath test was 0.00%.
- 4. NOTIFICATION AND INTERVIEW OF THE ARRESTING OFFICER: Writer was contacted and advised to meet Trooper Guerriere at the Cooperstown Police Department for a drug evaluation. It was determined that Trooper Guerriere arrested Baker for DUI after his vehicle crossed the center line and nearly struck Trooper Guerriere's patrol vehicle.
- 5. INITIAL OBSERVATION OF SUSPECT: Writer first observed the suspect standing in the breath testing room with Trooper Guerriere. The suspect was repeatedly shifting his weight from foot to foot. He was scratching his head and was perspiring heavily. He appeared nervous, anxious and was very restless. His speech was fast and slurred at times.
- **6. MEDICAL PROBLEMS AND TREATMENT:** None noted or stated.
- 7. PSYCHOPHYSICAL TESTS: The suspect had difficultly performing the psychophysical tests. Romberg Balance: Suspect had an approximate 3" front to back and a 2" side to side sway and estimated 30 seconds in 21 seconds. Walk & Turn: Suspect performed the test very quickly, used his arms for balance and stopped while walking. One Leg Stand: Suspect swayed while balancing, used his arms for balance and put his foot down once. He also counted fast during the OLS test. Finger to Nose: Suspect missed the tip of his nose on three of the six attempts and had quick jerky movements.
- **8. CLINICAL INDICATORS:** The suspect's pulse, blood pressure and temperature were above the normal ranges. His pupils were dilated in room light and in direct light.
- **9. SIGNS OF INGESTION:** The suspect had a reddened nasal area and his nose was runny.
- 10. SUSPECT'S STATEMENTS: Suspect denied using any drugs.
- 11. **DRE'S OPINION:** In my opinion Baker is under the influence of a *CNS Stimulant* and unable to operate a vehicle safely.
- 12. TOXICOLOGICAL SAMPLE: The suspect provided a urine sample.
- 13. MISCELLANEOUS: Rev. 03/08

| DRUG INFLUENCE EVALUATION   |   |  |                        |                |  |                       |                      |                |                              |   |                                       |  |  |  |
|---|---|--|------------------------|----------------|--|-----------------------|----------------------|----------------|------------------------------|---|---------------------------------------|--|--|--|
| Evaluator   | DRE # Rolling Log #   |  |                        |                | Session XV- #3   |                       |                      |                |                              |   |                                       |  |  |  |
| Sgt. Steve Johnson<br>Recorder/Witness                            | n, Washin   | igton State                            | Patrol                 | 5598<br>Crash: | M N  | 05-0                  |                      | Cas            | e # 07-10127                 | Session                                 | AV-#3                                 |  |  |  |
| Trooper Harlan Jackson, WSP Arrestee's Name (Last, First, Middle) |   |  |                        |                | ☐ Fatal ☐ Injury ☐ Property  |                       |                      |                |                              |   |                                       |  |  |  |
| Charles, Mary C.  | , First, Mide   | dle)                                   |                        |                | late of Birth Sex Race Arresting Officer (Name, ID#) 6/13/72 F W Tpr. H. Jackson, WSP #20084 |                       |                      |                |                              |   | 984                                   |  |  |  |
| Date Examined / Time  | /Location   |  |                        | Breath R       |  |                       | st Refused [         |                | . 11. Jackson, V             | Chemical Tes                            |                                       |  |  |  |
| 03/17/07 0045   |   |  |                        | Results:       |  |                       | trument #: 2         |                |                              | Test or te                              | sts refused                           |  |  |  |
| Miranda Warning Give  |   |  |                        |                |  | y? When?              | What have<br>"Couple |                |                              | How much?                               | Time of last drink?                   |  |  |  |
| Given By: Tpr. Jacks  |   | en did you la                          | Pizza,<br>st sleep? He |                | ast n  | you sick or i         |                      | or be          | Are you diabetic             | c or epileptic?                         | 9 pm                                  |  |  |  |
| Midnight/0058   |   | st night                               |                        | ırs.           |  | Yes ⊠ No              | ,                    | 0              |                              |   |                                       |  |  |  |
| Do you take insulin?  |   |  |                        |                |  | sical defects?        |                      |                | care of a doctor or dentist? |   |                                       |  |  |  |
| ☐ Yes ☒ No Are you taking any med                                 | dication or   | drugs?                                 |                        | Yes 🖾 1        |  |                       |                      |                | ☐ Yes ⊠ No                   |   | Coordination:                         |  |  |  |
| ⊠ Yes [] No   |   | ntrol pills                            |                        |                | рега   | tive                  |                      |                |                              | Poor, stag                              | ggering                               |  |  |  |
| Speech:<br>Slurred  |   |  | Breath                 |                | holic  | beverage              |                      |                | Face:<br>Flushed             |   |                                       |  |  |  |
| Corrective Lenses:  | None     Non |  | 1 040                  | Eyes:          | Redd   | ened Conjunc          |                      | I              | Blindness:                   | *************************************** | Tracking:                             |  |  |  |
|   | ntacts, if so   | ☐ Hard                                 | ☐ Soft                 | □ Nom          | nal D  | Bloodshot             |                      |                | None □ Left                  |   | ☑ Equal ☐ Unequal                     |  |  |  |
| Pupil Size: ⊠ Equa  | al<br>qual (explai  | in)                                    |                        |                |  | Vertical Nys<br>☐ Yes |                      | 1              | Able to follow stin          |   | Eyelids ☐ Normal ☐ Droopy             |  |  |  |
| Pulse and time  | cam (CADIA)   | HGN                                    |                        | Left           | Eye  | Right Ey              |                      |                |                              | 31                                      | ONE LEG STAND 30                      |  |  |  |
| 1. 68 / 005   | 0   | Lack of Smo                            | ooth Pursuit           | 1              | Yes  |                       | -                    | Co             | onvergence                   |   | 000                                   |  |  |  |
| 2. 64 / 010   |   | Maximum D                              |                        | _              | Zes .  | Yes<br>Yes            |                      | _              | ) (                          | )                                       | 990                                   |  |  |  |
| 3. 72 / 011   |   | Angle of On                            |                        |                | 40   | 40                    |                      |                | OR DO                        |   |                                       |  |  |  |
| Romberg Balan   | ice   | Walk and                               | urn test               |                |  | Canno                 | keep balance         | . <u>X</u>     | X                            |   |                                       |  |  |  |
| 2" 2" 2"  | 2"  |  |                        |                | _  | Starts                | too soon             |                |                              |   | •                                     |  |  |  |
|   | 3   | (91.6)                                 | (E) (G)                | (4)(a)(        | 1st Nine 2nd Nine  |                       |                      |                |                              |   | L R                                   |  |  |  |
| ΙΥΥ   | ,   | Stops walking Sways while balancing (3 |                        |                |  |                       |                      |                |                              |   |                                       |  |  |  |
| 1 1 1   | \   | Ч                                      | MS                     |                | 1  | Misses                | heel-toe             | х              | cx                           |   | Uses arms to balance (2/2)<br>Hopping |  |  |  |
|   |   |  |                        |                |  | Steps                 | off line             |                | x                            |   | Puts foot down (1/2)                  |  |  |  |
|   | `   |  |                        |                |  | Raises                | arms                 | con            | stant constan                |   |                                       |  |  |  |
| Circular sway   |   |  |                        |                |  | Actual                | steps taken          |                | 9 9                          |   |                                       |  |  |  |
| Internal clock<br>40 estimated as 30 se                           |   | Describe Lost balance                  |                        |                |  | Cant<br>N/A           | ot do test           | t (exp         | lain)                        | Type of Tennis s                        | f footwear:                           |  |  |  |
|   |   | ts touched                             |                        | PUPIL          | SIZI   | E Room li             |                      | rkness         |                              | Nasal are                               |                                       |  |  |  |
|   |   |  |                        | Left           | Eve  | 2.5-5<br>4.5          |                      | 0 – 8.5<br>6.5 | 3.5                          | Clear                                   |                                       |  |  |  |
| A 11  |   | 11                                     | 1                      |                | _,   | 4.5                   | 1                    | 0.5            | 3.3                          | Oral cavi                               | ity:                                  |  |  |  |
|   |   | ₹/ 🛲                                   | -                      | Right Eye 4.5  |  |                       | 6.5                  | 3.5            | Clear                        |   |                                       |  |  |  |
| No  | 3.5   | SA                                     |                        |                |  |                       |                      |                |                              |   |                                       |  |  |  |
| (2)   | 111   | KI/                                    | 1                      |                |  |                       | 1                    | REBO           | UND DILATION  ☐ Yes          |   | REACTION TO LIGHT:<br>Slow            |  |  |  |
| Q 5   | Takk.   | P                                      |                        |                |  | RIGE                  | IT ARM               |                |                              | ,                                       | ARM                                   |  |  |  |
| (4)   | =   | X                                      | 3/                     |                |  | ~                     |                      |                |                              |   |                                       |  |  |  |
| (5)   | ( )   | 1 >                                    | 6                      |                | E  |                       |                      | )              | _                            | (                                       |                                       |  |  |  |
|   |   | 1 2                                    | -7                     |                |  |                       |                      | S              |                              | (Tare                                   |                                       |  |  |  |
|   |   |  |                        |                |  |                       | -                    | 9              |                              | anie                                    |                                       |  |  |  |
| Slow movements  |   |  |                        |                |  | (                     |                      |                |                              |   |                                       |  |  |  |
| Blood pressure  |   | Tomas                                  | atura                  | -              |  | _                     |                      | -              |                              | -                                       |                                       |  |  |  |
| 110/76  |   | Temper<br>98.                          |                        |                |  | 2                     |                      | _              |                              |   | -                                     |  |  |  |
| Muscle tone:  | Ø 11 ··   |  |                        |                |  |                       |                      |                | No visible mar               | ks                                      |                                       |  |  |  |
| Comments:   | ⊠ Flaccid   |  | Rigid                  |                |  |                       |                      |                |                              |   |                                       |  |  |  |
| What drugs or medicati "None, just my pill"                       | ions have ye  | ou been using                          |                        | v much?        |  |                       |                      | Time of        |                              |   | gs used? (Location)                   |  |  |  |
| Date / Time of arrest:  |   | Time DRE v                             |                        | answer<br>Ev   | valuati  | ion start time:       |                      |                | npletion time:               | Precinct/Station                        |                                       |  |  |  |
| 03/17/07 0010<br>Officer's Signature:                             |   | 0025                                   |                        |                | 045  | Davis 1/              | 0125                 | / dat-         |                              | Olympia                                 | District                              |  |  |  |
| Officer's Signature:  |   |  |                        | DRE # 5598     |  | Reviewed/a            | pproved by           | / date:        |                              |   |                                       |  |  |  |
| Opinion of Evaluator:   |   | ule Out                                | Alcoho                 | ı              |  |                       | CNS Stim             |                |                              | tive Anesthetic                         | ☐ Inhalant                            |  |  |  |
|   | □м  | [edical                                | CNS D                  | epressant      |  |                       | Hallucino            | gen            | ☐ Narcotic                   | Analgesic                               | Cannabis  Revised. 06/                |  |  |  |
|   |   |  |                        |                |  |                       |                      |                |                              |   | Accorded, Ook                         |  |  |  |

Suspect: Charles, Mary C.

- 1. **LOCATION:** The evaluation was conducted at the WSP Office in Olympia.
- **2. WITNESSES:** The evaluation was recorded and witnessed by the arresting officer, Trooper Harlan Jackson of the Washington State Patrol.
- **3. BREATH ALCOHOL TEST:** Charles' breath test was a 0.09%.
- 4. NOTIFICATION AND INTERVIEW OF THE ARRESTING OFFICER: Trooper Jackson contacted the writer at the Olympia Patrol Office requesting a drug evaluation on suspect Charles. Trooper Jackson advised the suspect had been reported by several motorists as a possible impaired driver. He located the suspect traveling SB on I-5 near MP 108. The suspect was unable to maintain a single lane of travel and had traffic backed up behind her. When contacted, the suspect had slow, sluggish reactions and slurred speech. She performed poorly on the SFST's and was arrested for DUI.
- 5. INITIAL OBSERVATION OF SUSPECT: Writer first observed the suspect in the interview room with Trooper Jackson. She was swaying as she stood and was very unstable on her feet. She repeatedly blinked her eyes and her speech was slow, thick and slurred.
- 6. MEDICAL PROBLEMS AND TREATMENT: None noted or stated.
- 7. PSYCHOPHYSICAL TESTS: Romberg Balance: Suspect had an approximate 2" circular sway and estimated 30 seconds in 40 seconds. Walk & Turn: Suspect lost her balance during the instructions, missed heel to toe twice, stepped off the line and used her arms for balance. One Leg Stand: Suspect swayed while balancing, used her arms for balance and put her foot down once while standing on her left foot and twice while standing on right foot. Finger to Nose: Suspect missed the tip of her nose on three of the six attempts.
- **8. CLINICAL INDICATORS:** The suspect exhibited six clues of HGN and a Lack of Convergence.
- **9. SIGNS OF INGESTION:** The suspect had an odor of an alcoholic beverage on her breath.
- **10. SUSPECT'S STATEMENTS:** Suspect admitted drinking a "couple of beers" earlier in the evening. She denied using any drugs other than her birth control pills.
- 11. **DRE'S OPINION:** In my opinion Charles is under the influence of *Alcohol (ETOH)* and unable to operate a vehicle safely.
- **12. TOXICOLOGICAL SAMPLE:** The suspect provided a blood sample.
- 13. MISCELLANEOUS: Rev. 03/08

| DRUG INFLUENCE EVALUATION                             |                                |         |                                |            |                                  |             |  |                                    |                      |                                     |   |  |  |
|---|--------------------------------|---------|--------------------------------|------------|----------------------------------|-------------|--|------------------------------------|----------------------|-------------------------------------|---|--|--|
| Evaluator   | DRE # Rolling 1                |         |                                |            |                                  |             |  | Session XV - #4                    |                      |                                     |   |  |  |
| Dave Anderson, NLETC Recorder/Witness                 |                                | Non     |                                | Case #     |                                  |             | se # 07-3313   |                                    |                      |                                     |   |  |  |
| Darrell Fisher, Nebraska St                           | ate Patrol                     |         |                                | Fatal      |                                  |             |  |                                    |                      |                                     |   |  |  |
| Arrestee's Name (Last, First, Mid-<br>Dodge, Fred D.  | dle)                           |         | 10/13/7                        |            |                                  |             |  |                                    |                      |                                     | sland P.D. #228                             |  |  |
| Date Examined / Time /Location                        | Breath Res                     |         | Test                           | Refused [  | ☐ Chemical Test: Urine ☐ Blood ☒ |             |  |                                    |                      |                                     |   |  |  |
| 02/22/07, 2215 Gran                                   | d Island P.D.                  |         | Results: 0.00 Instrument #: 4. |            |                                  |             |  |                                    |                      |                                     | s refused  Time of last drink?              |  |  |
| Miranda Warning Given<br>Given By: Sgt. Hilderbrand   | □ No 2                         | tacos   | you eaten t                    | s. ago     | Nothing                          | N/A         |  |                                    |                      |                                     |   |  |  |
|   | en did you last s              |         |                                |            | ou sick or in                    | jured?      |  |                                    | e you diabetic o     |                                     |   |  |  |
| 11:00 pm / 2220 Ye  Do you take insulin?              | esterday                       |         | 5 hrs.                         |            | es No                            |             | ☐ Yes ☒ No  Are you under the care of a doctor or dentist? |                                    |                      |                                     |   |  |  |
| ☐ Yes ⊠ No  |                                |         | Yes ⊠ No                       |            | ur derects.                      |             |  | ☐ Yes ⊠ No                         |                      |                                     |   |  |  |
| Are you taking any medication or  ☐ Yes ☒ No          | drugs?                         |         | Attitud                        |            | cooperativ                       | /e          |  |                                    |                      | Coordination<br>Poor, jitter        | ry, stumbling                               |  |  |
| Speech: Rapid   |                                | Breath  | Odor: Nori                     |            |                                  |             | T  | Face:                              | Normal               |                                     |   |  |  |
| Corrective Lenses: ☑ None ☐ Glasses ☐ Contacts, if so | ☐ Hard ☐                       | Soft    |                                |            | ed Conjunct<br>Bloodshot         |             | y  | Blind                              | ness:<br>one    Left | Tracking: ☐ Right ☐ Equal ☐ Unequal |   |  |  |
| Pupil Size: Equal                                     |                                |         |                                | 7          | Vertical Nys                     |             |  |                                    | to follow stimul     |                                     | Eyelids Normal                              |  |  |
| Unequal (explated Pulse and time                      | in)<br>HGN                     |         | Left E                         | ye         | ☐ Yes ☐ Right Eye                |             |  |                                    | ☑ Yes ☐ No           |                                     | ONE LEG STAND 35                            |  |  |
| 1. 100 / 2225   | Lack of Smooth                 |         |                                |            | No                               | _           |  | Conver                             | gence                |                                     | <b>(15)</b>                                 |  |  |
| 2. 104 / 2235   | Maximum Dev                    |         | N                              |            | No                               | -           | _  | _                                  |                      |                                     |   |  |  |
| 3. 100 / 2250<br>Romberg Balance                      | Angle of Onset<br>Walk and Tur | -       | No                             | ne         | None                             | keep balane | Right  | teve                               | Left eve             | 1                                   | (L) R) L/R                                  |  |  |
| 0" 0" 2" 2"   |                                |         |                                |            |                                  |             |  |                                    | 2 <sup>nd</sup> Nine | L R                                 |   |  |  |
|   | CROS EDIS                      | 7876    | TEN SOLV                       | \<br>\<br> | Stops v                          |             |  |                                    | 2 Nille              | ⊠ Sways while balancing (2/         |   |  |  |
|   | 1 National                     |         |                                |            |                                  |             |  |                                    |                      |                                     | Uses arms to balance (0/0)<br>Hopping (0/0) |  |  |
|   |                                |         |                                |            |                                  |             |  |                                    |                      |                                     | Puts foot down(0/1)                         |  |  |
|   | Walk                           | ed rapi | dlv                            |            | Raises                           | arms        |  | XX                                 | XX                   | 1                                   |   |  |  |
|   |                                | ou rup  |                                |            | Actual                           | steps taken |  | 9                                  | 9                    |                                     |   |  |  |
| Internal clock 22 estimated as 30 seconds             | Describe Tu                    | ırn     |                                |            | Canr<br>N/A                      | not do te   | st (ex   | cplain                             | 1)                   | Type of                             | footwear: Boots                             |  |  |
| Draw lines to spo                                     |                                |         | PUPIL                          | SIZE       | Room li<br>2.5 – 5               |             | arkne<br>.0 – 8.   |                                    | Direct<br>2.0 - 4.5  | Nasal are<br>Redness                |   |  |  |
|   |                                |         | Left I                         | Left Eye   |                                  |             | 8.5  |                                    |                      | Oral cavit                          |   |  |  |
| B ((  | <b>)) A</b>                    |         | Right                          | Eye        | 6.0                              | 8.3         |  |                                    |                      | Clear                               | iy.   |  |  |
| A 5.42  | 34.                            |         |                                |            |                                  |             |  | REBOUND DILATION REACTION TO LIGHT |                      |                                     |   |  |  |
| 2 (1)   | 1) 1                           | 7       |                                |            |                                  | ☐ Yes □     |  |                                    |                      | No Slow                             |   |  |  |
| 4   | 1/3                            |         |                                |            | RIGI                             | HT ARM      | 1  | _                                  |                      | LEFT                                | ARM   |  |  |
| ~   | 1                              | ,       |                                | 1          | E                                |             | 7  | -                                  |                      |                                     |   |  |  |
|   | 1 70                           | 7       |                                |            |                                  |             | S  | 2                                  |                      | A The                               |   |  |  |
|   |                                |         |                                |            |                                  | -/          | -  | 9                                  |                      | 7                                   |   |  |  |
|   |                                |         |                                |            |                                  |             |  |                                    |                      |                                     | $\sim$                                      |  |  |
| Blood pressure  | Tempera                        | ure     | -                              | É          | =                                |             |  |                                    |                      |                                     | 一局  |  |  |
| 142/96  | 99.5                           |         |                                |            | 2                                |             | _  | _                                  | - /-                 |                                     | 2   |  |  |
| Muscle tone:  ☑ Normal ☐ Flaccid                      |                                | Rigid   |                                |            |                                  | F           | our p  | unctu                              | ire wounds w         | vith red dot                        | ts  |  |  |
| Comments:<br>What drugs or medications have           | you been using?                | Но      | w much?                        |            |                                  |             |  | e of use                           |                      |                                     | gs used? (Location)                         |  |  |
| "I'm not answering that man" Date / Time of arrest:   | Time DRE wa                    |         |                                |            | on start time                    |             | ation o  |                                    | etion time:          | Precinct/Stati                      | on:   |  |  |
| 02/22/07 2135   | 2200                           |         |                                | 215        | Reviewed/                        | 2320        | ov / da  | ite:                               |                      |                                     |   |  |  |
| Officer's Signature:                                  |                                |         | 1957                           |            | Keviewed/                        | approved t  | y rua  |                                    |                      |                                     |   |  |  |
| _   |                                | ☐ Alcoh | ol<br>Depressant               |            |                                  | ☐ CNS Sti   |  | t                                  | ☐ Dissociat          | ive Anesthetic<br>Analgesic         | ☐ Inhalant ☐ Cannabis  Revised, 06/07       |  |  |

Suspect: Dodge, Fred D.

- 1. **LOCATION:** The evaluation was conducted at the Grand Island Police Department.
- 2. WITNESSES: The evaluation was recorded by the arresting officer, Sergeant Dale Hilderbrand of the Grand Island Police Department and witnessed by Lt. Colonel Darrell Fisher of the Nebraska State Patrol.
- **3. BREATH ALCOHOL TEST:** Dodge's breath test was 0.00%.
- 4. NOTIFICATION AND INTERVIEW OF THE ARRESTING OFFICER: Sgt. Hilderbrand contacted the writer and requested a drug evaluation on suspect Dodge. Writer contacted Sgt. Hilderbrand at the P.D. where it was determined the suspect had been involved in an attempted elude and was apprehended at E. Bismark Road and S. Oak. The suspect was very restless, animated and unable to stand still. He was also very talkative and his speech was rapid. He performed poorly on SFST's and was arrested for DUI.
- 5. INITIAL OBSERVATION OF SUSPECT: Writer first observed the suspect in the interview room at the P.D. His speech was rapid and loud. He seemed unconcerned about being under arrest. He had quick movements and was unable to stand still.
- 6. MEDICAL PROBLEMS AND TREATMENT: None noted or stated.
- 7. **PSYCHOPHYSICAL TESTS:** Romberg Balance: Suspect had an approximate 2" side to side sway and estimated 30 seconds in 22 seconds. Walk & Turn: Suspect twice started the test too soon, lost his balance once during the instructions, stopped walking on his fifth step, raised his arms for balance and performed the test quickly. One Leg Stand: Suspect swayed while balancing and put his foot down once while standing on his right foot. Finger to Nose: Suspect missed the tip of his nose on all six attempts.
- **8. CLINICAL INDICATORS:** The suspect's pulse and blood pressure were above the normal ranges. His pupils were dilated in two of the three lighting levels.
- **9. SIGNS OF INGESTION:** The suspect had four fresh puncture marks on the inside of his left forearm.
- 10. SUSPECT'S STATEMENTS: Suspect denied any drug use.
- 11. **DRE'S OPINION:** In my opinion Dodge is under the influence of a *CNS Stimulant* and unable to operate a vehicle safely.
- **12. TOXICOLOGICAL SAMPLE:** The suspect provided a blood sample.
- 13. MISCELLANEOUS: Rev. 03/08

| DRUG INFLUENCE EVALUATION  |  |  |  |           |  |                            |                  |  |                                 |                                |                                |  |  |  |
|--|--|--|--|-----------|--|----------------------------|------------------|--|---------------------------------|--------------------------------|--------------------------------|--|--|--|
| Evaluator<br>Sgt. Hans Lehman, Lakel   | DRE # Rolling Log # 07-018                                   |  |  |           |  | Session XV - #5            |                  |  |                                 |                                |                                |  |  |  |
| Recorder/Witness  Amy Fox, Jupiter Police I  | Crash:   | ⊠ No   | ne   |           | Ca   | Case # 07-001701           |                  |  |                                 |                                |                                |  |  |  |
| Arrestee's Name (Last, First, M  |  | Fatal   Injury   Property     Date of Birth   Sex   Race   Arresting Officer (Name, ID#) |  |           |  |                            |                  |  |                                 |                                |                                |  |  |  |
| Edwards, Joan E.   |  |  | 1/16/8<br>Breath R   |           |  |                            |                  |  |                                 |                                |                                |  |  |  |
|  | Date Examined / Time /Location<br>6/04/07 2300 Lakeland P.D. |  |  |           |  | t Refused [<br>rument #: 4 |                  | Chemical Test: Urine ☐ Blood ☒ Test or tests refused ☐ |                                 |                                |                                |  |  |  |
| Miranda Warning Given  | ⊠ Yes  |  | e you eater  |           |  |                            |                  | been drinking?   | How n                           | much?                          | Time of last drink?            |  |  |  |
| Given By: Ofc. Floyd Time now/ Actual  | ☐ No<br>Vhen did you la                                      | Nothing  |  |           | N/A<br>ou sick or in   | Nothing                    | <u> </u>         | Are you dia  | netic or en                     | pilentio?                      | N/A                            |  |  |  |
| The state of the s | I don't reme   | mber"  |  | ⊠ Y       | es 🗆 No  |                            | mach             | ☐ Yes ☑  | ⊠ No                            |                                |                                |  |  |  |
| Do you take insulin?  ☐ Yes ⋈ No   |  |  | ou have any<br>Yes 🖾 l   |           | cal defects?   |                            |                  |  |                                 | e care of a doctor or dentist? |                                |  |  |  |
| Are you taking any medication of   | or drugs?  |  | Attit  |           |  |                            |                  | 1 L i es 🗵   | Yes ⊠ No Coordination:          |                                |                                |  |  |  |
| ☐ Yes ⊠ No   |  | 15.0   |  |           | ed, coopera  | ative                      |                  | - Ct   |                                 | or, unste                      |                                |  |  |  |
| Speech: Rambling, slurred  |  | Breath   | h Odor: No   |           | 10 1   |                            | _                | Face: Sweaty,  | dazed a                         | appearan                       |                                |  |  |  |
| Corrective Lenses:   ☐ Glasses ☐ Contacts, if s  |  | □ Soft   |  | nal 🗆     | ned Conjuncti<br>Bloodshot   | □ Watery                   |                  | Blindness:   |                                 | ght                            | Tracking:<br>☑ Equal ☐ Unequal |  |  |  |
| Pupil Size:  |  |  |  |           | Vertical Nyst ☐ Yes  ☐   |                            |                  | Able to follow<br>☑ Yes                                |                                 |                                | Eyelids Normal Droopy          |  |  |  |
| Pulse and time   | HGN  |  | Left   | Eye       | Right Eye  | ;                          | 0                | Convergence  |                                 | (                              | ONE LEG STAND                  |  |  |  |
| 1. 100 / 2310  | Lack of Sme  |  | -  | No        | No   | 1                          |                  |  | 7                               |                                | (TAY6) (Z(A)8)                 |  |  |  |
| 2. <u>108</u> / <u>2325</u><br>3. <u>104</u> / <u>2337</u>   | Angle of On  |  |  | No<br>one | None<br>None   | - \                        | D:-14            | eve Left ev  | -                               |                                | A 200                          |  |  |  |
| Romberg Balance  |  | Walk and Turn test   |  |           |  |                            |                  |  |                                 |                                |                                |  |  |  |
| 1" 1" 3" 3"  | M M M M M M M M M M Cannot keep balance XX                   |  |  |           |  |                            |                  |  |                                 |                                |                                |  |  |  |
| 20   | Starts too soon  |  |  |           |  |                            |                  |  | I I                             | L R                            |                                |  |  |  |
| ΙΥΥ  | COCIE  | (D)(E) 1   | 160  | 1         | Stops w  | alking                     |                  | XX   | ☐ ☐ Sways while balancing (0/0) |                                |                                |  |  |  |
|  | M  | ммм  | MMN  | 1M        | Misses I   | Misses heel-toe            |                  |  |                                 |                                | lopping (0/0)                  |  |  |  |
|  |  |  |  |           | Steps of   |                            | all              | all steps all steps                                    |                                 |                                |                                |  |  |  |
|  | Missed he  | el to toe  | on all ste   | ps        | Raises a   |                            |                  | XXX XXX Test stopped                                   |                                 |                                |                                |  |  |  |
| Internal clock   | Describe   | Turn   | Turned use   |           |  | ot do test                 | (ext             |  | Э Т                             | Type of t                      | footwear: Flip-flops           |  |  |  |
| 90 estimated as 30 seconds   | direction  |  |  |           | Kept st  | opping                     |                  |  |                                 |                                |                                |  |  |  |
| Draw lines to sp   | ots touched  |  | PUPIL  | SIZE      | Room lig<br>2.5 - 5.0  |                            | rknes<br>) – 8.5 |  | _                               | Nasal area:<br>Clear           |                                |  |  |  |
| <b>A</b> / ·   |  |  | Left   | Eye       | 6.5  | 9                          | 9.0              | 6.5  |                                 |                                |                                |  |  |  |
| • (  | )) <b>4</b>  |  | Right  | Eve       | 6.5  | -                          | 9.0              | 6.5  |                                 | Oral cavity: Clear             |                                |  |  |  |
| No:  | 2/2  |  | ragin 250  |           | 6.5  | ,                          | 9.0              | 6.5  |                                 |                                |                                |  |  |  |
| 2 (1 3)  | > K)/  | 1  |  |           | R  |                            |                  | EBOUND DILATION  ☐ Yes ☑ No                            |                                 |                                | EACTION TO LIGHT:<br>OW        |  |  |  |
| 4  | 1  | 3/   |  |           | RIGH   | T ARM                      |                  |  | LEFT                            |                                |                                |  |  |  |
| 5  | 1  | 7  |  |           | The same of the sa |                            | ,                |  |                                 |                                |                                |  |  |  |
|  | IX   | 2/   |  |           |  |                            | 3                | _  |                                 |                                |                                |  |  |  |
|  |  |  |  |           |  |                            | 2                | 2  | 1                               | -                              |                                |  |  |  |
|  |  |  |  |           |  |                            |                  |  |                                 |                                |                                |  |  |  |
| Blood pressure   | Temper   |  | 1  | E         | = -  |                            | ~                |  | ~                               |                                | B                              |  |  |  |
| 148/110<br>Muscle tone:  | 100  | .0   | -  |           | 2  |                            |                  | _  |                                 |                                | 2                              |  |  |  |
| □ Normal □ Flaccid ☑ Rigid Nothing observed  |  |  |  |           |  |                            |                  |  |                                 |                                |                                |  |  |  |
| What drugs or medications have<br>"Nothing"  | you been using   |  | How much? Time of use? Where were the drugs used? (Location) No answer No answer |           |  |                            |                  |  |                                 | used? (Location)               |                                |  |  |  |
| Date / Time of arrest:<br>6/04/07 2235   | Time DRE v   | as notified:   |  | aluation  | start time:  | Evaluati                   |                  | mpletion time:   |                                 | inct/Station:                  | :                              |  |  |  |
| Officer's Signature:   | 1 2243   |  | DRE#   | 1         | Reviewed/ap  | proved by                  | / date:          | :  |                                 |                                |                                |  |  |  |
| Opinion of Evaluator:  | Rule Out   | Alcohol  | 00883  | /         |  | CNS Stimu                  | ulant            | ☐ Diss   | ociative An                     | esthetic                       | ☐ Inhalant                     |  |  |  |
|  | Medical  | CNS De   |  |           |  | Hallucinog                 |                  |  | otic Analge                     |                                | Cannabis  Revised. 06/07       |  |  |  |

Suspect: Edwards, Joan E.

- **LOCATION:** The evaluation was conducted at the Lakeland Police Department.
- **2. WITNESSES:** Officer Amy Fox of the Jupiter Police Department.
- **3. BREATH ALCOHOL TEST:** Edwards' breath test was a 0.00%.
- 4. NOTIFICATION AND INTERVIEW OF THE ARRESTING OFFICER: Writer was advised to contact Officer Floyd at Lakeland Police Department for a drug evaluation. It was determined that Officer Floyd had found the suspect standing on the hood of her vehicle in the intersection of S. Florida Ave and Alamo Drive. She was waving her arms and screaming at cars as they passed by. It was determined that she had driven her vehicle to the location. After failing the SFST's, the suspect was arrested for DUI.
- **5. INITIAL OBSERVATION OF SUSPECT:** Writer first observed the suspect in the interview room. She appeared dazed, disoriented and had difficultly standing.
- **6. MEDICAL PROBLEMS AND TREATMENT:** Suspect stated she felt sick to her stomach and felt like "throwing-up."
- 7. PSYCHOPHYSICAL TESTS: The suspect performed very poorly on the psychophysical tests. Romberg Balance: Suspect had an approximate 3" side to side sway and estimated 30 seconds in 90 seconds. Walk & Turn: Suspect missed heel to toe on each step, stopped walking twice and made an improper turn. One Leg Stand: The suspect put her foot down three times on each foot and the test was stopped for safety reasons. Finger to Nose: Suspect missed the tip of her nose on all six attempts.
- **8. CLINICAL INDICATORS:** The suspect's pulse, blood pressure and temperature were above the normal ranges. Her pupils were dilated in all three lighting levels.
- 9. SIGNS OF INGESTION: None were evident.
- 10. SUSPECT'S STATEMENTS: Suspect denied any medicine or drug use.
- 11. **DRE'S OPINION:** In my opinion Edwards is under the influence of a *Hallucinogen* and unable to operate a vehicle safely.
- **12. TOXICOLOGICAL SAMPLE:** The suspect provided a blood sample.
- **13. MISCELLANEOUS:** After completing the evaluation the suspect was transported to the local psychiatric ward for continued monitoring.

Rev. 03/08

# SESSION XVI DISSOCIATIVE ANESTHETICS

# SESSION XVI DISSOCIATIVE ANESTHETICS

Upon successfully completing this session the student will be able to:

- Explain a brief history of Dissociative Anesthetics and specifically PCP and its analogs.
- Identify common drug names and terms associated with this drug category.
- Identify common methods of administration for this drug category.
- Describe the symptoms, observable signs and other effects associated with this drug category.
- Describe the typical time parameters, i.e. onset and duration of effects, associated with this drug category.
- List the clues that are likely to emerge when the drug influence evaluation is conducted for a person under the influence of this drug category.
- Correctly answer the "topics for study" questions at the end of this session.

#### CONTENT SEGMENTS

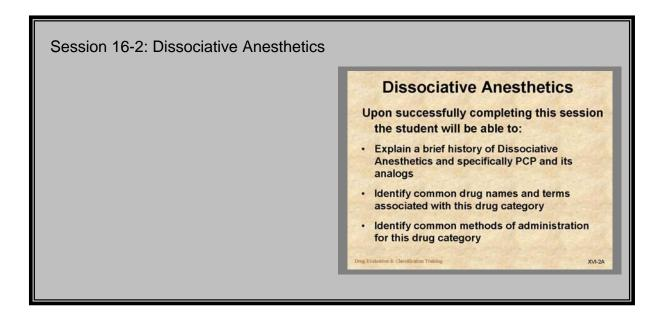
- A. Overview of Dissociative Anesthetics
- B. Possible Effects of Dissociative Anesthetics
- C. Onset and Duration of Effects
- D. Signs and Symptoms of Dissociative Anesthetics Overdose
- E. Expected Results of the Evaluation

#### LEARNING ACTIVITIES

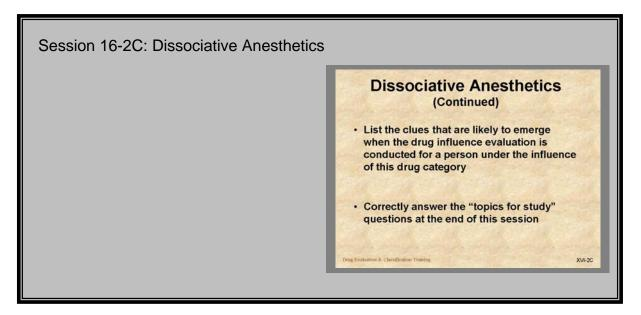
- Instructor-Led Presentations
- Review of DEC Exemplars
- Reading Assignments
- Video Presentations
- Slide Presentations

# I. DISSOCIATIVE ANESTHETICS





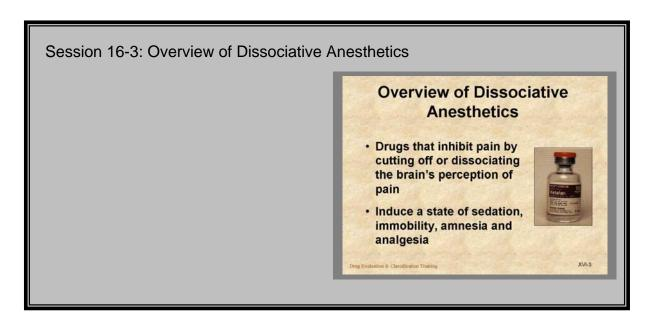
# Session 16-2B: Dissociative Anesthetics Dissociative Anesthetics (Continued) Describe the symptoms, observable signs and other effects associated with this drug category Describe the typical time parameters, i.e. on-set and duration of effects associated with this drug category Trig Eysbetice & Chertification Trailing XV-28



Briefly review the objectives, content and activities of this session.

# A. Overview of the Category

Point out that this category was changed from PCP to Dissociative Anesthetics by the IACP DRE Technical Advisory Panel in September 2005.



#### <u>Dissociative Anesthetics</u>

Dissociative Anesthetics include drugs that inhibit pain by cutting off or disassociating the brain's perception of pain. The drugs within this category normally will induce a state of sedation, immobility, amnesia and marked analgesia.

• Point out that the term "Dissociative Anesthesia" is derived from the strong feeling of dissociation from the environment that is expected by the user. PCP was the first drug used for this purpose.

# Phencyclidine (PCP)

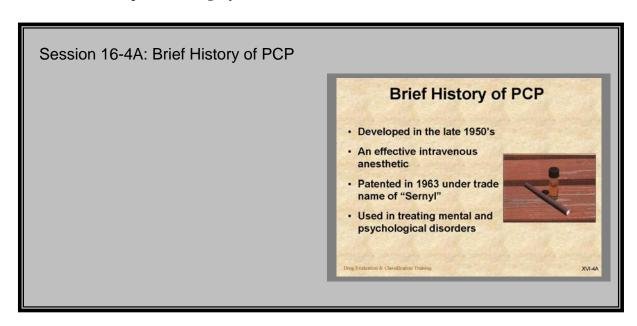
Phencyclidine or PCP, is a drug that, along with its analogs, are examples of this distinct drug category.

The chemical for PCP is Phenyl Cyclohexyl Piperidine.

Write the chemical name on the dry erase board or flip-chart, underlining the first "P", the first "C" and the last "P".

- PCP shares some characteristics with each of the three categories of drugs previously covered in this training.
- Point out that PCP and its analogs have often been referred to as "psychedelic anesthetics" because of the bizarre and varying effects they can cause.

- Point out that "Phencyclidine" is a contracted or a shortened form of the chemical name.
- Point out that an "analog" is a chemical that is very similar to the drug in terms of molecular structure or in psychoactive effects.
  - o It produces some effects that are similar to the effects of CNS Depressants.
- Examples of effects PCP shares with Depressants: Nystagmus, slurred speech, slowed responses.
  - It produces some effects that are similar to those of CNS Stimulants.
- Examples of effects PCP shares with CNS Stimulants: elevated vital signs and restlessness.
  - o In some respects it acts like a Hallucinogen.
- Point out that in many medical texts and other reference documents, PCP may be classified as a Hallucinogen. However, for purposes of the Drug Evaluation and Classification program, it is treated as a separate category.



Phencyclidine was first developed in the late 1950's.

Developed by Parke-Davis and Company, a leading pharmaceutical firm.

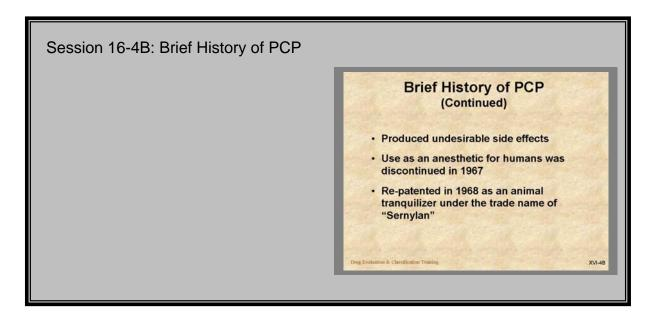
• The developers were searching for a drug that would serve as an efficient intravenous anesthetic.

• PCP proved to be a very effective anesthetic.

An anesthetic is an agent that reduces or abolishes sensation.

- It was patented and marketed in 1963 under the trade name Sernyl.
- It was used in the treatment of mental and psychological disorders, including schizophrenia.
- Many adverse side effects were experienced by persons who had been treated with PCP.

Point out that some of these side effects will be discussed later.

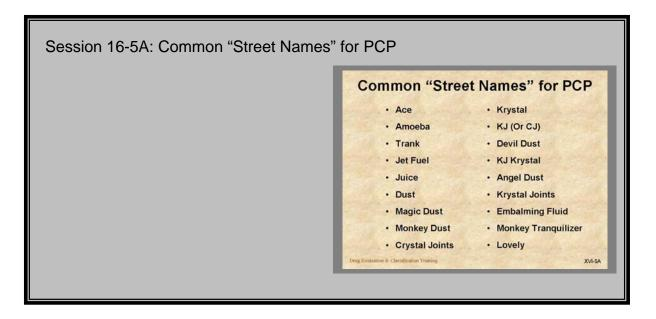


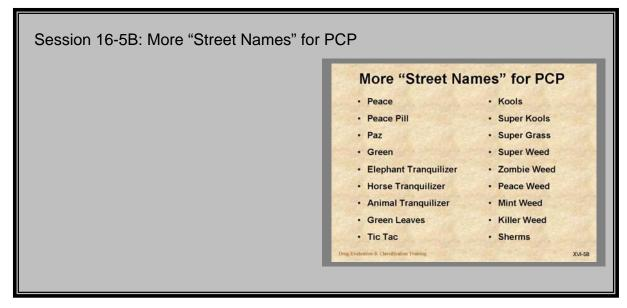
- In 1967, use of Phencyclidine as an anesthetic for humans was discontinued.
- In 1968, Parke-Davis re-patented PCP under the trade name Sernylan, which was restricted to use as a veterinary anesthetic.
- Sernyl for animals = Sernylan.
- However, Sernylan was often illicitly diverted to "street" use, so most legitimate manufacturing of PCP was stopped in 1978.
- Point out that this is why PCP sometimes goes by the "street" names "Monkey Dust"; "Elephant Tranquilizer"; "Horse Tranquilizer"; etc.

# The Manufacture of PCP

PCP is relatively easy to manufacture.

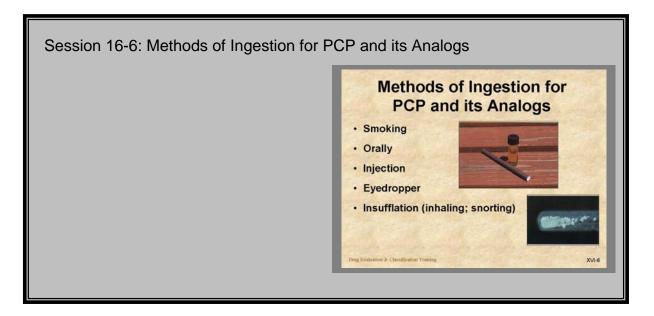
- The chemicals required to produce it are readily available commercially.
- The formula for producing PCP has been widely publicized.
- Emphasize, however, that there is some danger present in the manufacturing process. Illicit PCP laboratories frequently explode and burn.
- The hardware needed to combine the chemicals is very basic.





- Street names for PCP "angel dust," "crystal," "sherms," "elephant tranquilizer," and "water."
- Note that PCP labs commonly contain potassium cyanide and hydrochloric acid. If combined, those two chemicals produce the same lethal gas used in gas chambers designed for executions.
- Emphasize that officers should exercise great caution when they discover an illicit PCP lab.

Review the policy and procedures of the students' department for dealing with PCP labs and materials.



Methods of Ingestion: PCP

If available, display slides of the various PCP ingestion paraphernalia.

- Many users ingest PCP by smoking.
- PCP can be applied in either powder or liquid form to a variety of vegetable or leafy substances, which can then be smoked in a pipe or home made cigarette.
- Popular substances include mint leaves, parsley, oregano, tobacco, or marijuana.
- Note: Liquid PCP is especially dangerous because it can be absorbed through the skin. Hence, it could be used as a weapon.

- Point out that PCP smoke is very hot and can irritate the mouth and tongue. Mint leaves and similar material help to cool the smoke.
- Commercially prepared cigarettes can also be dipped in liquid PCP, allowed to dry and then smoked.
- Note: PCP adulterated cigarettes usually will be wrapped in metal foil to be preserved.
- Some users prefer to dip a string in liquid PCP, and then insert the string into a tobacco cigarette.
- Point out that "Kool" and "Sherman" brand cigarettes are popular for this, because they are mentholated. PCP adulterated cigarettes are sometimes called "Super Kools" or "Sherms."
- Note: White cigarette paper will be stained brown if adulterated with PCP. Brown cigarette paper will show white crystals, when adulterated.

PCP can also be insufflated or "snorted."

It can also be taken orally, in capsule or tablet form.

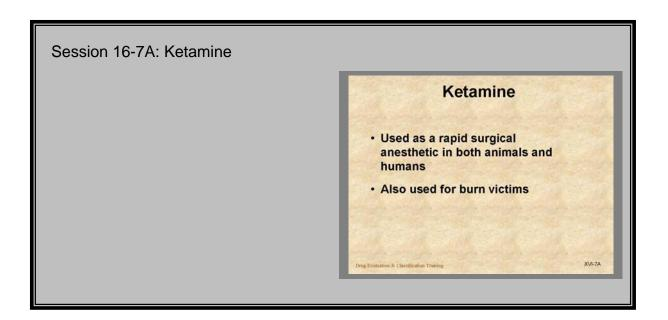
Some users inject liquid PCP, either directly into a vein, under the skin or into a muscle.

Some users have administered PCP to themselves by dripping liquid PCP onto their eyes, using an eyedropper.

Transdermal absorption of PCP has also been reported (i.e. when applied to the skin, especially as a liquid, PCP can penetrate directly into the body and bloodstream).

• Re-emphasize the danger to officers handling suspected drugs without proper protective gloves.

Solicit students' questions and comments about the overview of PCP.



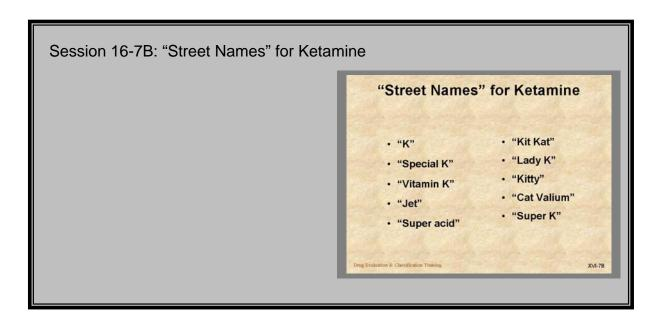
# **Ketamine**

Another drug in this category is called Ketamine. It continues to be manufactured and sold legitimately.

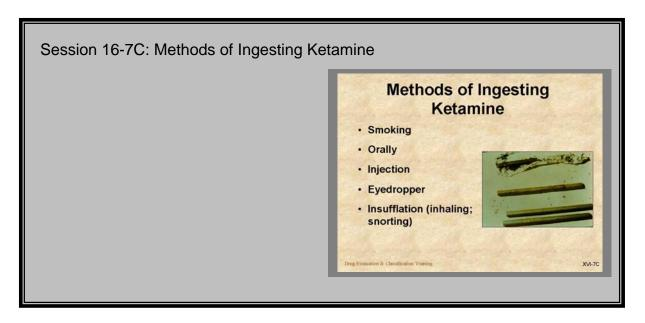
Write Ketamine on the dry erase or flip-chart.

Ketamine is a white, crystalline powder or clear liquid.

- Ketamine is used as a rapid surgical anesthetic, both for animals and humans, especially children.
- Some brand names of Ketamine: Ketalar, Ketaject, Ketaset, and Vetalar.
- Ketamine is also used for burn victims.



Street names include "K," "Special K," "Vitamin K," "Jet" and "Super acid."

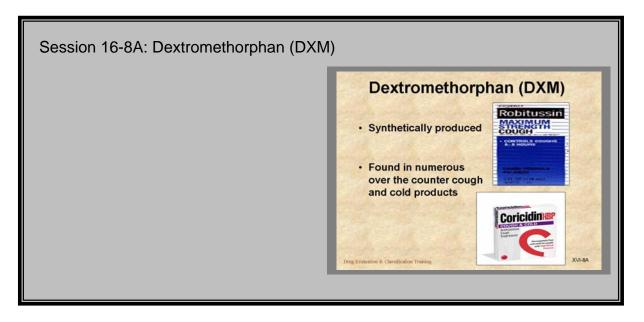


Ketamine can be applied in either powder or liquid form to a variety of vegetable or leafy substances, which can then be smoked in a pipe or homemade cigarettes.

Popular substances include mint leaves, parsley, oregano, tobacco, or marijuana.

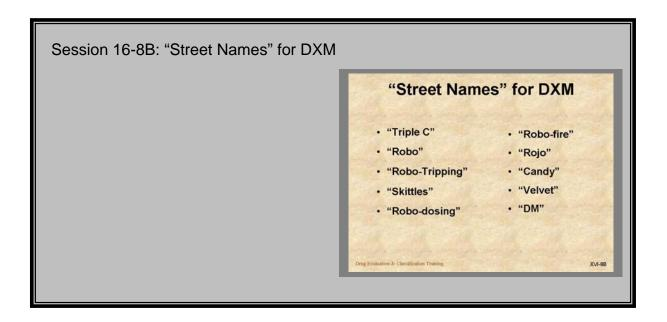
Commercially prepared cigarettes can also be dipped in liquid Ketamine, allowed to dry and then smoked.

Some users prefer to dip a string in liquid Ketamine, and then insert the string into a tobacco cigarette.

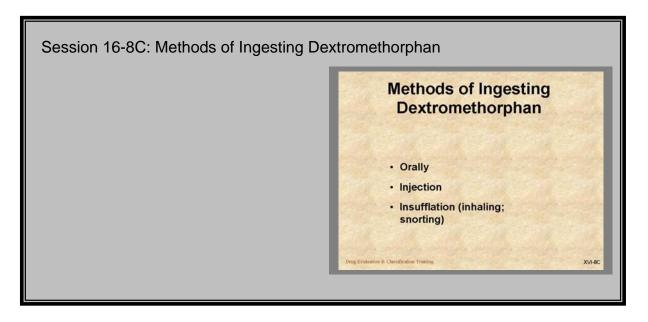


Another drug in this category is Dextromethorphan. It is sometimes referred to as "DXM" and is an ingredient found in numerous over-the-counter cough and cold remedies.

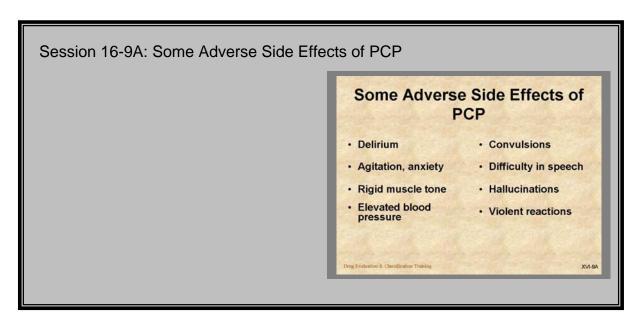
- Point out that DREs frequently encounter persons abusing DXM due to it's availability in so many over-the-counter products.
- Point out in some respects, DXM's effects can be similar to a CNS
  Depressant, CNS Stimulant, and Hallucinogen. It has been classified
  as a CNS Depressant in some medical texts and scientific/ research
  reports.
- Point out that DXM is often in other over-the-counter substances containing Acetaminophen, Chlorpheniramine, and Guaifenesin.
- DXM is a synthetically produced substance that is chemically related to Codeine, although it is not an opiate.
- When ingested in recommended dosage levels, DXM generally is a safe and highly effective cough suppressant; however, when ingested in large amounts, it produces negative physiological effects.
- DXM abusers normally ingest the drug orally, although some snort
- Some abusers ingest 250 to 1,500 milligrams in a single dosage.



• Street names for Dextromethorphan include: "DXM," "robo tripping," "Skittles," "Triple C," "Robo dosing," "DM," and "robo."



# B. Possible Effects



Continuing research has demonstrated that PCP and other Dissociative Anesthetics consistently produced the following adverse side effects:

- Delirium
  - o Delirium: confusion, incoherent speech, excitement, illusions, hallucinations, and disorientation.
- agitation, anxiety
- rigid muscle tone
- elevated blood pressure
- convulsions
  - o Convulsion: involuntary contortion of the muscles, producing contortion of the body and limbs.
- difficulty in speech
- hallucinations
- violent reactions

Some lingering and long term effects were also noted.

- Some patients complained of dizziness for several hours after their attention and consciousness appeared to be cleared of PCP's effects.
- Some patients report memory disorders and other psychological disorders resembling schizophrenia for several months and even years afterwards.

PCP has sometimes been called a psychotomimetic drug; i.e. it produces effects that mimic psychosis, or "craziness." When the craziness remains long after the drug has dissipated, we say that its effects were psychotogenic, i.e. it didn't simply mimic craziness, it caused craziness.


PCP is classified as a Dissociative Anesthetic, because it cuts off the brain's perceptions of the senses.

- PCP users often feel that their heads are physically separated from their bodies.
- They sometimes report feeling they are dead, and that their heads are floating away.

Cases of terribly bizarre, self destructive behavior have been reported with persons under the influence of PCP.

- Note: Instructors should feel free to replace or supplement these examples with others known personally to them.
- One young man methodically pulled his own teeth out, using a pair of pliers.
- Point out that PCP can render the user impervious to pain. It anesthetizes the central nervous system to the extent that surgery could be performed on the user while he or she is wide awake.
- Another individual suffered hallucinations of unbelievably grotesque monsters, and gouged out his own eyes to avoid seeing the monsters.
- Another young man drank rat poison, attempting to kill rats that he imagined were inhabiting his body.
- A nude woman plunged a butcher knife into her own eye, chest, groin and abdomen. She then threatened a police officer with the knife and was shot to death.
  - o Source: Washington Post, March 7, 1988.

# C. Onset and Duration of Effects



# PCP

- When PCP is smoked or injected, onset occurs within 1-5 minutes.
- When inhaled ("snorted") onset occurs in 2-3 minutes.
- Onset is considerably slower when PCP is taken orally: 30 60 minutes.
- The effects reach their peak in about 15-30 minutes, assuming the PCP was smoked, injected or snorted.
- The effects generally last 4-6 hours, but they can go somewhat longer.
- The user usually, but not always returns to normal within 24-48 hours.

# Ketamine

- Within seconds if smoked; duration varies.
  - o Point out that Ketamine abusers will often "re-administer" the drug due to it's relatively short duration of action.
- 1-5 minutes if injected; lasting 30-45 minutes.
- 5-10 minutes if snorted; lasting 45-60 minutes.

• 15-20 minutes if orally; lasting 1-2 hours.

Session 16-10: On-set and Duration of Effects for Dextromethorphan

On-Set and Duration of Effects
for Dextromethorphan (DXM)

Rapidly absorbed from the gastrointestinal tract

Peak plasma concentration is reached in approximately 2.5 hours

Expect antitussive effects in 15 – 30 minutes

Duration of effects is approximately 3 – 6 hours

Rapidly absorbed from the gastrointestinal tract

Repetition of effects in 15 – 30 minutes

Repetition of effects is approximately 3 – 6 hours

#### Dextromethorphan

- Point out that Dextromethorphan is demethylated to dextrorphan an active metabolite.
- Rapidly absorbed from the gastrointestinal tract and peak plasma concentrations are reached in approximately 2.5 hours.
- DXM is widely distributed and is rapidly and extensively metabolized by the liver.
- DXM exerts its antitussive effects within 15-30 minutes of oral administration. The duration of action is approximately 3-6 hours with conventional dosage forms.

# <u>DXM Plateau (or effect)</u>

Abusers will also ingest various amounts of DXM depending on their body weight and the effect or "plateau" that they are attempting to achieve. Plateau's include:

• Point out that the normal recommended therapeutic dosages of DXM are 10 to 20 milligrams for every four hours or 30 milligrams every 6 to 8 hours.

1st Plateau: Mild inebriation.

2<sup>nd</sup> Plateau: An effect similar to alcohol intoxication with mild hallucinations.

• Point out that speech at the 2<sup>nd</sup> plateau can become slurred, and short term memory may be temporarily impaired.

3<sup>rd</sup> Plateau: An altered state of consciousness where the abuser's senses, particularly vision, can become impaired.

4<sup>th</sup> Plateau: Mind and body dissociation or an "out of body" experience.

- Point out that abusers at the 4<sup>th</sup> plateau can lose some or all contact with his or her senses. The effects at this level are comparable to PCP.
- Other effects include: blurred vision, body itching, rash, sweating, fever, hypertension, shallow respiration, diarrhea, toxic psychosis, and an increased heart rate, blood pressure and body temperature.
- Acute dose between 250 1500 mg.

Solicit students' questions and comments concerning onset and duration factors.

#### D. Signs and Symptoms of Dissociative Anesthetic Overdose

In addition to the bizarre, violent and self destructive behavior discussed previously, persons severely intoxicated by Dissociative Anesthetics may exhibit definite and extreme symptoms signifying a medically dangerous condition.

- A deep coma, lasting up to 12 hours.
- Seizures and convulsions.
- A danger associated with severe Dissociative Anesthetics intoxication is that the person may die due to respiratory depression.
- There is also some evidence that Dissociative Anesthetics may trigger a heart attack, if the user had some pre-existing condition disposing him or her to possible cardiac problems.
- Eyes generally open with a blank stare.

There is also some evidence that prolonged use of Dissociative Anesthetics can lead to psychosis, which can be permanent.

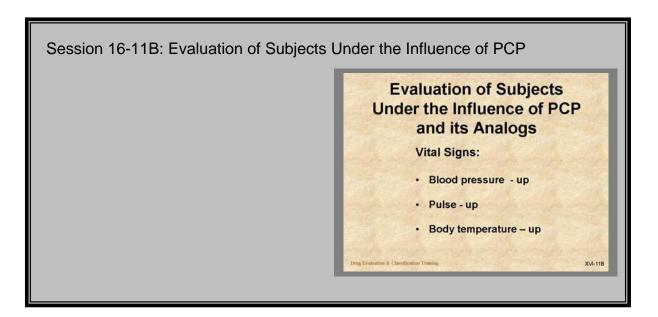
Solicit students questions and comments concerning signs and symptoms of Dissociative Anesthetic overdose.

# E. Expected Results of the Evaluation

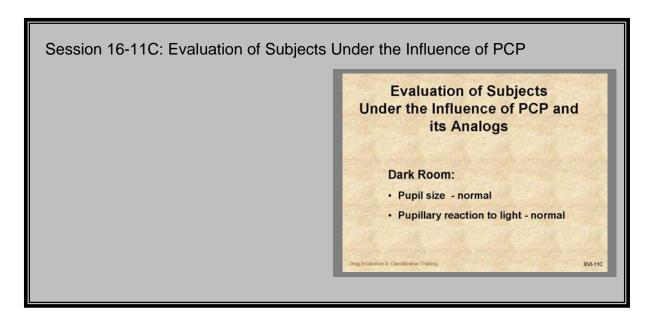
# Session 16-11A: Evaluation of Subjects Under the Influence of PCP Evaluation of Subjects Under the Influence of PCP and its Analogs Horizontal Gaze Nystagmus - present with a very early angle of onset (maybe "immediate" or even "Resting" Nystagmus) Vertical Gaze Nystagmus - present Lack of Convergence - present Impaired performance will be evident on Romberg, Walk and Turn, One Leg Stand and Finger to Nose tests

- Horizontal Gaze Nystagmus generally will be present with a very early angle of onset.
  - o Note: So-called "Resting Nystagmus" may be evident, especially with high doses.
  - o Remind the students that Resting Nystagmus is a distinct jerking of the eyeballs even as the subject stares straight ahead.
- Vertical Gaze Nystagmus usually will be present.
- Lack of convergence will generally be present.
- Performance on Romberg will be impaired: internal clock may be slowed.
- Performance on Walk and Turn, One Leg Stand, and Finger to Nose will be impaired: muscle tone will usually be rigid.

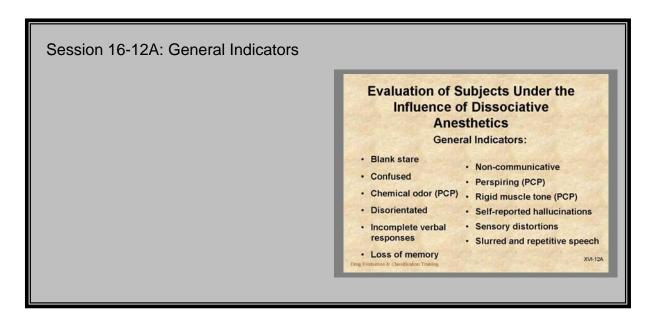
With PCP, the subject may exhibit a "high gait ataxia" or "moon walking," i.e. taking abnormally high and slow steps, as though he or she were trying to step over obstacles in his or her path.



- Blood pressure will generally be elevated.
- Body temperature will generally be up.



- Pupil size will be normal.
- Reaction to light will be normal.
- Muscle tone will generally be rigid.



# **General Indicators**

Point out that many, but not all of the general indicators for PCP and DXM are very similar.

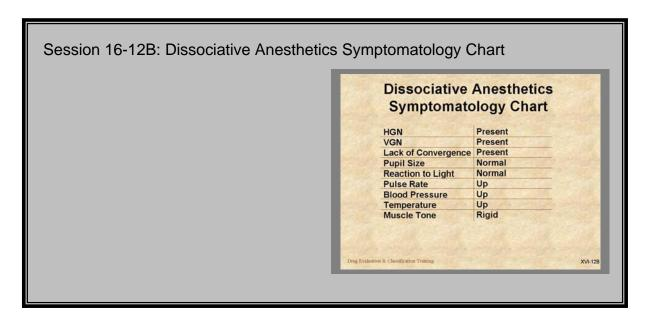
- Blank stare
- Confused
- Chemical odor (PCP)
- Cyclic behavior (PCP)

Note: PCP abusers may display "Cyclic behaviors" which mean that the signs and symptoms tend to increase and decrease cyclically.

- Difficulty with speech
- Disoriented
- Early HGN angle of onset
- Hallucinations

Note: Especially auditory hallucinations.

- Incomplete verbal responses
- Non-communicative
- Perspiring (PCP)
- Sensory distortions
- Possibly violent
- Slurred and repetitive speech
- Warm to touch (PCP)



# <u>Summary</u>

- Expected results of the evaluation.
- Point out that as with other drug categories, DREs should not specify the exact drug such as PCP, Ketamine or DXM.
- When a DRE concludes that a subject is impaired by a Dissociative Anesthetic, such as PCP or DXM, the report should state that "the subject is under the influence of a Dissociative Anesthetic."

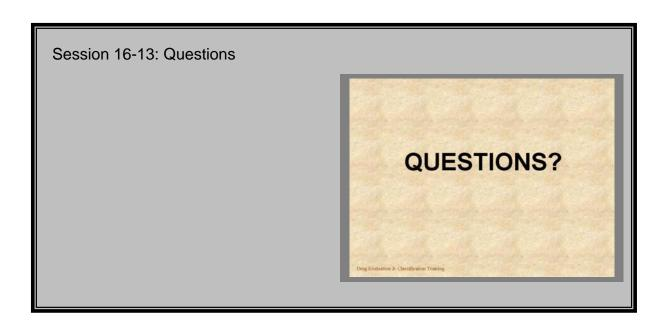
# **Demonstrations**

Video Demonstrations

Drug Evaluation and Classification Exemplar Demonstrations

<u>Point out</u> that the one-page narrative in the example exemplars are not to be construed as the recommended or approved narrative report. The actual narrative report submitted by DREs will be more detailed.

- Point out that as with other drug categories, DREs should not specify the exact drug such as PCP, Ketamine or DXM.
- Point out that tolerance may reduce some Dissociative Anesthetic symptoms. Show video of subject(s) under the influence of Dissociative Anesthetics. Relate behavior and observations to the drug Symptomatology Chart.



Solicit questions or comments concerning expected results of the drug evaluation of Dissociative Anesthetic subjects.

### TOPICS FOR STUDY

1. What was the original purpose for which PCP was first patented and marketed?

It was developed in the 1950's as an intravenous anesthetic.

2. Why do many PCP smokers prefer to adulterate <u>mentholated</u> cigarettes with PCP?

PCP smoke is very hot, so users will cool it through the use of mentholated cigarettes.

3. What is Ketamine?

An analog of PCP used as a surgical anesthetic, both for animals and humans, especially children.

4. What does the term "dissociative anesthetic" mean?

A dissociative anesthetic inhibits pain by cutting off (or dissociating) the brain's perception of the pain. PCP and its analogs are considered dissociative anesthetics.

5. "Phencyclidine" is a contraction of what three words?

Phenyl Cyclohexyl Piperidine

|  |                         | DR  | RUG IN              | NFLU   |                               |                  | ALI                     | UATION                                |                          |                              |  |  |  |
|--|-------------------------|---|---------------------|--|-------------------------------|------------------|-------------------------|---------------------------------------|--------------------------|------------------------------|--|--|--|
| Evaluator  | <b>D</b> D              |   | DRE # Rolling Log # |  |                               |                  |                         |                                       | Cassian                  | VVI #1                       |  |  |  |
| Sgt. Gerry Britt, Yamouth                              | 00748<br>Crash:         | 0 None  | 07-12-0             | 002  | Session XVI- #1 Case # 388661 |                  |                         |                                       |                          |                              |  |  |  |
| Dr. Jack Richman                                       |                         |   | ☐ Fatal [           | Injury   |                               |                  |                         |                                       |                          |                              |  |  |  |
| Arrestee's Name (Last, First, Mi                       | ddle)                   |   | TOTAL STREET        | Date of Birth Sex Race Arresting Officer (Name, ID#) |                               |                  |                         |                                       |                          | 7.4.05                       |  |  |  |
| Ross, Robert H.  Date Examined / Time /Location        | 9/6/79                  |   | M                   | W  |                               | Deb Batista, M   | Aiddlebor<br>Chemical T |                                       |                          |                              |  |  |  |
|  | Breath Re<br>Results: 0 |   |                     | Refused [<br>iment #: 1                              |                               |                  |                         | 'est: Urine ☐ Blood ☒ tests refused ☐ |                          |                              |  |  |  |
| Miranda Warning Given                                  | ddleboro P.             |   | e you eaten         | Military.  | 2016/07                       |                  |                         | een drinking?                         | How much?                |                              |  |  |  |
| Given By: Sgt. Batista                                 | □ No                    | Chicken   |                     |  |                               | Nothing          |                         |                                       |                          | N/A                          |  |  |  |
|  | hen did you la          |   |                     | Are you  | sick or inju                  | red?             |                         | Are you diabetic                      | u diabetic or epileptic? |                              |  |  |  |
|  | esterday                | 6 hrs   |                     | ☐ Yes  |                               |                  |                         |                                       | ☐ Yes ⊠ No               |                              |  |  |  |
| Do you take insulin?                                   |                         |   | ou have any         |  | defects?                      |                  |                         | he care of a doctor or dentist?       |                          |                              |  |  |  |
| ☐ Yes ☒ No  Are you taking any medication of           | r dmas?                 |   | Yes ⊠ N<br>Attitu   |  |                               |                  | -                       | ☐ Yes ⊠ No                            | Coordination:            |                              |  |  |  |
| ☐ Yes ⊠ No   | i citugs:               |   |                     | ive, coop  | perative                      |                  |                         |                                       | Figure and Section 25 of | aggering                     |  |  |  |
| Speech:  |                         |   | Odor:               | -  | porturi                       | _                | F                       | ace:                                  | 1 001, 00                |                              |  |  |  |
| Slurred, slow and low                                  |                         | Che   | mical odo           | r  | 0 1 1                         | (FA11)           |                         | Flushed and sw                        | eatv                     | I m 1:                       |  |  |  |
| Corrective Lenses:  ☐ None ☐ Glasses ☐ Contacts, if so | o 🔲 Hard                | □ Sof   |                     |  | Conjunctive                   |                  | 1 2 17                  | Blindness:<br>☑ None ☐ Left           | Right                    | Tracking:  ⊠ Equal □ Unequal |  |  |  |
| Pupil Size:  |                         | 50R   |                     |  | tical Nysta                   |                  |                         | Able to follow stim                   | -                        | Eyelids Normal               |  |  |  |
| ☐ Unequal (expl  | ain)                    |   |                     |  | Yes 🗆                         |                  |                         | ⊠ Yes □ ì                             |                          | □ Droopy                     |  |  |  |
| Pulse and time   | HGN                     |   | Left E              | lye 1  | Right Eye                     |                  |                         |                                       |                          | ONE LEG STAND                |  |  |  |
| 1. 100 / 2150  | Lack of Sme             | ooth Pursuit  | V                   | es   | Yes                           | 1 -              | Co                      | nvergence                             |                          |                              |  |  |  |
| 2. 102 / 2204  | Maximum I               |   | 1                   | es   | Yes                           | 1                | 7                       | <b>(</b>                              | )                        | T37 346                      |  |  |  |
| 3. 98 / 2217   | Angle of Or             | set   | Imme                |  | Immediate                     |                  | Right ev                | ve Left eve                           |                          | 3 2                          |  |  |  |
| Romberg Balance  | Walk and                |   |                     |  |                               |                  |                         |                                       |                          |                              |  |  |  |
| 3" 3" 3" 3"  | MN                      | M M/S   | M M M/S             | M.   | Cannot k                      | eep balance      | · _A                    |                                       | $\dashv$                 |                              |  |  |  |
| ~ ~  | 000                     | 100   | 100 m               | 1  | Starts too                    | soon             | <u>X</u>                |                                       |                          |                              |  |  |  |
|  | 1                       |   |                     | 7  |                               |                  | 1 <sup>st</sup> 1       | Nine 2 <sup>nd</sup> Nine             | L R                      |                              |  |  |  |
| YY   | (D)                     | TO TOTAL  | TO TO               | OFF OFF  | Stops wa                      | lking            | ,                       | x x                                   |                          | Sways while balancing (1/1)  |  |  |  |
|  | \ M                     | A M M   | M M M               | MM   | Misses he                     | cel-toe          |                         | Steps All Step                        |                          | Uses arms to balance (1/1)   |  |  |  |
|  | l Will                  | VI IVI IVI  | IN INI INI          | 141 141  | Steps off                     | line             |                         |                                       |                          | Hopping                      |  |  |  |
| / /\   | Walked st               | iff legge   | d                   |  | Raises ar                     | ms               |                         | X X                                   |                          | Puts foot down (3/3)         |  |  |  |
| Circular sway  | 1 21 21 22 22           |   |                     |  | Actual ste                    | 500              | X                       | XX XX                                 | -                        | Test stopped                 |  |  |  |
| Internal clock   | Describe                | Turn: Spu   | n around            |  | CASAGE NO.                    | t do test        | (exp                    | 9 9<br>lain)                          | Type                     | of footwear: Boots           |  |  |  |
| 45 estimated as 30 seconds                             |                         |   |                     | aran I   | N/A                           |                  | DOMESTICS:              |                                       |                          |                              |  |  |  |
| Draw lines to sp                                       | ots touched             |   | PUPIL               | SIZE   | Room ligh<br>2.5 - 5.0        |                  | rkness<br>- 8.5         | Direct<br>2.0 – 4.5                   | Nasal a                  |                              |  |  |  |
|  |                         |   | Left I              | Eye  | 4.0                           |                  | 5.0                     | 3.5                                   | Clear                    |                              |  |  |  |
| A (1   | 11                      | A .   |                     |  | 1                             |                  |                         |                                       | Oral ca                  | wity:                        |  |  |  |
|  | ) / A                   | -   | Right               | Eye  | 4.0                           |                  | 6.0 3.5                 |                                       | Clear                    | , chemical odor              |  |  |  |
| 2/   | 24                      |   | 1972                |  |                               |                  |                         |                                       |                          |                              |  |  |  |
| an aik   | > K1                    | 1   |                     |  |                               | F                | REBOU                   | UND DILATION                          |                          | REACTION TO LIGHT:           |  |  |  |
| 2) (1)   | y 2                     | 17  |                     |  |                               |                  |                         | ☐ Yes                                 | 052012                   | Normal                       |  |  |  |
|  | 1                       | /   |                     |  | RIGHT                         | ARM              |                         |                                       | LEF                      | T ARM                        |  |  |  |
| V / =  | XX                      | 27  |                     | _  | _                             | _                |                         |                                       |                          |                              |  |  |  |
| (5)  | 1                       | 6   |                     | E ,  |                               | _                | ,                       |                                       | ·                        |                              |  |  |  |
|  |                         |   |                     |  |                               | /                | 3                       |                                       | 0                        |                              |  |  |  |
|  |                         |   |                     |  | _                             |                  | 1                       |                                       | don't                    |                              |  |  |  |
|  |                         |   |                     | ,  | /                             |                  |                         |                                       |                          |                              |  |  |  |
|  |                         |   |                     | (  | $\underline{\hspace{1cm}}$    |                  |                         |                                       |                          | $\sim$                       |  |  |  |
| Blood pressure   | Tempe                   | rature  | 1                   | =  |                               |                  |                         |                                       |                          |                              |  |  |  |
| 146/100  | 99                      |   |                     | -  |                               | _                |                         |                                       |                          | 2                            |  |  |  |
| Muscle tone:   |                         | W. V.   |                     |  |                               |                  |                         | Nothing obser                         | ved                      |                              |  |  |  |
| ☐ Normal ☐ Flaccid Comments: Very rigid arms           | D                       | Rigid   |                     |  |                               |                  |                         | ousel                                 | L Marie Colo             |                              |  |  |  |
| What drugs or medications have                         | you been using          |   | v much?             |  |                               |                  | ime of                  |                                       | were the dr              | rugs used? (Location)        |  |  |  |
| Nothing Date / Time of arrest:                         | Time DDF                | N/A No answer No answer  DRE was notified: Evaluation start time: Evaluation completion time: Precinct/Station: |                     |  |                               |                  |                         |                                       |                          |                              |  |  |  |
| 09/18/07 2100  | 2120                    | vas notified  | 21                  |  | art time:                     | Evaluati<br>2250 | on con                  | ipietion time:                        | Precinct/Sta             | ition:                       |  |  |  |
| Officer's Signature:                                   | 1 2120                  |   | DRE#                |  | viewed/app                    |                  | / date:                 |                                       |                          |                              |  |  |  |
|  |                         |   | 007480              |  |                               |                  |                         |                                       |                          |                              |  |  |  |
|  | Rule Out                | Alcoho  |                     |  |                               | CNS Stimu        |                         |                                       | tive Anestheti           |                              |  |  |  |
|  | Medical                 | CNS D   | epressant           |  |                               | Hallucinog       | gen                     | ☐ Narcotic                            | Analgesic                | ☐ Cannabis                   |  |  |  |

Suspect: Ross, Robert H.

- 1. **LOCATION:** The evaluation was conducted at the Middleboro Police Department.
- **2. WITNESSES:** Arresting officer; Sergeant Deb Batista of the Middleboro Police Department and Dr. Jack Richman of New England College of Optometry.
- **3. BREATH ALCOHOL TEST:** Ross' breath test was 0.00%.
- 4. NOTIFICATION AND INTERVIEW OF THE ARRESTING OFFICER: Writer was contacted and advised to contact Sergeant Batista at the Middleboro Police Department for a drug evaluation. Sergeant Batista advised that she had observed the suspect driving on N. Main Street at approximately 10 mph drifting within his lane and nearly hitting other vehicles. When stopped, the suspect appeared dazed and did not know where he was or where he was going. He had a blank stare and appeared very confused. He was arrested for DUI after performing poorly on the SFST's.
- 5. INITIAL OBSERVATION OF SUSPECT: Writer first observed the suspect in the interview room at M.P.D. He appeared dazed and disoriented, had a fixed stare and responded very slowly to questions. He was perspiring heavily and had rambling speech.
- 6. MEDICAL PROBLEMS AND TREATMENT: None noted or stated.
- 7. PSYCHOPHYSICAL TESTS: Romberg Balance: Suspect swayed approximately 3" in a circular motion and estimated 30 seconds in 45 seconds. Walk & Turn: Suspect started walking immediately and lost his balance during the instructions, stepped off the line twice, stopped walking twice, used his arms for balance and missed heel to toe on all steps. One Leg Stand: Suspect was unable to complete the test on either foot. Finger to Nose: Suspect missed the tip of his nose on four of the six attempts. His arm movements were very rigid.
- 8. CLINICAL INDICATORS: Suspect exhibited an immediate onset of HGN. Vertical Gaze Nystagmus and Lack of Convergence were also present. The suspect's pulse, blood pressure and temperature were above the normal ranges.
- **9. SIGNS OF INGESTION:** There was a strong chemical odor on the suspect's breath.
- 10. SUSPECT'S STATEMENTS: The suspect stated that he did not use any drugs.
- 11. **DRE'S OPINION:** In my opinion Ross is under the influence of a Dissociative Anesthetic and unable to operate a vehicle safely.
- **12. TOXICOLOGICAL SAMPLE:** The suspect provided a blood sample.
- 13. MISCELLANEOUS: Rev. 03/08

|  |  | DR                | UG IN  | IFL  | UENCE  | EVA                            | LU   | JATION                       |                 |  |  |  |  |  |
|--|--|-------------------|--|--|--|--------------------------------|--|------------------------------|-----------------|--|--|--|--|--|
| Evaluator  | DRE#                                   | DRE# Rolling Log# |  |  |  |                                |  |                              |                 |  |  |  |  |  |
| Officer Steve Dunn, Anchorage P.D. Recorder/Witness  |  |                   | 0011218 07-5-33<br>Crash: ⊠ None                           |  |  | Session XVI- #2                |  |                              |                 |  |  |  |  |  |
| Officer Chris Ritala, A.P.D.   |  |                   | ☐ Fatal ☐ Injury ☐ Property                                |  |  |                                | COMMERCIAL DESCRIPTION OF STREET                           |                              |                 |  |  |  |  |  |
| Arrestee's Name (Last, First, Mic  | Date of Bi                             | 18.000            | Race   |  | ting Officer (Na   | 9 41274                        |  |                              |                 |  |  |  |  |  |
| Albright, Jeremy J.  |  |                   | 4/10/86 M  |  |  | W lefused □                    |  | cer David Po                 | Chemical To     | ck, A.P.D. #1374  Themical Test: Urine □ Blood ☑ |  |  |  |  |
| Date Examined / Time /Location<br>04/30/07, 1420 hrs. 4 <sup>th</sup> Ave. Substation  |  |                   | Breath Results: Test Refused<br>Results: 0.00 Instrument # |  |  |                                |  | tests refused                |                 |  |  |  |  |  |
| Miranda Warning Given  | ☐ Yes                                  | What have         | you eaten  | today?   | When? W  | hat have                       | you be   | en drinking?                 | How much?       | Time of last drink?                              |  |  |  |  |
| Given By: Ofc. Pollock   | ourger & fries 11AM Water              |                   |  |  | N/A N/A  |                                |  |                              |                 |  |  |  |  |  |
|  | w long Are you sick or injured?        |                   |  |  |  | Are you diabetic or epileptic? |  |                              |                 |  |  |  |  |  |
|  |  |                   | s 🛭 No   |  | ☐ Yes ☒ No  Are you under the care of a doctor or dentist? |                                |  |                              |                 |  |  |  |  |  |
| Do you take insulin?  ☐ Yes ⊠ No   | u have any<br>Yes N                    |                   | ai defects?  |  | Yes ⊠ No   |                                |  |                              |                 |  |  |  |  |  |
| Are you taking any medication o  | Attitu                                 |                   |  |  | Coordination:  |                                |  |                              |                 |  |  |  |  |  |
| ☐ Yes ⊠ No   |  |                   |  | perativ  | /e   |                                | Slow and deliberate  |                              |                 |  |  |  |  |  |
| Speech:  |  | Breath            |  |  |  |                                | Face:  |                              |                 |  |  |  |  |  |
| Slurred  Corrective Lenses:   None   |  | INOIT             |  | al<br>Eyes: ⊠ Reddened Conjunctiva                         |  |                                |  | Flushed Blindness: Tracking: |                 |  |  |  |  |  |
| Glasses Contacts, if so  | Hard                                   | □ Soft            | ☐ Norm   | □ Normal □ Bloodshot □ Watery                              |  |                                |  | None ☐ Left                  |                 | ☑ Equal ☐ Unequal                                |  |  |  |  |
| Pupil Size: 🗵 Equal  |  |                   |  | Vertical Nystagmus   |  |                                |  | Able to follow sti           |                 | Eyelids Normal                                   |  |  |  |  |
| Unequal (expl  | ain)<br>I HGN                          |                   | I and E  |  |  |                                |  | ⊠ Yes □                      | No 34           | ONE LEG STAND 36                                 |  |  |  |  |
|  | (277,772)                              |                   | 44(14)44(34)   | es   | 579  |                                | Co   | nvergence                    | 34              | ONE DEG STAIRD 30                                |  |  |  |  |
| 1. <u>110</u> / <u>1430</u>  |  |                   |  |  | Yes  |                                | 3  |                              | )               |  |  |  |  |  |
| 2. 112 / 1446  |  |                   |  | es   | Yes  | -                              | Right ex   |                              |                 | OR CO  |  |  |  |  |
| 3. 110 / 1501<br>Romberg Balance   |  |                   | 1 Imme   | Immediate Immediate  |  |                                |  |                              | -               |  |  |  |  |  |
| Romoeig Balance  | Romberg Balance Walk and Turn test M M |                   |  |  |  |                                |  | Cannot keep balance X        |                 |  |  |  |  |  |
| 2" 2" 2" 2"  |  |                   |  | Starts too soon  |  |                                |  |                              |                 |  |  |  |  |  |
| 00   | @@                                     | (P)@(A            | 14/00/0  | 1 <sup>st</sup> Nine 2 <sup>nd</sup> Nine ⊠ Sways while ba |  |                                |  |                              |                 |  |  |  |  |  |
|  | COLET TO                               | 4) WOOD           | ומיפול   | mari   | Stops walk   | ing                            |  | VIIIC Z IVI                  |                 | Uses arms to balance (1/1)                       |  |  |  |  |
|  | Land                                   |                   | Misses heel-toe  |  |  |                                |  |                              |                 | Hopping  |  |  |  |  |
| ] ],   | \                                      |                   |  | Steps off line   |  |                                |  | XX                           |                 | ☐ Puts foot down  Leg tremors                    |  |  |  |  |
|  | Walled                                 | lawii.            | Raises arms  |  |  |                                |  |                              | -               |  |  |  |  |  |
|  | Walked s                               | lowly             |  |  | Actual step  |                                |  |                              |                 | Log tremers                                      |  |  |  |  |
| Internal clock   | Describe T                             |                   |  |  | Cannot   | GENERAL STATE                  |  | 9 9                          | Type            | of footwear:                                     |  |  |  |  |
| 28 estimated as 30 seconds   |  |                   |  |  | N/A  | do test                        | (exp   | iain)                        |                 | Tennis shoes                                     |  |  |  |  |
| Draw lines to sp   |  |                   | PUPIL SIZE   Room light   Da                               |  |  |                                | kness  |                              |                 | Nasal area:                                      |  |  |  |  |
| 150  |  |                   | Left   | Eve  | 2.5 – 5.0<br>5.0   |                                | -8.5   | 4.0                          | Clear           |  |  |  |  |  |
| A //   | ● // \\ \ \                            |                   |  | -,-  | 3.0  |                                | 5.0  | 4.0                          | Oral ca         | Oral cavity:                                     |  |  |  |  |
|  |  | Right Eye         |  | 5.0  | 9  | 3.0                            | 4.0  | Clear                        | Clear           |  |  |  |  |  |
| 1/   |  | 1.50              | 3.0  |  | 6.0  |                                |  |                              |                 |  |  |  |  |  |
| 0000   | 0 N 3 (10) N A                         |                   |  |  | Jerry  | R                              | REBOUND DILATION   |                              |                 | REACTION TO LIGHT:                               |  |  |  |  |
| CH W   | 14/                                    | 1                 |  |  |  |                                |  | ☐ Yes □                      | ₫ No            | Normal   |  |  |  |  |
| 0  | A 1                                    |                   |  |  |  |                                | RIGHT ARM LEFT ARM   |                              |                 |  |  |  |  |  |
| U XX   | 4 7 3                                  |                   |  |  |  |                                |  |                              |                 | 7  |  |  |  |  |
| (5)  | (5) A                                  |                   |  |  |  |                                |  |                              |                 |  |  |  |  |  |
| 0 ,  |  |                   |  |  |  | /                              | Sey.   |                              | 1               | _  |  |  |  |  |
|  |  |                   |  |  |  | -                              | 3  |                              | don             |  |  |  |  |  |
| Ligad the first and of each  | finger                                 |                   |  |  | 1  |                                |  |                              |                 |  |  |  |  |  |
| Used the first pad of each   | inger                                  |                   |  | 1  |  |                                | _  |                              | -               | $\sim$   |  |  |  |  |
| Blood pressure   | Tempe                                  |                   |  | ٤  | 5,   |                                |  |                              |                 |  |  |  |  |  |
| 152/102  | 99                                     | .7                |  |  |  | 20000                          |  |                              |                 | 7  |  |  |  |  |
| Muscle tone:  ☑ Normal ☐ Flaccid   | 1                                      | Rigid             |  |  |  |                                |  | Nothing o                    | bserved         |  |  |  |  |  |
| Comments: What drugs or medications have   | you been usin                          |                   | v much?  |  |  |                                | ime of   |                              |                 | rugs used? (Location)                            |  |  |  |  |
|  |  |                   |  |  |  |                                | st night Friend's house completion time: Precinct/Station: |                              |                 |  |  |  |  |  |
| 04/30/07 1300 hrs 1350 1420 1515   |  |                   |  |  |  |                                |  |                              |                 |  |  |  |  |  |
| Officer's Signature:   |  |                   | DRE#   |  | Reviewed/appr  | roved by                       | / date:  |                              |                 |  |  |  |  |  |
| Opinion of Evaluator:  | Rule Out                               | ☐ Alcoho          | 00112  | 18   |  | CNS Stimu                      | ılant  | ⊠ Dieso                      | iative Anesthet | ic   Inhalant                                    |  |  |  |  |
| The state of the s | Medical                                | CNS D             |  |  |  | Hallucinog                     |  |                              | tic Analgesic   | Cannabis   |  |  |  |  |

#### DRUG INFLUENCE EVALUATION NARRATIVE

Suspect: Albright, Jeremy J.

- **1. LOCATION:** The evaluation was conducted at the 4<sup>th</sup> Avenue substation of the Anchorage Police Department.
- 2. WITNESSES: Officer Chris Ritala of A.P.D. witnessed the evaluation.
- **3. BREATH ALCOHOL TEST:** Albright's breath test was 0.00%.
- 4. NOTIFICATION AND INTERVIEW OF THE ARRESTING OFFICER: Writer was contacted and requested to contact Officer Pollock regarding a drug evaluation. Officer Pollock advised he had stopped the suspect for speeding on Minnesota Ave. The suspect had bloodshot eyes and slurred speech. He appeared impaired, however, there was no odor of alcoholic beverage on his breath. He had six clues of HGN and performed poorly on the SFST's. He admitted taking some "Dex" the night before.
- 5. INITIAL OBSERVATION OF SUSPECT: Writer first observed the suspect in the interview room at the substation. His face was flushed and his speech slurred. His movements were slow and deliberate. He seemed disoriented and confused.
- **6. MEDICAL PROBLEMS AND TREATMENT:** None noted or stated.
- 7. **PSYCHOPHYSICAL TESTS:** Romberg Balance: Suspect swayed approximately 2" side to side and approximately 2" front to back. Walk & Turn: Suspect lost his balance during the instructions, turned by shuffling his feet and missed heel to toe twice on the second nine steps. One Leg Stand: Suspect had leg tremors, swayed while balancing and used his arms for balance. Finger to Nose: Suspect missed the tip of his nose on four of the six attempts. He used the pad of his finger on each attempt.
- 8. CLINICAL INDICATORS: HGN was present with an immediate onset. Vertical Gaze Nystagmus and Lack of Convergence were also present. His pulse, blood pressure and temperature were above the normal ranges.
- 9. SIGNS OF INGESTION: None were evident.
- 10. SUSPECT'S STATEMENTS: Suspect admitted taking about 24 Coricidin pills.
- 11. **DRE'S OPINION:** In my opinion Albright is under the influence of a Dissociative Anesthetic and unable to operate a vehicle safely.
- **12. TOXICOLOGICAL SAMPLE:** The suspect provided a blood sample.
- **MISCELLANEOUS:** The suspect stated he had been transported to the hospital several months ago when he overdosed by taking 32 Coricidin pills.

Rev. 03/08

| Evaluation   Confidence   First   Pub   College   First   Pub   College   First   Pub   College   First   Pub   College   First   Fi   | DRUG INFLUENCE EVALUATION              |                                     |              |           |                            |  |                               |            |  |                   |                     |                      |  |  |
|--|--|-------------------------------------|--------------|-----------|----------------------------|--|-------------------------------|------------|--|-------------------|---------------------|----------------------|--|--|
| Reconstruction   Creats   St. Nove   St. Nove   Creats   St. Nove   | Evaluator                              |                                     |              |           |                            |  |                               |            |  |                   |                     |                      |  |  |
| Arrestine Name (Last, First, Middle)   Sec   State   Arresting Officer (Statester, WPD #10765   Blood   Bloo   | Recorder/Witness                       | Crash: None                         |              |           |                            |  |                               |            |  |                   |                     |                      |  |  |
| Breath Results   Breath Results   Test Fedines   Chemical Test   Test or tests refund   Blood   Blood   Brown Mark Warning Given   When did you has telley?   Blood   Brown Mark Warning Given   When did you has telley?   Blood   Brown Mark Warning Given   When did you has telley?   Blood   Brown Mark Warning Given   When did you has telley?   Blood   Property   Mark Dave you clean to top?   Property   P   |  |                                     |              |           |                            |  | Arresting Officer (Name, ID#) |            |  |                   |                     |                      |  |  |
| Stock   Post     | George, Debra A.                       |                                     | *            | F W       |                            |  | Schuster, WI                  |            | The second secon |                   |                     |                      |  |  |
| Martine   Martine   Normal     |  |                                     |              |           |                            |  |                               |            |  |                   |                     |                      |  |  |
| Time now Actual   PM/11.51 PM  |  |                                     |              |           |                            |  |                               |            | een drinking?  |                   |                     |                      |  |  |
| 11 PM   Last night   6-7 hrs   Yes   No   Yes   Yes   No   Yes   Yes   Yes   No   Yes      | Given By: Ofc. Schuster                | 6                                   | PM           |           | Nothing                    |  |                               |            |  |                   |                     |                      |  |  |
| Do you have any physical defects?  |  |                                     |              |           |                            |  |                               |            |  |                   |                     |                      |  |  |
| Attitude   Peasive, non-responsive   Poor, slow, staggering   Poor, s   |  |                                     |              |           |                            |  |                               |            |  |                   |                     |                      |  |  |
| Pessive, non-responsive   Poor, slow, staggering   |  | e deveno                            |              |           |                            |  |                               |            |  |                   |                     |                      |  |  |
| Speeds: Slow, conflused, thick   |  | r arugs r                           |              |           | 200                        | non-respons  | sive                          |            |  |                   |                     |                      |  |  |
| Contacts, if so  |  | k                                   | Breatl       |           |                            |  |                               |            |  |                   |                     |                      |  |  |
| Glasses   Consects, if so   Hard   Soft   Selection   Hard   Soft   Selection   Hard   Soft   Selection   Select   | Corrective Lenses: None                |                                     |              |           | iyes: Reddened Conjunctiva |  |                               |            |  |                   |                     |                      |  |  |
| Unequal (explain)  | ☐ Glasses ☐ Contacts, if se            |                                     | Soft         | ⊠ Nom     | nal [                      |  | t  Watery                     |            |  | CONTROL OF STREET | 52 To 200 A ST 15 V |                      |  |  |
| Pulse and time  1. 106 / 2345 2. 104 / 2346 3. 104 / 2345 Romberg Balance 3* 3* 3* 3* 3* 3* 3* 3* 3* 3* 3* 3* 3* 3   |  | ain)                                |              |           |                            |  |                               |            |  |                   |                     |                      |  |  |
| 1. 106   2325   Lack of Smooth Pursuit   Yes   Yes   Yes   2336   Romberg Balance   Walk and Turn test   Immediate   Immedia   |  |                                     |              | Left      |                            |  |                               |            |  |                   |                     |                      |  |  |
| Angle of Onset   Immediate   Right eve   Left eve   L   | 1. 106 / 2325                          | Lack of Smo                         | ooth Pursuit | 1 5       | Yes                        |  |                               | onvergence |  | ത്ത ന ഉ           |                     |                      |  |  |
| Romberg Balance  3° 3° 3° 3° 3° 3° 3° 3° 3° 3° 3° 3° 3° 3  | 101 / 2000                             |                                     |              | 7         |                            |  |                               |            | $\mathcal{I}$  | 7                 | N V                 |                      |  |  |
| Starts too soon    Starts too soon   | 101 1 2010                             |                                     | S/10/2010    | Imn       | Immediate Immediate R      |  |                               |            | ve Left eve  | _                 | (R                  | 1 P @                |  |  |
| Some statis to soon   1st Nine   2st Nine    |  | M M M M M M M M Cannot keep balance |              |           |                            |  |                               |            |  |                   |                     |                      |  |  |
| Sope wulking   Misses heed-toe   Steps off line   Raises arms   Actual steps taken   Cannot do test (explain)   Normal   Cannot do test    | 3" 3" 3" 3"                            |                                     | 1000         | - lot     | 1                          | Starts to  | o soon                        |            |  |                   |                     |                      |  |  |
| Misses heel-toe   XXXXX   all steps   Steps off line   Raises arms   Constant   Consta   |  | -6                                  | - Late       | Jahar     | -                          |  |                               | 1*         | Nine 2 <sup>nd</sup> Ni  | ne l              | Cruore mi           | oile beloneine (1/1) |  |  |
| Steps off line   Raises arms   Actual steps taken   Direct   Steps off line   Raises arms   Actual steps taken   Direct   Steps off line   Raises arms   Actual steps taken   Direct   Direct   Stopped for safety reasons   Direct     | IYY                                    | CD03/2                              | CO POCE      | POP       | 2/10                       | THE STATE OF THE S |                               |            |  |                   |                     |                      |  |  |
| Raises arms   Actual steps taken   Constant   Constan   |  | \ M                                 | M            | MN        | M M M XXXX                 |  |                               |            |  |                   |                     |                      |  |  |
| Test stopped for safety reasons  |  |                                     |              |           | - 2                        |  |                               |            |  | Puts foot         | down (2/2)          |                      |  |  |
| Internal clock 42 estimated as 30 seconds    Cannot do test (explain)   Type of footwear:  |  |                                     |              |           |                            |  |                               | cor        | nstant consta  | nnt T             | est stoppe          | d for safety reasons |  |  |
| Stopped, then made slow turn   PUPIL SIZE   Room light   Darkness   Direct   2.5 - 5.0   5.0 - 8.5   2.0 - 4.5   Clear   | Internal closes                        | Describe                            | Т            |           |                            |  | and the second second         |            |  |                   |                     |                      |  |  |
| Left Eye   4.0   6.5   3.5   Clear   |  |                                     |              | w turn    |                            |  | ot do tesi                    | t (exp     | oiain)   | Sandals           |                     | Γ,                   |  |  |
| Right Eye   4.0   6.5   3.5   Oral cavity:   | Draw lines to sp                       | ots touched                         |              | PUPIL     | SIZE                       |  |                               |            |  | 5000              | 500                 |                      |  |  |
| Right Eye 4.0 6.5 3.5 Clear  REBOUND DILATION REACTION TO LIGHT: Normal  RIGHT ARM  LEFT ARM    Solution   Normal   Normal   Solution   Normal   Normal   Normal   Normal   Solution   Solution   Normal   Solution   Solutio |  |                                     |              | Left      | Eye                        |  |                               |            |  | Clear             | Clear               |                      |  |  |
| REBOUND DILATION   REACTION TO LIGHT:   Normal   RIGHT ARM   LEFT ARM    Blood pressure   Temperature   158/104   100.4   Nothing observed   Normal   Flaccid   Mausele tone:   Normal   Flaccid   Nothing observed   Normal   Mausele tone:   Normal   Flaccid   Nothing observed   Normal   Mausele tone:   Normal   Norma | B (1                                   | 1) 1                                |              |           |                            |  |                               |            |  |                   |                     |                      |  |  |
| Pes   No   Normal  |  | ()                                  |              | Right Eye |                            | 4.0  | 4.0 6                         |            | 3.5  | Clear             | Clear               |                      |  |  |
| Pes   No   Normal  | 0 K 3 K                                |                                     |              |           | -                          |  |                               | REBO       | UND DILATIO  | N I               | REACTION TO LIGHT:  |                      |  |  |
| Blood pressure Temperature  158/104 100.4  Muscle tone:  | (5) H                                  | (2)                                 |              |           |                            |  |                               |            |  | ⊠ No              |                     |                      |  |  |
| Blood pressure Temperature  158/104 100.4  Muscle tone:    Normal   Flaccid   Rigid   Nothing observed    Comments:    What drugs or medications have you been using?   How much?   Time of use?   Where were the drugs used? (Location)   No response   No response   No response   No response   No response   S/2/07   2250   2300   2315   2358   2358     Officer's Signature:   DRE # Reviewed/approved by / date:    Opinion of Evaluator:   Rule Out   Alcohol   CNS Stimulant   Dissociative Anesthetic   Inhalant  | a ta                                   | 1                                   | 3            |           | RIGHT ARM                  |  |                               |            |  | LEFT              | EFT ARM             |                      |  |  |
| Blood pressure Temperature  158/104 100.4  Muscle tone:    Normal   Flaccid   Rigid   Nothing observed    Comments:    What drugs or medications have you been using?   How much?   Time of use?   Where were the drugs used? (Location)   No response   No response   No response   No response   No response   S/2/07   2250   2300   2315   2358   2358     Officer's Signature:   DRE # Reviewed/approved by / date:    Opinion of Evaluator:   Rule Out   Alcohol   CNS Stimulant   Dissociative Anesthetic   Inhalant  |  | 1                                   | 27           |           | =                          | 2  |                               | ,          | _  | -                 |                     | 7                    |  |  |
| Muscle tone:   Normal  | (5)                                    |                                     |              |           |                            |  |                               |            |  |                   |                     |                      |  |  |
| Muscle tone:   Normal  |  |                                     |              |           |                            | _  |                               | 1          | >  | W.                | _                   |                      |  |  |
| Muscle tone:   Normal  |  |                                     |              |           |                            |  |                               |            |  |                   | \                   |                      |  |  |
| Muscle tone:   Normal  |  |                                     |              |           |                            |  | _                             |            |  |                   | $\rightarrow$       | $\geq$               |  |  |
| Muscle tone:   | *** *** *** *** *** *** *** *** *** ** | 7 - 200 / 100                       |              | 7         | •                          | 气,   |                               |            |  | _                 | _                   |                      |  |  |
| Normal   |  | 100                                 | ).4          | ٠         |                            | -  |                               |            |  |                   |                     | ~                    |  |  |
| What drugs or medications have you been using? How much? No response No respon | ☐ Normal ☐ Flaccid                     | 0                                   | ☑ Rigid      | Nothi     | ng ob                      | oserved  |                               |            |  |                   |                     |                      |  |  |
| Date / Time of arrest:   | What drugs or medications have         | you been using                      |              |           |                            |  |                               |            |  |                   | gs used? (Lo        | ocation)             |  |  |
| Officer's Signature:  DRE # Reviewed/approved by / date: 010766  Opinion of Evaluator:   |  |                                     |              |           |                            |  |                               |            |  |                   |                     |                      |  |  |
| Opinion of Evaluator: Rule Out Alcohol CNS Stimulant Dissociative Anesthetic Inhalant  |  |                                     |              |           |                            |  |                               |            |  |                   |                     |                      |  |  |
|  |  |                                     |              |           | 6                          | tto riewoura   | Proved by                     | , date     |  |                   |                     |                      |  |  |
|  | CONTROL MARIANTE CONTROL AND           |                                     |              |           |                            |  |                               |            |  |                   | 1.5                 |                      |  |  |

#### DRUG INFLUENCE EVALUATION NARRATIVE

Suspect: George, Debra A.

- 1. **LOCATION:** The evaluation was conducted at the Westminster Police Department.
- 2. WITNESSES: Arresting officer; Jeff Schuster of W.P.D. witnessed the evaluation.
- **3. BREATH ALCOHOL TEST:** George's breath test was 0.00%.
- 4. NOTIFICATION AND INTERVIEW OF THE ARRESTING OFFICER: Writer was contacted and requested to contact Officer Schuster at W.P.D. for a drug evaluation. Officer Schuster stated he had stopped the suspect after observing her nearly hit several parked cars. Her speech was slow and slurred. She was very confused and not sure of her surroundings. Her coordination was very poor and she nearly fell attempting the SFST's.
- 5. INITIAL OBSERVATION OF SUSPECT: Writer first observed the suspect in the Processing Room at W.P.D. She appeared dazed and disoriented. She had a fixed stare and was responding slowly to Officer Schuster's questions. She was unstable on her feet and several times used the wall to steady herself. Her movements were slow and deliberate.
- 6. MEDICAL PROBLEMS AND TREATMENT: None noted or stated.
- 7. **PSYCHOPHYSICAL TESTS:** Romberg Balance: Suspect swayed approximately 3" in a circular motion and estimated 30 seconds in 42 seconds. Walk & Turn: Suspect missed heel to toe numerous times and nearly fell twice. She repeatedly used her arms for balance and took a wrong number of steps. One Leg Stand: Suspect lost her balance using the wall to steady herself and the test had to be stopped. Finger to Nose: Suspect missed the tip of her nose on five of the six attempts.
- 8. CLINICAL INDICATORS: Suspect had six clues of Nystagmus with an immediate onset. Vertical Gaze Nystagmus was also present. She was unable to convergence her eyes and looked straight ahead. Her pulse, blood pressure and temperature were above the normal ranges.
- 9. SIGNS OF INGESTION: None were evident.
- **10. SUSPECT'S STATEMENTS:** The suspect did not respond when questioned about drug. However, she did make several "K-Hole" references.
- 11. **DRE'S OPINION:** In my opinion George is under the influence of a Dissociative Anesthetic and unable to operate a vehicle safely.
- **12. TOXICOLOGICAL SAMPLE:** The suspect provided a blood sample.
- 13. MISCELLANEOUS: Rev. 03/08

# SESSION XVII NARCOTIC ANALGESICS

#### SESSION XVII NARCOTIC ANALGESICS

Upon successfully completing this session the student will be able to:

- Explain a brief history of the Narcotic Analgesic category of drugs.
- Identify common drug names and terms associated with this category.
- Identify common methods of administration for this category.
- Describe the symptoms, observable signs and other effects associated with this category.
- Describe typical time parameters, i.e. onset and duration of effects, associated with this category.
- List the clues that are likely to emerge when the drug influence evaluation is conducted for a person under the influence of this category of drugs.
- Describe the procedures for examining and determining the ages of injection sites.
- Correctly answer the "topics for study" questions at the end of this session.

#### CONTENT SEGMENTS


- A. Overview of the Category
- B. Possible Effects
- C. Onset and Duration
- D. Overdose Signs and Symptoms
- E. Expected Results of the Evaluation
- F. Injection Site Examination
- G. Expected Location of Injection Marks
- H. Conclusion

#### LEARNING ACTIVITIES

- Instructor-Led Presentations
- Review of Drug Evaluation and Classification Exemplars
- Reading Assignments
- Video Presentations (if available)
- Slide Presentations

# I. NARCOTIC ANALGESICS

Session 17-1: Narcotic Analgesics



# Session 17-2A: Narcotic Analgesics

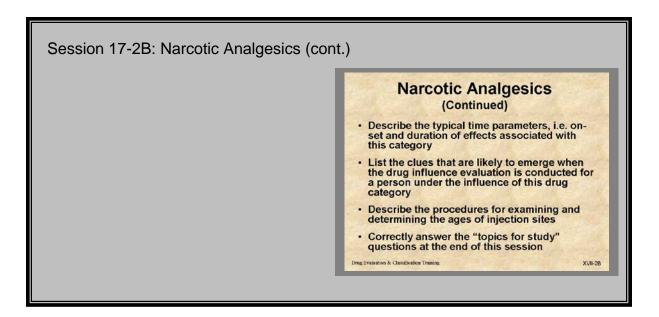
# **Narcotic Analgesics**

Upon successfully completing this session the student will be able to:

- Explain a brief history of the Narcotic Analgesic category of drugs
- Identify common drug names and terms associated with this category
- Identify common methods of administration for this category
- Describe the symptoms, observable signs and other effects associated with this category

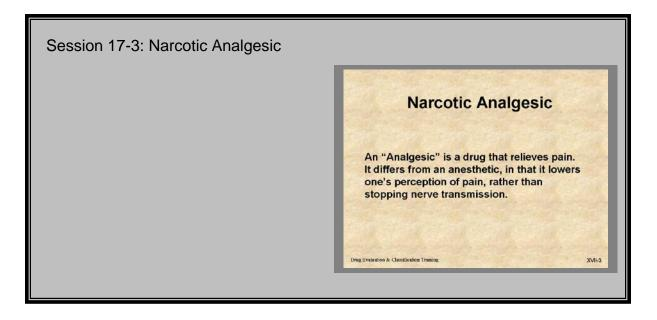
Drug Evaluation & Classification Training

XVII-2A



Briefly review the objectives, content and activities of this session.

# A. Overview of the Category

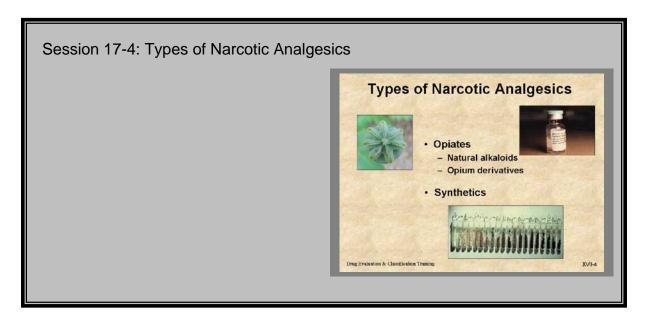


# Narcotic Analgesics

- Point out that this category sometimes is called "The Opioids"; the drugs it contains either are found in Opium, derive chemically from Opium, or produce effects similar to those of the Opium Derivatives.
- The term "Opioid," however, most correctly refers to the synthetic subcategory of Narcotic Analgesics.

# Narcotic Analgesic Defined

- A medical term, not a legal or police term.
- An "Analgesic" is a drug that relieves pain. It differs from an anesthetic, in that it lowers one's perception of pain, rather than stopping nerve transmission.
- Non-Narcotic Analgesics, such as Aspirin, Tylenol, and Motrin, relieve pain, but do NOT produce narcosis, which means numbness or sedation.
  - Clarification: non-Narcotic Analgesics relieve pain, but do not alter mood. Therefore, they, in small amounts, are not psychoactive and are not abused for their mind or mood altering actions.
- A Narcotic is a drug derived from Opium, or produced synthetically that relieves pain, but also induces euphoria, alters mood, and produces sedation.



There are two subcategories of Narcotic Analgesics:

- Opiates: drugs that either contain or are derived from Opium.
- Natural alkaloids of Opium.
  - Point out that a "natural alkaloid" is a substance that is found in another substance, and that can be isolated from it. Morphine, for example, is a natural alkaloid of Opium. Codeine is another example of a natural alkaloid.

• The term "main ingredient" can be used as a synonym for "alkaloid."

# Opium Derivatives

Opium derivatives are obtained by chemically treating the Opium alkaloid. Opium derivatives are therefore derived from Opium.

#### The Natural

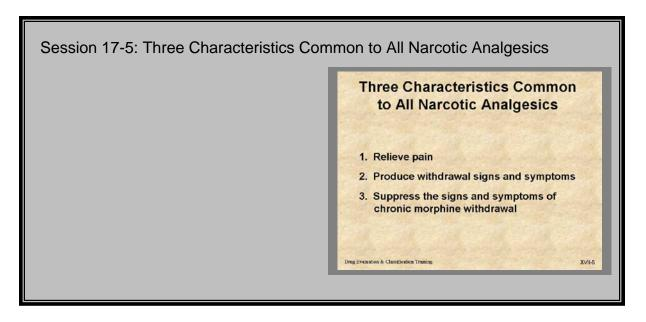
Alkaloids and the Opium derivatives all come from Opium, which is sap from the seed pods of a particular type of poppy.

• Note: the Opium poppy, or papaver somniferum (somniferum, Latin for the "carrier of sleep")

An analogy to help students understand the difference between an alkaloid and a derivative would be to compare opium to wheat. The 'alkaloid" of the wheat would be whole wheat flour – a derivative of the wheat would be white flour (wheat flour which as been chemically treated).

Synthetics, which do not derive from Opium at all, have similar or identical effects as Opium alkaloids and derivatives.

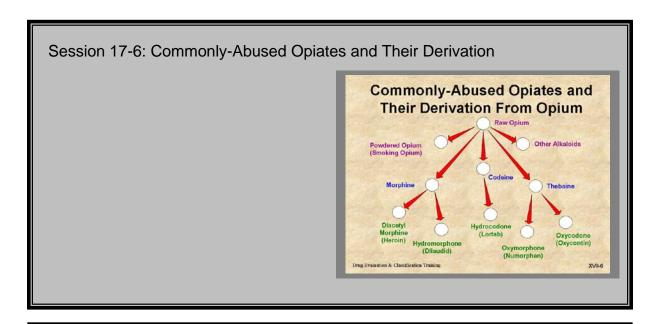
 Point out that the synthetic Narcotic Analgesics are produced from a variety of non-opiate substances. Again, these are sometimes called "Opioids."



Narcotic Analgesics all share three characteristics:

They all relieve pain.

- Clarification: They produce analgesia.
- They will produce withdrawal signs and symptoms when the user is physically dependent, and drug use is stopped.
  - Clarification: Physical dependence results from "chronic administration." This means that the drug has been taken at fairly regular intervals for a period of time.
- They will suppress the withdrawal signs and symptoms of chronic morphine administration.
  - Morphine is typically used as the standard for comparison with other Narcotic Analgesics.
  - o Clarification: This means that the various Narcotic Analgesics can be substituted for each other to relieve withdrawal symptoms.



Point out the chart that is located on page XVII-2 of the student manual.

# Some Commonly Abused Opiates

#### Powdered Opium

Powdered Opium (also known as smoking Opium).

- A simple refinement of raw Opium.
- Used medically to treat diarrhea (administered orally).

- The development of more effective opiates and synthetics has virtually eliminated its use medically. In recent years, there has been little street use of Opium. It is important to realize, however, that drug use trends can and do change.
- Remains popular as a drug of abuse (smoked) among some Asian-American communities.

#### **Morphine**

Morphine, the principal natural alkaloid of Opium.

Instructor, FYI: named after Morpheus, the Greek God of dreams.

- Morphine was first isolated from Opium in 1805.
- Used medically to suppress severe pain (e.g., with terminal cancer patients).
- Highly addictive.
- Morphine was widely used during the Civil War. Morphine addiction was termed "Soldier's disease."
- At one time, Morphine was the most commonly abused Narcotic Analgesic.

# Codeine

Codeine is another natural alkaloid of Opium.

- Its technical name is Methylmorphine.
- First isolated in 1832.
- Codeine's pain killing ability is much weaker than Morphine's.
- Used medically to suppress coughing or minor pain.
- Clarification: Narcotic Analgesic addicts often turn to Codeine when they cannot get more popular drugs.
- Codeine is definitely an addictive drug.

#### Heroin

Heroin is the most commonly abused illicit Narcotic Analgesic.

• Point out that the generic, or technical name for heroin is "Diacetyl Morphine."

Write "Diacetyl Morphine" on the dry erase board or flip-chart.

- Derived from Morphine in 1874.
- Heroin was first thought to be a non-addictive substitute for Morphine.
- It was approved for general use by the American Medical Association in 1906.
- By the 1920's it was evident that Heroin was much more addictive than Morphine.
- Importation and manufacture of Heroin have been illegal in this country since 1925.
- Heroin is a Schedule I drug, which means it has no legitimate medical uses in the United States.

#### Dilaudid

Dilaudid is another derivative from Morphine.

- Technical Name: Hydromorphone Hydrochloride.
- First produced in 1923.
- Sometimes called "drug store Heroin," since it is commercially available from medical and pharmaceutical sources.
- Dilaudid has the same addictive liabilities as does Heroin or Morphine.
- Used medically for short term relief of moderate to severe pain, and to suppress severe, persistent coughs.
- Can be ingested via injection, orally or in suppositories.

 Sometimes abused by addicts who are unable to obtain Morphine or Heroin.

#### Hydrocodone

Hydrocodone is derived from Codeine but is more closely related to Morphine in its pharmacological profile.

• Point out that Hydrocodone products are the most frequently prescribed pharmaceutical opiate (Narcotic Analgesic) with over 111 million prescriptions dispensed in 2003. (DEA)

# Examples include:

- Hycodan
- Vicodin
  - Note: Vicodin is a commonly prescribed pain reliever containing Hydrocodone and Acetaminophen.
- Lortab

#### <u>Numorphan</u>

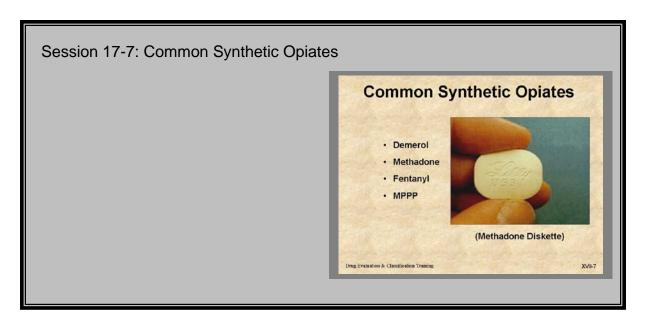
- Technical Name: Oxymorphone.
- Used medically for the relief of chronic pain.
- Sold in ampules (injection) and in suppositories.
- Previously (pre-1972) it was sold in tablets, and was a favorite substitute for Heroin among addicts; addicts now generally prefer Dilaudid as a Heroin substitute.

#### *Oxycodone*

Oxycodone is a semi-synthetic narcotic produced by chemically treating Thebaine. It is somewhat less addictive than Morphine, but more than Codeine. Two examples are:

- Technical Name: OxyContin.
- Percodan is one of the most commonly prescribed Narcotic Analgesics.
- It is also produced under the brand name of "Percocet, which is Percodan combined with Acetaminophen, such as Tylenol.

- OxyContin is a controlled release tablet that contains large amounts of Oxycodone (10-160mg). Abusers learn to circumvent the slow release mechanism.
- Street names: "Oxy"; "OC"; "Killer."



#### Some Common Synthetic Opiates

Demerol was first produced in 1939.

- Technical Name: Meperidine.
- Demerol is one of the most widely used Synthetic Opiates for relief of pain and for sedation.
- It is also one of the Narcotic Analgesic that is most frequently abused by medical personnel.
- Demerol is widely used as an analgesic in childbirth.
- One medical advantage of Demerol is that it produces less respiratory depression than do other Narcotic Analgesics; thus, a fatal overdose is less likely with Demerol.
- Medical literature sometimes indicates that Demerol does not cause pupillary constriction. Enforcement experience indicates to the contrary.
- Point out that pupillary constriction ordinarily is one of the most reliable indicators of a Narcotic Analgesic.

Methadone was developed in Germany during World War II and first marketed in America in 1947.

- Methadone was developed in Germany because of wartime shortages of Morphine.
- Methadone's effects are similar to Morphine's, although they develop more slowly and last longer than do Morphine's effects.
- Methadone's withdrawal symptoms are slower and milder than are Morphine's.

Ask students: "What is one of the most common medical uses of Methadone in this country?"

- Used extensively in "maintenance programs" as a substitute for Heroin for addicts undergoing therapy and treatment.
- Remind students that one characteristic shared by all Narcotic Analgesics is that they suppress withdrawal symptoms of chronic Morphine administration.
- In theory, the daily dose of Methadone given to a Heroin addict allows the addict to function normally with no physical need for up to 24 hours.
- Methadone's primary advantages are: it cannot be injected, and it has a much longer duration of effects than Heroin.
- Methadone is also used medically to relieve moderate to severe pain, and to suppress coughing.

The Fentanyls include several hundred "designer drug" analogs of Morphine.

"Sublimaze" is a brand name for Fentanyl. It is a Schedule II drug. It is frequently found in overdose situations. For example, "Tango and Cash" and "Goodfellas," which contained Fentanyl, were sold in New York City in 1990 as Heroin. Many fatal overdoses occurred as a result.

- First developed in 1965 as an intravenous anesthetic.
- Legally produced as a pain killer.
- Principal abused analog is "Three-Methyl Fentanyl."

MPPP is an illegally manufactured analog of Demerol.

• MPPP is a powerfully addictive Synthetic Narcotic Analgesic.

• At times, MPPP has been contaminated with MPTP, a chemical producing paralysis similar to Parkinson's Disease.

Instructor, FYI: Parkinson's Disease is a progressive neurological disorder characterized by resting tremors, shuffling gait, and muscle weakness.

Darvon is a synthetic opiate used to relieve mild to moderate pain.

- Its technical name is Propoxyphene.
- It has recently been linked to numerous overdoses and the FDA has required additional warnings about the drug on its labels.
- Another commonly used drug containing Propoxyphene is Darvocet.

#### Methods of Administration

Methods of administration of Narcotic Analgesics vary from one drug to another.

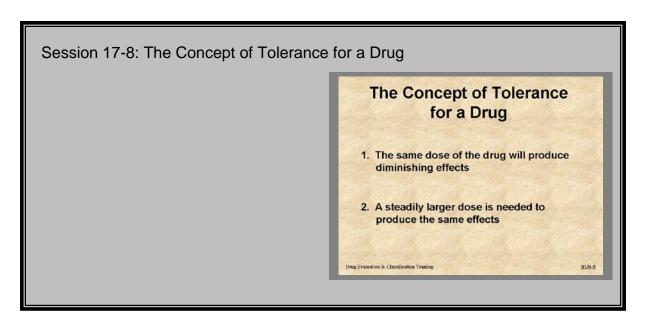
- Some are commonly taken orally.
- Some are smoked.
- Some are snorted (taken intra-nasally).
- Users have stated that the fear of contracting diseases, such as AIDS, from shared needles, has prompted them to either snort or smoke Heroin.

If available, show slides of Heroin injection paraphernalia.

- Some are often administered in suppositories.
- Medically, some Narcotic Analgesics may be administered transdermally or through the skin.
- Fentanyl patches are often used for chronic pain.
- Heroin, and some others usually are taken by injection.

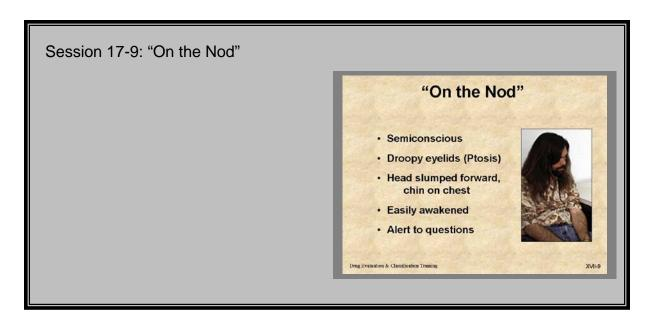
Solicit students' comments and questions concerning this overview of Narcotic Analgesics.

#### B. Possible Effects



As with nearly all drugs of abuse, the effects produced by Heroin or other Narcotic Analgesics depend on the tolerance that the user has developed for the drug.

- People develop tolerance for Narcotic Analgesics fairly rapidly.
- "Tolerance" means that the same dose of the drug will produce diminishing effects or conversely that a steadily larger dose is needed to produce the same effects.
- A Narcotic Analgesic user who has developed tolerance and who is using his or her "normal" dose of the drug may exhibit little or no evidence of intellectual or physical impairment.
- Emphasize: Habitual users of drugs may develop tolerance to the drug. As a result, they may exhibit relatively little evidence of impairment on the psychophysical tests. Even tolerant drug users, when impaired, usually exhibit clinical evidence (i.e. in the vital signs and eye signs).
- Impairment is more evident with new users, and with tolerant users who exceed their "normal" doses.
  - Clarification: the tolerant addict who has injected his or her "normal dose" of Heroin may appear to be much less impaired than an inexperienced user who had taken the same dose.



#### Observable Effects

Observable effects of Heroin and other Narcotic Analgesics.

- Sedation "On the Nod."
- The condition known as "on the nod" is a semiconscious state of deep relaxation.
- Point out that "on the nod" occurs most often with new users or with users exceeding normal doses.
- The user's eyelids become very droopy.
- Remind students that the technical term for "droopy eyelids" is Ptosis.
- Their head will slump forward until the chin rests on the chest.
- In this condition, the user usually can be aroused easily and will be sufficiently alert to respond to questions.

# Other Effects

Note: these effects may be dose-related, and most often occur with non-tolerant users.

- slowed reflexes
- slow and raspy speech
- slow, deliberate movements
- inability to concentrate

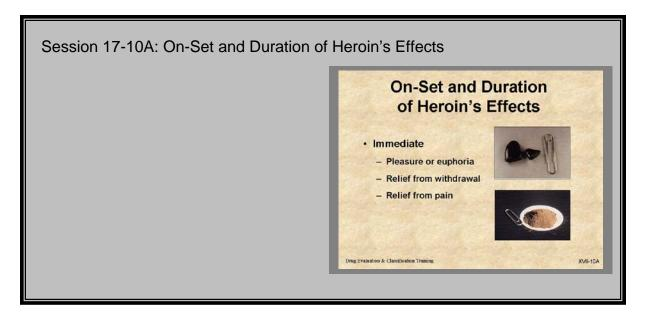
slowed breathing

Instructor, FYI: Technical terms are Hypopnea or Bradypnea.

- skin cool to the touch
- possible vomiting
- itching of the face, arms or body

Solicit students' comments and questions concerning possible effects of Narcotic Analgesics.

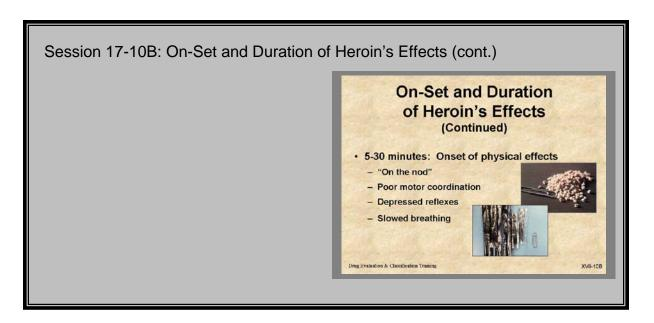
# C. Onset and Duration of Effects



# Psychological Effects

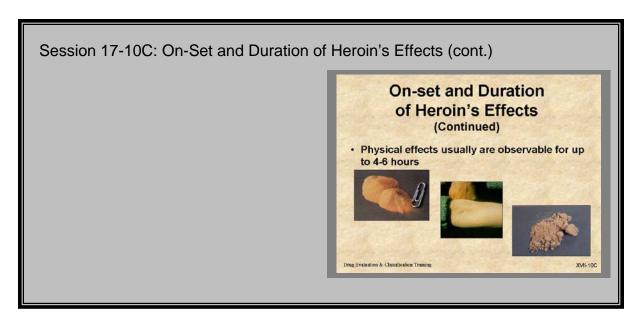
The psychological effects of Heroin begin immediately after the injection.

- A feeling of pleasure or euphoria.
- Point out that the intensity of the euphoria will depend on a number of factors, one of which is the addict's tolerance. A heavily addicted user who is beginning withdrawal symptoms may experience only mild euphoria.
- Relief from the symptoms of withdrawal.
- Relief from pain.



# Observable Signs


- The observable signs will usually become evident within 5-30 minutes after the user has injected.
- Remind students that the physical effects may not be observed at all, if the addict is tolerant and has injected a "normal" or "maintenance" dose.



The effects will usually be observable for up to 4-6 hours.

As the drug wears off, withdrawal signs and symptoms start to develop until the addict user injects again.

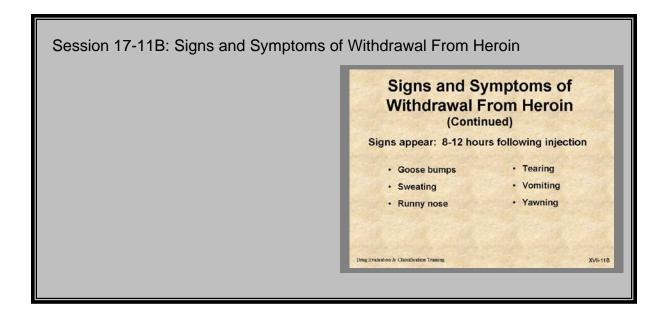
• Point out that the development of withdrawal symptoms implies that the Heroin has worn off.



As the effects of Heroin diminish, withdrawal symptoms begin.

- aches
- chills
- insomnia
- nausea

As with nearly all drugs, the withdrawal signs and symptoms are essentially the opposite of the "high" or intoxicated state.




Withdrawal signs start to become observable 8-12 hours following injection.

- goose bumps (piloerection) on the skin
- "piloerection" means "hair standing up."
- sweating
- runny nose
- tearing
- vomiting
- yawning


Point out that yawning, tearing, runny nose and vomiting usually appear only after marked withdrawal of many hours.

Withdrawal signs and symptoms closely resemble those of Influenza or the common cold.

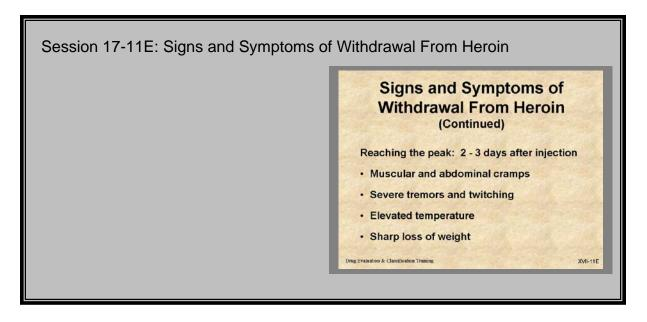


These symptoms begin to intensify from 14-24 hours after injection, and may be accompanied by goose bumps (piloerection), slight tremors, loss of appetite and dilation of the pupils.

• Point out that "withdrawal" signs of Narcotic Analgesics are essentially the opposite of their "under the influence" signs.



Approximately 24 - 36 hours after injection, the addicted user experiences insomnia, vomiting, diarrhea, weakness, depression and hot and cold flashes.



Withdrawal symptoms and signs generally reach their peak 2-3 days after injection:

- muscular and abdominal cramps
- elevated temperature
- severe tremors and twitching

Point out that the involuntary tremors and twitching of the legs give rise to the expression "kicking the habit."

The addicted user at this point is nauseated, gags, vomits and may lose 10 - 15 pounds within 24 hours.

The withdrawal syndrome continues to decrease in intensity over time, and is usually greatly reduced by the fifth day, disappearing in one week to 10 days.

 A common misconception regarding withdrawal from Narcotic Analgesics is that they may be fatal. In reality, however, although Narcotic withdrawal is extremely uncomfortable, it rarely, if ever proves fatal.

Solicit students' comments or questions concerning onset and duration of the effects of Narcotic Analgesics.

# D. Overdose Signs and Symptoms

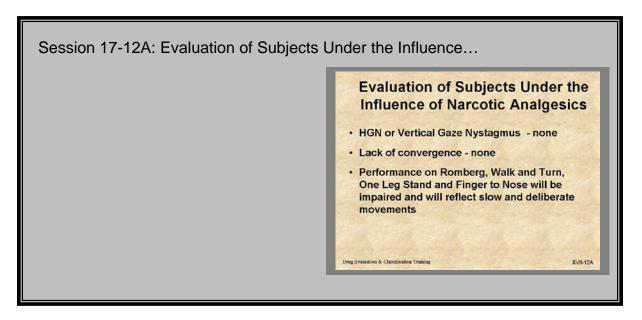
Narcotic Analgesics depress respiration.

- In overdoses, the user's breathing will become slow and shallow.
- Death can occur from severe respiratory depression.
- The danger of death is heightened by the fact that the addicted user may not know the strength of the drug he or she is taking.
- Clarification: the percentage of pure Heroin in the sample the addict uses may be much higher than what the addict expects and is used to.
- Other signs and symptoms of an overdose of a Narcotic Analgesic include clammy skin, convulsions and coma, blue lips and pale or blue body, extremely constricted pupils (unless there is brain damage, in which pupils may be dilated), recent needle marks, or perhaps a needle still in the user's arm.
- E.g., "Tango and Cash" and "Goodfellas" were sold on the street as high grade heroin. Rather, these contained the much more potent Fentanyl, resulting in many fatalities.
- Point out that a person suffering from Narcotic Analgesic overdose may appear to be in shock.

Narcotic Analgesic overdoses are sometimes treated by the administration of a Narcotic antagonist such as Narcan. A Narcotic antagonist works at neuron receptor sites, blocking or counteracting the effects of Narcotic Analgesics. In effect, these substances precipitate withdrawal. The short duration of effects produced by Narcotic antagonists, however, require continued medical monitoring of the user.

Solicit students' comments and questions concerning signs and symptoms of an overdose of Narcotic Analgesics.

#### E. Expected Results of the Evaluation



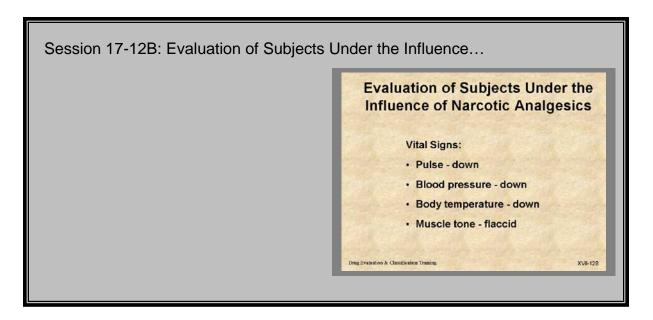
#### Observable Evidence of Impairment

Neither Horizontal Gaze Nystagmus nor Vertical Gaze Nystagmus will be present.

- But remind students that Nystagmus could be present if the user has taken Heroin and a Dissociative Anesthetic, or alcohol or some other CNS Depressant, or an inhalant.
- Eyes will not exhibit Lack of Convergence.
- Performance on the Romberg Balance Test will be impaired.
   Generally, the subject will appear drowsy, and will have a slow internal clock.
- Point out that, if the user has injected enough Narcotic Analgesic to exceed his or her level of tolerance, his or her performance on the Standardized Field Sobriety Tests will be uncoordinated and "rubberlegged," similar to that caused by CNS Depressants.

Performance on the Walk and Turn and One Leg Stand will be impaired, and will reflect the slow and deliberate movements caused by this category of drugs.

Performance on Finger to Nose will also be impaired. Generally, the subject will appear drowsy, possibly "on the nod," and exhibit slow and deliberate movements.



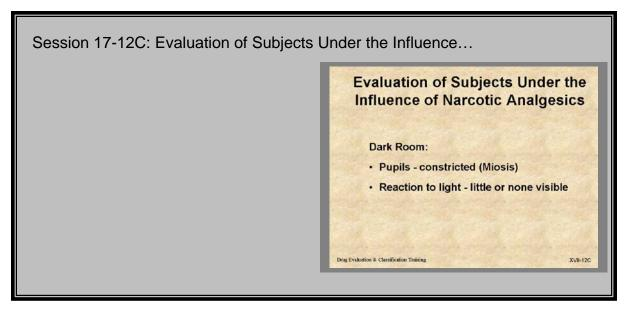
Pulse will be down.

Blood pressure will be down.

Body temperature will be down.

• Remind students that these cardiovascular indicators may not be present if the subject is a tolerant user who has taken a "normal" dose of the drug.

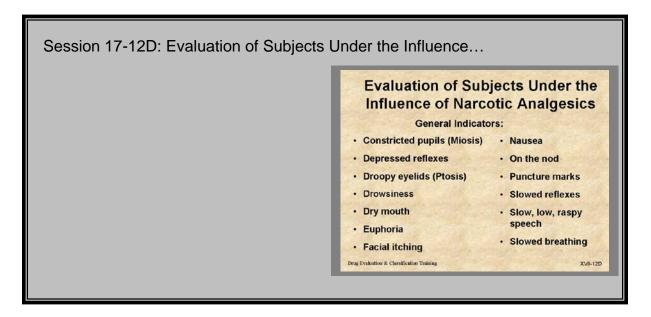
Muscle tone will be flaccid.



Pupil size generally will be constricted (below 3.0 mm in diameter).

 Point out that constricted pupils are one of the most reliable indicators of a Narcotic Analgesic. The technical term for "constricted pupils" is "Miosis."

Pupils reaction to light will be little or none visible.

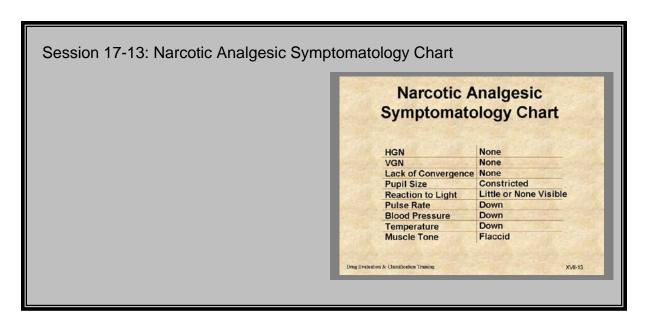


# General Indicators

- constricted pupils
- depressed reflexes
- drowsiness
- droopy eyelids (Ptosis)
- dry mouth
- euphoria
- facial itching
  - o Itching caused by the release of Histamines.
- nausea
- "on the nod"
- puncture marks

If available, show slides of typical addicts' "track" marks.

- slowed reflexes
- slow, low, raspy speech
- slowed breathing



# F. Injection Site Examination

Examination of subject's injection sites can give many clues to their drug habits.

• The slang term for an injection site is a "mark."

Many drugs can be injected.

- The presence of injection sites doesn't ensure the subject is under the influence of drugs. Examination of ingestion sites is just one of the twelve steps in the evaluation.
- Injection sites are a sign of drug abuse which may or may not be present.
- May be evidence of habitual use.

The trauma to the skin, muscles and the blood is the basic concept of injection sites.

Drugs and medication are injected into the body in three ways:

Legal injections are usually Intramuscular.

- Abbreviated as I/M
- "Intramuscular" is defined as administering by entering a muscle.

Subcutaneous, which means just under the skin.

Commonly referred to as "skin popping."

For medically drawing of blood or emergency medical procedures, the injection is made into a blood vessel (Intravenous). Veins are usually used. Arteries are deep, thus not lending themselves to injection.

- Abbreviated as I/V
- "Intravenous" defined as entering a vein.

Instructor: Insulin injections are "Subcutaneous" (S/C) and are not normally I/M or I/V injections.

Insulin is never injected into a blood vessel, because the person could go into a coma.

The primary instrument for injection is the hypodermic syringe.

- It consists of a hollow needle, a tube and a plunger.
- Needles vary in size, with the primary variance being the inside diameter of the needle or the gauge.
- A 26 gauge needle is used by a diabetic.
- The greater the number the larger the gauge, the smaller the inside diameter of the needle.
- Most illegal drug users prefer a larger gauge needle.
- The hypodermic marks are smaller and are therefore, less noticeable making it more difficult for the DRE to see them.

The user's equipment is commonly referred to as a "hype kit" or "works."

- The kit contains a "cooker" which is any device such as a bottle cap, a
  metal spoon or etc., that is used to heat the drug with water to form
  an injectable solution. Other parts of the "kit" include:
- A handle to hold the "cooker" over the flames.
- Matches, lighters (primarily disposable, adjustable flame types) used to heat the substance in the "cooker."

• A tourniquet, which can be a rubber tubing, a tie, belt, etc. It is tied around the arm, above the injection site, to cause the vein to bulge or rise, thus making it easier to inject.

"Cottons" are the cotton balls or cigarette filters used to "purify" the drug. The user places the "cottons" into their cooker and draws the drug up through the cottons.

• The cottons are saved for later use since they contain some of the drug.

As a DRE, you may be asked in court to describe the difference between a legal and illegal injection site.

- The legal mark is usually intramuscular. Some exceptions would be in an emergency, blood donation or lab tests.
- There may be multiple injections, if the technician is unable to find a vein during the first try.
- Usually there will be only one mark and it will be larger than the typical illegal injection.
- Legal injections are made with new, sterile needles.

The illegal mark is usually over a vein.

- Abbreviated as O/V
- There will usually be multiple marks in various stages of healing. It takes approximately two weeks for a "mark" to totally heal.
- For example, the Heroin addict will inject approximately four to six times each day (every four to six hours). Therefore, they will inject approximately 2,000 times in one year.
- Users frequently use the same needle over and over again. Thus making it become dull or barbed.

Frequently the needles are carried in pockets or socks and the rubbing against clothing causes them to be dull or barbed.

Since the used needles make it more difficult to pierce the skin and vein, the injection sites may be jagged.

- A barbed needle may tear the skin on the way in and on the way out.
- Use of old, dirty and shared needles cause the spread of infections and diseases such as AIDS.

 ALWAYS WEAR PROTECTIVE GLOVES PRIOR TO CONDUCTING THE EXAMINATION.

Users may frequently use the same spot to inject, as an attempt to reduce their likelihood of detection.

The veins may become hard and thick from continuous injections and makes them difficult to find.

• The technical term is "Thrombosed."

Write "Thrombosed" on the dry erase board or flip-chart.

- After about 10 to 20 injections, a large sore forms causing the site to enlarge and bruise. Upon close examination, the site reveals there are numerous puncture wounds in the same area, overlapping each other.
- This is referred to as "tunnel" or "corn."

Write "tunnel" and "corn" on the dry erase board or flip-chart.

# Basic Principles of Puncture Healing

The healing is greatly retarded.

Any needle that punctures the skin leaves a scab. A scab is simply a crust formed by the drying of the discharge from the puncture.

Scab is the dried remains of blood, plasma (a cellular, colorless fluid part of the blood), lymph fluid (a thin fluid that bathes all the tissues of the body) and puss (a thick yellowish/greenish fluid that forms at an injection(s) site).

These dried remains fill the gap caused by the puncture of the skin. As the fluids dry they harden (clot and gel).

There are no exact timetables for wounds to heal, but there are some general guidelines.

• Chronic disease, poor nutrition and etc. retard the puncture healing process.

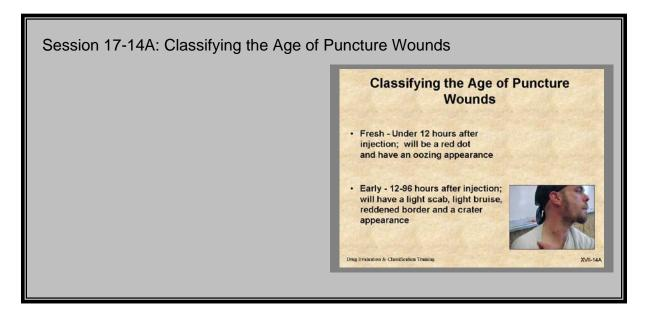
Scabs develop within about 18 - 24 hours after a puncture.

• A general rule: when the scab first forms, it is bright red. With age, the color gets darker and darker.

After about 14 days a scab usually starts to peel or flake and then falls off. The skin under the scab is shriveled and is lighter in color than the surrounding tissue.

• Users sometimes inject under a scab to hide multiple puncture wounds. This is referred to as "trap dooring."

There is no exact science to classifying the age of puncture wounds. Some general guidelines are:



- Fresh puncture wounds are defined as under 12 hours after injection and will be a red dot and have an oozing appearance or blood crater with no scab formation.
- Early puncture wound is 12-96 hours (half day to 4 days) after injection. It will have a light scab, light bruise, reddened border and a crater appearance.

# Session 17-14B: Classifying the Age of Puncture Wounds Classifying the Age of Puncture Wounds Late - 5-14 days after injection; will have a dark scab, dark bruise and the crater will flatten - Healing - Over 14 days after injection; scab will be flaking and falling off with shriveled light-colored skin underneath

- Late puncture wound is 5 14 days old and will have a dark scab, dark bruise and the crater will flatten.
- Healing puncture wound is over 14 days. The scab will be flaking and falling off with shriveled light colored skin underneath.

#### Other Indicators of Injection Sites

In an attempt to hide puncture wounds, users may inject into tattoos.

Tattoos that are designed to hide puncture wounds are frequently colored and found on the inner arms.

- Tattooing also refers to dark carbon deposits that result from using a flame to "sterilize" a needle. Carbon deposits on the needle are then injected into the skin, causing a tattoo effect.
- A "track" is a hardened part of a vein where numerous injections have been administered. The entire vein becomes scarred and hardened and with time may no longer be able to inject into. The area becomes silvery-blue in color and raised. This is referred to as "silver streaks."
- AS A GENERAL RULE: one inch of tracks indicates that approximately 50-100 separate injections have been administered in this area.

#### G. Expected Location of Injection Marks

Prior to conducting the injection site examination, always remember to wear gloves.

Injection sites may be located anywhere on the subject's body.

Conduct a thorough, slow, methodical examination of the subject's arms beginning with the left.

- Using a magnifying light or "ski light" examine the inner arm as it is extended with the palm facing you.
- Point out that "ski light" is short for schematic light. An ideal light is a 10 power light.
- Beginning at the bicep slowly examine the arm. Document the findings of your examination.
- Ask the subject to contract the arm, grasping their shoulder. Starting at the wrist, slowly examine the arm to the elbow documenting the results.
- This forces the individual's veins to protrude.
- Next examine the outer arm as it is extended palm facing downward. Start the examination at the shoulder moving to the wrist.
- Subject should extend and spread his/her fingers when examining the hands. Examine both sides of the hands, with particular attention to the areas between the fingers, under watch bands and rings.

Conduct the entire procedure for the right side.

Ankles are the next most common injection area.

- Subject should be instructed to remove their shoes and socks to allow the DRE to examine them for puncture wounds.
- The most common area is on the back of the foot.

Subject's sometimes hide hypodermic needles in their socks, shoes and the heel compartments of their shoes.

On a case by case basis, the DRE may need to examine other parts of the body for marks.

 ALWAYS follow your agencies rules, policies and procedures and laws regarding invasive type searches.

#### H. Conclusion

The injection site examination may reveal evidence of recent use.

• Point out that DREs may want to photograph new or recent injection marks for evidential purposes.

The presence of marks, however, doesn't mean drug influence or impairment at the time of the evaluation.

Conducting an injection mark examination is a skill. As with all skills, such as taking blood pressure, competency improves with practice.

#### Demonstrations

Video Demonstrations

Relate behavior/observations to the Symptomatology Chart.

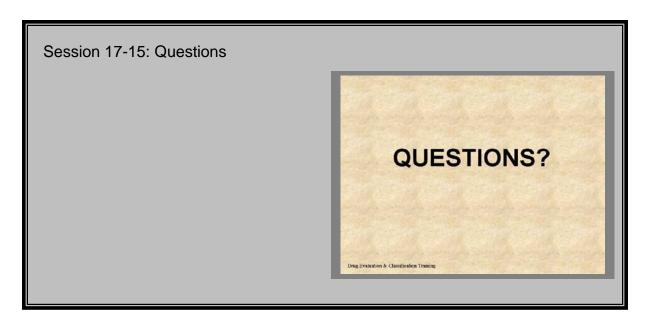
Show video of subject(s) under the influence of Narcotic Analgesics

<u>Drug Evaluations and Classification Exemplar Demonstrations</u>

Refer students to the exemplars found at the end of Section XVII of their manuals.

<u>Point out</u> that the one-page narrative in the example exemplars are not to be construed as the recommended or approved report. The actual narrative report submitted by DREs will be more detailed.

Solicit students' comments or questions concerning Expected Results of the Evaluation.



Solicit students' comments and questions concerning the injection site examination.

### TOPICS FOR STUDY

1. What are the two subcategories of Narcotic Analgesics?

# **Natural Opiates and Synthetic Opiates**

2. What three distinguishing characteristics do all Narcotic Analgesics share?

They relieve pain, they will produce withdrawal signs and symptoms, and their use will suppress the withdrawal signs and symptoms of chronic morphine administration.

3. Consider this situation: A heroin addict injects what is, for him, a "normal" dose of the drug. One hour later a DRE examines the addict and finds that he is not impaired. What is the most likely explanation for this?

The addict has developed a tolerance and is using his/her "normal" dose of the drug.

4. What is another, more common, name for the drug called Diacetyl Morphine?

#### Heroin

5. What is Methadone?

A drug used extensively in maintenance programs as a substitute for heroin.

6. An analgesic is a drug that \_\_\_\_\_?

### Relieves pain

7. What is MPPP?

Illegally manufactured synthetic analog of Demerol

8. What is Oxycodone?

A semi-synthetic narcotic prescribed for chronic or long-lasting pain.

| DRUG INFLUENCE EVALUATION  |                               |              |                         |                          |                      |             |       |                   |                                    |  |                       |                     |                   |       |
|--|-------------------------------|--------------|-------------------------|--------------------------|----------------------|-------------|-------|-------------------|------------------------------------|--|-----------------------|---------------------|-------------------|-------|
| Evaluator<br>Karl Nieberlein, Sparks P                                   | olice Depar                   | ment         | DRE # 6176              |                          | Rolling<br>07-08     |             |       | Session XVII-#1   |                                    |  |                       |                     |                   |       |
| Recorder/Witness Sgt. Mac Venzon, Reno I Arrestee's Name (Last, First, M | D                             |              | ☐ Fatal                 | No □ Inj                 | ury Prop             |             | L     |                   | # 07-44575                         |  |                       |                     |                   |       |
| Arrestee's Name (Last, First, M<br>Vaughn, Gerald T.                     | iddle)                        |              | Date of B<br>5/14/8     |                          | Sex<br>M             | Race<br>B   |       |                   | ting Officer (Nam<br>cer Rich Gamy |  | ks PD                 | #184                | 14                |       |
| Date Examined / Time /Location   |                               | .,           | Breath Re<br>Results: ( |                          |                      | t Refused   |       |                   |                                    | Chemical Test: Urine ☐ Blood ☒ Test or tests refused ☐ |                       |                     |                   |       |
| 08/24/07 1805 Wash<br>Miranda Warning Given                              | ioe County J                  |              | e you eaten             |                          |                      |             |       |                   | en drinking? I                     | lest or t  |                       | Fime of last        | t drink?          |       |
| Given By: Ofc. Gamwell   | □ No                          | Nothing      |                         |                          | N/A                  | Dr. Per     |       |                   | N                                  | N/A N/A vou diabetic or epileptic?                     |                       |                     |                   |       |
|  | Vhen did you la<br>Last night |              | 4 hrs.                  | □ Y                      | ou sick or in        | njured?     |       |                   | ☐ Yes ⊠ No                         | )  | r epileptic?          |                     |                   |       |
| Do you take insulin?  ☐ Yes ⋈ No   |                               |              |                         |                          | cal defects?         |             |       |                   | Are you under the                  |  | loctor or             | dentist?            |                   |       |
| Are you taking any medication  |                               |              | Yes N Attitu            | ıde:                     |                      |             |       |                   | ☐ Yes ⊠ No                         | Coordinati   |                       |                     |                   |       |
| Xes □ No     Speech: Low, raspy  | "Methadone                    |              | Odor: No                |                          | ve, passiv           | e           |       | Fe                | ace: Normal                        | Relaxed  | , slow,               | unstable            |                   |       |
| Corrective Lenses: None  |                               |              | Eyes: 🔲                 | Redden                   | ned Conjunc          |             |       |                   | lindness:                          |  |                       | cking:              |                   |       |
| ☐ Glasses ☐ Contacts, if s  Pupil Size: ☒ Equal                          |                               |              |                         |                          |                      | ☐ Water     | У     |                   | None ☐ Left                        |  |                       |                     | Unequal<br>Normal |       |
|  | ☐ Unequal (explain)           |              |                         |                          |                      | ⊠ No        |       | L                 | ⊠ Yes □ N                          |  | '                     |                     | Droopy            | 21/30 |
| 1. 56 / 1817   | Lack of Sme                   | ooth Pursuit | Left I                  | No                       | Right Ey No          |             |       | Cor               | nvergence                          | 24/30  | ON                    | E LEG 51            | AND               | 21/30 |
| 2. <u>58</u> / <u>1825</u>   | Maximum I                     | Deviation    |                         | Vo.                      | No                   | $\exists$   | _     | _                 | $\bigcirc$                         |  |                       | 0 0                 | 23                |       |
| 3. 58 / 1832<br>Romberg Balance  | Angle of On<br>Walk and       |              | No                      | one                      | None                 |             | Righ  | nt ev             | e Left eve                         | -  | 0                     | R) L                | ) (a              |       |
| 2" 2" 3" 3"  |                               | M            | M Cannot keep balance X |                          |                      |             |       |                   |                                    |  |                       |                     |                   |       |
| 00   | (9)                           | De           | 300 to                  | DE                       | Starts t             | 00 soon     | _     |                   |                                    | L R  |                       |                     |                   |       |
|  | TO THE                        | A)W(A        | teras                   | 1 <b>16</b> )            | Stops v              | valking     | Г     | 1 <sup>st</sup> N | line 2 <sup>nd</sup> Nine          |  |                       | s while b           |                   |       |
|  | 4-1-                          | Л            | M                       | M                        |                      | heel-toe    |       | XX                | x xx                               |  | Hopp                  | arms to b<br>ing    | alance (          | 1/1)  |
|  |                               |              |                         |                          | Steps o              |             | _     | X                 | x x                                |  |                       | oot down            | 1 (1/2)           |       |
|  | Slow                          | delibera     | te steps                |                          |                      | steps taken | -     | X2                |                                    | -  |                       |                     |                   |       |
| Internal clock<br>44 estimated as 30 seconds                             | Describe Slow, delibe         |              |                         | Cannot do test (explain) |                      |             |       |                   |                                    | Type   | of foot               | wear: Lac           | ce-up bo          | ots   |
| Draw lines to sp   |                               |              | PUPIL                   | SIZE                     | Room li;<br>2.5 – 5. |             | arkno |                   |                                    |  |                       |                     |                   |       |
| 01.  |                               |              | Left                    | Eye                      | 2.0                  |             | 2.0   | .0 2.0            |                                    |  |                       |                     |                   |       |
|  | \)\ <b>4</b>                  | 1            | Right                   | Eye                      | 2.0                  | +           | 2.0   | _                 | 2.0                                | Clear  | Oral cavity:<br>Clear |                     |                   |       |
| - N = 1  | = K                           |              |                         |                          | 2.0                  |             |       |                   |                                    |  |                       |                     |                   |       |
| 2  | - H-Z                         | 1            |                         |                          |                      |             |       | OU                | ND DILATION  ☐ Yes     ☐ 1         |  | None None             | TION TO             | LIGHT:            |       |
| (4)  | 1                             | 3            |                         |                          | RIGH                 | IT ARM      | I     |                   |                                    | LEF  | TARN                  | M S                 | Scar tissu        | ie    |
| 5  | 1                             | 2            |                         |                          | F.                   |             | ,     |                   |                                    | -  |                       | 7                   | €                 |       |
|  | 1 2                           | <u>07</u>    |                         |                          |                      |             | 2     | À                 |                                    | No.  |                       |                     |                   |       |
|  |                               |              |                         |                          |                      | _/          |       | 9                 |                                    | Sp. 1-   | \                     | -                   |                   |       |
| Slow movements   |                               |              |                         |                          | 4                    | _           | _     | _                 |                                    |  | _                     | $\geq$              |                   |       |
| Blood pressure<br>110/64   | Tempe<br>98                   |              |                         | ξ                        | <b>=</b>             |             |       | _                 |                                    |  |                       | Q.E                 | \$                |       |
| Muscle tone:   |                               | Rigid        | 1                       |                          |                      |             |       |                   |                                    |  |                       | 1                   |                   |       |
| Comments: What drugs or medications have                                 |                               |              | v much?                 | S                        | Scar tissue          |             | Time  | of                | use? Where                         | Red, oozi  |                       | -                   |                   |       |
| "Just methadone, man" Date / Time of arrest:                             | Time DRE v                    | "The         | e normal"               | aluation                 | n start time:        |             | 3PM   |                   | "The c                             |  |                       | - (Seatton          |                   |       |
| 8/24/07 1720<br>Officer's Signature:                                     | 1745                          |              |                         | 305                      | Reviewed/a           | 1900        |       |                   |                                    |  |                       |                     |                   |       |
|  |                               | -            | 6176                    |                          |                      |             |       |                   |                                    |  |                       |                     | -                 |       |
|  | Rule Out<br>Medical           | ☐ Alcoho     |                         |                          |                      | CNS Stir    |       |                   | ☐ Dissociat ☐ Narcotic             | ive Anesthetic<br>Analgesic                            | ;                     | ☐ Inhala<br>☐ Canna |                   |       |

Suspect: Vaughn, Gerald T.

- 1. **LOCATION:** The evaluation was conducted at the Washoe County Jail.
- 2. WITNESSES: Sergeant Mac Venzon of the Reno P.D witnessed the evaluation.
- **3. BREATH ALCOHOL TEST:** Vaughn's breath test was 0.00%.
- 4. NOTIFICATION AND INTERVIEW OF THE ARRESTING OFFICER: Writer was contacted and requested to contact Officer Gamwell at the Washoe County Jail for a drug evaluation. Officer Gamwell advised the suspect was operating a vehicle reported stolen earlier in the day by Reno PD. After stopping the suspect, Officer Gamwell noted that suspect's speech was slow, slurred and raspy. His coordination was poor and he was licking his lips repeatedly. His pupils were constricted and he performed poorly on the SFST's.
- 5. INITIAL OBSERVATION OF SUSPECT: Writer first observed the suspect in the interview room at the Washoe County Jail. He appeared to be asleep. His eyes were closed, his head kept nodding forward and his breathing was slow. The suspect responded to questions and became more alert as time passed. His voice was raspy and his pupils appeared constricted. He was licking his lips and his movements were slow and deliberate.
- **6. MEDICAL PROBLEMS AND TREATMENT:** None noted or stated.
- 7. PSYCHOPHYSICAL TESTS: Romberg Balance: Suspect swayed approximately 2" front to back and 3" side to side. He estimated 30 seconds in 44 seconds. Walk and Turn: Suspect lost his balance during the instructions, missed heel to toe three times on the first nine steps and twice on the return. He also stepped off the line three times and used his arms for balance. One Leg Stand: Suspect counted slowly, swayed and used his arms for balance. He put his foot down once while standing on the left foot and twice when standing on the right foot. Finger to Nose: Suspect missed the tip of his nose with five of the six attempts.
- 8. **CLINICAL INDICATORS:** Suspect's pulse and blood pressure were below the normal range. His pupils were constricted with no visible reaction to light. His eyelids were droopy.
- **9. SIGNS OF INGESTION:** Subject had scar tissue on both his left and right forearms and a fresh oozing puncture wound on the back his left hand. (Photographed).
- 10. SUSPECT'S STATEMENTS: Suspect admitted using Methadone earlier in the day.
- 11. **DRE'S OPINION:** In my opinion Vaughn is under the influence of a Narcotic Analgesic and unable to operate a vehicle safely.
- 12. TOXICOLOGICAL SAMPLE: The suspect provided a blood sample.
- 13. MISCELLANEOUS: Rev. 03/08

| DRUG INFLUENCE EVALUATION                                |  |             |                     |          |                         |                     |                |   |                       |  |   |  |  |  |
|--|--|-------------|---------------------|----------|-------------------------|---------------------|----------------|---|-----------------------|--|---|--|--|--|
| Evaluator Sr. Trooper Jim Pierce, O                      | regon State  | Police      | DRE #               |          | Rolling<br>07-0         |                     |                | Session XVII- #2  |                       |  |   |  |  |  |
| Recorder/Witness Sgt. Jeff Niiya, Portland P             |  |             |                     | ☐ No     | ne<br>ary Prop          | perty               | Ca             | Case # 07-25250   |                       |  |   |  |  |  |
| Arrestee's Name (Last, First, Mi                         | iddle)   |             | Date of B<br>4/20/8 | irth     | Sex<br>M                | Race<br>W           |                |   | Officer (Nam          |  | toliae Purson #12591                        |  |  |  |
| Bursten, David L Date Examined / Time /Location          | 1  |             | Breath Re           |          |                         | t Refused           |                | Officer Darke Hull, Portland Police Bureau #12581  Chemical Test: Urine ⊠ Blood □ |                       |  |   |  |  |  |
|  | Central Pred   |             | Results: (          |          |                         | trument #:          |                |   |                       | The state of the s | ts refused                                  |  |  |  |
| Miranda Warning Given<br>Given By: Ofc. Hull             | ☐ Yes☐ No  | Nothing     |                     |          | N/A                     | Nothing             |                | been drinking? How much? Time of last drink?  N/A N/A                             |                       |  |   |  |  |  |
|  | hen did you la<br>ast night  | st sleep? H | ow long             |          | ou sick or in           | njured?             |                |   | re you diabetic       |  |   |  |  |  |
| Do you take insulin?                                     | ast night  |             | ou have any         |          |                         |                     |                |   |                       | ne care of a doc   | etor or dentist?                            |  |  |  |
| ☐ Yes ☒ No  Are you taking any medication of             | ar denoa?  |             | Yes ⊠ N<br>Attitu   |          |                         |                     |                |   | Yes ⊠ No              | Coordination   | Coordination                                |  |  |  |
| ☐ Yes ⋈ No   | n drugs:   |             | Coo                 | perativ  | ve                      |                     |                | -   |                       |  | gish, stumbling                             |  |  |  |
| Speech:<br>Slow and deliberate                           |  | Nor         |                     |          |                         |                     |                | Face:<br>Nor  |                       |  |   |  |  |  |
| Corrective Lenses: ☐ None ☐ Glasses ☐ Contacts, if s     |  | □ Soft      |                     | nal 🗆    | ed Conjunc<br>Bloodshot | ☐ Water             | y              | ⊠ N   | iness:<br>Ione 🔲 Left |  | Tracking:  ☑ Equal ☐ Unequal                |  |  |  |
| Pupil Size:  |  |             | Vertical Nys        |          |                         | Able                | to follow stim |   | Eyelids Normal Droopy |  |   |  |  |  |
| Pulse and time   | HGN  |             | Left I              | Eye      | Right Ey                |                     |                | Common  |                       | 20   | ONE LEG STAND 22                            |  |  |  |
| 1 58 / _ 8:50  | Lack of Sm   |             | - 1                 | No       | No                      |                     |                | Conver  | rgence                |  | 12 22 17                                    |  |  |  |
| 2. <u>56</u> / <u>9:05</u><br>3. <u>54</u> / <u>9:20</u> | Maximum I<br>Angle of Or   |             |                     | one      | None<br>None            | -                   |                |   |                       |  | 7 1   |  |  |  |
| Romberg Balance  | Walk and   |             |                     | one      |                         | t keep baland       | Right          |   | Left eve              |  |   |  |  |  |
| 3" 3" 3" 3"  | 1  | S           | S                   | 1        |                         |                     | e              | _   |                       | 7  |   |  |  |  |
| 00   | 90   | POG         | 1 000               | DE       | Starts                  | too soon            | _              | SAT   | 2 <sup>nd</sup> Nine  | L R  |   |  |  |  |
|  | CTRE   | TO WELL     | teras               | 1760     | Stops                   | walking             | L,             | X Nine  | XX                    |  | Sways while balancing (2/2)                 |  |  |  |
|  | 1  |             |                     | -        |                         | heel-toe            |                |   |                       |  | Uses arms to balance (1/2)<br>Hopping (0/0) |  |  |  |
|  |  |             | S                   |          | Steps o                 |                     |                |   |                       |  | Puts foot down (2/1)                        |  |  |  |
|  | Walk   | ed slowly   | y                   |          | Raises                  | arms<br>steps taken | -              | XX  | XXX<br>9              | Counted  | i slowly                                    |  |  |  |
| Internal clock 58 estimated as 30 seconds                | Describe<br>Lost balanc  |             | to the left         |          | Canr<br>N/A             | not do tes          | st (ex         |   |                       | Type of  | footwear:                                   |  |  |  |
| Draw lines to sp   |  |             | PUPIL               | SIZE     | Room li<br>2.5 – 5      |                     | arkne          | 222   | Direct                | Nasal area:  |   |  |  |  |
|  |  |             | Left                | Eye      | 2.0                     |                     | 3.5            | 3.5 2.0   |                       |  |   |  |  |  |
| B ((   | )) 4   |             | Diah                | Fue      |                         |                     | 2.5            | Oral cavity:  |                       |  |   |  |  |  |
| 1 1/2.   | 76   |             | Right               | Lyc      | 2.0                     |                     | 3.5            | 3.5 2.0 Clear   |                       |  |   |  |  |  |
| 2 (1)  | <del>&gt;</del> (1)  | 4           |                     |          |                         |                     | REB            |   | DILATION  Yes         |  | REACTION TO LIGHT:<br>None visible          |  |  |  |
| 1  | \ \ \ \ \ \ \ \ \ \ \ \ \ \ \ \ \ \ \                                      | <u></u>     |                     |          | RIGH                    | IT ARM              | [              |   |                       |  | ARM 4 puncture wounds                       |  |  |  |
|  | 1  | \$<br>\$    |                     |          | -                       |                     | ,              |   |                       | ( -  |   |  |  |  |
|  | 1 2  | 6/          |                     |          |                         |                     | 8              | λ   |                       | No.  |   |  |  |  |
|  |  |             |                     |          |                         | _                   | -/-            | 9   |                       | doing  |   |  |  |  |
| Slow moveme  | nts  |             |                     |          | 9                       | _                   |                |   | _                     |  | $\geq$                                      |  |  |  |
| Blood pressure   | Tempe  |             | 7                   | ξ        | £,,                     |                     | _              |   |                       |  |   |  |  |  |
| 108/60<br>Muscle tone:                                   | 97   | .0          | -                   | /        |                         |                     |                |   |                       |  | ~   |  |  |  |
| ☐ Normal ☐ Flaccid Comments: Arms and neck ver           | Normal ⊠ Flaccid □ Rigid Scar tissue  Comments: Arms and neck very relaxed |             |                     |          |                         |                     |                |   |                       |  |   |  |  |  |
| What drugs or medications have<br>None                   | you been usin  |             | w much?<br>fused    |          |                         |                     | Time<br>Refu   | of use  | ? Where Refus         |  | s used? (Location)                          |  |  |  |
| Date / Time of arrest:<br>6/01/07 8:05 pm                | Time DRE<br>8:20 pm  |             | l: Ev               | aluation | n start time:           |                     | tion c         |   | tion time:            | Precinct/Statio  | n:  |  |  |  |
| Officer's Signature:                                     | 0.20 pm  |             | DRE#                |          | Reviewed/a              |                     |                | te:   |                       | - Comman   |   |  |  |  |
|  | Rule Out   | Alcoho      |                     | 0 [      |                         | CNS Stir            |                |   |                       | tive Anesthetic  | ☐ Inhalant                                  |  |  |  |
|  | Medical  | ☐ CNS D     | epressant           |          |                         | Hallucine           | ogen           |   | Narcotic              | Analgesic  | ☐ Cannabis                                  |  |  |  |

Suspect: Bursten, David L.

- 1. **LOCATION:** The evaluation was conducted at the PPB Central Traffic Precinct.
- 2. WITNESSES: Sgt Niiya of the Portland Police Bureau witnessed the evaluation.
- **3. BREATH ALCOHOL TEST:** Bursten's breath test was 0.00%.
- 4. NOTIFICATION AND INTERVIEW OF THE ARRESTING OFFICER: Writer was contacted and advised to contact Sgt. Niiya and Officer Darke Hull for a drug evaluation. Officer Hull advised the suspect had failed to stop at a red light on N.E. Burnside and struck a pedestrian in the crosswalk. The pedestrian was transported to the hospital in serious condition. Officer Hull noted that the suspect had slow and deliberate movements and his speech was slow, slurred and raspy. He was unable to perform the SFST's as directed and was arrested for DUI.
- 5. INITIAL OBSERVATION OF SUSPECT: Writer first observed the suspect in the interview room at the Central Precinct. He was repeatedly scratching his face and neck. His head kept nodding forward and he appeared to be "on the nod." His voice was raspy, his pupils appeared to be constricted and his eyelids were droopy.
- **6. MEDICAL PROBLEMS AND TREATMENT:** None noted or stated.
- 7. **PSYCHOPHYSICAL TESTS:** Romberg Balance: Suspect swayed approximately 3" in a circular motion and he estimated 30 seconds in 58 seconds. Walk & Turn: Suspect lost his balance during the instructions, stopped while walking once on the first nine steps and twice on the return. He walked very slowly and used his arms for balance. One Leg Stand: Suspect counted slowly, swayed, used his arms for balance and put his foot down. Finger to Nose: Suspect missed the tip of his nose on four of the six attempts.
- **8. CLINICAL INDICATORS:** Suspect's blood pressure and temperature were below the normal ranges. His pupils were constricted in two of the three lighting levels.
- **9. SIGNS OF INGESTION:** Suspect had scars on his right forearm and fresh puncture wounds on the inside of his left arm. The puncture wounds were photographed.
- 10. SUSPECT'S STATEMENTS: The suspect refused to answer questions about drug use.
- 11. **DRE'S OPINION:** In my opinion Bursten is under the influence of a Narcotic Analgesic and unable to operate a vehicle safely.
- 12. TOXICOLOGICAL SAMPLE: The suspect provided a urine sample.
- 13. MISCELLANEOUS: Rev. 03/08

| DRUG INFLUENCE EVALUATION                                  |                           |                  |                            |   |                           |              |                   |  |                                  |                       |         |   |
|--|---------------------------|------------------|----------------------------|---|---------------------------|--------------|-------------------|--|----------------------------------|-----------------------|---------|---|
| Evaluator  | . D.D.                    |                  | DRE#<br>9139               |   | Rolling                   | -            | Т                 | Session XVII - #3                                |                                  |                       |         |   |
| Lt. Tim Tomczak, Raleigh                                   |                           |                  | Crash:                     | M N   |                           |              | C                 | ase  | # 07-35125                       | CSSIOII 2K            | V 11    | 113                                       |
| Eddie Buffaloe, NC DRE<br>Arrestee's Name (Last, First, Mi | State Coord               | inator           | ☐ Fatal ☐<br>Date of Bi    |   | njury ☐ Pror              | erty<br>Race |                   |  | ing Officer (Name                | ID#\                  |         |   |
| Sheehan, Thomas  | iddie)                    |                  | 5/16/7                     |   | M                         | W            |                   |  | Brandon Craft,                   |                       | olina H | I.P. #7745                                |
| Date Examined / Time /Location                             | 1                         |                  | Breath Re                  | sults   |                           | t Refused    |                   |  |                                  | Chemical Test:        | Uri     | ne 🛛 Blood 🗌                              |
|  | Raleigh PD                |                  | Results: 0                 |   |                           | rument #:    |                   |  |                                  | Test or test          |         |   |
| Miranda Warning Given<br>Given By: Sgt. Craft              | ☐ Yes                     | What hav "Nothin |                            |   |                           |              |                   | you been drinking? How much? Time of last drink? |                                  |                       |         |   |
|  | Then did you la           |                  |                            | Are   | you sick or it            |              |                   |  | Are you diabetic                 |                       |         |   |
|  | his morning               |                  | hrs. ☐ Yes ⋈ No ☐ Yes ⋈ No |   |                           |              |                   |  |                                  |                       |         |   |
| Do you take insulin?  ☐ Yes ⋈ No                           |                           |                  | ou have any<br>Yes ⊠ N     | e any physical defects?  Are you under the care of a doctor or dentist?  ✓ Yes ⋈ No |                           |              |                   |  |                                  |                       | entist? |   |
| Are you taking any medication of                           |                           |                  | Attitu                     | de:   |                           |              | _                 | _  | L Tes Mino                       | Coordination          |         |   |
| ☐ Yes ☒ No "I don't tak<br>Speech: Slow, raspy             | e drugs"                  | In a             | Sarca                      |   |                           |              | _                 | Г  | ce: Pale                         | Slow, stun            | ıbling, | staggering                                |
|  |                           |                  |                            |   |                           |              |                   |  |                                  |                       |         |   |
| Corrective Lenses: ☐ None ☐ Glasses ☐ Contacts, if s       | (removed g                |                  |                            |   | ened Conjunc<br>Bloodshot |              | y                 |  | indness:<br>  None □ Left □      | Right                 | ☐ Eq    |   |
| Pupil Size:  |                           |                  |                            | T   | Vertical Nys              |              |                   | Al   | ble to follow stimu<br>⊠ Yes □ N |                       | Eyelid  |   |
| Pulse and time   | lain)<br>HGN              |                  | Left E                     | ye  | Right Ey                  |              |                   |  | M 162   N                        |                       | ONE L   | ☐ Droopy very EG STAND 25/30              |
| 1. 60 / 2220   | Lack of Smo               | oth Pursuit      |                            | lo  | No                        |              |                   | Con  | vergence                         |                       |         |   |
| 2. 58 / 2235   | Maximum D                 |                  | N                          |   | No                        | - (          | -                 | -  | ( - )                            |                       | 100     | BX24                                      |
| 3. 58 / 2258   | Angle of On               | -                |                            | ne  | None                      |              | Right             | teve   | Left eve                         |                       | 0       | Ř Ĺ                                       |
| Romberg Balance  | Walk and 7                | urn test         | М                          |   | Cannot                    | keep balan   | ce _              | XX   | (                                |                       |         |   |
| 2" 2" 2" 2"  |                           |                  |                            | Starts too soon   |                           |              |                   |  |                                  |                       |         |   |
| 00   |                           | P@(9             | <b>E</b>                   | Œ   |                           |              |                   | 1 <sup>st</sup> Ni                               | ine 2 <sup>nd</sup> Nine         | L R                   |         |   |
| ΙΥΥ  | (2022)                    | कांखील           | teras                      | 76  | Stops v                   | valking      | Γ.                |  | X                                |                       |         | while balancing (2/1) ms to balance (2/1) |
|  | 11                        | M                | M                          |   |                           | heel-toe     |                   | XX   |                                  |                       |         | g (0/0)                                   |
|  | , ,                       | IVI              | IVI                        |   | Steps o                   | ff line      |                   | Х  |                                  |                       |         | ot down (2/1)                             |
| / /\   | Stopped c                 | ounting o        | out loud o                 | n 3 <sup>r</sup>  | d Raises                  | arms         |                   | Х  |                                  | 1                     |         |   |
|  | step                      |                  |                            |   | Actual                    | steps taken  |                   | 9  |                                  |                       |         |   |
| Internal clock<br>55 estimated as 30 seconds               | Describe '                |                  |                            | Cannot do test (explain)  |                           |              |                   |  | Type of<br>Dress shoe            |                       | ear:    |   |
| Draw lines to sp   |                           | i, slow          | PUPIL                      | SIZI  | E Room li                 |              |                   | kness Direct Nasal area:                         |                                  |                       |         |   |
|  |                           |                  | Left I                     | Eve   | 2.5 – 5.                  | 0 5.         | $\frac{0-8}{3.0}$ |  | 2.0 – 4.5<br>1.5                 | Clear                 |         |   |
| B 11   | 11                        |                  |                            |   | 2.3                       |              | 5.0               |  | 1.5                              | Oral cavity:<br>Clear |         |   |
|  | ₹/ 🐣                      |                  | Right                      | Eye   | 2.5                       |              | 3.0               |  |                                  |                       |         |   |
| ~ N = 1/2  | 34                        |                  |                            |   |                           |              | DEE               |  |                                  |                       |         |   |
| (2) (1)  | HI                        | 7                |                            |   |                           |              | KEB               | UUI  | ND DILATION  ☐ Yes ☑ N           |                       |         | ON TO LIGHT:<br>none visible              |
| 0  | X                         |                  |                            |   | RIGH                      | T ARM        | [                 |  |                                  | LEFT                  |         |   |
| ( ) X  | X                         | 77               |                            | =   | 2                         |              | -                 | _  | _                                | (                     | _       | 73  |
| _ 1 \  | XX                        | 3                |                            | -   |                           |              | ~                 |  | -                                | ~                     |         | -5  |
|  | (5                        | )                |                            |   |                           |              | 756               | <b>P</b>   |                                  | O. L.                 |         |   |
|  |                           |                  |                            |   |                           |              |                   |  |                                  |                       | \       |   |
|  |                           |                  |                            |   |                           |              | _                 |  |                                  | -                     |         |   |
| Blood pressure   | Temper                    |                  |                            |   | 5                         |              | _                 | _  |                                  |                       | -       |   |
| Muscle tone:   | 112/64 97.7  Muscle tone: |                  |                            |   |                           |              |                   |  |                                  |                       |         |   |
| ☐ Normal ☐ Flaccid   |                           | ] Rigid          |                            |   |                           |              |                   | N  | lone observed                    |                       |         |   |
| What drugs or medications have<br>"Nothing"                | you been using            |                  | v much?<br>on't do drug    | s"  |                           | T            | Time<br>"I did    |  |                                  | were the drugs        | used? ( | Location)                                 |
| Date / Time of arrest:                                     | Time DRE v                |                  | : Eva                      | aluati  | ion start time:           |              |                   |  | oletion time:                    | Precinct/Station      | n:      |   |
| 3/17/07 2105<br>Officer's Signature:                       | 2130                      |                  | DRE #                      | 10  | Reviewed/a                | pproved b    | v / dat           | te:  |                                  |                       |         |   |
|  |                           |                  | 9139                       |   |                           |              |                   |  |                                  |                       |         |   |
|  | Depinion of Evaluator:    |                  |                            |   |                           |              |                   |  |                                  |                       |         |   |

Suspect: Sheehan, Thomas

- 1. **LOCATION:** The evaluation was conducted at the Raleigh Police Department.
- **2. WITNESSES:** The A/O; Sgt. Brandon Craft of the North Carolina Highway Patrol recorded the evaluation. Mr. Eddie Buffaloe, the N.C. DRE State Coordinator witnessed.
- 3. BREATH ALCOHOL TEST: Sheehan had a 0.00% breath test result.
- 4. NOTIFICATION AND INTERVIEW OF THE ARRESTING OFFICER: Writer was requested to contact Sergeant Craft for a drug evaluation. Sergeant Craft advised the suspect was observed drifting in and out of his traffic lane and driving 20 mph under the posted speed on Highway 64. Sergeant Craft noted the suspect had poor coordination and had slow and deliberate movements. His speech was slow and slurred. His pupils were constricted. He performed poorly on the SFST's and was arrested for DUI.
- 5. INITIAL OBSERVATION OF SUSPECT: Writer first observed the suspect in the interview room at the Raleigh Police Department. He was sitting at the interview table scratching his face and appeared to be "on the nod." His voice was low, slow and raspy. His pupils were constricted and his eyelids were droopy. He stated he was cold.
- 6. MEDICAL PROBLEMS AND TREATMENT: None noted or stated.
- 7. PSYCHOPHYSICAL TESTS: Romberg Balance: Suspect swayed approximately 2" front to back and side to side and estimated 30 seconds in 55 seconds. Walk & Turn: Suspect lost his balance during the instructions, missed heel to toe, stopped walking and used his arms for balance. One Leg Stand: Suspect counted slowly, swayed, used his arms for balance and put his foot down. Finger to Nose: Suspect missed the tip of his nose on five of the six attempts and used the incorrect order as directed
- 8. **CLINICAL INDICATORS:** Two of the suspect's three pulse rates were below the normal range. His blood pressure was below the normal range. His pupils were constricted in two of the three lighting levels. He had little to no visible reaction to light.
- 9. SIGNS OF INGESTION: None evident.
- 10. SUSPECT'S STATEMENTS: The suspect denied drug use.
- 11. **DRE'S OPINION:** In my opinion Sheehan is under the influence of a Narcotic Analgesic and unable to operate a vehicle safely.
- **12. TOXICOLOGICAL SAMPLE:** The suspect provided a urine sample.
- 13. MISCELLANEOUS: An empty bottle of Vicodin was located in the suspect's vehicle.

# SESSION XVIII

PRACTICE: TEST INTERPRETATION

# SESSION XVIII PRACTICE: TEST INTERPRETATION

Upon successfully completing this session the student will be able to:

- Analyze the results of a complete drug influence evaluation and identify the category or categories of drugs affecting the individual examined.
- Articulate the bases for the drug category identification.

# **CONTENT SEGMENTS**

- A. Interpretation Demonstrations
- B. Interpretation Practice

# **LEARNING ACTIVITIES**

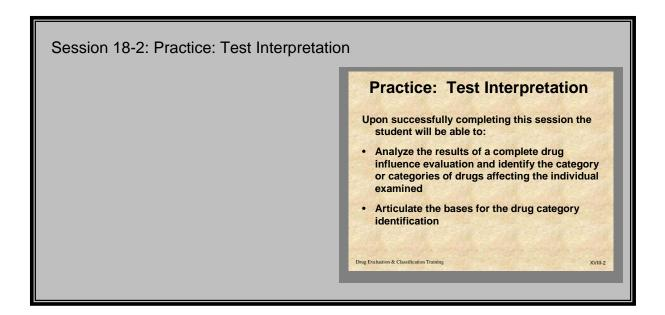
- Instructor Led Demonstrations
- Small Group Practice
- Participant Led Presentations

### I. PRACTICE: TEST INTERPRETATION

Session 18-1: Practice: Test Interpretation

Session XVIII

Practice: Test Interpretation



Point out "Test Interpretation" wall chart.

Briefly review the objectives, content and activities of this session.

<u>Point out</u> that the one-page narrative in the example exemplars are not to be construed as the recommended or approved report. The actual narrative report submitted by DREs will be more detailed.

## A. Test Interpretation

# Case #1: "Subject Martinez"

• Direct students to turn to the "Subject Martinez" exemplar in Section XVIII of their manual.

### Preliminary Examination

Review the results of the preliminary examination of Subject Martinez.

Ask students: "What category or categories of drugs would produce preliminary examination results consistent with this exemplar?" Probe to draw out the basis for students' responses.

### Eye Examinations

Review the results of the eye examination of Subject Martinez.

Ask students to discuss the category or categories of drugs that would cause these examination results.

### Psychophysical Tests

• Review the results of the psychophysical tests of Subject Martinez.

Ask students to discuss the category or categories of drugs that would produce these psychophysical test results.

# <u>Vital Signs Examinations</u>

• Review the results of the Vital Signs examinations of Subject Martinez.

Ask students to discuss the category or categories of drugs that would cause these results.

### Dark Room Examinations

Review the results of the dark Room examinations of Subject Martinez.

Ask students to discuss the category or categories of drugs that would produce these results.

#### Other Evidence

 Review the results of the examinations for injection sites and muscle rigidity, and of the final interview of Subject Martinez. Ask students to comment on the category or categories of drugs that would be consistent with all of the evidence on this exemplar.

## Opinions of Evaluator

 Point out that the evidence indicates that Subject Martinez is under the influence of a Dissociative Anesthetic (PCP).

Solicit students' questions concerning this demonstration.

# Case #2: "Subject Groves"

• Direct students to review the "Subject Groves" exemplar.

### Preliminary Examination

• Review the results of the preliminary examination of Subject Groves.

Ask students: "What category or categories of drugs would produce preliminary examination results consistent with this exemplar?" Probe to draw out the basis for students' response.

### Eye Examinations

• Review the results of the eye examinations of Subject Groves.

Ask students to discuss the category or categories of drugs that would cause these eye examination results.

### Psychophysical Tests

Review the results of the psychophysical tests of Subject Groves.

Ask students to discuss the category or categories of drugs that would produce these psychophysical test results.

### Vital Signs Examinations

Review the results of the vital signs examinations of Subject Groves.

Ask students to discuss the category or categories of drugs that would produce these results.

#### Dark Room Examinations

Review the results of the dark room examinations of Subject Groves.

Ask students to discuss the category or categories of drugs that would produce these results.

### Other Evidence

 Review the results of the examinations for injection sites and muscle rigidity, and of the final interview of Subject Groves.

Ask students to comment on the category or categories of drugs that would be consistent with all of the evidence on this exemplar.

### Opinions of Evaluator

• Point out that the evidence indicates that Subject Groves is under the influence of a Narcotic Analgesic.

Solicit students' questions concerning this demonstration.

## B. Interpretation Practice

### Team Practice

Assign students to work in teams of three or four members.

- Tell teams that they are to review four exemplars (Subjects Hatos, Jackson, Stevens, and Sholly). Team members are to discuss the evidence among themselves and reach a conclusion concerning the category or categories of drugs, if any.
- Teams will present their conclusions to the entire class.

### Review and Discussion of Exemplars by Teams

Allow teams approximately 15 minutes to review the three exemplars and reach their conclusions.

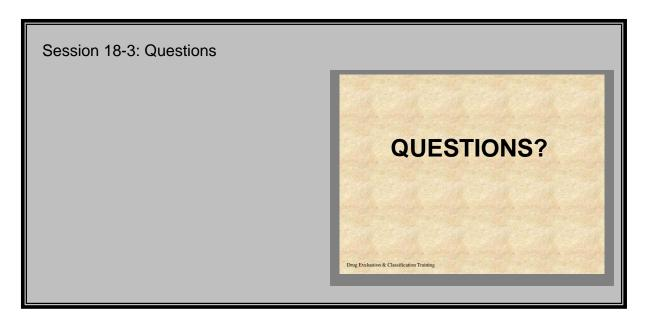
### Feedback of Results

Poll the teams to determine their conclusions concerning the category or categories of drugs present in each subject.

- Subject Martinez
- Subject Groves
- Subject Hatos
- Subject Jackson
- Subject Stevens
- Subject Sholly

Offer appropriate comments concerning the teams' performance.

# Session Wrap-Up



Solicit students' comments and questions concerning this practice session.

# DRUG CATEGORIES FOR INTERPRETATION PRACTICE

SUBJECT CATEGORY(IES)

Martinez Dissociative Anesthetics (PCP)

Groves Narcotic Analgesic

Hatos CNS Stimulant and ETOH

Jackson Narcotic Analgesic

Stevens CNS Depressant

Sholly Medical Rule Out

| Section   Sect   | DRUG INFLUE                   | NCE EV   | ALUA                 | TION                       | Ī              |  |              |   |  |                  |                             |  |  |  |
|--|-------------------------------|--|----------------------|----------------------------|----------------|--|--------------|---|--|------------------|-----------------------------|--|--|--|
| Service   Properties   Case   B   Nove   Case   C   | Evaluator                     |  |                      | DRE                        | #              | THE STATE OF THE S | 100          | C                                       |  |                  |                             |  |  |  |
| Service No.   Processor   Case of Or-2001   Ca   | Sgt. Don Marose, Minnes       | ota State Po   | lice                 |                            |                |  | -33          |   |  |                  |                             |  |  |  |
| Martinez_Juan M.   | Sergeant Bryan Schafer, 1     | Minneapolis  | PD                   |                            |                |  | erty         | Cas                                     | se # 07-200114   |                  |                             |  |  |  |
| Date Examined / Time // Joseph   Central Intake   Breath Results: DOD   Internament #: 569   Central Intake   Breath Results: DOD   Internament #: 569   Central Internal Central Internament #: 569   Central Internament #: 569   Central Internament #: 569   Central Internament #: 569   Central Internal Central Internament #: 569   Central Internal Central Central Internal Central Central Internal Central Central Internal Central Cent   |                               | iddle)   |                      |                            |                |  |              |   |  |                  |                             |  |  |  |
|  |                               |  |                      |                            |                |  | CANTO.       |   | oper Derrick I   |                  |                             |  |  |  |
| Marrand Warning Given   Given By Tp. Hagen   No   Not size   No   No   No   No   No   No   No   N  |                               |  | talea                |                            |                | 0.00   |              | 100000000000000000000000000000000000000 |  |                  |                             |  |  |  |
| Given Br. Tpr. Hagen   |                               |  |                      |                            |                |  |              |   | seen drinking?   |                  |                             |  |  |  |
| Time now Actual   When day ou last sleep? How long   An you ask or injunce?"   |                               |  |                      |                            |                |  |              |   |  |                  |                             |  |  |  |
| Do you have any physical defects?   Are you under the cure of a doctor or dentist?   Yes   No No fisck   Yes   No No No fisck   Yes   No No No fisck   Yes   No No fisck   Yes   No  |                               | Vhen did you la  | st sleep? H          | ow long                    |                |  | ured?        |   | Are you diabeti  | e or epileptic?  |                             |  |  |  |
| Yes   No No answer   Antitude   Antitude   North-responsive, passive   See   Slank stare   Coordinations   Unsteady, staggering   See   Slow, slurred   Breath Oese Chemical-like odor   Face Blank stare   Corrective Lenses:   None   Lense   Slow   Slow   Lense   Right   Slow   Right   Slow   Lense   Right   Slow   Lense   Right   Slow   Right   Slow   Lense   Right   Slow   Right     |                               | No answer  |                      | distribution in the second |                |  | Not sick     | "                                       | ☐ Yes ☐ N  | lo "Not sicl     | "Not sick"                  |  |  |  |
| Antitude:   Non-responsive, passive   Conceilation: Unsteady, staggering   |                               |  |                      |                            |                |  |              |   |  |                  |                             |  |  |  |
| Discally, staggering   | Are you taking any medication | or drugs?  |                      |                            |                |  |              |   |  |                  |                             |  |  |  |
| Speeck Slow, slurred   |                               | or or or or  |                      | 1000000                    |                | onsive, pas  | sive         |   |  |                  |                             |  |  |  |
| General Contect, if so   |                               |  | Breat                |                            |                |  |              |   | Face: Blank star   |                  | ,,                          |  |  |  |
| General Contect, if so   |                               |  |                      |                            |                | E414 A 1414 H-24 401 A   |              | -                                       | Blindness:   | -                | 1 Tracking                  |  |  |  |
| Pagil Size   Size   Equal  |                               |  | □ Soft               |                            |                |  |              |   |  | ☐ Right          |                             |  |  |  |
| Unequal (exobain)  |                               |  |                      |                            |                |  |              |   |  |                  |                             |  |  |  |
| Lack of Smooth Pursuit   Yes   Yes   Yes   Assiman Deviation   Yes   Yes   Yes   Angle of Onset   30   30   Rush ens   Laft ens   Rush ens   Rush ens   Laft ens   Laft ens   Rush ens   Laft ens   Laft ens   Rush ens   Laft ens   Rush ens   Laft ens      |                               |  |                      | 1                          |                | ⊠ Yes □  | ] No         |   | ⊠ Yes □  |                  |                             |  |  |  |
| Lack of Smooth Pursuit   Yes   Yes   Yes   Angle of Chast   30   30   30   30   30   30   30   3   | Pulse and time                | HGN  |                      | Left 1                     | Eye            | Right Eye  |              | C                                       | onvergence   | 33               | ONE LEG STAND               |  |  |  |
| 3. 104 / 0010  | 1. <u>104</u> / <u>2340</u>   |  |                      | Y                          | es             | Yes  | _ /          |   |  |                  | 9 22 A25                    |  |  |  |
| Romberg Balance  O' O' 3' 3' 3'  Slaurts too soon  Stops walking  "Moonwalking", Rigid legs and arms  Internal clock 33 estimated as 30 seconds  Draw lines to spots touched  PUPIL SIZE  Rome light  PUPIL SIZE  Rome light  Right Eye  S, O  G, O  REBOUND DILATION  REACTION TO LIGHT:  Normal  RIGHT ARM  Rigid movements  Rigid movements  Right ARM  Rigid movements  Right ARM  Rigid movements  Right Eye  S, O  Right Eye  |                               | 300000000000000000000000000000000000000  | or production to the |                            |                | 1  | 1            |   |  | /                | 7 7                         |  |  |  |
| Starts too soon    Starts too soon   | 101 / 0010                    | 1 0  | (C) (C)              |                            | 30             | 30   |              | Righte                                  | ve Left eve  |                  |                             |  |  |  |
| Starts too soon   1  | Romberg Balance               | Walk and   | urn test             |                            |                | Cannot   | keep balance | X                                       | CX   |                  |                             |  |  |  |
| Stops walking   Misses heel-doe   Misses heel-   | 0" 0" 3" 3"                   |  |                      |                            | - 1            | Starte to  | o soon       |   |  |                  |                             |  |  |  |
| Stops walking   Stops walking   Stops walking   Misses heel-toe   Steps off line   Raise arms   Misses heel-toe   Steps off line   Raise arms   Misses heel-toe   Misses hee   | 00                            | 90   | PO T                 | (A)                        | DE             |  | 0 30011      |   | 100 March 100 Ma | T. R             |                             |  |  |  |
| Misses heel-toe   Steps off line   Radicea arms   Steps off line   Steps of line     |                               | 1  |                      | ~                          | -              | Stops w  | alking       |   | vor n  | e                | Sways while balancing (1/1) |  |  |  |
| Seps off line   Raisea arms   Actual steps taken   Steps off line   Steps off line   Raisea arms   Actual steps taken   Steps off line   Steps off line   Raisea arms   Actual steps taken   Steps off line   Steps off line   Raisea arms   Actual steps taken   Steps off line   Steps off line   Steps off line   Raisea arms   Actual steps taken   Steps off line   Steps off line   Raisea arms   Actual steps taken   Steps off line   Raisea arms   Actual steps taken   Steps off line   Steps off line   Raisea arms   Actual steps taken   Steps off line   Raisea arms   Actual steps taken   Steps off line   Steps off line   Raisea arms   Actual steps taken   Steps off line   Steps of    |                               | 4  | (ble)(A              | The last                   | A COL          | <b>E</b> )   | -            | - 2                                     | XX   |                  |                             |  |  |  |
| "Moonwalking", Rigid legs and arms    Actual steps taken   Substituted as 30 seconds   Describe Turn   Cannot do test (explain)   Type of footwear: Boots  |                               |  |                      | Š                          | \$             |  |              | _                                       | _  |                  |                             |  |  |  |
| Internal clock 33 estimated as 30 seconds  Tumed backwards  Draw lines to spots touched  PUPIL SIZE Room light 2.5 - 5.0  Right Eye  S.0  G.0  G.0  G.0  G.0  G.0  G.0  G.0  |                               |  |                      |                            |                | 1000   |              |   |  |                  | Puts foot down (2/3)        |  |  |  |
| Internal clock 33 estimated as 30 seconds  Draw lines to spots touched  PUPIL SIZE Room light 2.5 - 5.0  Right Eye  Time of uses: Normal Sobserved  Nothing observed  No answer  Date / Time of arrest: 272/21/07  2245  Time DRE was notified: 23330  DRE # Store Signature:  DRE # Store Stimulant  Cannot do test (explain)  Date / Explain)  Type of footwear: Boots  Nasal area: Clear  Oral cavity: Clear  Oral cavity: Clear  Nothing observed  Nothing observed  Where were the drugs used? (Location) No answer  No answer  No answer  Precinct Station:  DRE # Story Reviewed/approved by / date: 5707  Reviewed/approved by / date: 5707  Reviewed/approved by / date: 5707   | 3 35 8                        |  | lking", R            | ligid legs                 | and            |  |              | Х                                       | XX XX  |                  | P. C. C.                    |  |  |  |
| Draw lines to spots touched   PUPIL SIZE   Room light   Darkness   Direct   2.5 - 5.0   5.0 - 8.5   2.0 - 4.5   Clear  |                               | arms   |                      |                            |                | Actual s   | teps taken   | ,                                       | 9 9  |                  |                             |  |  |  |
| Draw lines to spots touched   PUPIL SIZE   Room light   2.5 - 5.0   5.0 - 8.5   2.0 - 4.5   Clear  |                               | TO CONTRACT OF THE PARTY OF THE |                      |                            |                |  | ot do test   | t (exp                                  | lain)  | Type o           | of footwear: Boots          |  |  |  |
| Left Eye   5.0   6.0   4.0     Oral cavity:   Clear  |                               |  |                      | PUPIL                      | SIZE           |  | ht Da        | rkness                                  | Direct   | Nasal ar         | ea;                         |  |  |  |
| Right Eye 5.0 6.0 4.0    Right Eye   5.0 6.0   4.0   | (Grando O et ales contentes o |  |                      | Left                       | Eve            |  |              |   |  | Clear            | Clear                       |  |  |  |
| Right Eye 5.0 6.0 4.0 Clear  REBOUND DILATION   Yes \omega No   Normal  RIGHT ARM  RIGHT ARM  LEFT ARM    Normal   Flaccid   Second of the properties   Normal   Norm | A //                          | 11   | A                    | Len                        | Lyc            | 5.0  | (            | 5.0                                     |  |                  |                             |  |  |  |
| REBOUND DILATION   REACTION TO LIGHT:   Normal   LEFT ARM      Rigid movements   Right ARM   LEFT ARM  |                               | )) <b>A</b>  | 4                    | Right                      | Dight Fro. 5.0 |  |              |   | OI.  |                  |                             |  |  |  |
| Rigid movements    Pes   No   Normal   | 11-                           | 76   |                      | , Augus                    |                | 3.0  | (            | 0.0                                     | 4.0  |                  |                             |  |  |  |
| Rigid movements    Pes   No   Normal   | 0000                          | ) N  | ^                    |                            |                |  | T            | REBO                                    | UND DILATION   | V                | REACTION TO LIGHT:          |  |  |  |
| Rigid movements    Blood pressure  | CH LA                         | 177  | 1                    |                            |                |  |              |   | ☐ Yes ⊠  | No               | Normal                      |  |  |  |
| Rigid movements    Blood pressure  | 0 1                           | K  | 1                    |                            |                | RIGH   | TARM         |   |  | LEFT             | ΓARM                        |  |  |  |
| Rigid movements    Blood pressure  | U X X                         | XX   | 37                   |                            |                | -  |              |   |  |                  |                             |  |  |  |
| Blood pressure Temperature 156/98 99.4  Muscle tone: Nothing observed  | (5)                           | 11   | 6                    |                            |                | -  |              | ,                                       | _  | (                |                             |  |  |  |
| Blood pressure Temperature 156/98 99.4  Muscle tone: Nothing observed  |                               | 1 2  | -7                   |                            |                |  |              | 3                                       |  | 1                |                             |  |  |  |
| Blood pressure Temperature 156/98 99.4  Muscle tone: Nothing observed    Nothing observed   Nothing observed   | Di-11                         |  |                      |                            |                |  |              |   | >  | don't            |                             |  |  |  |
| Muscle tone:   | Rigid mo                      | vements  |                      |                            |                | /  |              |   |  |                  |                             |  |  |  |
| Muscle tone:   |                               |  |                      |                            |                |  |              |   |  | _                | $\sim$                      |  |  |  |
| Muscle tone:   Normal   Flaccid   Rigid   Normal   Served   Nothing observed   | からなけれるの意識を持ちたというの             | 0000000000   |                      |                            | Ę              | 三一   |              |   |  |                  |                             |  |  |  |
| Normal   Flaccid   Rigid   Flaccid   |                               | 99   | .4                   |                            |                |  |              |   |  |                  | 9                           |  |  |  |
| Comments: Arms and legs  What drugs or medications have you been using? How much? No answer  Date / Time of arrest: Time DRE was notified: Evaluation start time: Evaluation completion time: Precinct/Station: 2330 0015 2/23/07  Officer's Signature: DRE # Reviewed/approved by / date: 5707  Opinion of Evaluator: Rule Out Alcohol CNS Stimulant Dissociative Anesthetic Inhalant   |                               | 5  | Rigid                |                            |                |  |              |   | Nothing obse   | erved            |                             |  |  |  |
| No answer N/A No answer No answer  Date / Time of arrest: 2/22/07 2245 2315 Evaluation start time: Evaluation completion time: Drecinct/Station: 2/330 015 2/23/07  Officer's Signature: DRE # Reviewed/approved by / date: 5707  Opinion of Evaluator: Rule Out Alcohol CNS Stimulant Dissociative Anesthetic Inhalant  | Comments: Arms and legs       |  | 150                  |                            |                |  |              |   |  |                  |                             |  |  |  |
| Date / Time of arrest:  2/22/07 2245  Officer's Signature:    DRE was notified: 2330   Evaluation start time:   Evaluation completion time:   Precinct/Station:  |                               | you been using   |                      |                            |                |  |              |   | 10000  |                  | gs used? (Location)         |  |  |  |
| 2/22/07         2245         2315         2330         0015         2/23/07           Officer's Signature:         DRE #   Reviewed/approved by / date: 5707           Opinion of Evaluator:         Rule Out         Alcohol         CNS Stimulant         Dissociative Anesthetic         Inhalant   |                               | Time DRE v   |                      |                            | aluation       | n start time:  |              |   |  |                  | ion:                        |  |  |  |
| Opinion of Evaluator: ☐ Rule Out ☐ Alcohol ☐ CNS Stimulant ☐ Dissociative Anesthetic ☐ Inhalant  | 2/22/07 2245                  | The second secon |                      | 23                         | 30             |  | 0015         | 2/23/                                   | 07   |                  |                             |  |  |  |
| Opinion of Evaluator: Rule Out Alcohol CNS Stimulant Dissociative Anesthetic Inhalant  | Officer's Signature:          |  |                      |                            |                | Reviewed/ap  | proved by    | / date:                                 |  |                  |                             |  |  |  |
| Communication Co | Opinion of Evaluator:         | Pule Out   | □ Alaska             |                            |                | -  | CNCC         | ulant                                   | ⊠ niasi  | ativa Aposthacia | ☐ Inhelect                  |  |  |  |
|  |                               |  |                      |                            |                |  |              |   |  |                  |                             |  |  |  |

Suspect: Martinez, Juan M.

- 1. **LOCATION:** The evaluation was conducted at Central Intake at M.P.D..
- 2. WITNESSES: Sgt. Bryan Schafer of M.P.D. recorded the evaluation.
- **3. BREATH ALCOHOL TEST:** Martinez had a breath test of 0.00%.
- 4. NOTIFICATION AND INTERVIEW OF THE ARRESTING OFFICER: Writer was contacted and requested to contact Trooper Hagen at the Intake Center for a drug evaluation. Trooper Hagen advised he had observed the suspect on the West River Parkway drifting over the lane divider line nearly hitting other vehicles. When stopped, the suspect appeared dazed and confused. He had a blank stare and was non-responsive at times. He did poorly on the SFST's and was arrested for DUI.
- 5. INITIAL OBSERVATION OF SUSPECT: Writer first observed the suspect in the Intake Center. He appeared dazed and disoriented. He had a fixed, blank stare and responded very slowly to questions. His speech was slow, slurred and confused.
- 6. MEDICAL PROBLEMS AND TREATMENT: None noted or stated.
- 7. PSYCHOPHYSICAL TESTS: Romberg Balance: Suspect swayed approximately 3" side to side and estimated 30 seconds in 33 seconds. Walk & Turn: Suspect lost his balance twice during the instructions, stopped walking twice and used his arms for balance. One Leg Stand: Suspect put his foot down twice while standing on his left foot and nearly fell while attempting to stand on his right and the test was stopped. Finger to Nose: Suspect missed the tip of his nose on three of the six attempts and his arm movements were very rigid.
- 8. CLINICAL INDICATORS: Suspect had six clues of HGN and exhibited an early onset of Nystagmus. Vertical Gaze Nystagmus and Lack of Convergence were also present. The suspect's pulse and blood pressure were above the normal ranges.
- 9. SIGNS OF INGESTION: There was a chemical-like odor on the suspect's breath.
- 10. SUSPECT'S STATEMENTS: The suspect did not respond to questions about drug use.
- 11. **DRE'S OPINION:** In my opinion Martinez is under the influence of a <u>Dissociative</u> <u>Anesthetic</u> and unable to operate a vehicle safely.
- **12. TOXICOLOGICAL SAMPLE:** The suspect provided a blood sample.
- 13. MISCELLANEOUS: A glass vial with an unknown liquid was found on the suspect.

| DRUG INFLUENCE EVALUATION                                |                                   |                     |                                  |                          |   |                      |                           |   |                                |                             |  |  |  |  |
|--|-----------------------------------|---------------------|----------------------------------|--------------------------|---|----------------------|---------------------------|---|--------------------------------|-----------------------------|--|--|--|--|
| Evaluator<br>Trooper Sam Ketchum, Id                     | laho State Po                     | lice                | DRE 9323                         | 73                       | Rolling<br>07-  |                      |                           |   | Session X                      | Session XVIII - #2          |  |  |  |  |
| Recorder/Witness Sgt. Dean Matlock, Idaho                |                                   |                     |                                  |                          | one<br>jury 🔲 Proj  | perty                | 1.00.0                    | se # 07-10-221  |                                |                             |  |  |  |  |
| Arrestee's Name (Last, First, Mi                         | ddle)                             |                     | Date of I<br>8/10/               | - 1                      | Sex<br>M  | Race<br>W            |                           | resting Officer (Nar<br>ficer Dave Cav                  |                                | no D D #9102                |  |  |  |  |
| Groves, Robert G.  Date Examined / Time /Location        |                                   | _                   | Breath R                         |                          |   | t Refused [          | _                         | ncer Dave Cav   | Chemical Test                  |                             |  |  |  |  |
|  | Ada Co. Jail                      |                     | Results: 0.00 Instrument #: 4410 |                          |   |                      |                           |   |                                | ts refused                  |  |  |  |  |
| Miranda Warning Given<br>Given By: Ofc. Cavanaugh        |                                   | What hav<br>Chicken | e you eater                      |                          | ? When?<br>6PM  | What have<br>Nothing |                           | u been drinking? How much? Time of last drink?  N/A N/A |                                |                             |  |  |  |  |
|  | hen did you las                   |                     |                                  | Are                      | you sick or i   |                      |                           | Are you diabet  | ic or epileptic?               | or epileptic?               |  |  |  |  |
|  | ast night                         | 4 hour              |                                  |                          | Yes ⊠ No  | 10<br>Marian         |                           | ☐ Yes ☒ N   |                                |                             |  |  |  |  |
| Do you take insulin?  ☐ Yes ⋈ No                         |                                   |                     | ou have any<br>Yes ⊠ I           |                          | hysical defects? Are you under the care of a doctor or dentist?  ☑ Yes □ No |                      |                           |   |                                |                             |  |  |  |  |
| Are you taking any medication of                         | or drugs?                         |                     | Attit                            |                          |   |                      | _                         | I M I CS LI IV  | Coordination                   | l:                          |  |  |  |  |
|  | lls for my bac                    |                     |                                  | perati                   |   |                      |                           |   | Poor, wob                      | bly, stumbling              |  |  |  |  |
| Speech: Slow, mumbling                                   |                                   | Breath              |                                  |                          | slow, shal  |                      |                           | Face: Normal  |                                | -                           |  |  |  |  |
| Corrective Lenses: ☑ None ☐ Glasses ☐ Contacts, if s     | ] Soft                            |                     |                                  | ned Conjunc<br>Bloodshot |   |                      | Blindness:  ☑ None ☐ Left | ☐ Right   | Tracking:  ⊠ Equal □ Unequal   |                             |  |  |  |  |
| Pupil Size: ⊠ Equal  ☐ Unequal (expl                     | ain)                              |                     |                                  |                          | Vertical Nys  |                      |                           | Able to follow stir                                     |                                | Eyelids Normal Droopy       |  |  |  |  |
| Pulse and time   | HGN                               |                     | Left.                            | Eye                      | Right Ey  |                      |                           | Convergence   |                                | ONE LEG STAND 35/30         |  |  |  |  |
| 1. 60 / 1445   | Lack of Smoo                      |                     | - 4                              | No                       | No  | 1                    |                           | Olivergence   |                                | 62 12 9                     |  |  |  |  |
| 2. <u>60</u> / <u>1500</u><br>3. <u>60</u> / <u>1520</u> | Angle of Ons                      |                     | No                               | No                       | _ \   |                      |                           | <b>'</b>  | A K                            |                             |  |  |  |  |
| Romberg Balance  | omberg Balance Walk and Turn test |                     |                                  |                          |   |                      |                           |   |                                |                             |  |  |  |  |
| 3" 3" 3" 3"  | \                                 | M                   |                                  |                          |   |                      | ° -4                      | XX  |                                |                             |  |  |  |  |
| 00   | (Dece)                            | 100                 | (4)(D)(6)                        | DE                       | Starts 1  | oo soon              | _                         |   | L R                            |                             |  |  |  |  |
| 0.0,   | 1                                 |                     | 6-                               | ا                        | Stops   | valking              | 1                         | Nine 2 <sup>nd</sup> Nin                                |                                | Sways while balancing (2/2) |  |  |  |  |
|  | Cal-                              | prote               | the second                       | De                       | ريعي  | heel-toe             | -                         |   |                                | Uses arms to balance (2/2)  |  |  |  |  |
|  |                                   |                     | M                                | M                        | Steps o   |                      |                           | XX X  |                                | Hopping                     |  |  |  |  |
|  |                                   |                     |                                  |                          | Raises  |                      |                           | XX XX   |                                | Puts foot down (2/2)        |  |  |  |  |
| Circular sway  |                                   |                     |                                  |                          |   | steps taken          | -                         | XXX XXX   | - (                            | Counted slowly              |  |  |  |  |
| Internal clock<br>53 estimated as 30 seconds             | Describe T<br>Lost balance.       |                     | to right                         |                          | Canr<br>N/A   | ot do test           | t (exp                    |   | Type of                        | footwear:                   |  |  |  |  |
| Draw lines to sp   |                                   | Julia More Co.      | PUPIL                            | SIZE                     |   |                      | rknes<br>) – 8.5          |   | et Nasal area:                 |                             |  |  |  |  |
| _  |                                   |                     | Left                             | Eye                      | 2.0   |                      | 2.5                       | .5 2.0  |                                |                             |  |  |  |  |
| B (C   | 1) 1                              |                     |                                  |                          |   |                      |                           | Oral cavity:  |                                |                             |  |  |  |  |
|  | - 4                               |                     | Right                            | Eye                      | 2.0   | 1                    | 2.5                       | 2.0   | Clear                          |                             |  |  |  |  |
| 201911   | >, KT4                            | \                   |                                  |                          |   | I                    | REBO                      | DUND DILATION   | 100                            | EACTION TO LIGHT:           |  |  |  |  |
|  | X 5                               |                     |                                  |                          | RIGE  | IT ARM               |                           | L 100 Z   | LEFT                           | ARM                         |  |  |  |  |
|  | 1 73                              | 7                   |                                  | =                        | 2   |                      |                           |   | -                              | 7                           |  |  |  |  |
| (5)  | 1 /6                              | 7                   |                                  | ~                        |   | _                    | $\dot{\sim}$              |   | ~                              | ~=                          |  |  |  |  |
| _  |                                   |                     |                                  |                          |   |                      |                           | }   | OFF.                           | _                           |  |  |  |  |
| Slow moven   | nents                             |                     |                                  |                          | (-  |                      |                           |   |                                |                             |  |  |  |  |
| DI I   | 77                                |                     | _                                |                          |   |                      | ~                         |   | _                              |                             |  |  |  |  |
| Blood pressure<br>106/64                                 | Tempera 97.8                      |                     | 1                                | ۶                        | 2   |                      | _                         |   |                                | ~3                          |  |  |  |  |
| Muscle tone:  ☐ Normal ☐ Flaccid                         |                                   | Rigid               |                                  |                          |   |                      | 1                         | No visible marl   | cs                             |                             |  |  |  |  |
| Comments:<br>What drugs or medications have              | you been using                    | Hov                 | v much?                          |                          |   |                      |                           |   |                                | s used? (Location)          |  |  |  |  |
| "A couple of pills for my back"  Date / Time of arrest:  | Time DRE wa                       | as notified         | : Fx                             | aluatio                  | on start time:  |                      |                           | dinner Shari<br>empletion time:                         | 's Restaurant Precinct/Station | n:                          |  |  |  |  |
| 10/15/07 1335  | 1400                              |                     | 14                               | 130                      |   | 1540                 |                           | retablescopi are sales                                  |                                |                             |  |  |  |  |
| Officer's Signature:                                     |                                   |                     | DRE # 9323                       |                          | Reviewed/a  | pproved by           | / date                    | );  |                                |                             |  |  |  |  |
|  | Rule Out<br>Medical               | ☐ Alcoho            | I                                |                          |   | CNS Stime            |                           |   | ative Anesthetic               | ☐ Inhalant                  |  |  |  |  |
|  | mount                             | L CHO D             | oprosam                          |                          |   | Hallucinog           | Bett                      | ₩ Marcon  | c Analgesic                    | Cannabis                    |  |  |  |  |

Suspect: Groves, Robert G.

- 1. **LOCATION:** The evaluation was conducted at the Ada County Jail Intake Center.
- 2. WITNESSES: Sergeant Dean Matlock of the Idaho State Police recorded the evaluation.
- **3. BREATH ALCOHOL TEST:** Groves' breath test was 0.00%.
- 4. NOTIFICATION AND INTERVIEW OF THE ARRESTING OFFICER: Writer was contacted and requested to contact Officer Cavanaugh at the Intake Center for a drug evaluation. Officer Cavanaugh advised that he had observed the suspect's vehicle drifting over the center line and traveling 15 mph under the posted speed zone on W. Overland Road. When stopped, the suspect had slow and slurred speech. His balance and coordination was poor and he did poorly on the SFST's and was arrested for DUI. He admitted to taking a "couple pain pills" for his back.
- 5. INITIAL OBSERVATION OF SUSPECT: Writer first observed the suspect in the Intake Center. He appeared sleepy and his head was nodding forward. His speech was slow and slurred. When he stood, his balance was poor and he staggered when he walked.
- **6. MEDICAL PROBLEMS AND TREATMENT:** The suspect stated he was taking pain medicine for a back injury he suffered about five years ago.
- 7. PSYCHOPHYSICAL TESTS: Romberg Balance: Suspect swayed approximately 3" in a circular sway and estimated 30 seconds in 53 seconds. Walk & Turn: Suspect lost his balance twice during the instructions, missed heel to toe three times, stepped off the line four times and used his arms for balance. One Leg Stand: Suspect put his foot down twice while standing on each foot and counted slowly. Finger to Nose: Suspect missed the tip of his nose on all six attempts and had slow arm movements.
- 8. **CLINICAL INDICATORS:** The suspect's pulse was at the low end of normal. His blood pressure was below the normal range. His pupils were constricted in two of the lighting levels and had no reaction to light.
- 9. SIGNS OF INGESTION: None were evident.
- 10. SUSPECT'S STATEMENTS: Suspect admitted taking a "couple pain pills" with dinner.
- 11. **DRE'S OPINION:** In my opinion Groves is under the influence of a *Narcotic Analgesic* and unable to operate a vehicle safely.
- 12. TOXICOLOGICAL SAMPLE: The suspect provided a urine sample.
- 13. MISCELLANEOUS:

|   |   | DR                                      | UG I                           | NFI            | LUENC                  | CE EV             | ALI                  | UAT              | ΓΙΟΝ   |                                 |                              |  |  |
|---|---|---|--------------------------------|----------------|------------------------|-------------------|----------------------|------------------|--|---------------------------------|------------------------------|--|--|
| Evaluator   |   |   | DRE # Rolling Log # 7023 07-34 |                |                        |                   | Session XVIII - #3   |                  |  |                                 |                              |  |  |
| Dpty. Greg Nottingham, N<br>Recorder/Witness                | Iaricopa Co                                 | . S.O.                                  | Crash:                         | N N            | lone                   |                   | Cas                  | Case # 07-125699 |  |                                 |                              |  |  |
| Dan Mulleneaux, Phoenix<br>Arrestee's Name (Last, First, Mi | P.D.  |   | ☐ Fatal Date of I              |                | jury ☐ Pro             | perty<br>Race     | Апте                 | esting C         | Officer (Nam   | e, ID#)                         |                              |  |  |
| Hatos, Carlos   | uuie)                                       |   | 7/13/                          | 0.000 172-0.00 | M                      | Н                 |                      |                  | nd, Phoen  | x PD #4646                      |                              |  |  |
| Date Examined / Time /Location                              |   |   | Breath R                       |                |                        | st Refused        |                      | eri (Abrilla)    |  | Chemical Tes                    | st: Urine \Blood \Blood \Box |  |  |
|   | pa Co. Jail                                 | 1171 - 41                               | Results:                       |                | y? When?               | strument #:       |                      | boon dr          | rinking? I   | Test or tes                     | Time of last drink?          |  |  |
| Miranda Warning Given<br>Given By: Ofc. Toland              | ☐ Yes                                       | Steak d                                 |                                |                | 7 PM                   | Glass             |                      |                  | -  | 1 glass 8 PM                    |                              |  |  |
| Time now/ Actual W  | hen did you la                              |   |                                |                | you sick or            |                   |                      | Are              |  | or epileptic?                   |                              |  |  |
|   | ast night                                   | 8 hrs.                                  |                                |                | Yes No                 |                   |                      |                  | Yes No   | o apre of a do                  | ctor or dentist?             |  |  |
| Do you take insulin?  ☐ Yes ⋈ No                            |   |   | Yes ⊠                          |                | sical defects?         |                   |                      |                  | Yes ⊠ No   |                                 | ctor or definist?            |  |  |
| Are you taking any medication of                            | r drugs?                                    | 1                                       | Attit                          | ude:           | 305                    |                   |                      |                  | Coordination:  |                                 |                              |  |  |
| ☐ Yes ⊠ No  |   | T.S. of                                 |                                | pera           | tive, nervo            | ous               |                      | Face:            |  | Poor, jerk                      | ry, stumbling                |  |  |
| Speech:<br>Normal, talkative                                |   | 110000000000000000000000000000000000000 | oholic be                      | vera           | ge                     |                   |                      | Norm             |  |                                 |                              |  |  |
| Corrective Lenses: None                                     |   |   | Eyes:                          | Redd           | ened Conjun  Bloodshot | ctiva             |                      | Blindn           | ness:<br>one   Left  | T Right                         | Tracking:  ⊠ Equal □ Unequal |  |  |
| ☐ Glasses ☐ Contacts, if s  Pupil Size: ☐ Equal             | o  Hard                                     | Soft                                    | Non.                           | nai L          | Vertical Ny            |                   | -                    |                  | o follow stin  |                                 | Eyelids Normal               |  |  |
| Pupil Size:   ☐ Equal ☐ Unequal (exp.                       | lain)                                       |   |                                |                | ☐ Yes                  |                   |                      |                  | ⊠ Yes □ 1  | No                              | □ Droopy                     |  |  |
| Pulse and time  | HGN   |   | Left                           | Eye            | Right E                | ye                | 0                    | Converg          | rence  | 34/30                           | ONE LEG STAND 35/30          |  |  |
| 1. 100 / 2222   | Lack of Sm                                  | ooth Pursui                             | t v                            | Yes            | Ye                     | 5                 |                      | - A              |  |                                 | $\Omega$                     |  |  |
| 2. 100 / 2235   | Maximum I                                   |   |                                | No             | No                     |                   | =                    | <b>&gt;</b> ) (  |  | <b>'</b>                        | 9 6                          |  |  |
| 3. 98 / 2255<br>Romberg Balance                             | Angle of Onset None None Right eve Left eve |   |                                |                |                        |                   |                      |                  |  | OR L)                           |                              |  |  |
| Romberg Balance   | waik and                                    | i ui ii test                            |                                |                | Cann                   | ot keep balar     | ice                  | X                |  | _                               |                              |  |  |
| 2" 2" 3" 3"   | M   | M                                       |                                | S              | Starts                 | too soon          | -                    |                  |  | L R                             |                              |  |  |
| 0.0   | 00  | D 00                                    | (4)(D)(E)                      | N F            | Stone                  | walking           | 1"                   | * Nine           | 2 <sup>nd</sup> Nine   |                                 | Sways while balancing (2/2)  |  |  |
|   |   | ~~~~                                    | roter                          | -              | files said             | es heel-toe       | -                    | X                | Х  |                                 | Uses arms to balance (2/2)   |  |  |
|   | CC 34-                                      | TO THE                                  | القالقات                       | 7              |                        | off line          | -                    | XX               | XX   |                                 | Hopping (0/0)                |  |  |
|   | \   | S                                       | M                              | M              | 50100 <b>1</b> 20      | s arms            | -                    |                  |  |                                 | Puts foot down (1/1)         |  |  |
| Eyelid tremors  |   |   |                                |                |                        | al steps taker    |                      | XX               | XX   | -                               |                              |  |  |
| Internal clock  | D   | Т                                       |                                | -              |                        | not do te         |                      | 9<br>plain)      | 9  | Tyme o                          | f footwear: Loafers          |  |  |
| 26 estimated as 30 seconds                                  | Describe<br>As instructe                    |   |                                |                | N/A                    | mot do te         | st (cx)              | piaiii)          |  |                                 |                              |  |  |
| Draw lines to sp  | ots touched                                 | I                                       | PUPI                           | L SIZ          | E Room                 |                   | Darknes<br>5.0 – 8.5 |                  | Direct<br>2.0 - 4.5  | Nasal ar                        | ea:<br>loody left nostril    |  |  |
|   |   |   | Lef                            | t Eye          | 6.3                    |                   | 8.0                  | -                | 5.5  |                                 | *                            |  |  |
| B 10  | 1)  | <b>A</b>                                |                                |                |                        |                   | 57.53(0.5)           |                  | 255000   | Oral cav                        | ity:                         |  |  |
|   | ₹// *                                       |   | Righ                           | ıt Eye         | 6.:                    | 5                 | 8.0                  |                  | 5.5  | Clear                           |                              |  |  |
| 2 2 200   | 37  |   |                                |                |                        |                   | DERC                 | OUND             | DILATION   |                                 | REACTION TO LIGHT:           |  |  |
| (2)   | - K/  | 1                                       |                                |                |                        |                   | KED                  |                  |  |                                 | Slow                         |  |  |
|   | The -                                       | ٨                                       |                                |                | RIG                    | HT AR             | N                    |                  |  | LEFT                            | ΓARM                         |  |  |
| 0   | 1/  | 3/                                      |                                | _              | -                      |                   |                      |                  | -  |                                 |                              |  |  |
|   | X   |   |                                | E              |                        |                   | <u>`</u>             |                  | -  |                                 |                              |  |  |
| d   | M   |   |                                |                |                        |                   | D                    | 1                |  | A TEL                           |                              |  |  |
|   | 527   |   |                                |                |                        |                   | و ا                  |                  |  | 100                             |                              |  |  |
| Eyelid tre  | emors                                       |   |                                |                |                        |                   |                      |                  |  |                                 | $\sim$                       |  |  |
| Blood pressure  | and the same                                | erature                                 | -                              |                | E                      |                   | _                    |                  |  | _                               |                              |  |  |
| 146/92  |   | .2                                      |                                |                | 2                      |                   |                      | _                | -  |                                 | 4                            |  |  |
| Muscle tone:  ☑ Normal ☐ Flaccid                            |   | ☐ Rigid                                 |                                |                |                        |                   |                      | Noth             | hing obser   | ved                             |                              |  |  |
| Comments: What drugs or medications have None               | you been usii                               | ig? Ho                                  | w much?                        |                |                        |                   | Time<br>N/A          | of use?          | When   | e were the dru                  | igs used? (Location)         |  |  |
| Date / Time of arrest:                                      | Time DRE                                    |   | d: E                           |                | tion start tim         |                   | ation co             | ompleti          | ion time:  | Precinct/Stat                   | tion:                        |  |  |
| 11/25/07 2105<br>Officer's Signature:                       | 2145  |   | DRE #                          | 2210<br>#      | Reviewed               | 231.<br>/approved |                      | e:               |  | Central                         |                              |  |  |
| Officer's Dignature.  |   |   | 7023                           |                | 100000                 | -PP-0104          | - J . Call           | mid              |  |                                 |                              |  |  |
|   | Rule Out<br>Medical                         | ☐ Alcoh                                 | ol<br>Depressant               |                |                        | ☐ CNS S           |                      |                  | Action Control of the | ative Anesthetic<br>c Analgesic | ☐ Inhalant<br>☐ Cannabis     |  |  |

Suspect: Hatos, Carlos

- 1. **LOCATION:** The evaluation was conducted the DRE room at the Maricopa County Jail.
- 2. WITNESSES: Dan Mulleneaux, the State DRE Coordinator witnessed the evaluation.
- **3. BREATH ALCOHOL TEST:** Hatos had a breath test of 0.04%.
- 4. NOTIFICATION AND INTERVIEW OF THE ARRESTING OFFICER: Writer was contacted and requested to meet Officer Toland at Maricopa County Jail for a drug evaluation. Officer Toland advised he had observed the suspect's vehicle traveling at a high rate of speed on East Camelback Road. When stopped, the suspect appeared nervous and was very talkative. The suspect did poorly on the SFST's and was arrested for DUI.
- 5. INITIAL OBSERVATION OF SUSPECT: Writer first observed the suspect in the DRE interview room at the Maricopa County Jail. The suspect was very talkative, repeatedly shifted his weight from foot to foot and was making abrupt, quick hand movements. When not speaking, he appeared to be grinding his teeth. There was an odor of alcoholic beverage on the suspect's breath.
- **6. MEDICAL PROBLEMS AND TREATMENT:** None noted and none stated.
- 7. **PSYCHOPHYSICAL TESTS:** Romberg Balance: Suspect swayed approximately 3" side to side and approximately 2" front to back. He estimated 30 seconds in 26 seconds. Walk & Turn: Suspect lost his balance during the instructions, stopped twice while walking, missed heel-to-toe four times and raised his arms for balance four times. One Leg Stand: Suspect put his foot down once while standing on each foot, swayed while balancing and used his arms for balance. Finger to Nose: Suspect missed the tip of his nose on three of the six attempts and performed attempt #5 and #6 with the wrong hand.
- 8. **CLINICAL INDICATORS:** The suspect had a lack of smooth pursuit and a lack of convergence. His pulse and blood pressure were above the normal ranges. His pupils were dilated in two lighting levels and he had a slow reaction to light.
- 9. SIGNS OF INGESTION: None were evident.
- 10. SUSPECT'S STATEMENTS: Suspect admitted drinking a glass of wine but denied using any other drugs.
- 11. **DRE'S OPINION:** In my opinion Hatos is under the influence of *ETOH (Alcohol) and a CNS Stimulant* and unable to operate a vehicle safely.
- 12. TOXICOLOGICAL SAMPLE: The suspect provided a urine sample.
- 13. MISCELLANEOUS:

| DRUG INFLUENCE EVALUATION   |                           |                     |                            |         |                           |                       |          |  |                             |                       |  |  |  |
|---|---------------------------|---------------------|----------------------------|---------|---------------------------|-----------------------|----------|--|-----------------------------|-----------------------|--|--|--|
| Evaluator   | in pp                     |                     | DRE # Rolling Log # 07-035 |         |                           |                       | T        | AND THE WARRENCE THE PARTY OF T |                             |                       |  |  |  |
| Officer Virgil Miller, Wick<br>Recorder/Witness                           |                           |                     |                            | 8 N     |                           | )35                   | Ca       | Session XVIII - #4 Case # 07-899105  |                             |                       |  |  |  |
| Det. Karrina Brasser, Sedg<br>Arrestee's Name (Last, First, Mic           | wick Co. S                | .O.                 |                            | ☐ In    | jury Prop                 |                       |          | Notes and the  |                             | TD/IS                 |  |  |  |
| Jackson, Scott M.   | idie)                     |                     | 7/15/                      | 27.5    | Sex<br>M                  | Race<br>W             |          | resting Office   | THE WAR                     |                       | H P #3448                                  |  |  |
| Date Examined / Time /Location  |                           |                     | Breath R                   | 4.5     |                           | st Refused            |          | Trooper Mark Crump, Kansas H.P. #3448  Chemical Test: Urine □ Blood ☑  |                             |                       |  |  |  |
|   | rick Co. Jail             |                     | Results:                   |         |                           | trument #:            |          |  |                             |                       | s refused                                  |  |  |
| Miranda Warning Given<br>Given By: Tpr. Crump                             | ☐ Yes☐ No                 | What hav<br>Eggs an |                            | ı today | ? When?<br>9AM            | What hav              | ve you   | you been drinking? How much? Time of last drink? N/A   |                             |                       |  |  |  |
|   | hen did you las           |                     |                            | Are     | you sick or it            |                       |          | Are you diabetic or epileptic?   |                             |                       |  |  |  |
|   | ast night                 |                     | hrs.                       |         | Yes 🛭 No                  | **********            |          | ☐ Yes ⊠ No   |                             |                       |  |  |  |
| Do you take insulin?  ☐ Yes ⋈ No  |                           |                     | ou have any<br>Yes 🖾 N     |         | tor or dentist?           |                       |          |  |                             |                       |  |  |  |
| Are you taking any medication or  | drugs?                    |                     | Attitu                     |         |                           |                       |          | ☐ Yes  |                             | Coordination:         |  |  |  |
| ☐ Yes ⊠ No  |                           |                     |                            |         | cooperativ                | е                     |          |  |                             | Poor, unste           | eady                                       |  |  |
| Speech: Slow, thick, slurred  |                           | Breath              | Odor: Hal                  | itosis  |                           |                       |          | Face: Flus   | hed, bla                    | nk stare              |  |  |  |
| Corrective Lenses; ⊠ None   |                           |                     |                            |         | ned Conjunc               |                       |          | Blindness:   | 71.0.0                      | D. L.                 | Tracking:                                  |  |  |
| ☐ Glasses ☐ Contacts, if so Pupil Size: ☐ Equal                           | ☐ Hard [                  | Soft                | ⊠ Mou                      | iai 🗆   | Bloodshot<br>Vertical Nys | April 10 (Action) and | ,        | None □   | THE RESIDENCE OF            |                       | ⊠ Equal □ Unequal     Eyelids □ Normal     |  |  |
| ☐ Unequal (expla  |                           |                     |                            |         | ☐ Yes [                   | ⊠ No                  |          |  | es No                       |                       | □ Droopy                                   |  |  |
| Pulse and time  | HGN                       |                     | Left l                     | Eye     | Right Ey                  | е                     |          | Convergence  |                             | 0                     | NE LEG STAND                               |  |  |
| 154 / _2040   | Lack of Smo               |                     | 1                          | No      | No                        |                       | `        | Onvergence   | _                           | 31                    | (4(97) (2(95)                              |  |  |
| 2. <u>56</u> / <u>2055</u><br>3. 58 / 2118                                | Maximum D<br>Angle of Ons |                     |                            | No      | No                        |                       |          | <b>→</b>   |                             |                       | , Ř Ď,                                     |  |  |
| 3. 58 / 2118<br>Romberg Balance   | Walk and T                | 2010-1              | N                          | one     | None                      |                       | Right    |  | it eve                      | -                     |  |  |  |
| 3" 3" 3" 3"   | S                         | M                   | M                          |         | Cannot                    | keep balanc           | × _      | X  | _                           | -                     | •  |  |  |
|   | (D) (D)                   | 100                 | 12 010                     | 1       | Starts t                  | oo soon               | <u>X</u> |  |                             | LR                    |  |  |  |
|   |                           |                     |                            |         | Ct.                       |                       | _1       | Nine :   | 2 <sup>nd</sup> Nine        |                       | ways while balancing (2/3)                 |  |  |
|   | <b>RED</b>                | DWE                 | TO TO                      | 000     | ~                         | heel-toe              | -        | Х  | Х                           |                       | ses arms to balance (2/2)<br>lopping (0/0) |  |  |
|   | *                         | M                   | M                          | Ń       |                           |                       | 2        | XXX  | XX                          |                       | uts foot down (3/3)                        |  |  |
|   |                           |                     |                            |         | Raises                    |                       |          | XX   | Х                           | _                     | ,  |  |  |
|   |                           |                     |                            |         |                           | steps taken           | $\vdash$ | XX   | XXX                         | Both                  | stopped for safety reasons                 |  |  |
| Internal clock  | Describe 7                | urn: Abi            | rupt spin                  |         | Cann                      | ot do tes             | t (ex    | plain)   | 9                           | Type of i             | footwear: Lace-up shoes                    |  |  |
| 42 estimated as 30 seconds  Draw lines to spo                             | ts touched                |                     | PUPIL                      | SIZE    | Room lis                  | ght Da                | ırknes   |  |                             |                       |  |  |  |
|   |                           |                     | Left                       | Fee     | 2.5 - 5.                  | 0 5.                  | 0 - 8.5  | 5 2.0  | 0 - 4.5                     |                       |  |  |  |
| A 11  | 11                        |                     | Len                        | Lye     | 2.0                       |                       | 3.0      | 2  | 2.0                         | Oral cavity           |  |  |  |
|   | )) <b>A</b>               | <b>A</b>            | Right                      | Eye     | 2.0                       | _                     | 3.0      | 1 2  | 2.0                         | Clear                 | 50   |  |  |
| No :  | 27                        |                     | 2.0                        |         |                           |                       |          |  |                             |                       |  |  |  |
| (3) (A) -111-   | KLA                       | .\                  |                            |         |                           |                       | REBO     | REBOUND DILATION REACTION TO LIGHT:    Yes   None visible  |                             |                       |  |  |  |
|   | Z -                       |                     |                            | -       | RIGH                      | T ARM                 | -        | ☐ 16s  | Ø 140                       | LEFT                  | one visible                                |  |  |
| 4   | X 13                      | 7                   |                            |         | E -                       |                       | _        |  | _                           |                       |  |  |  |
| (5)   | 1/6                       | /                   | 1                          |         | 1                         |                       | ,        | -  | 1                           | ( ~                   |  |  |  |
| 0 1   | 1 2                       | Δ                   |                            |         |                           |                       | 5        | \  |                             |                       |  |  |  |
|   |                           |                     | 1                          |         |                           |                       | 100      | >  | <                           | 000                   |  |  |  |
|   |                           |                     |                            |         | 1                         |                       |          |  |                             |                       |  |  |  |
| Blood pressure  | Tempera                   | stura               | -                          | -       | _                         |                       | ~        |  | _                           | -                     |  |  |  |
| 122/68  | 98.0                      |                     |                            | ج       | 2                         |                       | _        | _  |                             | -                     |  |  |  |
| Muscle tone:  ☐ Normal ☐ Flaccid  |                           | Rigid               | 1                          |         |                           |                       |          |  | F                           | resh punctu           | ure wounds, red, oozing                    |  |  |
| Comments:  What drugs or medications have y "I didn't use anything today" | ou been using             | P How N/A           | much?                      | -11-11- | TOTAL -                   |                       | Time o   | of use?  | Where w                     | ere the drugs         | used? (Location)                           |  |  |
| Date / Time of arrest:  | Time DRE w                |                     | 10000                      |         | n start time:             | Evaluat               | _        | mpletion tim   |                             | recinct/Station:      |  |  |  |
| 3/18/07 1910 hrs. Officer's Signature:                                    | 1950                      |                     | DRE #                      | 30      | Davigrood/s               | 2145                  | 14-4-    |  |                             |                       |  |  |  |
|   |                           |                     | 10828                      |         | Reviewed/ap               | длочеа ву             | / date   | Υ.   |                             |                       |  |  |  |
|   | ule Out<br>fedical        | Alcohol CNS De      |                            |         |                           | CNS Stim              |          | 97.0   | Dissociative<br>Narcotic An | Anesthetic<br>algesic | ☐ Inhalant<br>☐ Cannabis                   |  |  |

Suspect: Jackson, Scott M.

- 1. **LOCATION:** The evaluation was conducted at the Sedgwick County Jail.
- 2. WITNESSES: Detective Karrina Brasser witnessed and recorded the evaluation.
- **3. BREATH ALCOHOL TEST:** Jackson's breath test was 0.00%.
- 4. NOTIFICATION AND INTERVIEW OF THE ARRESTING OFFICER: Writer was contacted and requested to contact Trooper Crump at the Sedgwick County Jail for a drug evaluation. Trooper Crump advised he located the suspect's vehicle traveling E/B on Highway 54 near the Garden Plain exit. The suspect was traveling at approximately 45 mph and drifting in and out of his lane. When Trooper Crump tried to stop the suspect, he continued without stopping for over a mile. The suspect had a blank stare and his speech was thick and slow. The suspect did poorly on the SFST's and was arrested for DUI.
- 5. INITIAL OBSERVATION OF SUSPECT: Writer first observed the suspect in the interview room at the jail. He was cooperative and had slow, thick, slurred speech. He was slow to respond to questions and was unstable on his feet.
- **6. MEDICAL PROBLEMS AND TREATMENT:** None noted or stated.
- 7. **PSYCHOPHYSICAL TESTS:** Romberg Balance: Suspect swayed approximately 3" side to side and front to back. He estimated 30 seconds in 42 seconds. Walk & Turn: Suspect lost his balance during the instructions, stepped off the line twice on the first nine steps and once on the second nine steps. He also missed heel-to-toe five times, stopped while walking twice and raised his arms for balance. He also made an improper turn. One Leg Stand: Both tests were stopped for safety reasons after he put his down numerous times and nearly fell. Finger to Nose: Suspect missed the tip of his nose on five of the six attempts.
- 8. **CLINICAL INDICATORS:** The suspect's pulse and blood pressure were below the normal ranges. His pupils were constricted in two of the three lighting levels.
- **9. SIGNS OF INGESTION:** The suspect had two fresh puncture marks on his left forearm.
- 10. SUSPECT'S STATEMENTS: Suspect denied using drugs.
- 11. **DRE'S OPINION:** In my opinion Jackson is under the influence of a *Narcotic Analgesic* and unable to operate a vehicle safely.
- **12. TOXICOLOGICAL SAMPLE:** The suspect provided a blood sample.
- 13. MISCELLANEOUS:

|   |                   | DR           | UG I  | NFL   | UENC          | CE EV         | AL      | UATION   |                  |                             |  |  |
|---|-------------------|--------------|---|---|---------------|---------------|---------|--|------------------|-----------------------------|--|--|
| Evaluator   |                   |              | DRE# Rolling Log #                          |   |               |               |         | AND THE PROPERTY OF THE PROPER |                  |                             |  |  |
| Sgt. Paul Kotter, Utah H                            | ighway Patrol     | _            | Crash:                                      | 62  <br>  No  | 07-0          | 1-02          | C       | Session XVIII - #5 Case # 07-00345   |                  |                             |  |  |
| Sgt. Kellie Oaks, Utah H                            |                   |              | ☐ Fatal                                     | Inj   | ury Prop      | perty         | 10250   |  |                  |                             |  |  |
| Arrestee's Name (Last, First, N                     | Aiddle)           |              | Date of                                     |   | Sex           | Race          |         | esting Officer (Name   |                  |                             |  |  |
| Stevens, William A.  Date Examined / Time /Location |                   |              | TO SELECT OF                                | 4/14/84 M W Officer Jody Whitaker, Salt Lake City reath Results: Test Refused □ Chemical Test: Urir |               |               |         |  |                  |                             |  |  |
|   | alt Lake City P.  | D            | Results:                                    |   |               | trument #:    |         |  |                  |                             |  |  |
| Miranda Warning Given                               |                   |              |   |   | When?         | What hav      | e you   | ou been drinking? How much? Time of last drink?  |                  |                             |  |  |
| Given By: Ofc. Whitaker                             |                   | Burger       |   |   | Noon          | "Just wa      | ater"   | No Are you diabetic  |                  | N/A                         |  |  |
|   | When did you last |              |   | 1 5   | u sick or inj |               |         |  |                  |                             |  |  |
| 9 PM/10:05 PM Do you take insulin?                  | Last night        | 2 hr         |   | is a Yes No Yes No Are you under the care of a doctor or dentist?                                   |               |               |         |  |                  |                             |  |  |
| ☐ Yes ⊠ No  |                   |              | Yes ⊠ No ⊠ Yes □ No Dr. Frank at the Clinic |   |               |               |         |  |                  |                             |  |  |
| Are you taking any medication                       |                   |              | Atti  | tude:   |               |               |         |  | Coordination     |                             |  |  |
|   | ım - 2 each day   |              |   | operati   | ve            |               |         |  | Poor, stage      | gering                      |  |  |
| Speech: Thick, slow, slurre                         | d                 | Breath       | Odor: N                                     | Normal  |               |               |         | Face: Normal, da:  | zed look         |                             |  |  |
| Corrective Lenses:   Non                            |                   |              |   |   | ned Conjunc   |               |         | Blindness:   |                  | Tracking:                   |  |  |
| Glasses Contacts, if                                | so Hard           | Soft         | □ Non                                       | 3170  | Bloodshot     |               |         | None ☐ Left ☐  |                  | ⊠ Equal □ Unequal           |  |  |
| Pupil Size:   | olain)            |              |   |   | Vertical Nys  |               |         | Able to follow stime   |                  | Eyelids Normal  Droopy      |  |  |
| Pulse and time                                      | HGN               |              | Rig   | ht Eye  | Left Eye      |               |         |  |                  | ONE LEG STAND 25            |  |  |
| 1. 60 / 2210  | Lack of Smoot     | Pursuit      | - 4   | Yes   | Yes           |               | C       | Convergence  | 4                |                             |  |  |
| 2. 58 / 2225  | Maximum Dev       |              |   | Yes   | Yes           |               | _       | P) ()  |                  | (T) (T)                     |  |  |
| 3. 56 / 2235  | Angle of Onset    |              |   | 30  | 30            | _ `           | Right   | eve Left eve   |                  | 9 8                         |  |  |
| Romberg Balance                                     | Walk and turn     | ı test       | Special                                     |   | -             | t keep balane |         | date:  | 1                | (L) U U R                   |  |  |
| 2" 2" 2" 2"   | S                 |              | M   | Ė   |               |               | ·       | <u> </u>   | 1                |                             |  |  |
| 00  | 1000              | (a)          | 10  | NE  | Starts t      | oo soon       |         |  | L R              |                             |  |  |
| 0.0   |                   |              |   | - 1   | 64            |               | 18      | Nine 2 <sup>nd</sup> Nine  |                  | Sways while balancing (2/3) |  |  |
|   | CO 100            | <b>E</b>     | POR   | TOO   | ٠.            | walking       | _       | X X  |                  | Uses arms to balance (1/1)  |  |  |
|   | M                 |              | s   | M   |               | heel-toe      | _ :     | XX X   |                  | Hopping (0/0)               |  |  |
|   |                   |              |   |   | Steps o       |               |         | X  |                  | Puts foot down (2/2)        |  |  |
|   | Had to repeat     | ıt instru    | ictions                                     |   | Raises        | arms          |         | xx xxx   |                  |                             |  |  |
|   |                   |              |   |   | Actual        | steps taken   |         | 9 10   |                  |                             |  |  |
| Internal clock                                      | Describe Tu       | rn: Los      | t balanc                                    | ce  |               | ot do tes     | t (exp  | olain)   | Type of          | footwear: Boots             |  |  |
| 38 estimated as 30 seconds  Draw lines to s         | nots touched      | 77115        | PUPI  | L SIZE  | Room li       | ght Da        | rknes   | s Direct   | Nasal area       |                             |  |  |
| Dian into to s                                      | ous touched       |              | -   | . *   | 2.5 - 5.      | 0 5.0         | 0 - 8.5 |  | Clear            |                             |  |  |
| <b>A</b> / ·  | 11 A              |              | Lef   | t Eye   | 5.5           |               | 6.5     | 4.0  | 0.1              |                             |  |  |
|   | \) <b>A</b>       |              | Dist  |   |               | -             |         | Oral cavity:<br>Clear  |                  |                             |  |  |
| ()_   | _ {/_             |              | Rigi  | it Eye  | 5.5           |               | 6.5     | 4.0  | Clear            |                             |  |  |
| 0 N 3 W   | 3 D 1             | n            | -   |   |               |               | RERO    | OUND DILATION  | l D              | EACTION TO LIGHT:           |  |  |
| (2) (A) (A)   | 11/1              | P            |   |   | _             |               | LLDO    | ☐ Yes ☒ N  |                  | low                         |  |  |
| 0   | XA                | P            |   |   | RIGH          | IT ARM        |         |  | LEFT.            |                             |  |  |
| O X =   | · X X37           |              |   |   | ~             |               |         |  |                  |                             |  |  |
| (5)   | 1 1               | P            | 1   |   | -             |               | ,       |  | 1                |                             |  |  |
| 0   | 1 25              |              |   |   |               | /             | 3       | V.   | 1                |                             |  |  |
| CI.   |                   |              |   |   |               |               | 10      | >  | W. L             |                             |  |  |
| Slow moveme   | ents              |              |   |   | /             |               |         |  |                  |                             |  |  |
|   |                   |              |   | ,   | $\leq$        |               | _       | _ ~  |                  | $\sim$                      |  |  |
| Blood pressure                                      | Temperatu         | ire          |   | ٤   | =             |               | _       |  |                  |                             |  |  |
| 112/68<br>Muscle tone:                              | 98.0              |              | -   |   |               |               |         |  |                  | ~                           |  |  |
| Normal ☐ Flaccio                                    | I □ Ri            | gid          |   |   |               |               |         | Nothing obse   | rved             |                             |  |  |
| What drugs or medications hav<br>"Just my pills"    | e you been using? | How<br>2 a d | much?                                       |   |               |               | Time o  |  |                  | used? (Location)            |  |  |
| Date / Time of arrest:                              | Time DRE was      |              |   | valuation   | n start time: |               |         | At home  | Precinct/Station | e:                          |  |  |
| 01/17/07 2120                                       | 2140              |              | 2   | 200   |               | 2315          |         | 34.31.7.5  |                  |                             |  |  |
| Officer's Signature:                                |                   |              | DRE #                                       |   | Reviewed/a    | pproved by    | / date  |  |                  |                             |  |  |
| Opinion of Evaluator:                               | Rule Out          | Alcohol      |   | 4   | Г             | CNS Stim      | ulant   | ☐ Dissociati   | ve Anesthetic    | ☐ Inhalant                  |  |  |
|   |                   | CNS De       |   |   |               | ☐ Hallucino   |         | ☐ Narcotic A   |                  | ☐ Cannabis                  |  |  |

Suspect: Stevens, William A.

- 1. LOCATION: The evaluation was conducted at the Salt Lake City Police Department.
- 2. WITNESSES: Sergeant Kellie Oaks of the Utah H.P. witnessed the evaluation.
- 3. BREATH ALCOHOL TEST: Stevens had a breath test of 0.00%.
- 4. NOTIFICATION AND INTERVIEW OF THE ARRESTING OFFICER: Writer was requested to contact Officer Whitaker at the Salt Lake City Police Department for a drug evaluation. Officer Whitaker advised he had located the suspect's vehicle stopped in the intersection at California and S. 900th. He contacted the suspect who sitting in the driver's seat. He had a dazed appearance and his speech was thick, slurred and slow. He had six clues of HGN, did poorly on the SFST's and was arrested for DUI.
- 5. INITIAL OBSERVATION OF SUSPECT: Writer first observed the suspect in the interview room at the P.D. The suspect was cooperative and had slow, thick, slurred speech. He was slow to respond to questions. His balance was poor and he staggered when walking.
- **6. MEDICAL PROBLEMS AND TREATMENT:** The suspect stated he was seeing Dr. Frank at the Clinic. Dr. Frank had prescribed him Valium for anxiety problems.
- 7. **PSYCHOPHYSICAL TESTS:** Romberg Balance: Suspect swayed approximately 2" in a circular motion and he estimated 30 seconds in 38 seconds. Walk & Turn: Suspect lost his balance twice during the instructions, stepped off the line twice, missed heel to toe three times, stopped twice and used his arms for balance. He also lost his balance when he turned. One Leg Stand: Suspect put his foot down twice on each attempt, swayed while balancing and used his arms for balance. Finger to Nose: Suspect missed the tip of his nose on three of the six attempts. He used the pads of his fingers on attempts #1, #3 and #6.
- 8. **CLINICAL INDICATORS:** Suspect had six clues of HGN with a 30 degree angle of onset. He also had VGN and a Lack of Convergence. His pulse was below the normal range on two of the three checks and his blood pressure was below the normal range.
- 9. SIGNS OF INGESTION: Nothing observed or detected.
- 10. SUSPECT'S STATEMENTS: Suspect admitted taking two Valuem earlier in the day.
- 11. **DRE'S OPINION:** In my opinion Stevens is under the influence of a *CNS Depressant* and unable to operate a vehicle safely.
- 12. TOXICOLOGICAL SAMPLE: The suspect provided a urine sample.
- 13. MISCELLANEOUS: Rev. 03/08

| DRUG INFLUENCE EVALUATION                                   |  |                     |   |   |  |                        |                      |                              |                                       |                               |                              |  |  |
|---|--|---------------------|---|---|--|------------------------|----------------------|------------------------------|---------------------------------------|-------------------------------|------------------------------|--|--|
| Evaluator   |  | DRE # Rolling Log # |   |   |  | T                      | Session XVIII - #6   |                              |                                       |                               |                              |  |  |
| Officer Aaron Rohner, Ca                                    | lifornia H.F   |                     | 1080<br>Crash:                                  | 3                                       | 07-00  | 5-25                   | 10                   | Case # 07-717418             |                                       |                               |                              |  |  |
| Officer Kevin Craig, CHF                                    | )  |                     | □ Fatal   | ☐ Inj                                   | jury Proj  |                        |                      |                              |                                       |                               |                              |  |  |
| Arrestee's Name (Last, First, M                             | iddle)   |                     | Date of I                                       | 250000000000000000000000000000000000000 | Sex  | Race                   |                      |                              | ing Officer (Name,<br>cer Tom Flahave |                               | #88744                       |  |  |
| Sholly, Cameron H.  Date Examined / Time /Location          |  |                     | 10/3/7<br>Breath R                              |   | M  | W<br>st Refused        |                      | THE                          |                                       | hemical Te                    |                              |  |  |
| 06/10/07 1445 Sacrar  |  | ail                 | Results:  |   |  | trument #:             |                      | 33A                          | 1000                                  | Test or tests refused □       |                              |  |  |
| Miranda Warning Given                                       | ⊠ Yes  |                     | e you eater                                     | ı today                                 | ? When?  | What ha                | ve you               | u bee                        | en drinking? Ho                       | How much? Time of last drink? |                              |  |  |
| Given By: Ofc. Flahaven                                     | □ No   | Nothing             |   |   | N/A  |                        | 't dri               | nk a                         | anything"                             | N/A                           |                              |  |  |
|   | Then did you la<br>About 2 day                       |                     | ow long   |   | you sick or i  | njured?                |                      |                              | Are you diabetic or                   | r epileptic?                  |                              |  |  |
| "Don't know" " Do you take insulin?                         | About 2 day  |                     | ou have an                                      |   | Yes No No cal defects?   |                        | -                    | +                            | ☐ Yes ☒ No  Are you under the         | care of a do                  | octor or dentist?            |  |  |
| □ Yes ⊠ No  |  |                     | Yes ⊠ l   |   | our derector   |                        |                      |                              |                                       |                               | go to the doctor"            |  |  |
| Are you taking any medication of                            | or drugs?  |                     | Attit   | ude;                                    | <b>2745</b> 66   |                        |                      |                              |                                       | Coordinatio                   | on:                          |  |  |
| ✓ Yes   | enol this mo   |                     | _   | perati                                  | ive  |                        | _                    | _                            |                                       | Slow, slu                     | ggish                        |  |  |
| Speech: Slow  |  | Breat               | h Odor: No                                      | rmal                                    |  |                        |                      | Fa                           | nce: Normal                           |                               |                              |  |  |
| Corrective Lenses: ⊠ None ☐ Glasses ☐ Contacts, if s        | ☐ Soft   |                     | nal 🗆   | ned Conjunc<br>  Bloodshot              | Water  | у                      |                      | lindness:<br>3 None □ Left □ | Right                                 | Tracking:  ☑ Equal □ Unequal  |                              |  |  |
| Pupil Size:   |  |                     |   |   | Vertical Ny:<br>☐ Yes  |                        |                      | A                            | ble to follow stimul                  |                               | Eyelids ⊠ Normal  □ Droopy   |  |  |
| ☐ Unequal (exp  | Unequal (explain) Left 2mm larger Pulse and time HGN |                     |   |   |  | /e                     |                      | C                            |                                       | 30                            | ONE LEG STAND 29             |  |  |
| 1. 94 / 1505  | Lack of Sm   | ooth Pursui         | 1 1   | No                                      | No   |                        |                      | Con                          | ivergence                             |                               | (A) (A)                      |  |  |
| 2. 92 / 1518  | Maximum I  |                     |   | No                                      | No   | $\Box$                 |                      | -                            |                                       |                               | 99                           |  |  |
| 3. 92 / 1530  | Angle of Or  | organia III         | N   | one                                     | None   | e                      | Righ                 | ht eve                       | e Left eve                            | -                             |                              |  |  |
| Romberg Balance   | Walk and   | Turn test           |   |   | Canno  | t keep balan           | ce _                 |                              |                                       | 1                             |                              |  |  |
| 0" 0" 0" 0"   | 00   | (DO)                | Starts too soon XX                              |   |  |                        |                      |                              |                                       | L R                           | •                            |  |  |
| 0.0   | 1 1  |                     |   |   | Stone  | walking                |                      | I" N                         | line 2 <sup>nd</sup> Nine             |                               | Sways while balancing (1/1)  |  |  |
|   | 000  | TO THE              |   | 100                                     | CE)  | heel-toe               | $\vdash$             |                              |                                       |                               | Uses arms to balance (0/0)   |  |  |
|   |  |                     |   |   |  | off line               | $\vdash$             | _                            |                                       |                               | Hopping (0/0)                |  |  |
|   | Stated, "7   |                     |   |   | (100 to 00 t |                        | -                    | X                            |                                       |                               | Puts foot down (1/1)         |  |  |
|   | Stepped o  | off line an         | d would   | not                                     | Raises   |                        | _                    |                              |                                       | -                             |                              |  |  |
|   | continue.  |                     |   |   |  | steps taken            |                      |                              |                                       | -                             |                              |  |  |
| Internal clock 28 estimated as 30 seconds                   | Describe<br>N/A                                      |                     |   |   | Refus  | not do te<br>ed to com | olete                | _                            |                                       |                               | of footwear: Work boots      |  |  |
| Draw lines to sp  | ots touched  | i                   | PUPIL SIZE Room light Darknet 2.5 - 5.0 5.0 - 8 |   |  |                        |                      |                              | Direct<br>2.0 - 4.5                   |                               |                              |  |  |
|   |  |                     | Left  | Eye                                     | 6.0  |                        | 7.5                  |                              | 5.0                                   |                               |                              |  |  |
| R (/  | 1)   | A                   |   |   |  |                        |                      |                              |                                       | Oral cavity:                  |                              |  |  |
|   | (/ -   |                     | Right Eye 4.0                                   |   |  |                        | 5.5                  | 5                            | 3.0                                   | Clear                         |                              |  |  |
| NO.   | Sh   |                     |   |   |  |                        | -                    |                              |                                       |                               |                              |  |  |
| (2)   | -K17   | 1                   |   |   |  |                        | REE                  | 3OU                          | IND DILATION  ☐ Yes ☑ No              |                               | REACTION TO LIGHT:<br>Normal |  |  |
|   | W -  | ^                   |   |   | RIGI   | HT ARM                 | 1                    |                              |                                       |                               | ΓARM                         |  |  |
| 1   | . X Z  | 3/                  |   | =                                       | 2  |                        | <u>,</u>             |                              | _                                     |                               | 7                            |  |  |
| (5)   | 1 7  | 6                   |   |   |  |                        | $\stackrel{'}{\sim}$ | _                            |                                       | <u>`</u>                      |                              |  |  |
|   | _  |                     |   |   |  |                        | 78                   | 3                            |                                       | (Fin                          |                              |  |  |
|   |  |                     |   |   |  | /                      |                      |                              |                                       |                               |                              |  |  |
|   |  |                     |   |   |  |                        |                      |                              |                                       |                               | $\sim$                       |  |  |
| Blood pressure  | Tempe  | erature             | -   | 8                                       | =  |                        |                      | _                            |                                       | _                             |                              |  |  |
| 146/88  | 98   |                     | 1.6   |   | 7  |                        |                      | _                            |                                       |                               | 7                            |  |  |
| Muscle tone:  ☑ Normal ☐ Flaccid                            | 1  | Rigid               | 1   |   |  |                        |                      | No                           | o visible marks                       |                               |                              |  |  |
| Comments: What drugs or medications have "Just two Tyleno!" | you been usin  |                     | w much?   |   |  |                        |                      |                              | use? Where w                          | vere the dru                  | gs used? (Location)          |  |  |
| Date / Time of arrest:<br>06/10/07 1400                     | Time DRE   |                     | 1: E  | valuatio                                | on start time  | Evalua<br>1555         | ation                |                              |                                       | Precinct/Stat                 | ion:                         |  |  |
| Officer's Signature:  | 1 1430   |                     | DRE#  | T                                       | Reviewed/  |                        |                      | ate:                         |                                       |                               |                              |  |  |
| Opinion of Evaluator:                                       | Rule Out   | ☐ Alcoho            | 10803   | ) 1                                     |  | ☐ CNS Sti              | mulan                | ıt                           | ☐ Dissociativ                         | e Anesthetic                  | ☐ Inhalant                   |  |  |
|   | Medical  | CNS E               |   |   |  | Hallucin               |                      | 18                           | ☐ Narcotic A                          |                               | ☐ Cannabis                   |  |  |

Suspect: Sholly, Cameron H.

- 1. **LOCATION:** The evaluation was conducted at the Sacramento County Jail.
- **2. WITNESSES:** Officer Kevin Craig of the CHP witnessed and recorded the evaluation.
- **3. BREATH ALCOHOL TEST:** Sholly had a breath test of 0.00%.
- 4. NOTIFICATION AND INTERVIEW OF THE ARRESTING OFFICER: Writer was requested to meet Officer's Flahaven and Craig at the Sacramento County Jail for a drug evaluation. According to Officer Flahaven, Sholly was a driver involved in a fatal crash on I-5 north of Sacramento. His vehicle rear-ended a stopped vehicle at a construction site. Sholly was sluggish acting at the scene and was slow to respond to questions. His speech was slow and slurred at times and he was unstable on his feet.
- 5. INITIAL OBSERVATION OF SUSPECT: Writer first observed Sholly in the interview room at the jail. He was cooperative and appeared stable. He was slow to respond to questions and he slurred his speech at times. He seemed confused and anxious.
- **6. MEDICAL PROBLEMS AND TREATMENT:** Sholly was slow to respond when asked about medical problems and/or medical treatment. He eventually stated, "I don't go to the doctor. The don't know what they're doing."
- 7. **PSYCHOPHYSICAL TESTS:** Romberg Balance: Sholly exhibited no sway and he estimated 30 seconds in 28 seconds. Walk & Turn: Sholly started too soon twice, took two steps, stepped off the line and said, "This is impossible!" and refused to continue. One Leg Stand: Sholly put his foot down one time while standing on each foot and swayed while balancing. Finger to Nose: Sholly missed the tip of his nose on four of the six attempts.
- 8. **CLINICAL INDICATORS:** Sholly's pulse and systolic blood pressure were above the normal ranges. His pupils were unequal in all three lighting levels.
- 9. SIGNS OF INGESTION: None were evident or stated.
- 10. SUSPECT'S STATEMENTS: Sholly admitted taking Tylenol only.
- 11. **DRE'S OPINION:** In my opinion Sholly is suffering from a *medical condition* and is not under the influence.
- **12. TOXICOLOGICAL SAMPLE:** Sholly provided a blood sample.
- 13. MISCELLANEOUS:

SESSION XIX

INHALANTS

### SESSION XIX INHALANTS

Upon successfully completing this session the student will be able to:

- Explain a brief history of the Inhalant category of drugs.
- Identify common drug names and terms associated with this category.
- Identify common methods of administration for this category.
- Describe the symptoms, observable signs and other effects associated with this category.
- Describe the typical time parameters, i.e. onset and duration of effects associated with this category.
- List the clues that are likely to emerge when the drug influence evaluation is conducted for a person under the influence of this drug category.
- Correctly answer the "topics for study" questions at the end of this session.


### CONTENT SEGMENTS

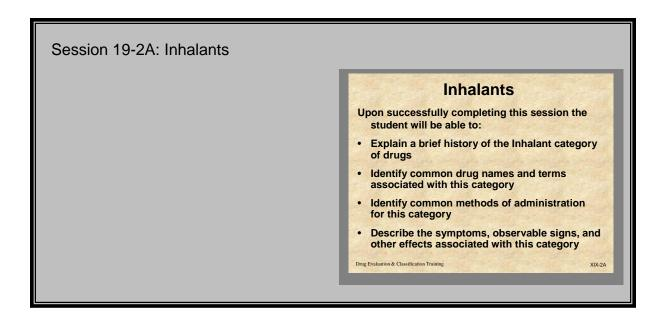
- A. Overview of the Category
- B. Possible Effects
- C. Onset and Duration of Effects
- D. Overdose Signs and Symptoms
- E. Expected Results of the Evaluation

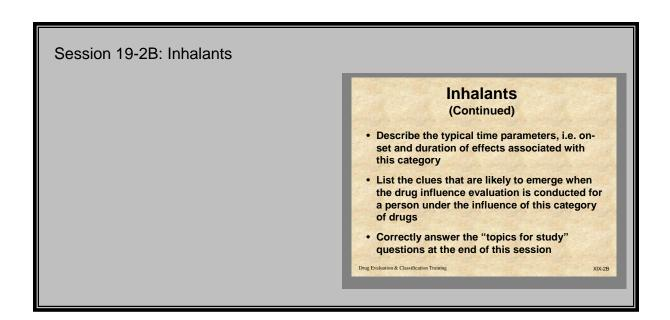
### LEARNING ACTIVITIES

- Instructor Led Presentations
- Review of the Drug Evaluation and Classification Exemplars
- Reading Assignments
- Video Presentations
- Slide Presentations

# I. INHALANTS







Briefly review the objectives, content and activities of this session.

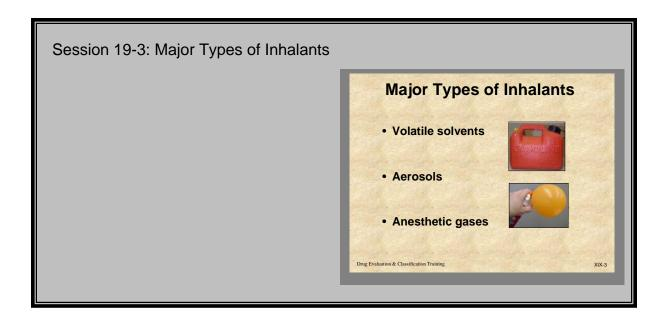
# A. Overview of the Category

Inhalants are breathable chemicals that produce mind altering results.

Instructor Notes: Inhalants are sometimes called "Deliriants," in that they may produce delirium. Delirium is usually a brief state characterized by incoherent excitement, confused speech, restlessness and possible hallucinations.

Inhalants vary widely in terms of the chemical involved and the specific effects produced.

Depending on the nature of the particular Inhalant, the effects produced may be similar to those of CNS Stimulants, Depressants or Hallucinogens.



There are three major subcategories of Inhalants.

- Volatile Solvents
- Aerosols
- Anesthetic Gases

### **Volatile Solvents**

The Volatile Solvents include a large number of readily available substances, none of which are intended by their manufacturers to be used as drugs.

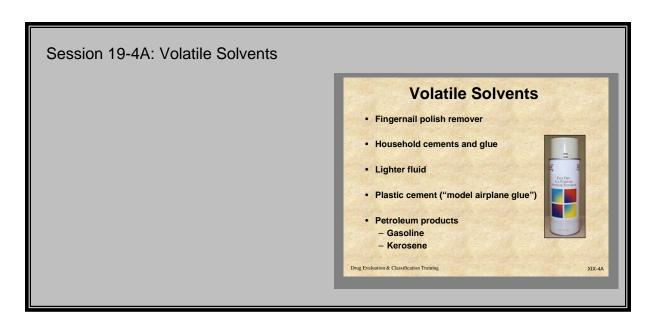
• "Volatile" means that they evaporate easily to produce fumes.

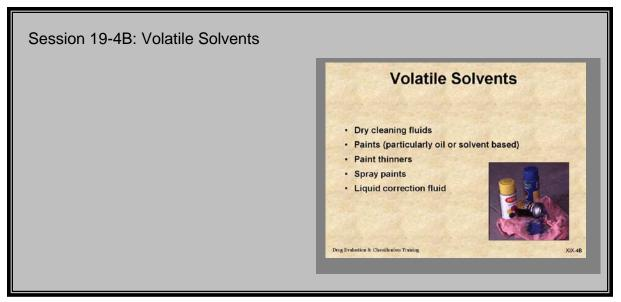
Ask students to name a Volatile Solvent that often is abused as a drug.

• One widely abuse Volatile Solvent is plastic cement, or "model airplane glue."

Plastic cement includes the following volatile chemicals:

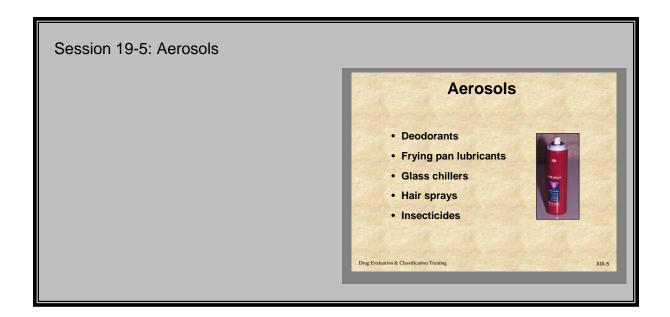
- Tolune
- Acetone
- Naphtha
- Aliphatic Acetates (straight-chained hydrocarbons)
- Hexane
- Cyclohexane
- Benzene





Other frequently abused Volatile Solvents include:

- Fingernail polish remover (contains Acetone)
- Household cements and glues (rubber cements contain Benzene)
- Lighter fluid (contains Naphtha)
- Gasoline
- Kerosene
- Dry cleaning fluids
- Paints (particularly oil or solvent based)
- Paint thinners
- Spray paints
- Engine degreasers



# Aerosols

Aerosols are chemicals discharged from a pressurized container by the propellant force of a compressed gas.


• Commonly abused Aerosols include hair sprays, deodorants, insecticides, glass chillers, and vegetable frying pan lubricants.

If available, display slides of typically abused Aerosols.

• E.g., Freon, which is now available primarily in many medical Aerosols.

All of these abused Aerosols contain various hydrocarbon gases that produce drug effects.

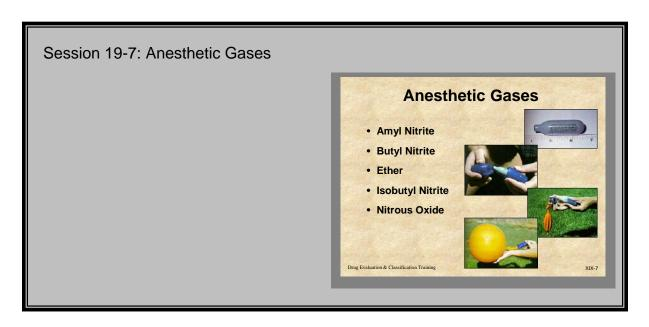
- The overwhelming majority of abusers of Volatile Solvents and Aerosols are pre-teens and teenagers.
- Some reasons: These substances appear in nearly every household. They are inexpensive and readily accessible.



# Anesthetic Gases

The third subcategory is Anesthetic Gases.

Adults may be more frequent users of the anesthetic gases subcategory than of the Aerosols or Volatile Solvents.



- Anesthetic gases are drugs that abolish pain.
- They are used medically during surgical procedures such as childbirth, dental surgery, etc.

- Anesthetic gases that sometimes are abused as Inhalants:
  - Ether
  - Nitrous Oxide

Many of these substances have a long history of medical and illicit use, e.g., Ether abuse dates to the 1790's in England.

Nitrous Oxide has been used since 1845. It is still used in certain dental procedures.

Nitrous Oxide is a propellant for whipped cream. Drug paraphernalia stores often sell Nitrous Oxide in cartridges that are identical to carbon dioxide containers. They are termed by users "whippets," and are allegedly sold to purchasers as devices to propel whipped cream.

Other common Inhalants in this subcategory that do not relieve pain are:

- Amyl Nitrite
- Butyl Nitrite

Nitrates are vasodilating substances used medically to relieve angina pectoris (heart-related chest pain) and for treatment of cyanide poisoning. In angina, the nitrates work by dilating blood vessels near the heart so that more blood can reach the heart. Nitroglycerin, ordinarily not abused as an intoxicant, is also used for this purpose.

- Isobutyl Nitrite and Butyl Nitrite have essentially identical effects of Amyl Nitrite.
- Anesthetic gases can dilate the blood vessels around the heart thus causing a lowered blood pressure.
- Common slang and brand names for the nitrates are: "Rush" and "Locker Room."
- Examples: Amyl Nitrite and Butyl Nitrite are sold in small glass bottles or bulbs. The user simply opens the bottle and breathes in the fumes. They have been marketed in drug paraphernalia stores as room deodorizers.

Inhalants obviously are ingested by breathing, or inhaling the fumes.

- Some are ingested directly from the source.
- Some are soaked into rags, handkerchiefs, or tissue paper for repeated inhalation.
- Some are placed in paper or plastic bags which the user places over the face or head. These may be placed in twist lock beverage containers.

- Some are used by breathing the fumes or vapors from balloons.
- Some common street names that Inhalant users use are: huffing, hacking, ballooning, and glading.

Solicit students' comments or questions concerning this overview of Inhalants.

# B. Possible Effects

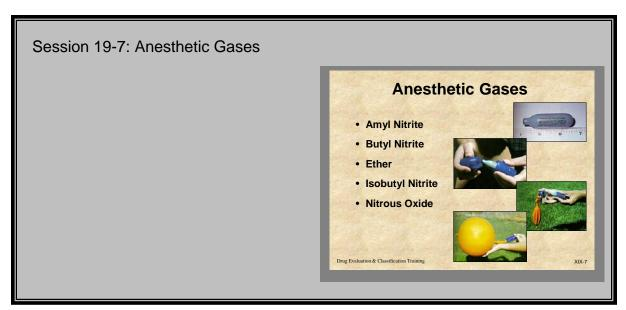
The effects of Inhalants vary somewhat from one substance to another.

In fact, many of the Inhalants are classified as Depressants in medical texts. Their effects, consequently, often mirror alcohol intoxication.

Common effects of Inhalants include:

- Altered shapes and colors.
- Antagonistic behavior.
- Bizarre thoughts.
- Distorted perceptions of time and distance.
- Dizziness and numbness.
- Drowsiness and weakness.
- Euphoria and grandiosity.
- Floating sensations.
- Inebriation similar to alcohol intoxication.
- Intense headaches.
- Light headedness.
- Nausea and excessive salivation.
- Possible hallucinations.

Persons under the influence of Inhalants generally will appear confused and disoriented, and their speech will be slurred.



#### C. On-set and Duration of Effects

Inhalants' effects are felt virtually immediately.

• Point out that the route of passage of the drugs from lungs to brain can be traveled very quickly.

Duration depends on the particular substance.

- The effects of nitrous oxide last 5 minutes or less.
- Amyl Nitrite and Isobutyl Nitrite produce effects that last a few seconds up to 20 minutes.
- Users claim these Nitrates enhance sexual excitement. This may occur from dilation of genital arteries (vasodilation) and relaxation of other smooth muscles.
  - o Inhalation of these produces a distinct "rush" similar to that of the related substance, Nitrous Oxide.
- Glue, paint, gasoline and other commonly abused Inhalants produce effects that last several or more hours. (Generally 6-8 hours for most volatile solvents depending on exposure).
- Point out that residue of these substances may be deposited inside the nostrils, causing the user to breathe the fumes constantly.

Solicit students' comments and questions concerning the time parameters of Inhalants.

#### D. Overdose Signs and Symptoms

There is a risk of death due to overdose of Inhalants.

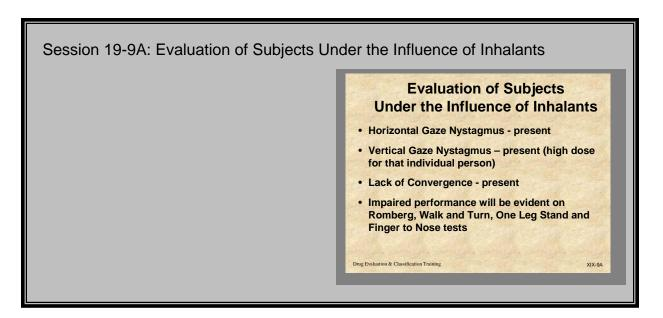
- All volatile solvents make the heart more sensitive to adrenaline. This
  sometimes causes a dangerous cardiac arrhythmia. The term "sudden sniffing
  death" (SSD) has been used to describe death resulting from physical
  exertion and the breathing of Inhalants in an enclosed, poorly ventilated
  space.
- Some Inhalants will depress the Central Nervous System to the point where respiration ceases.
- Others can produce instant death from heart failure.
- Overdoses of Inhalants frequently induce severe nausea and vomiting. If the
  user vomits while he or she is unconscious, death can result from aspiration
  of the vomitus.

- Death can also result indirectly, if a person places a plastic bag over the head, loses consciousness and suffocates.
- Long term abuse of Inhalants can cause permanent damage to the Central Nervous System, and greatly reduce mental and physical abilities.
- Evidence also exists of liver, kidney, bone and bone marrow damage resulting from long term Inhalant abuse.
- There are no well defined withdrawal symptoms for these substances.
   Physical dependence has not been documented, although habituation is common.

Solicit students' questions and comments concerning overdose signs and symptoms.

#### E. Expected Results of the Evaluation

• Emphasize that, with Inhalants, there is significant variation in effects from one substance to another.



#### Observable Evidence of Impairment

# HGN

- Horizontal Gaze Nystagmus will generally be present.
- Point out that immediate onset of Nystagmus may be observed.

#### VGN

Vertical Gaze Nystagmus may be present.

• Point out that high doses (for that individual) of Inhalants may cause Vertical Gaze Nystagmus.

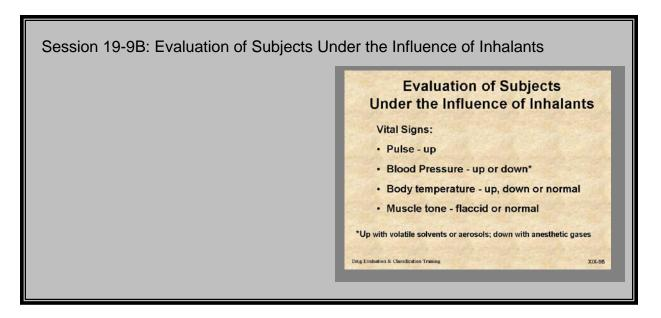
#### LOC

Lack of Convergence will be present.

# **Drug Evaluation Tests**

Performance on the Romberg, Walk and Turn, One Leg Stand, and Finger to Nose tests will be impaired.

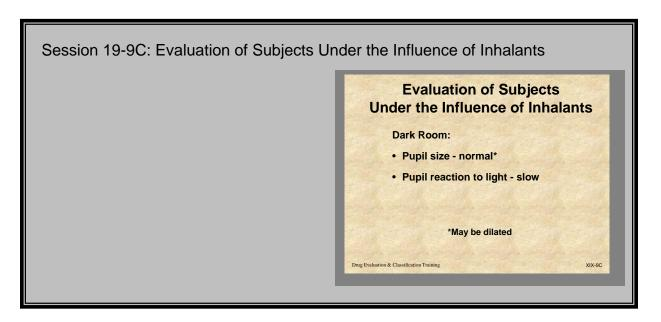
- Point out that subjects' may sway when performing the Romberg, One Leg Stand, and Finger to Nose tests.
- Point out that subjects may take slow, deliberative steps on the Walk and Turn, and will tend to stagger.



# Vital Signs

- Pulse will be up.
  - Pulse increase is due to many factors, including oxygen displacement. The heart may beat faster in order to supply body tissues with a sufficient supply of oxygen.
- Blood pressure will be up or down.
  - Note: The Anesthetic Gases generally lower blood pressure while elevating pulse rate. The Volatile Solvents and the Aerosols usually elevate both blood pressure and pulse rate.

- The lowering of blood pressure by Anesthetic Gases is due to their vasodilation effect. The heart compensates for this vasodilation by increasing its heart rate.
- Effect on body temperature may be up, down or normal.
- Muscle tone will be either flaccid or normal. Anesthetic gases may cause the muscles to be flaccid.



- Pupil size will be normal but may be dilated.
  - Anesthetic gases may produce some dilation, although usually not to the extent seen with CNS Stimulants or Hallucinogens. <u>No</u> Inhalants produce pupillary constriction.
- Reaction to light will be slowed.

# 

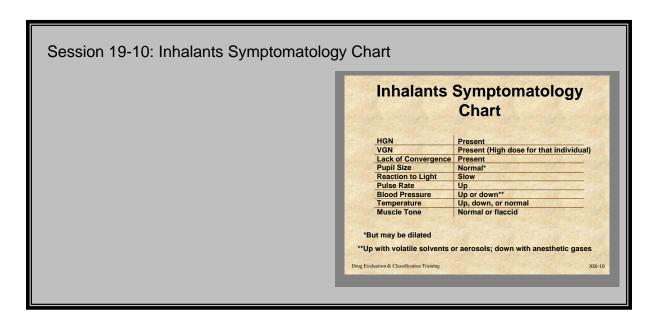
# **General Indicators**

- Bloodshot, watery eyes
- Confusion
- Disoriented
- Flushed face
- Intense headaches
- Lack of muscle control
- Non-communicative
- Normal or Flaccid muscle tone

Point out that muscle tone can be either normal or flaccid. Anesthetic gases normally cause the muscles to be flaccid.

- Odor of the inhaled substance
- Possible nausea
- Residue of the substance around the face and nose and on the hands or clothing
- Slow, thick, slurred speech
- Speech usually clears up quickly when substance is no longer being inhaled.

# **Summary**



# <u>Demonstrations</u>

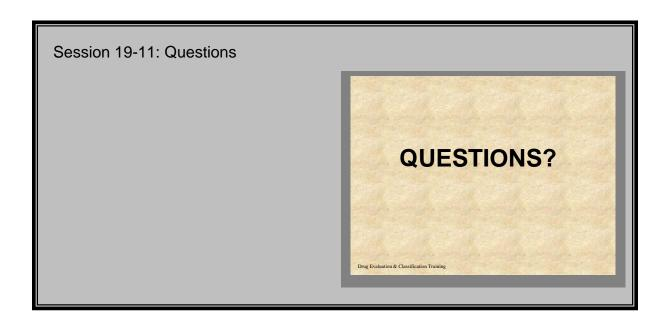
• Video demonstrations

Show video of subject(s) under the influence of Inhalants. Relate behavior/observations to the Symptomatology Chart.

Drug Evaluation and Classification exemplar demonstrations.

 Refer students to the exemplars found at the end of Section XIX of their student manuals.

<u>Point out</u> that the one-page narrative in the example exemplars are not to be construed as the recommended or approved report. The actual narrative report submitted by DREs will be more detailed.



Solicit students' comments and questions concerning expected results of the evaluation of subjects under the influence of Inhalants.

#### **Topics for Study**

1. What are the three major subcategories of Inhalants?

Volatile Solvents, Aerosols, Anesthetic Gases

2. What are some of the principal active ingredients in many volatile substances?

Toluene, Acetone, Naphtha, Aliphatic Acetates, Hexane, Cyclohexane, Benzene

3. In what important respect do the effects of Anesthetic Gases differ from the effects of Volatile Solvents and Aerosols?

Anesthetic gases lower blood pressure while keeping the pulse rate elevated, Volatile Solvents and Aerosols elevate blood pressure and pulse.

4. Does any of the subcategories of Inhalants cause pulse rate to decrease?

No

5. The effects of Amyl Nitrate and Butyl Nitrate last from a few seconds to up to \_\_\_\_\_ minutes.

20

| Evaluator         DRE #         Rolling Log #           Sgt. Gerry Britt, Yarmouth PD         5479         07-07-15         Session XIX - #1   |   |  |  |  |  |  |
|--|---|--|--|--|--|--|
| 1 Sgt. Geny Britt, Yarmouth PD 1 34/9 1 0/-0/-15   | ALUATION Session XIX - #1                     |  |  |  |  |  |
| Recorder/Witness Crash:   None Case # 07-79961   |   |  |  |  |  |  |
| Sgt. Don Decker, Marblehead PD   |   |  |  |  |  |  |
| Arrestee's Name (Last, First, Middle)  Date of Birth  Sex  Race  Arresting Officer (Name, ID#)  Graves, James L.  Arresting Officer (Name, ID#)  Sgt. Deb Batista, Middleboro PD #6690                                   |   |  |  |  |  |  |
| Date Examined / Time /Location Breath Results: Test Refused ☐ Chemical Test: Urine ☐   | Blood 🛛                                       |  |  |  |  |  |
| 07/04/07 2200 Middleboro PD Results: 0.00 Instrument #: 77880 Test or tests refused  |   |  |  |  |  |  |
| Miranda Warning Given     ⊠ Yes     What have you eaten today? When?     What have you been drinking? How much?     Time of last dr       Given By: Sgt. Batista     □ No     Hamburger     6PM     Coke     N/A     N/A | ink?  |  |  |  |  |  |
| Time now/ Actual When did you last sleep? How long Are you sick or injured? Are you diabetic or epileptic?   |   |  |  |  |  |  |
| 10 PM/10:10 PM   | ☐ Yes ⊠ No                                    |  |  |  |  |  |
| ☐ Yes ⋈ No ☐ Yes ⋈ No  |   |  |  |  |  |  |
| ☐ Yes ☑ No Cooperative Poor, unsteady, barely star   | Coordination: Poor, unsteady, barely standing |  |  |  |  |  |
| Speech: Breath Odor: Face: Slurred, mumbling Paint/chemical odor Paint residue on cheeks and chin  |   |  |  |  |  |  |
| Corrective Lenses:   None Eyes:   Reddened Conjunctiva Blindness: Tracking:  |   |  |  |  |  |  |
| ☐ Glasses ☐ Contacts, if so ☐ Hard ☐ Soft ☐ Normal ☐ Bloodshot ☒ Watery ☒ None ☐ Left ☐ Right ☒ Equal ☐ Un   | *   |  |  |  |  |  |
| Pupil Size:         ⊠ Equal         Vertical Nystagmus         Able to follow stimulus         Eyelids         ☒ No           ☐ Unequal (explain)         ☐ Yes         ☒ No         ☒ Yes         ☐ No         ☐ Dro    | оору  |  |  |  |  |  |
| Pulse and time HGN Left Eye Right Eye Convergence ONE LEG STAN   | )   |  |  |  |  |  |
| 1. 104 / 2215  |   |  |  |  |  |  |
| 2. 102 / 2234 Maximum Deviation Yes Yes  |   |  |  |  |  |  |
| 3. 104 / 2250 Angle of Onset 30 30 Right eve Left eve  Romberg Balance Walk and Turn test  | <u></u>                                       |  |  |  |  |  |
| Cannot keep balance  | (R)   |  |  |  |  |  |
| Starts too soon    Starts too soon   |   |  |  |  |  |  |
| Test stopped - could not stand  Steps off line  □ Hopping (0/0) □ Puts foot down (0.0)   | 2 (0)   |  |  |  |  |  |
| Test stopped - could not stand  Raises arms    Description   Description   Puts foot down ()   | 5/0)  |  |  |  |  |  |
| Test stopped Actual steps taken Stopped - fell into  | wall  |  |  |  |  |  |
| Internal clock N/A estimated as 30 seconds N/A  Describe Turn N/A  Unable to stand heel to toe  Athletic shoes   | Type of footwear: Athletic shoes              |  |  |  |  |  |
| Draw lines to spots touched  PUPIL SIZE Room light Darkness Direct Nasal area: 2.5 - 5.0 5.0 - 8.5 2.0 - 4.5 Red   |   |  |  |  |  |  |
| Left Eye 4.0 6.5 3.5   |   |  |  |  |  |  |
| Right Eye 40 65 35 Oral cavity: Odor of paint  |   |  |  |  |  |  |
| Right Eye 4.0 6.5 3.5 Odor of paint  |   |  |  |  |  |  |
| REBOUND DILATION REACTION TO LIG   | CHT:  |  |  |  |  |  |
| RIGHT ARM LEFT ARM   |   |  |  |  |  |  |
|  |   |  |  |  |  |  |
| (5)  |   |  |  |  |  |  |
|  |   |  |  |  |  |  |
| Test administered in seated position   |   |  |  |  |  |  |
|  |   |  |  |  |  |  |
| Blood pressure Temperature   |   |  |  |  |  |  |
| 140/100 98.6   |   |  |  |  |  |  |
| Muscle tone:  ☑ Normal ☐ Flaceid ☐ Rigid ☐ Gold paint on hands   |   |  |  |  |  |  |
| Comments:  What drugs or medications have you been using? How much? Time of use? Where were the drugs used? (Location)  "I huffed some Gold." "The usual" 8PM In the park  |   |  |  |  |  |  |
| Date / Time of arrest: Time DRE was notified: Evaluation start time: Evaluation completion time: Precinct/Station:   |   |  |  |  |  |  |
| 07/04/07 2130 2145 2200 2310   Officer's Signature:   DRE #   Reviewed/approved by / date:   |   |  |  |  |  |  |
| 5479   |   |  |  |  |  |  |
| Opinion of Evaluator: Rule Out Alcohol CNS Stimulant Dissociative Anesthetic Medical CNS Depressant Hallucinogen Narcotic Analgesic Cannabis   |   |  |  |  |  |  |

#### DRUG INFLUENCE EVALUATION NARRATIVE

Suspect: Graves, James L.

- 1. **LOCATION:** The evaluation was conducted at the Middleboro Police Department.
- 2. WITNESSES: Sgt. Don Decker of the Marblehead P.D. witnessed the evaluation.
- **3. BREATH ALCOHOL TEST:** Graves had a breath test of 0.00%.
- 4. NOTIFICATION AND INTERVIEW OF THE ARRESTING OFFICER: Writer was requested to contact Sergeant Batista at the Middleboro Police Department for a drug evaluation. Sgt. Batista advised she arrested Graves for DUI after observing him fail to stop at a red traffic light at Main and Wareham Street. The suspect was cooperative but appeared dazed. He performed poorly on the SFST's and was arrested for DUI. A can of gold spray paint was located in the front seat of the suspect's vehicle along with paint soaked rags.
- 5. INITIAL OBSERVATION OF SUSPECT: Writer first observed the suspect in the interview room at the P.D. He appeared passive and dazed. He had very poor coordination and balance. Gold paint smears were visible on his hands and face.
- 6. MEDICAL PROBLEMS AND TREATMENT: None noted or stated.
- 7. PSYCHOPHYSICAL TESTS: Romberg Balance: The suspect was unable to perform the test and it was stopped for safety reasons. Walk & Turn: The suspect lost his balance three times and the test was stopped for safety reasons. One Leg Stand: The suspect put his foot down three times while standing on the left foot and the test was stopped. He was unable to perform the test when attempting to stand on the right foot and the test was stopped for safety reasons. Finger to Nose: The suspect was allowed to sit down for this test. He used the palm of his hands and touched in the general area of his nose.
- **8. CLINICAL INDICATORS:** The suspect had six clues of HGN and a Lack of Convergence. His pulse and blood pressure were above the normal ranges.
- **9. SIGNS OF INGESTION:** Paint-like odor on his breath. Paint smears on hands and face.
- **10. SUSPECT'S STATEMENTS:** Suspect admitted "huffing" some gold paint in the park to celebrate the 4<sup>th</sup> of July.
- 11. **DRE'S OPINION:** In my opinion Graves is under the influence of an Inhalant and unable to operate a vehicle safely.
- **12. TOXICOLOGICAL SAMPLE:** The suspect provided a blood sample.
- 13. MISCELLANEOUS: Rev. 03/08

|   |  | DRI                   | UG IN                                     | VFI   | LUENC           | CE EV                     | AL  | UAT               | ΓΙΟN                                    | 1 1 1   |                                |                            |  |
|---|--|-----------------------|---|---|-----------------|---------------------------|---|-------------------|---|---|--------------------------------|----------------------------|--|
| Evaluator Trooper Marc Griggs Id                            |  |                       | DRE #                                     |   | Rolling<br>07-1 | Log#                      |   |                   |   | Session X   | XIX -                          | #2                         |  |
| Recorder/Witness  | Trooper Marc Griggs, Iowa State Patrol Recorder/Wilmoss Sgt. Russ Belz, Story Co. S.O. |                       | Crash: None  Fatal   Injury   Pro         |   |                 |                           | Ca  | se # 07           | 7-12859                                 |   |                                |                            |  |
| Arrestee's Name (Last, First, Middle)                       |  |                       | Date of B                                 | irth  | Sex             | Race                      | Arresting Officer (Name, ID#)                                   |                   |   |   |                                |                            |  |
| Mashburn, Cathy L.  Date Examined / Time /Locat             | Mashburn, Cathy L.   |                       | 9/1/88<br>Breath Re                       |   | F               | W<br>st Refused           |   | puty D            |   | m, Polk Co. S.O. #3538 Chemical Test; Urine ⊠ Blood □ |                                |                            |  |
| 12/07/07 2035 Polk Co. Jail                                 |  |                       |   |   |                 | strument #:               | 16670   |                   |   | Test or tests refused                                 |                                |                            |  |
| Miranda Warning Given<br>Given By: Dpty. Grimm              |  |                       |   |   |                 | What have Wine c          |   |                   |   | low much?<br>couple"                                  |                                | ime of last drink? PM      |  |
| Given By: Dpty. Grimm                                       |  |                       |   |   |                 |                           | OOIEIS  |                   | you diabetic                            |   |                                |                            |  |
| 9pm/8:10 pm Do you take insulin?                            | Last night   |                       | hrs.                                      |   |                 |                           | zzy" ☐ Yes ☒ No  Are you under the care of a doctor or dentist? |                   |   |   |                                |                            |  |
| ☐ Yes ⊠ No  |  | Yes ⊠ No              |   |   |                 |                           | Yes ⊠ No  |                   |   |   |                                |                            |  |
| Are you taking any medication or drugs?  ☐ Yes ☒ No         |  |                       | Attitude:<br>Cooperative, slow to respond |   |                 |                           | <br>vd  | Coordination:     |   |   |                                |                            |  |
| Speech: Slow, slurred                                       | Breath (   | Odor: Paint-like odor |   |   |                 |                           | Face: Flushed   |                   |   |   |                                |                            |  |
|   |  |                       |   | Eyes: ☐ Reddened Conjunctiva ☐ Normal ☑ Bloodshot ☑ Water |                 |                           |   | Blindness:        |   |   | Tracking:  t ⊠ Equa! □ Unequal |                            |  |
| ☐ Glasses ☐ Contacts, i Pupil Size: ☐ Equal                 | f so Hard Sof  | II                    |   |   |                 | hot ⊠ Watery<br>Nystagmus |   | None              |   |   |                                |                            |  |
| Unequal (e.   | xplain)<br>HGN   |                       | ☐ Yes ⊠ No                                |   |                 |                           |   | ✓ Yes □ No        |   |   | ONE LEG STAND                  |                            |  |
|   | Lack of Smooth Pt  | nresit                | 1   |   | Right Ey        | 1                         | c   | onverge           | ence                                    |   | ONE                            | LEG STAND                  |  |
| 1. 100 / 2042<br>2. 100 / 2105                              | Maximum Deviation  |                       |   | es<br>es  | Yes<br>Yes      | _ (                       |   | 3                 |   |   | 2                              | <b>3</b>                   |  |
| 3. 96 / 2120<br>Romberg Balance                             | Angle of Onset   |                       |   | 5   | 35              |                           | Right   | cve               | Left eve                                | _   |                                | 成日二                        |  |
|   | Walk and Turn t  | est                   |   |   | Cannot          | t keep balan              | ce  | X.                | *************************************** | _   |                                | UUR                        |  |
| 3" 3" 3" 3"   | 6121218  | Starts too soon       |   |   |                 |                           |   |                   |   | •   |                                |                            |  |
| <b>(0)(0)</b>   |  |                       |   |   |                 |                           |   | 1st Nine 2nd Nine |   |   |                                |                            |  |
| $\mathcal{A}$   | destate  | Misses heal-toa       |   |   |                 |                           |   |                   | rms to balance (2/0)                    |   |                                |                            |  |
|   | M  |                       | M   |   | Steps o         | off line                  |   | XX                | <del> </del>                            |   |                                | ng (0/0)<br>oot down (3/0) |  |
| Circular sway - nearly fe                                   | Circular sway - nearly fell   Test stopped after six                                   |                       |   |   | Raises          | arms                      |   | X                 | <b>†</b>                                | ٦ ۵ ۵ ۲   |                                |                            |  |
|   |  | Actual steps taken    |   |   |                 |                           | 6 Test stopped  |                   |   |   |                                |                            |  |
| Internal clock 19 estimated as 30 seconds Describe Turn N/A |  |                       | Cannot do test<br>Stopped - nearly        |   |                 |                           |   |                   |   |   |                                | vear: Sandals              |  |
| Draw lines to   | Draw lines to spots touched  |                       |   | SIZE  |                 |                           |   |                   | rkness Direct<br>- 8.5 2.0 - 4.5        |   | Nasal area:                    |                            |  |
| <b>6</b> (( )) <b>A</b>                                     |  |                       | Left Eye                                  |   |                 |                           |   |                   |   |   | Runny nose, red                |                            |  |
|   |  |                       | Right Eye 5.0                             |   |                 |                           | 6.5 4.5   |                   |   | Oral cavity Paint lik                                 |                                | or                         |  |
| N=  | 2 43 10 1  |                       |   | -   | 3.0             | 0.3                       |   |                   | 4.5                                     |   |                                |                            |  |
| 2 () 3  |  |                       |   | REBOUND DILATION  ☐ Yes ☒ N                               |                 |                           |   |                   |   |   | REACTION TO LIGHT: Slow        |                            |  |
|   |  |                       |   |   |                 | LEFT                      |   | [                 |   |   |                                |                            |  |
| ~ T   |  |                       |   |   |                 |                           |   |                   |   |   |                                |                            |  |
|   | (0)  |                       |   |   |                 |                           |   |                   | -                                       |   |                                |                            |  |
|   |  |                       |   |   |                 |                           | -10   |                   |   | davis   | _                              |                            |  |
|   |  |                       |   |   |                 |                           |   |                   |   |   | \                              | $\searrow$                 |  |
| Blood pressure  | Temperature  |                       |   | Ę   | E,              |                           |   |                   |   |   | _                              |                            |  |
| 146/104<br>Muscle tone:                                     | 98.8   |                       |   |   |                 |                           |   |                   |   |   |                                | 3                          |  |
| ☑ Normal ☐ Flace<br>Comments:                               |  | 1                     | ,   |   |                 |                           |   | Nothi             | ing observ                              | ed  |                                |                            |  |
| What drugs or medications ha<br>"I don't do drugs."         |  | How r<br>N/A          |   |   |                 |                           | Time o  |                   | Where<br>Refuse                         | were the drugs<br>d                                   | s used?                        | (Location)                 |  |
| Date / Time of arrest:<br>12/07/07 1945                     | Time DRE was no<br>2005  | tified:               | 20  |   | on start time:  | Evalua<br>2140            |   | mpletio           | n time:                                 | Precinct/Statio                                       | n:                             |                            |  |
| Officer's Signature: DRE # Reviewed/approved by / date:     |  |                       |   |   |                 |                           |   |                   |   |   |                                |                            |  |
| Opinion of Evaluator.                                       | Rule Out A   | lcohol                | 8102                                      |   |                 | CNS Stir                  | nulant  |                   | ☐ Dissociat                             | ive Anesthetic  |                                | ⊠ Inbalant                 |  |
|   |  | NS Dep                | ressant                                   |   |                 | ☐ Hallucine               |   |                   | ☐ Narcotic                              |   |                                | Cannabis                   |  |

#### DRUG INFLUENCE EVALUATION NARRATIVE

Suspect: Mashburn, Cathy

- 1. **LOCATION:** The evaluation was conducted at the Polk County Jail.
- **2. WITNESSES:** The evaluation was witnessed and recorded by Sergeant Russ Belz of the Story County Sheriff's Office.
- **3. BREATH ALCOHOL TEST:** Mashburn's breath test was 0.00%.
- 4. NOTIFICATION AND INTERVIEW OF THE ARRESTING OFFICER: Writer was notified by radio to contact Deputy Grimm at the Polk County Jail for a drug evaluation. Deputy Grimm advised he arrested Mashburn after observing her pull out in front of oncoming traffic nearly causing a crash. The suspect was cooperative but slow to respond to questions. She performed poorly on the SFST's and was arrested for DUI. After arresting her, Deputy Grimm located a can of paint remover and several rags in her vehicle.
- 5. INITIAL OBSERVATION OF SUSPECT: Writer first observed the suspect in the interview room at the jail. Her speech was slow and slurred. Her coordination was poor and she staggered several times. Her eyes were watery and bloodshot.
- **6. MEDICAL PROBLEMS AND TREATMENT:** The suspect stated she felt dizzy.
- 7. PSYCHOPHYSICAL TESTS: Romberg Balance: The suspect had an approximate 3" circular sway and she estimated 30 seconds in 19 seconds. Walk & Turn: The suspect lost her balance twice during the instructions, staggered and nearly fell. The test was stopped after six steps when she again nearly fell. One Leg Stand: After putting her right foot down three times and nearly falling, the test was stopped. Finger to Nose: The suspect had difficulty with this test. She touched the tip of her nose on one of the six attempts. She also used the wrong hand on attempts #5 and #6.
- **8. CLINICAL INDICATORS:** The suspect had six clues of HGN and a Lack of Convergence. Her pulse and blood pressure were above the normal ranges.
- **9. SIGNS OF INGESTION:** The suspect had a red, runny nose. Her eyes were bloodshot and watery. She also had a paint-like odor on her breath and clothing.
- **10. SUSPECT'S STATEMENTS:** Suspect admitted drinking a "couple of wine coolers" but denied using any other substances.
- 11. **DRE'S OPINION:** In my opinion Mashburn is under the influence of an Inhalant and unable to operate a vehicle safely.
- 12. TOXICOLOGICAL SAMPLE: The suspect provided a urine sample.
- 13. MISCELLANEOUS: Rev. 03/08

# SESSION XX

PRACTICE: VITAL SIGNS EXAMINATIONS

# SESSION XX PRACTICE: VITAL SIGNS EXAMINATIONS

Upon successfully completing this session the student will be able to:

- Conduct examinations of pulse, blood pressure, and temperature.
- Describe the vital signs examination procedures.
- Document the results of the vital signs examinations.

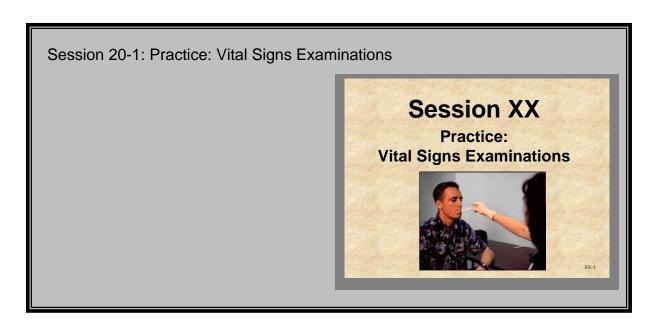
# **CONTENT SEGMENTS**

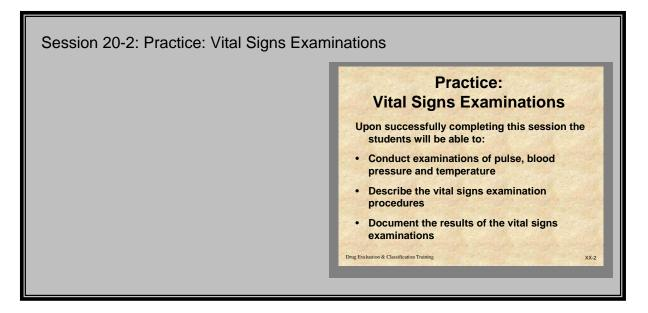
- A. Procedures for this Session
- B. Pulse Measurements
- C. Blood Pressure Measurements
- D. Session Wrap-Up

# **LEARNING ACTIVITIES**

- Instructor Led Presentations
- · Student Hands-On Practice
- Instructor Led Coaching
- Student Led Coaching

#### I. ALCOHOL WORKSHOP





Briefly review the objectives, content and activities of this session.

# A. Procedures for this Session

Refer to Session VII if there are any questions on vital signs.

# <u>Team Assignments</u>

Participants will work in three or four member teams.

- Make team assignments.
- At any given time, one member of the team will be engaged in conducting and recording vital signs examinations of another member.
- The remaining member(s) will help coach and critique the student who is conducting the examinations.
  - o Emphasize that students can help each other learn by pointing out errors of omission or commission.
- Students will take turns serving as test administrator, test subject, and coach.
- Students will record their measurements using the Vital Signs Examination Data Sheet.

#### Vital Signs Practice

Teams initially will practice taking one another's **pulse**.

- Point out that the student who is "coaching" should simultaneously take the subject's pulse along with the test administrator. Example: administrator can take pulse at subject's left wrist, coach can take it at subject's right wrist.
- Then, the administrator and coach can compare the measurements they obtain.
- Demonstrate this, using a student subject and two instructors.

Hand out copies of the Vital Signs Examination Data Sheet to each student. Solicit students' questions concerning procedures for this practice session.

#### B. Pulse Measurements

- Monitor teams and coach students as necessary and appropriate.
- Terminate this segment after 20 minutes, or after each student has administered a pulse measurement to each of their team members (whichever comes first).

#### C. Blood Pressure Measurements

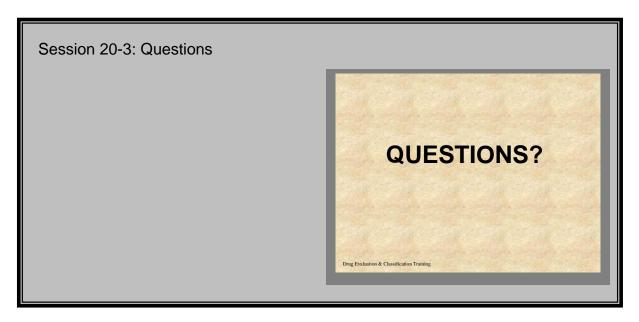
Teams subsequently will practice taking one another's **blood pressure**.

• If specially designed training stethoscopes are available, the student coach can "listen in" on the blood pressure measurements being taken by the student administrator.

- Monitor teams and coach students as necessary and appropriate.
- Terminate this segment after 25 minutes, or after each student has measured the blood pressure of each member of their team (whichever comes first).

# D. Session Wrap-Up

Offer appropriate comments and observations about the students' performance.



Solicit students' comments concerning the practice session.

# VITAL SIGNS EXAMINATIONS DATA SHEET

| EXAMINER'S NAME:  |  |
|-------------------|--|
| DATE//            |  |
|                   | BLOOD PRESSURE MEASUREMENTS SUBJECT'S NAME |
|                   | TIME                                       |
|                   | SYSTOLIC                                   |
| BEATS PER MINUTES | DIASTOLIC                                  |
|                   |  |
| SUBJECT'S NAME    | SUBJECT'S NAME                             |
| TIME              | TIME                                       |
| PULSE POINT USED  | SYSTOLIC                                   |
| BEATS PER MINUTES | DIASTOLIC                                  |
|                   |  |
| SUBJECT'S NAME    | SUBJECT'S NAME                             |
| TIME              | TIME                                       |
| PULSE POINT USED  | SYSTOLIC                                   |
| BEATS PER MINITES | DIASTOLIC                                  |

# SESSION XXI CANNABIS

#### SESSION XXI CANNABIS

Upon successfully completing this session the student will be able to:

- Explain a brief history of Cannabis.
- Identify common names and terms associated with Cannabis.
- Identify common methods of administration for Cannabis.
- Describe the symptoms, observable signs and other effects associated with Cannabis.
- Describe the typical time parameters, i.e. onset and duration of effects associated with Cannabis.
- List the clues that are likely to emerge when the drug influence evaluation is conducted for a person under the influence of this drug category.
- Correctly answer the "topics for study" questions at the end of this session.

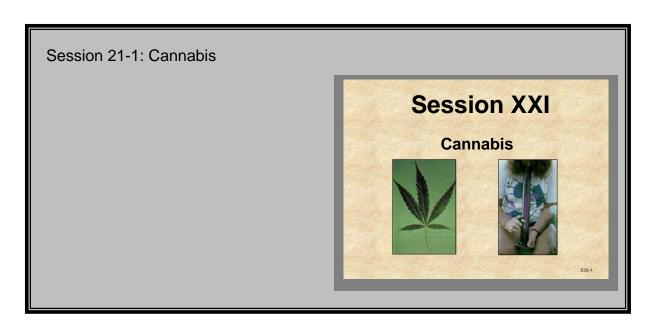
#### **CONTENT SEGMENTS**

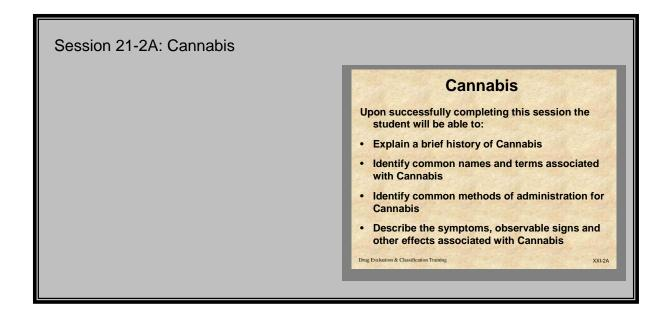
- A. Overview of the Category
- B. Possible Effects of Cannabis
- C. Onset and Duration of Effects
- D. Overdose Signs and Symptoms
- E. Expected Results of the Evaluation

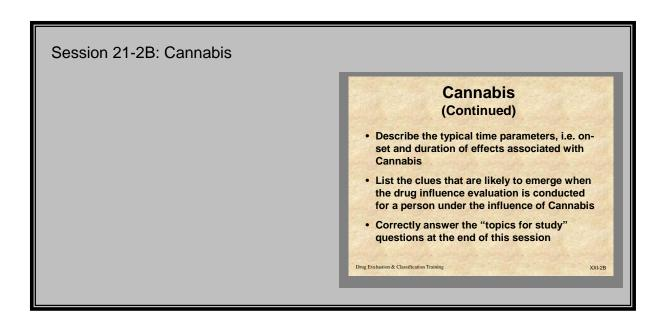
#### LEARNING ACTIVITIES

- Instructor-Led Presentations
- Review of the Drug Evaluation and Classification Exemplars
- Reading Assignments
- Video Presentations
- Slide Presentations

# I. CANNABIS







Briefly review the objectives, content and activities of this session.

# A. Overview of the Category

If available, display slides of Cannabis plants, leaves, flowers, etc.

"Cannabis" is a category of drugs derived primarily from various species of Cannabis plants, such as Cannabis Sativa and Cannabis Indica. Note that some jurisdictions as well as botanists don't recognize Cannabis Indica as a separate plant species.

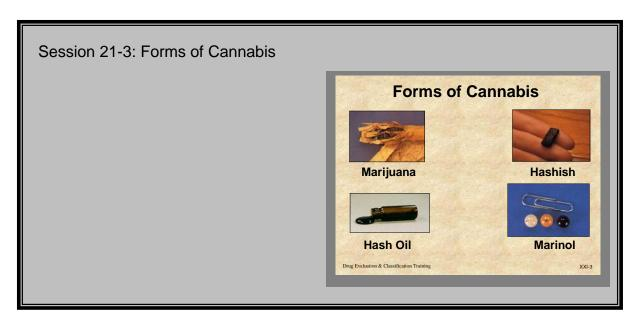
- Cannabis grows readily throughout the temperate zones of the world.
- It has been cultivated for centuries.
  - o Example: At the first permanent English settlement in America, Jamestown, VA, where it was grown to produce hemp.

The primary psychoactive ingredient in Cannabis is Delta-9 Tetrahydrocannabinol.

Print " $\triangle$  - 9 THC" on dry erase board or flip-chart.

- THC is found principally in the leaves and flowers of the plant rather than in the stem or branches.
  - o Point out that the highest known THC content is 33.12%, from Marijuana seized by the Oregon State Police in 2002.

- Different varieties of the Cannabis have different concentrations of THC.
  - Source: Drug ID Bible, 2004/05.
- One variety that has a relatively high concentration of THC is Sinsemilla, which is the unfertilized female Cannabis Sativa plant.
  - Explanatory note: "Sinsemilla" is a Spanish expression meaning "without seeds."



#### Forms of Cannabis

There are four principal forms of Cannabis.

- Marijuana the dried leaves of the plant.
- Hashish a form of Cannabis made from the dried and pressed resin of a marijuana plant.
- Hash Oil sometimes referred to as "marijuana oil," it is a highly concentrated syrup-like oil extracted from Marijuana. It is normally produced by soaking Marijuana in a container of solvent, such as acetone or alcohol for several hours after the solvent has evaporated. A thick syrup-like oil is produced with a THC content generally of 8 20%.
  - o Source: Drug Identification Bible, 2004/05 Edition.
- Marinol (or Dronabinol) a synthetic form of THC. This is a prescription drug used to treat nausea and vomiting. It is prescribed for certain cancer patients undergoing chemotherapy.

- o "Dronabinol" is the generic, or chemical name for the synthetic THC.
- o "Marinol" is a trade name for Dronabinol.
- Nabilone an analog of Dronabinol used as an anti-vomiting agent.

# <u>Medical Applications</u>

Cannabis has some limited medical applications.

- It lowers intraocular pressure, which can be helpful for glaucoma patients.
  - o "Intraocular" within the eyeball.
  - Cannabis lowers the intraocular pressure by dilating in size the blood vessels of the eyes (more size – less pressure).
  - o This causes reddening of the conjunctiva.
  - Point out that conjunctiva is the clear membrane of the sclera (white portion of the eye) and lines the inside of the eyelids and is made of lymphoid tissue.
  - o Conjunctivae refers to both eyes. Conjunctiva is singular.
- It suppresses nausea, and sometimes is recommended for cancer patients to relieve the nausea accompanying chemotherapy.
- Cannabidiol, a non-psychoactive ingredient found in Cannabis, is used in treating Epilepsy; it helps to inhibit seizures.
- Cannabis has also had some limited medical application as:
  - An appetite enhancer for victims of Anorexia Nervosa.
  - o A muscle relaxant.
  - A tumor growth retardant.

Point out that Marijuana has been legalized for medical treatment in many states.

# Potency, Purity and Dose

Average THC Concentration:

- Marijuana 1 5%
- Hashish 5-15%
- Hashish Oil 10 12%
- Sinsemilla 15% +

Recreational doses are highly variable.

• The lower the THC the more hits required to achieve desired effects.

Marijuana usually is smoked.

Marijuana, Hashish and Hash Oil also can be ingested orally, for example, baked in cookies or brownies and eaten.

In controlled studies, passive inhalation of Marijuana smoke has resulted in behavioral effects as well as a measurable amount in toxicology samples. Study does not address quantitative amount of physical impairment.

Solicit students' comments and questions concerning this overview of Cannabis.

# B. Possible Effects of Cannabis

One major effect of Marijuana is that it appears to interfere with a person's ability to divide attention.

- People under the influence of Marijuana simply seem not to pay attention, or to have very brief attention spans.
- In particular, they do not divide their attention very successfully.
  - Clarification: They have a difficult time dealing with more than one or two tasks at once.
- This can make them very unsafe drivers, since driving requires the ability to divide attention among many simultaneous tasks.
- Ask students: "What are some of the things that drivers have to do simultaneously?"
  - o Steering
  - o Operating the accelerator
  - Signaling
  - o Observing other traffic
  - Recognizing traffic control devices
  - Shifting

Loss of depth perception would be demonstrated by stopping improperly. Short attention span would be indicated by erratic speeds, failing to maintain a single lane and stopping for a red light then continuing on.

People under the influence of Marijuana may attend to one or a few of these driving tasks, but simply ignore the other tasks.

Because Marijuana impairs attention, Standardized Field Sobriety Tests like Walk and Turn and One Leg Stand are excellent tools for recognizing people under the influence of Marijuana.

 Remind students that WAT and OLS are divided attention Standardized Field Sobriety Tests.

Pharmacological Effects of Marijuana:

Effects will vary with dose, route of administration, experience of user, and other factors.

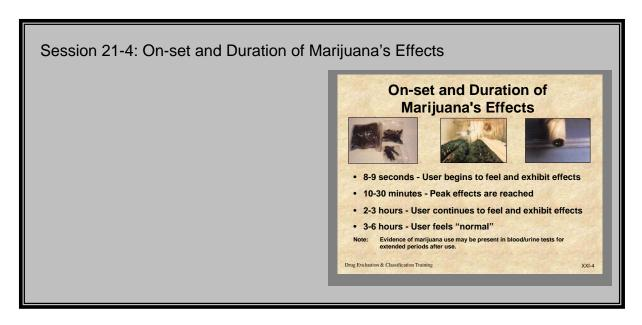
- Relaxation
- Euphoria
- Relaxed inhibitions
- Disorientation
- Altered time and distance perception
- Sedation

Other characteristic indicators:

- Odor of Marijuana
- Marijuana debris in the mouth
- Possible green coating on the tongue
  - o Point out that there are no known studies that confirm Marijuana causing a green coating on the tongue.
- Reddening of the conjunctivae
- Body tremors
  - o Point out that this may become evident when the subject attempts to estimate the passage of 30 seconds when performing the Romberg test.
- Eyelid tremors

Solicit students' comments or questions concerning possible effects of Marijuana.

#### C. On-Set and Duration of Effects



Persons begin to feel and exhibit the effects within 8-9 seconds after smoking Marijuana.

The effects reach their peak within 10 - 30 minutes.

• A 1985 Stanford University study showed that pilots had difficulty in holding patterns and in lining up with runways for up to 24 hours after using Marijuana.

Depending on the amount smoked and on the concentration of THC in the Marijuana, the person will continue to feel and exhibit the effects for 2-3 hours.

• In 1990, a second Stanford University study showed: Marijuana impaired performance at .25, 4, 8, and 24 hours after smoking. While 7 of the 9 pilots showed some degree of impairment at 24 hours after smoking Cannabis, only one reported any awareness of the drugs effects.

Generally, the person will feel "normal" within 3 – 6 hours after smoking Marijuana.

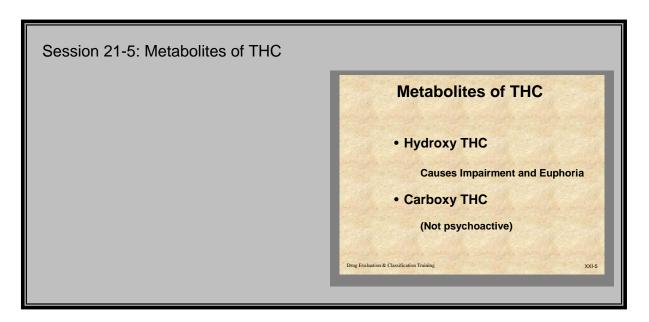
The user may be impaired long after the euphoric feelings have ceased.

Solicit students' comments and questions concerning onset and duration factors.

Note that blood and urine tests will continue to disclose evidence of the use of Marijuana long after the effects of Marijuana have disappeared. Source: Marijuana Alert, Peggy Mann (Bibliography).

Blood tests may disclose Marijuana use for at least 3 days after smoking.

- NIDA Study, "Blood Brain Barrier."
- Urine tests may indicate the presence of metabolites of THC for a month or more.
  - O Point out that it can take as long as 4 hours for THC to appear in the urine at concentrations sufficient to trigger a positive drug screen (50 ng/ml) following smoking



There are two important metabolites, or chemical byproducts of THC.

Write "Hydroxy THC: Causes Impairment and Euphoria" on the dry erase board or flip-chart.

- Hydroxy THC, which causes the user to feel euphoric.
- Carboxy THC, there is no evidence at this time that it is psychoactive.
- Hydroxy THC usually is eliminated from the blood plasma within six hours.
- Carboxy THC may be found in the blood plasma for several days following Marijuana use.

Cannabis is a fat soluble (i.e. it dissolves easily into fatty tissue); therefore, it can remain for long periods in the brain tissue, which is about one-third fat.

Cannabis principally is eliminated from the body in feces and urine.

#### D. Overdose Signs and Symptoms

Excessive or long term use of Marijuana can have very undesirable consequences.

Ask students: "Is there danger of death from Cannabis overdose?"

 Answer: It is not likely that there is a direct risk of death from overdose; however, persons impaired by Cannabis may behave in foolishly dangerous ways and become injured or killed as a result.

Marijuana has been observed to produce sharp personality changes, especially in adolescent users.

It can create paranoia and possible psychosis.

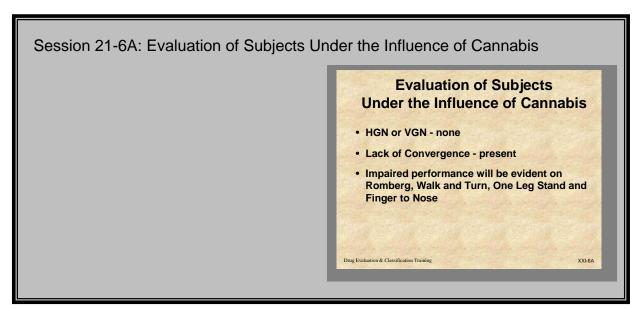
Long term effects include:

- Lung damage
- Chronic Bronchitis
- Lowering of Testosterone (male sex hormone)
- Possible birth defects, still births and infant deaths
- Acute anxiety attacks
- Chronic reduction of attention span
- Research indicates that life threatening overdoses rarely if ever occur.
- Withdrawal is similar to alcohol dependence withdrawal
- Physical dependence can occur with chronic use

Solicit students' questions concerning signs and symptoms of Cannabis overdose.

# E. Expected Results of the Evaluation

Observable Evidence of Impairment



#### Clinical Indicators

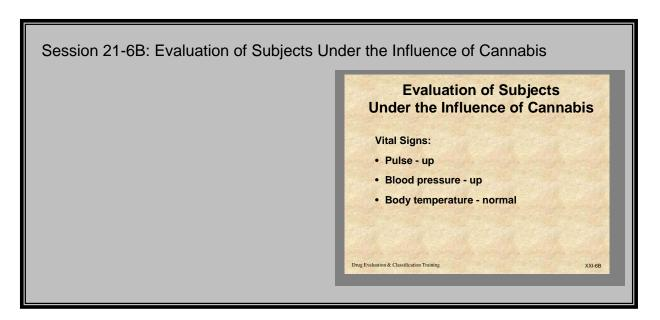
Neither Horizontal Gaze nor Vertical Gaze Nystagmus will be present.

Lack of Convergence generally will be present.

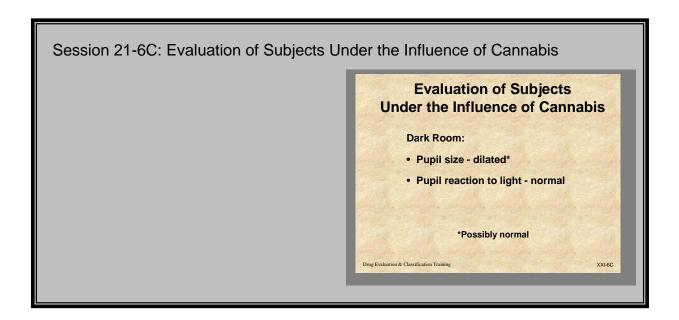
 Remind students that Marijuana users often drink alcohol in conjunction with their smoking, and that others often lace their Marijuana with PCP. Either combination would cause Nystagmus.

Performance on the Romberg, Walk and Turn, One Leg Stand, and Finger to Nose tests will be impaired.

- Remind students to be especially alert for evidence of the subject's distorted perception of time when performing the Romberg Balance test.
- Point out that, with subjects under the influence of Marijuana, poor performance on these tests usually will result principally from their inability to divide attention, and less so from impaired coordination or balance.



- Pulse generally will be up.
- Blood pressure generally will be up.
- Body temperature will be normal.
- Muscle tone will be normal.



Pupil size generally will be dilated or possibly normal.

- The content and potency could effect pupil size. The higher THC content will increase the likelihood of pupil dilation. However, Cannabis does not cause pupil constriction.
- Government grown Cannabis has low THC levels. Studies using it tends to show a normal range for pupil size.

Pupil reaction to light will be normal.

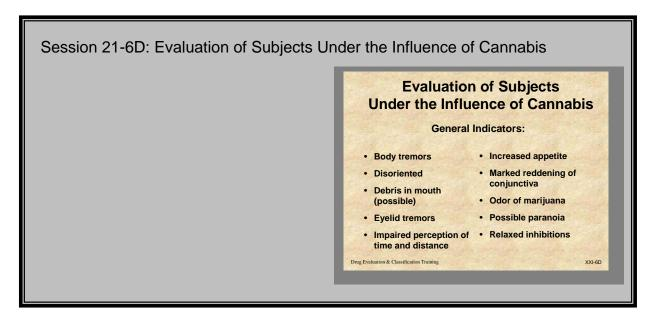
DREs report a phenomenon termed "Rebound Dilation" in subjects under the influence of Marijuana.

• Clarification: "Rebound Dilation" is a period of pupillary constriction followed by a period of pupillary dilation where the pupil steadily increases in size and does not return to its original constricted size.

Note: This revised definition was approved by the IACP Technical Advisory Panel (TAP), November 2008.

- Note, however, that this phenomenon has not been scientifically investigated in a controlled research study.
- Draw an eye on the balloon and squeeze it to demonstrate Rebound Dilation.

- Remind the students that the final size determination being estimated is at the end of the 15 second time period when the light from the pen-light is directed into the eye.
- Caution should be used by the DRE so as not to move the light beam or allow the bulb to change in light intensity.

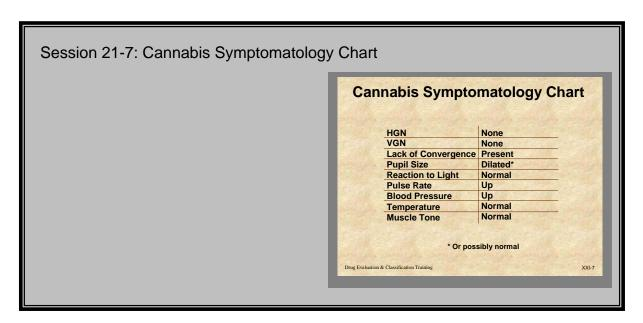


#### **General Indicators**

- Body tremors
- Disoriented
- Debris in the mouth
  - o Occasionally some users of Marijuana have displayed a green coating on their tongue after recent use. However, this does not occur with all users.
- Eyelid tremors
- Impaired perception of time and distance
- Increased appetite
- Marked reddening of the conjunctivae
  - Point out that this is properly called Conjunctival Injection. Conjunctiva is the mucous membrane that lines the inner surface of the eyelids and is continued over the forepart of the eyeball.

- o Point out that this should not be confused with conjunctivitis which is a disease of the eye. The vasodilation is the primary cause of the reddening of the eyes not the Cannabis smoke.
- Visine causes vasoconstriction in the eyes and is often used to reduce reddening.
- Odor of Marijuana
- Possible paranoia
- Relaxed inhibitions

#### <u>Demonstrations</u>

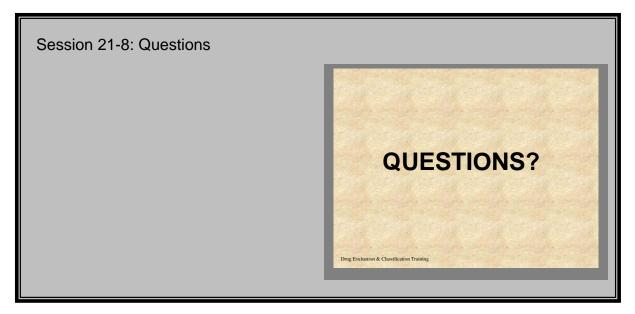


• Video demonstrations

Show video of subject(s) under the influence of Cannabis. Relate behavior / observations to the Symptomatology Chart.

Drug Evaluation and Classification exemplar demonstrations:

 Refer students to the exemplars found at the end of Section XXI of their student manuals. Point out that the one-page narrative in the following example exemplars are not to be construed as the recommended or approved report. The actual narrative report submitted by DREs will be more detailed.



Solicit students' comments and questions concerning expected results of the evaluation.

#### TOPICS FOR STUDY

1. What is the active ingredient in Cannabis?

#### Delta 9 THC

2. Why are the Walk and Turn test and the One Leg Stand test excellent tools for recognizing persons under the influence of Marijuana?

Cannabis appears to interfere with a person's ability or willingness to pay attention. People under the influence of Marijuana do not divide their attention very well. Walk and Turn and the One Leg Stand tests are divided attention tests.

3. What is Marinol?

A synthetic form of THC that is not derived from Cannabis plants. It is a prescriptive drug that is sometimes administered to cancer patients to suppress nausea that may accompany chemotherapy. Also known as Dronabinol.

4. What is Sinsemilla?

The unpollinated female Cannabis plant, having a relatively high concentration of THC.

5. Name two important metabolites of THC, and describe how they affect the duration and perception of the effects of Cannabis.

Hydroxy THC - causes the user to feel euphoric so they are aware of the effects.

Caboxy THC – there is no evidence at this time that this metabolite is psychoactive.

|  |                     | DF                     | RUGI                                   | NF   | LUENC  | CE EV         | ALI                 | UATION  | I  |  |                      |  |  |
|--|---------------------|------------------------|--|------|--|---------------|---------------------|---|--|--|----------------------|--|--|
| Evaluator  | 200                 |                        | DRE                                    | #    | Rolling  | ling Log #    |                     | Session XXI- #1   |  |  |                      |  |  |
| Constable John Bercic, Vancouver PD Recorder/Witness           |                     |                        | 4651 07-11-04<br>Crash: ⊠ None         |      |  | 1-04          | -                   |   |  |  |                      |  |  |
| Sgt. Paul. Milne, New We                                       | estminister ]       | P.S.                   | ☐ Fatal                                |      | njury   Proj   |               | -                   | Case # 345789-07  |  |  |                      |  |  |
| Arrestee's Name (Last, First, Mi<br>Clark, Kenneth A.          | iddle)              |                        | Date of Birth Sex Race 5/24/84 M W     |      |  |               | PERSONAL PROPERTY.  | Arresting Officer (Name, ID#)                                     |  |  |                      |  |  |
| Date Examined / Time /Location                                 | 1                   |                        | Breath R                               |      |  | st Refused    |                     | Constable John Ferguson, RCMP #8890  Chemical Test: Urine ☐ Blood |  |  |                      |  |  |
| 11/05/07 2220 Vance  | ouver PD            | T                      | Results:                               | 0.00 | Ins  | trument #:    | 47451               |   | Test or te   | sts refused 🔲  | 11- VII. VII II      |  |  |
| Miranda Warning Given<br>Given By: Cst. Ferguson               | ☐ Yes               | Couple                 | of hot do                              |      | y? When?<br>5 PM   | Nothing       | OH I SECTION OF THE | een drinking?   | How much?  | Time of la   | ast drink?           |  |  |
|  | hen did you l       |                        |  |      | you sick or i  |               |                     |   | etic or epileptic?   |  |                      |  |  |
|  | ast night           | 6 hrs                  |  |      | Yes No   | I feel g      | great.              |   | No "No, are  |  |                      |  |  |
| Do you take insulin?  ☐ Yes ⊠ No                               |                     |                        | ou have any<br>Yes ⊠                   |      | sical defects?   |               |                     | Are you unde  | er the care of a do  | octor or dentist?  |                      |  |  |
| Are you taking any medication of                               |                     |                        | Attit                                  |      |  |               |                     | 1000  | Coordinatio  | n:   |                      |  |  |
|  | io drugs ma         |                        |  |      | us, coopera  |               |                     |   | Unsteady   | , relaxed  |                      |  |  |
| Speech: Loud, talkative  |                     | Breatl                 |  |      | marijuana  |               |                     | Face: Flushed,  | sweaty   |  |                      |  |  |
| Corrective Lenses: ☑ None ☐ Glasses ☐ Contacts, if s           |                     | □ Soft                 |  |      | ened Conjunc Bloodshot   | ☐ Water       |                     |   |  |  | Unequal              |  |  |
| Pupil Size:  |                     |                        |  |      | Vertical Nys   |               | -                   | Able to follow s  ☑ Yes   |  |  | ☑ Normal<br>☑ Droopy |  |  |
| Pulse and time   | HGN                 |                        | Left                                   | Eye  | Right Ey   | 'e            | C                   | onvergence  | 26/30  | ONE LEG ST   | TAND 24/30           |  |  |
| 1. <u>94</u> / <u>2212</u>                                     | Lack of Sm          | Control of the Control | 1                                      | No   | No   |               |                     | nivergence  |  | 1521 B   | 57191                |  |  |
| 2. 92 / 2227   | Maximum I           |                        |  | No   | No   |               | - 3                 | D) E  | )  | and a  | 7                    |  |  |
| 3. 92 / 2240   | Angle of Or         |                        | _ N                                    | one  | None   | 9             | Right e             | ve Left eve   |  | (R)  | $\Omega_{\odot}$     |  |  |
| Romberg Balance  | Walk and            | M M                    | М                                      | M    | Canno  | t keep baland | e <u>X</u>          | X   |  |  | ∪ (R)                |  |  |
| 3" 3" 3" 3"  |                     | 1 1                    | 1                                      | 1    | Starts   | too soon      |                     |   |  | _  | •                    |  |  |
| 00   | @@                  | 1000                   | (4) (a)                                | VE   |  | 00 0001       |                     | and a   | L R  |  |                      |  |  |
|  | - francis           | vetove                 | ~~~~~~~~~~~~~~~~~~~~~~~~~~~~~~~~~~~~~~ | -    | Stops  | walking       |                     | 1 <sup>st Nine</sup> 2 <sup>nd</sup> Nine ⊠ Sways while balan     |  |  |                      |  |  |
|  | diale               | to love                |  | 48   | TED .  | heel-toe      |                     | X   |  |  | balance (2/1)        |  |  |
|  |                     | M                      | M                                      | M    | Steps o  |               | X                   | XX XXX  |  | Hopping (0/0   |                      |  |  |
|  |                     |                        |  |      | - 57   |               | -                   |   |  | Puts foot dov  | wn (3/2)             |  |  |
| Circular Sway  | 1                   | aughing o              | during te                              | st   | Raises<br>Actual   | steps taken   |                     | x x2  |  | aughed during  | g the test           |  |  |
| Internal clock 43 estimated as 30 seconds                      | Describe            | Turn: Sto              | pped                                   |      | Canr   | ot do tes     |                     | lain): N/A  |  | f footwear: B  | Soots                |  |  |
| Draw lines to sp   | ots touched         | ì                      | PUPIL                                  | SIZI | COLUMN TO SERVICE SERV |               | rkness              |   | The state of the s | ea:  |                      |  |  |
|  |                     |                        | Left                                   | Eye  | 2.5 – 5<br>5.5   |               | $\frac{0-8.5}{9.0}$ | 5.0-4.  |  |  |                      |  |  |
| A 11   | 11                  | A                      |  |      | 3.5  |               | 7.0                 | 3.0-7.  | Oral cav   | ity:   |                      |  |  |
|  | ₹/ 4                | 157                    | Right                                  | Eye  | 5.5  |               | 9.0                 | 5.0-7.  | - 01   |  |                      |  |  |
| 0 N 5163   | 37                  | ^                      | -                                      | -    |  |               | REBO                | UND DILATIO   | ON I   | REACTION TO  | LICHT.               |  |  |
| 2) (1)   | _ P) Z              | †\                     |  |      |  |               |                     |   |  | Normal   | J. LIGHT.            |  |  |
| 1  | V                   | 3                      | P. War allow Mills                     |      | RIGH   | IT ARM        |                     |   | LEFT   | ARM  |                      |  |  |
| (5)  | 1                   | 8                      |  | Ę    | EE.  |               | ,                   | _   | . (  | 7  | €                    |  |  |
|  |                     | ~7                     |  |      |  |               | D                   |   | all The  | _  |                      |  |  |
| T  |                     |                        | 1                                      |      |  |               |                     |   | 100  | 1  |                      |  |  |
| Laughing and eyelid treme                                      | ors                 |                        |  |      |  | _             |                     |   |  |  | )                    |  |  |
| Blood pressure   | Tempe               |                        |  | 3    | E,   |               |                     |   | 3  | The same of the sa | <b>⇒</b>             |  |  |
| 154/106  | 98                  | .6                     | -                                      |      |  |               |                     | _   |  | 2  |                      |  |  |
| Muscle tone:  ☐ Normal ☐ Flaccid Comments:                     | [                   | Rigid                  |  |      |  |               |                     | Nothing obs   | served   |  |                      |  |  |
| What drugs or medications have "I told you, I don't do drugs." | you been usin       |                        | v much?                                |      |  |               | Time of             | 37,000  | ere were the drug<br>in't saying anyth   |  | on)                  |  |  |
| Date / Time of arrest:   | Time DRE            |                        | : Ev                                   |      | ion start time:  |               |                     | npletion time:  | Precinct/Stati   |  |                      |  |  |
| 11/05/07 2105  | 2150                |                        |  | 220  | D: 11  | 2350          | . (1)               |   |  |  |                      |  |  |
| Officer's Signature:   |                     |                        | DRE #                                  |      | Reviewed/a   | pproved by    | / date:             |   |  |  |                      |  |  |
|  | Rule Out<br>Medical | ☐ Alcohol              |  |      | 1.5  | CNS Stin      |                     | 12.00   | ciative Anesthetic   | ☐ Inha   |                      |  |  |
|  | Medicili            | L CHS D                | pressant                               |      |  | Hallucino     | Reu                 | ☐ Narco   | otic Analgesic   | ☐ Can  | inabis               |  |  |

#### DRUG INFLUENCE EVALUATION NARRATIVE

Suspect: Clark, Kenneth A.

- 1. **LOCATION:** The evaluation was conducted at the Vancouver Police Department.
- 2. WITNESSES: Sgt. Paul Milne of the New Westminster Police Services.
- **3. BREATH ALCOHOL TEST:** Clark's breath test was a 0.00%.
- 4. NOTIFICATION AND INTERVIEW OF THE ARRESTING OFFICER: Writer was contacted by radio and advised to meet Constable Ferguson at the Vancouver Police Department for a drug evaluation. Constable Ferguson advised he stopped Clark after observing him exit Highway 1A at a high rate of speed then fail to stop at a stop sign. The suspect seemed unconcerned about his driving and told Ferguson that he was "just having some fun." After performing poorly on the SFST's, Clark was arrested for DUI.
- 5. INITIAL OBSERVATION OF SUSPECT: Writer first observed the suspect in the interview room at V.P.D. He was laughing a lot and several times said, "This machine says I'm not drunk" He was having problems with his coordination and several times he bumped into the interview table. He had a noticeable reddening of the conjunctiva.
- **6. MEDICAL PROBLEMS AND TREATMENT:** None noted or stated.
- 7. **PSYCHOPHYSICAL TESTS:** Romberg Balance: Suspect had a circular sway of approximately 3" and estimated 30 seconds in 43 seconds. Walk & Turn: Suspect lost his balance twice during the instructions stage, missed heel to toe three times on the first nine steps. On the return nine steps he missed heel-to-toe four times and began laughing. He also used his arms for balance. One Leg Stand: Suspect put his foot down three times while standing on the left foot and twice while standing on the right foot. He also used his arms for balance on both and laughed while completing the test. Finger to Nose: The suspect missed the tip of his nose on four of the attempts and laughed while completing the test.
- 8. **CLINICAL INDICATORS:** Suspect had a Lack of Convergence and Rebound Dilation. His pupils were dilated and his pulse and blood pressure were above the normal ranges.
- 9. SIGNS OF INGESTION: The suspect had an odor of marijuana on his breath and clothes.
- 10. SUSPECT'S STATEMENTS: Suspect stated, "I smoke pot. What's the big deal?"
- 11. **DRE'S OPINION:** In my opinion Clark is under the influence of a Cannabis and unable to operate a vehicle safely.
- **12. TOXICOLOGICAL SAMPLE:** The suspect provided a blood sample.
- 13. MISCELLANEOUS: Rev. 03/08

|   |  | DR         | RUG IN                | FL     | UENC               | CE E               | VAI                   | LI              | JATION                      |                      |           |   |
|---|--|------------|-----------------------|--------|--------------------|--------------------|-----------------------|-----------------|-----------------------------|----------------------|-----------|---|
| Evaluator<br>Officer Robert Hayes, All                      | oany P.D.  |            | DRE # 6606            |        | Rolling<br>07-     | Log#               |                       |                 |                             | Sessio               | n X       | XI-#2                                     |
| Recorder/Witness Sr. Trooper Mike Iwai, O                   | regon State Poli   | ice        | Crash: ☐ Fatal ☐      |        |                    | perty              | C                     | Case # 07-99325 |                             |                      |           |   |
| Arrestee's Name (Last, First, M                             | iddle)   |            | Date of Bi            | rth    | Sex                | Race               |                       |                 | ting Officer (Nam           |                      | _         |   |
| Peltier, Charles E.  Date Examined / Time /Location         | 1  |            | 5/16/70<br>Breath Res | _      | M Tes              | t Refuse           |                       | r. 1            | Trooper Steve               | Webster,<br>Chemical |           | gon State Police #1055<br>Urine ⊠ Blood □ |
| 09/21/07 2325 Li  | nn Co. Jail  |            | Results: 0.           | 04     | Ins                | trument #          | _                     | 4               |                             |                      |           | refused                                   |
| Miranda Warning Given<br>Given By: Tpr. Webster             | process on the contract of the | hat hav    | e you eaten t         | oday?  |                    | What h<br>Beer     | ave you               | u be            |                             | How much<br>"Two"    | ?         | Time of last drink?<br>2 hours ago        |
|   | Vhen did you last sl   |            |                       |        | ou sick or in      |                    |                       |                 | Are you diabetic            |                      | c?        |   |
| Midnight/11:30 pm L  Do you take insulin?                   | ast night Abo  |            | ou have any           |        |                    | O I'm no           | t drunk               | k"              | ☐ Yes ☒ No                  |                      | doctor    | r or dentist?                             |
| ☐ Yes ☑ No "I don't tak                                     | e anything."   |            | Yes ⊠ No              | 0      | ii delects:        |                    |                       |                 | ☐ Yes ⊠ No                  | )                    | 7012 3000 | or definistr                              |
| Are you taking any medication of Yes ⊠ No "Nothing n        |  |            | Attitud               |        | anxious            | +                  |                       |                 |                             | Poor, d              |           | ented                                     |
| Speech: Slow, slurred                                       |  | Breath     | Odor: Alco            | holic  | beverage           | е                  |                       | Fa              | ace: Normal                 |                      |           |   |
| Corrective Lenses: ☐ None ☐ Glasses ☐ Contacts, if s        |  | oft        | Eyes:  R Norma        | l 🖾 E  | Bloodshot          | ☐ Wate             | ry                    | ×               | Blindness:<br>☑ None ☐ Left |                      |           | Tracking:<br>⊠ Equal □ Unequal            |
| Pupil Size: ⊠ Equal  ☐ Unequal (exp                         | lain)  |            |                       | V      | ertical Nys        |                    |                       | A               | Able to follow stim  Yes 1  |                      |           | Eyelids Normal  Droopy                    |
| Pulse and time  | HGN  |            | Left Ey               | /e     | Right Ey           |                    |                       | Con             | nvergence                   | 28/30                | (         | ONE LEG STAND 26/                         |
| 1. 104 / 2338   | Lack of Smooth   |            | 1,                    |        | Yes                | _ ,                |                       | -               | ilvergence                  |                      |           | Q4) (19)                                  |
| 2. <u>102</u> / <u>2345</u><br>3. <u>100</u> / <u>2358</u>  | Maximum Devia Angle of Onset   | ition      | No                    |        | No                 | - '                |                       | 二               |                             | 1                    |           | 17  |
| Romberg Balance   | Walk and Turn  | test       | I No                  | ne     | None               |                    | Righ                  | 2000            |                             | -                    | ſ         |   |
| 3" 3" 3" 3"   | S  | M          | M                     | 1      |                    | keep bala          | nce _                 | X               |                             | -                    |           |   |
| 00  | 000  | 0 5        | A DIN                 | GO     | Starts t           | oo soon            | -                     |                 |                             | L I                  | 3         |   |
| POP   | (C)(2)(2)(0)   | wha        | ক্ৰিছে                | toto   | Stops              | walking            | Г                     | 1st N           |                             |                      |           | ays while balancing (1/1                  |
|   | Litano   | M          |                       |        | Misses             | heel-toe           |                       | XX              |                             |                      |           | es arms to balance (2/1) opping (0/1)     |
|   |  | 171        | IVI                   | 5 IVI  | Steps o            | off line           |                       |                 |                             |                      |           | ts foot down (1/1)                        |
| Circular sway Eyelid tremors                                | Walked slow  | ly         | Leg trem              | ors    | Raises<br>Actual   | arms<br>steps take | , E                   | X               |                             | -                    |           | Leg tremors                               |
| Internal clock<br>35 estimated as 30 seconds                | Describe Tur<br>Lost balance, ste  |            | the sight             | 175.00 | Canr<br>N/A        | ot do t            | est (ex               | - 1             |                             |                      |           | ootwear:                                  |
| Draw lines to sp  |  | ppea to    | PUPIL S               | IZE    | Room li            |                    | Darkno                |                 | Direct                      | Nasal                |           | ts  |
|   |  |            | Left E                | ye     | 2.5 – 5.<br>6.5    | .0                 | $\frac{5.0 - 8}{8.0}$ |                 | 6.0                         | Clear                |           |   |
| B (C  | 1) 1   |            |                       |        | 0.5                |                    | 0.0                   |                 | 0.0                         | Oral c               |           |   |
|   | -4-  |            | Right I               | Eye    | 6.5                |                    | 8.0                   | )               | 6.0                         | Brov                 | vnish     | coating on tongue                         |
| 2 9 3   | 2. N   |            |                       |        |                    |                    | REB                   | OU              | IND DILATION  ☐ Yes         | No                   | REA       | ACTION TO LIGHT:                          |
| 1   | 13   |            |                       |        | RIGH               | IT AR              | И                     |                 |                             | LEI                  | FT A      |   |
|   |  |            |                       | E      | 7                  |                    | 7                     | _               |                             | (                    |           | 73  |
|   | 1 701  |            | 1                     |        | THE REAL PROPERTY. |                    | 1                     | À               |                             | 150                  |           |   |
| Eyelid treme  | ors  |            |                       |        |                    | _/                 |                       | 9               |                             | 1001                 | \         |   |
|   |  |            |                       |        |                    | _                  |                       | _               |                             |                      |           | $\sim$                                    |
| Blood pressure  | Temperatur   | e          | 1                     | €      |                    |                    |                       |                 |                             | _                    |           | 三島  |
| 148/100<br>Muscle tone:                                     | 98.4   |            | -                     |        |                    |                    |                       |                 |                             |                      |           | 9   |
| Normal ☐ Flaccid  | Rig  | gid        |                       |        |                    |                    |                       | N               | Nothing observe             | ed                   |           |   |
| What drugs or medications have<br>"Just a couple of beers." | you been using?  | How<br>N/A | v much?               |        |                    |                    | Time<br>N/A           | of              | use? Where<br>N/A           | were the d           | rugs us   | sed? (Location)                           |
| Date / Time of arrest: 09/21/07 2210                        | Time DRE was r<br>2250   | notified   | : Eval                |        | start time:        | 1000               | ation o               |                 | pletion time:               | Precinct/S           | tation:   |   |
| Officer's Signature:  | 1 2230   |            | DRE#                  |        | Reviewed/a         |                    |                       |                 |                             |                      |           |   |
| Opinion of Evaluator:                                       | Rule Out 🛛   | Alcohol    | 6606                  |        | -                  | CNS St             | mulant                | -               | ☐ Dissociat                 | tive Anesthet        | tic       | ☐ Inhalant                                |
|   | All the second s |            | epressant             |        |                    | ☐ Halluci          |                       |                 | ☐ Narcotic                  |                      |           | ☐ Cannabis                                |

#### DRUG INFLUENCE EVALUATION NARRATIVE

Suspect: Peltier, Charles E.

- 1. LOCATION: The evaluation was conducted in the interview room at the Linn County Jail.
- **2. WITNESSES:** The evaluation was witnessed and recorded by Senior Trooper Mike Iwai of the Oregon State Police.
- **3. BREATH ALCOHOL TEST:** Peltier's breath test was a 0.04%.
- 4. NOTIFICATION AND INTERVIEW OF THE ARRESTING OFFICER: Writer was dispatched to contact Sr. Trooper Webster at the Linn County Jail for a drug evaluation. Senior Trooper Webster advised he had arrested Peltier for DUI after he attempted to elude officers on I-5 south of Salem. The suspect was detained with the use of spike strips. The suspect was disoriented and had poor balance and coordination. After performing poorly on the SFST's, he was arrested for DUI.
- 5. INITIAL OBSERVATION OF SUSPECT: Writer first observed the suspect in the interview room at the jail. He seemed impatient and anxious. He had poor coordination and balance and his speech was slow and slurred.
- **6. MEDICAL PROBLEMS AND TREATMENT:** None noted or stated.
- 7. PSYCHOPHYSICAL TESTS: Romberg Balance: Suspect had an approximate 3" circular sway and estimated 30 seconds in 35 seconds. Walk & Turn: Suspect lost his balance during the instructions stage, missed heel to toe three times on the first nine steps and twice on the second nine steps. He stopped twice while walking and raised his arms for balance. One Leg Stand: Suspect swayed while balancing, used his arms for balance, put his foot down once, hopped once and had leg tremors. Finger to Nose: Suspect missed the tip of his nose on four of the six attempts and exhibited eyelid tremors.
- 8. **CLINICAL INDICATORS:** Suspect had a Lack of Convergence. His pupils were dilated in room light and direct light. His pulse and blood pressure were above the normal ranges.
- **9. SIGNS OF INGESTION:** The suspect had a brownish coloration on his tongue.
- **10. SUSPECT'S STATEMENTS:** Suspect admitted drinking "two beers" and laughed when asked about smoking marijuana.
- 11. **DRE'S OPINION:** In my opinion Peltier is under the influence of ETOH (Alcohol) and Cannabis and unable to operate a vehicle safely.
- **12. TOXICOLOGICAL SAMPLE:** The suspect provided a urine sample.
- 13. MISCELLANEOUS:

Rev. 03/08

|  |                               | DF           | RUG IN                | IFLU       | JENC                | E EV               | AL                | UATION   |                  |   |  |  |  |
|--|-------------------------------|--------------|-----------------------|------------|---------------------|--------------------|-------------------|--|------------------|---|--|--|--|
| Evaluator  | - II                          |              | DRE#                  |            | Rolling L           | og#                |                   |  | SAV SAV          | NAME III                                    |  |  |  |
| Officer Ed Harris, Seattle                           | Police Depa                   | irtment      | 009532<br>Crash:      | None None  | 07-03               | 34                 | C                 | Session XXI-#3 Case # 07-776165  |                  |   |  |  |  |
| Sgt. Robert Sharpe, Wash                             | nington State                 | Patrol       | ☐ Fatal ☐             | Injury     | V Prope             |                    |                   |  |                  |   |  |  |  |
| Arrestee's Name (Last, First, M<br>Wright, James B.  | fiddle)                       |              | Date of Bi<br>10/20/8 |            | Sex<br>W            | Race               |                   | Arresting Officer (Name, ID#)  |                  |   |  |  |  |
| Date Examined / Time /Locatio                        | n                             |              | Breath Res            |            |                     | M<br>Refused [     |                   | Officer Jon Huber, Seattle Police Department #7688    Chemical Test: Urine □ Blood ⊠ |                  |   |  |  |  |
| 08/17/07 2130 Seattle                                | PD West Pr                    | ecinct       | Results: 0.           |            |                     | iment #: 4         |                   |  |                  |   |  |  |  |
| Miranda Warning Given                                | ⊠ Yes                         | What hav     | e you eaten t         | today? \   |                     |                    |                   | een drinking?  | How much?        | Time of last drink?                         |  |  |  |
| Given By: Ofc. Huber Time now/ Actual                | □ No                          |              | e of burger           |            |                     |                    | g, I de           | on't drink."   |                  | N/A   |  |  |  |
|  | When did you la<br>Last night | st sleep? Ho |                       |            | sick or inju        |                    | . "               | Are you diabe  ☐ Yes ☑   |                  | 27  |  |  |  |
| Do you take insulin?                                 | oust ingit                    |              | ou have any           |            |                     | icei iiii          | С.                |  |                  | doctor or dentist?                          |  |  |  |
| ☐ Yes  ☐ No  |                               |              | Yes ⊠ N               | 0          |                     |                    |                   | ☐ Yes ⊠ N  |                  |   |  |  |  |
| Are you taking any medication  ☐ Yes ⋈ No            | or drugs?                     |              | Attitud               |            | C                   |                    |                   |  | Coordinat        |   |  |  |  |
| Speech: Slow and deliberate                          | 3                             | Brooth       | Odor: Odor            | ced, car   |                     |                    | Τ,                | Face: Normal   | Unstead          | ly  |  |  |  |
|  |                               | Dicati       |                       |            |                     |                    |                   |  |                  |   |  |  |  |
| Corrective Lenses: ☐ None ☐ Glasses ☐ Contacts, if s |                               | 4.2 F        | Eyes: ⊠ R             | leddened   | Conjunctive Codshot | ⁄a<br>□ Waterv     |                   | Blindness:<br>⊠ None □ Left  | □ Right          | Tracking:  ☑ Equal ☐ Unequal                |  |  |  |
| Pupil Size: Equal                                    | O LI HAID                     | _ 301        |                       |            | rtical Nysta        |                    | _                 | Able to follow st  |                  | Eyelids Normal                              |  |  |  |
| ☐ Unequal (exp                                       |                               |              |                       |            | ☐ Yes 🔯             |                    |                   | ⊠ Yes □  |                  | ☐ Droopy                                    |  |  |  |
| Pulse and time                                       | HGN                           |              | Left Ey               | ye         | Right Eye           |                    | C                 | onvergence   | 23               | ONE LEG STAND 25                            |  |  |  |
| 1. <u>94</u> / <u>2140</u>                           | Lack of Smo                   |              | No                    | 0          | No                  |                    |                   | Alvergence   |                  | 16/19\ (18)                                 |  |  |  |
| 2. 92 / 2152   | Maximum D                     |              | No                    |            | No                  | 1                  |                   |  | )                | 9   |  |  |  |
| 3. 92 / 2215<br>Romberg Balance                      | Angle of On<br>Walk and 7     |              | No                    | ne         | None                |                    | Right ev          | ve Left eve  |                  | $\mathbb{Q}^{\mathbb{R}}$                   |  |  |  |
| Romoerg Balance                                      | waik and i                    | urii test    |                       |            | Cannot ke           | eep balance        | _X                |  |                  |   |  |  |  |
| 2" 2" 2" 2"  | M M                           | MMI          | MMM                   | ММ         | Starts too          | soon               | X                 |  |                  | _   |  |  |  |
|  | (0)                           | 1000         | 4 (0 N                | 1=10       | ,                   |                    | lu J              | Nine 2 <sup>nd</sup> Nin   | L R              |   |  |  |  |
| I Y Y  | G-A-G-A                       | تربع الم     |                       | -          | Stops wal           | lking              |                   | I IVII   |                  | Sways while balancing (1/1)                 |  |  |  |
|  | (DEED)                        | A WO         | E COLOR               | PO         | Misses he           | el-toe             | VV                | XXX X-9  |                  | Uses arms to balance (2/1)<br>Hopping (0/0) |  |  |  |
|  | \ M                           | и м          | M                     | М          | Steps off           | line               | AA                | AAA A-9  |                  | Puts foot down (1/1)                        |  |  |  |
| / /\   |                               |              | .,,                   |            | Raises arr          | ms                 |                   | х х  |                  |   |  |  |  |
| Circular sway  |                               |              |                       |            | Actual ste          | ps taken           |                   | 9 9  |                  | Counted slowly                              |  |  |  |
| Internal clock<br>38 estimated as 30 seconds         | Describe 7                    | Turn: Spui   | n around              |            | Cannot              | t do test          | -                 | lain): N/A   | Type             | of footwear: Flip flops                     |  |  |  |
| Draw lines to sp                                     | ots touched                   |              | PUPIL S               | IZE :      | Room ligh           |                    | rkness            |  | Nasal a          | rea:  |  |  |  |
|  |                               |              | Left E                | ve         | 2.5 - 5.0           |                    | -8.5              | 2.0 - 4.5  |                  |   |  |  |  |
| A 11   | 11                            |              | 200,00                | ,-         | 6.0                 | 1 '                | 7.5               | 5.0-7.0  | Oral car         | vitv:                                       |  |  |  |
|  | )) <del>4</del>               | 2            | Right E               | Lye        | 6.0                 | 1 7                | 7.5               | 5.0-7.0  |                  | coating on tongue                           |  |  |  |
| N= :   | 3/2                           |              |                       |            | 0.0                 | '                  |                   | 3.0-7.0  | <b>'</b>         | T.  |  |  |  |
| 370 3110   | S KL/                         | \            |                       |            |                     | R                  | REBOU             | JND DILATIO  | 521              | REACTION TO LIGHT:                          |  |  |  |
|  | V 4                           | 7            |                       |            | DICHT               | 1775               |                   | ⊠ Yes □  |                  | Normal                                      |  |  |  |
| 4)   | 1/3                           | 1            |                       |            | RIGHT               | ARW                |                   |  | LEF              | T ARM                                       |  |  |  |
|  | 1                             | 7            |                       | E          |                     |                    | ,                 | _  |                  | 7   |  |  |  |
| (5)  | 1 7                           | 37           |                       |            |                     |                    | _                 |  |                  |   |  |  |  |
|  |                               |              |                       |            |                     | زمر                | N/S               | E.   | Wit .            | _   |  |  |  |
| Eyelid tremo   | ors                           |              |                       |            |                     |                    | _                 |  |                  |   |  |  |  |
|  |                               |              |                       | (          |                     |                    |                   | 44   |                  | $\sim$                                      |  |  |  |
| Blood pressure                                       | Tempera                       | iture        |                       | =          |                     |                    |                   |  |                  | 局   |  |  |  |
| 140/96   | 98.                           | 8            |                       | -          |                     |                    |                   |  |                  | 2   |  |  |  |
| Muscle tone:  ☑ Normal ☐ Flaccid  Comments:          |                               | Rigid        |                       |            |                     |                    |                   | Nothing obse   | rved             |   |  |  |  |
| What drugs or medications have<br>"Nothing man."     |                               | N/A          | much?                 |            |                     |                    | ime of<br>didn't. | 1000   | re were the dru  | ngs used? (Location)                        |  |  |  |
| Date / Time of arrest:                               | Time DRE w                    | as notified: | -                     | uation sta | art time:           | Evaluation         |                   | pletion time:  | Precinct/Stat    | tion:                                       |  |  |  |
| Officer's Signature:                                 | 2045                          |              | DRE#                  |            | viewed/appr         | 2240<br>roved by / | date:             |  |                  |   |  |  |  |
|  | Rule Out                      | Alcohol      | 9532                  |            | 200 E               | CNS Stimu          |                   |  | ative Anesthetic |   |  |  |  |
|  | Medical                       | CNS De       | pressant              |            |                     | Hallucinoge        | en                | ∐ Narcoti  | e Analgesie      | □ Cannabis                                  |  |  |  |

#### DRUG INFLUENCE EVALUATION NARRATIVE

Suspect: Wright, James B.

- 1. LOCATION: The evaluation was conducted at the West Precinct of the Seattle P.D.
- 2. WITNESSES: Sergeant Robert Sharpe, Washington State Patrol.
- **3. BREATH ALCOHOL TEST:** Wright's breath test was a 0.00%.
- 4. NOTIFICATION AND INTERVIEW OF THE ARRESTING OFFICER: Writer was on duty at the West Precinct when contacted by Officer Jon Huber requesting a drug evaluation. Officer Huber advised he arrested Wright after his vehicle struck another vehicle on Highway 99 north of Seattle. There was an odor of marijuana coming from the suspect's vehicle. He had poor balance and coordination and was unable to perform the SFST's as directed. A small pipe containing marijuana residue was located in the suspect's vehicle.
- 5. INITIAL OBSERVATION OF SUSPECT: Writer first observed the suspect in the interview room at the jail. He was very relaxed and carefree acting. He had poor coordination and balance and his speech was slow and deliberate.
- **6. MEDICAL PROBLEMS AND TREATMENT:** None noted or stated.
- 7. PSYCHOPHYSICAL TESTS: Romberg Balance: Suspect had an approximate 2" circular sway and estimated 30 seconds in 38 seconds. Walk & Turn: Suspect lost his balance during the instructions stage, started walking too soon, raised his arms for balance and failed to touch heel to toe five times on the first nine steps and on all his steps during the second nine steps. One Leg Stand: Suspect swayed while balancing, used his arms for balance and put his foot down twice while standing on the left foot and once while standing on the right foot. Finger to Nose: Suspect missed the tip of his nose on three of the six attempts and exhibited eyelid tremors.
- 8. **CLINICAL INDICATORS:** Suspect had a lack of convergence. His pupils were dilated in room light and direct light. He also had rebound dilation. His pulse and blood pressure were above the normal ranges.
- **9. SIGNS OF INGESTION:** The suspect had a green coating on his tongue.
- 10. SUSPECT'S STATEMENTS: Suspect denied using drugs.
- 11. **DRE'S OPINION:** In my opinion Wright is under the influence of Cannabis and unable to operate a vehicle safely.
- **12. TOXICOLOGICAL SAMPLE:** The suspect provided a blood sample.
- 13. MISCELLANEOUS: The suspect was also charged with possession of marijuana.

# ${\bf SESSION~XXII}$ OVERVIEW OF SIGNS AND SYMPTOMS

# SESSION XXII OVERVIEW OF SIGNS AND SYMPTOMS

Upon successfully completing this session the student will be able to:

- Describe the possible effects that may be observed in each major indicator of drug impairment.
- Identify the effects that will most likely be observed with subjects under the influence of each drug category.

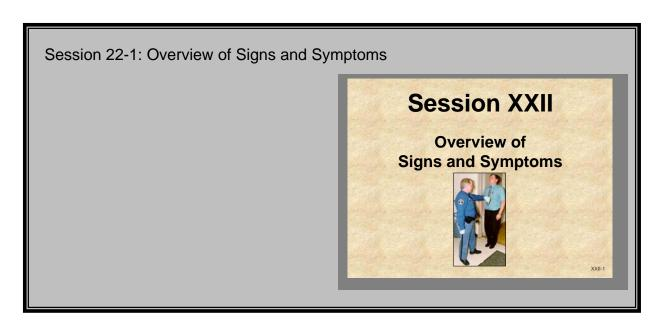
# **CONTENT SEGMENTS**

- A. The Major Indicators and their Possible Effects
- B. Effects Associated with the Drug Categories

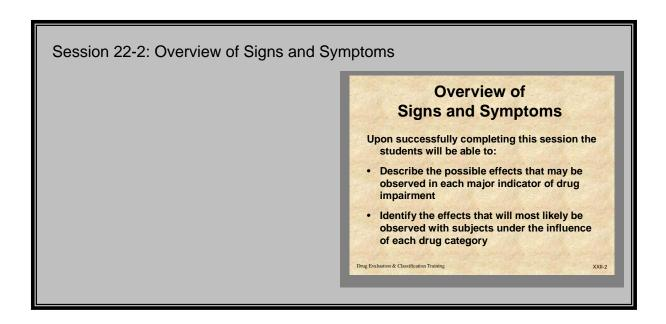
#### **LEARNING ACTIVITIES**

- Instructor-Led Presentations
- Interactive Discussions

# I. OVERVIEW OF SIGNS AND SYMPTOMS



| RIOR TO T<br>HE DRY E |                     |         |        |        | W TH | HE FOLL | OWING | MATRIX ( |
|-----------------------|---------------------|---------|--------|--------|------|---------|-------|----------|
|                       | POSSIBLE<br>EFFECTS | DEPRESS | STIMUL | HALLUC | D/A  | NARCOT  | INHAL | CANNABIS |
| HGN                   |                     |         |        |        |      |         |       |          |
| VGN                   |                     |         |        |        |      |         |       |          |
| LACK<br>CONV          |                     |         |        |        |      |         |       |          |
| PUPIL<br>SIZE         |                     |         |        |        |      |         |       |          |
| REACT<br>LIGHT        |                     |         |        |        |      |         |       |          |
| PULSE<br>RATE         |                     |         |        |        |      |         |       |          |
| BLOOD<br>PRESS        |                     |         |        |        |      |         |       |          |
| TEMP                  |                     |         |        |        |      |         |       |          |
| MUSCLE<br>TONE        |                     |         |        |        |      |         |       |          |



Briefly review the objectives, content and activities of this session.

# A. The Major Indicators and their Possible Effects

# Major Indicators of Drug Impairment

The major indicators of drug impairment are (point to the major indicators on the matrix):

- Horizontal Gaze Nystagmus
- Vertical Gaze Nystagmus
- Lack of Convergence
- Pupil Size
- Reaction to Light
- Pulse Rate
- Blood Pressure
- Body Temperature
- Muscle Tone

Point out that the first five major indicators concern the eyes and that three of the last four major indicators concern the vital signs.

Announce to the students: "we will now review all of the possible effects that we might observe with each major indicator."

#### Possible Effects: HGN

Possible effects that might be observed with **Nystagmus**. With Horizontal Gaze Nystagmus, there are only two possible effects that might be observed.

- Either HGN will be **present**;
- Or it will be none.

Under the "Possible Effects" column of the matrix, opposite "HGN," write:

# PRESENT OR NONE

Point out that there is no drug that stops Horizontal Gaze Nystagmus. Some drugs cause HGN to be present, others do not; but there is no drug that "cures" HGN.

# Possible Effects: VGN

Ask students: What are the possible effects we might observe with Vertical Gaze Nystagmus?

With Vertical Gaze Nystagmus, there are also only two possible effects.

- Either it will be **present**;
- Or it will be **none**.

Opposite "VGN," write:

# PRESENT OR NONE

#### Possible Effects: LOC

Ask students: What effects might we observe with Lack of Convergence?

For Lack of Convergence, there are also only two possible effects.

- Either Lack of Convergence will be **present**;
- Or it will be none.

Opposite "Lack Conv," write

# PRESENT OR NONE

Point out that, when we say that "Lack of Convergence is present," we mean that the eyes are unable to converge or cross properly.

Just as with Nystagmus, there is no drug that "cures" Lack of Convergence.

# Possible Effects: Pupil Size

Now ask students: What effects might we observe with Pupil Size?

For **Pupil Size**, there are three possible effects that might be seen.

- The pupils might be **normal** of size;
- Or, the pupils might be **dilated**;
- Or, they might be **constricted**.

Opposite "Pupil Size," write:

NORMAL
OR
DILATED
OR
CONSTRICTED

# Possible Effects: Reaction to Light

Ask students: What effects might we observe with the pupils' reaction to light?

There are a number of effects that might be observed in the pupils' **Reaction to Light**.

- The pupils might react in a **normal** manner, i.e. by constricting somewhat in one second or less.
- Or, the pupils might react **slow**, i.e. by constricting somewhat, but requiring more than one second to do so.

Opposite "React Light," write:

NORMAL
OR
SLOW
OR
LITTLE TO NONE VISIBLE

Point out that we should not report that the "pupils did not react at all," but rather we should report "no visible reaction."

In some instances, you may observe very little, or no visible reaction to light. If there is a visible reaction of the pupils, it is possible that Rebound Dilation was seen.

Possible Effects: Vital Signs

For each of the Vital Signs, there are three possible effects.

- The pulse rate, or blood pressure, or body temperature could be **NORMAL**.
- Or, it could be **UP**;
- Or, it could be **DOWN**.

Opposite "Pulse Rate," write:

NORMAL OR UP OR DOWN

Write exactly the same things opposite "Blood Press" and "Body Temp."

#### Possible Effects: Muscle Tone

Ask students: What effects might we observe with muscle tone?

For **Muscle Tone**, there are three possible effects that might be seen.

- Normal
- Flaccid
- Rigid

Opposite "Muscle Tone," write:

NORMAL OR FLACCID OR RIGID

Solicit students' comments and questions about the possible effects of the eight major indicators.

#### B. Effects Associated with the Drug Categories

# CNS Depressants

Ask for a student to volunteer to state the major effects that usually will be seen in a suspect under the influence of a **CNS Depressant**. Correct the students' statements, as necessary, and **write** the correct effects on the matrix, under the Depressant column.

- HGN: present
- VGN: **present** (i.e. at high doses for that individual)

- Lack of Convergence: **present**
- Pupil Size: normal except Soma, Quaaludes (Methaqualone) and some antidepressants usually dilate pupils.
- Reaction to Light: slow
- Pulse Rate: **down** <u>except</u> Quaaludes (Methaqualone), ETOH and some antidepressants may **elevate**.
- Blood Pressure: down
- Body Temperature: **normal**
- Muscle Tone: **flaccid**

Emphasize that these are the usual major effects that will be observed with CNS Depressants, but we cannot always be certain that all of these effects will be seen.

Thank the "volunteer" student for their help.

#### CNS Stimulants

Pick another volunteer to state the usual major effects of **CNS Stimulants**. Correct the student's statements as necessary, and **write** the correct effects under the "Stimul" column.

- HGN: none
- VGN: none
- Lack of Convergence: **none**
- Pupil Size: **dilated**
- Reaction to Light: **slow**
- Pulse Rate: **up**
- Blood Pressure: **up**
- Body Temperature: **up**
- Muscle Tone: rigid

Emphasize that these are the effects **usually** seen with CNS Stimulants, but we can't guarantee that all of these effects will be observed in each and every case.

Thank the "volunteer" student for his or her help.

# **Hallucinogens**

Select another volunteer to help with identifying the usual major effect of **Hallucinogens**.

HGN: none

VGN: none

• Lack of Convergence: **none** 

• Pupil Size: **dilated** 

• Reaction to Light: **normal**, certain psychedelic amphetamines may cause slowing.

• Pulse Rate: **up** 

• Blood Pressure: **up** 

• Body Temperature: **up** 

• Muscle Tone: rigid

Point out that "Reaction to Light" is the only major indicator that distinguishes Hallucinogens from CNS Stimulants, and "Reaction to Light" is a relatively subtle clue. For this reason, it can be very difficult to differentiate between these two categories.

Thank the "volunteer" for their help with Hallucinogens.

#### Dissociative Anesthetics

Pick another volunteer to help with **Dissociative Anesthetics**.

• HGN: present

 VGN: present (i.e. at high doses; however, it is more common to see Vertical Gaze Nystagmus in someone under the influence of a Dissociative Anesthetic)

• Lack of Convergence: **present** 

• Pupil Size: **normal** 

• Reaction to Light: **normal** 

• Pulse Rate: **up** 

• Blood Pressure: **up** 

Body Temperature: up

• Muscle Tone: rigid

#### Narcotic Analgesics

Select another volunteer to help with Narcotic Analgesics.

• HGN: none

• VGN: none

• Lack of Convergence: **none** 

• Pupil Size: constricted

• Reaction to Light: little to none visible

• Pulse Rate: down

Blood Pressure: down

• Body Temperature: **down** 

Muscle Tone: flaccid

Thank the "volunteer" for their help with Narcotic Analgesics.

# $\underline{Inhalants}$

Select another volunteer to help with **Inhalants**. Remind the volunteer that, with Inhalants, many of the effects noted on the major indicators will depend upon the specific substance inhaled.

HGN: present

• VGN: **present** (high dose for that individual)

• Lack of Convergence: **present** 

• Pupil Size: normal but may be dilated

• Reaction to Light: slow

- Pulse Rate: **up**
- Blood Pressure: **up/down** (the Volatile Solvents and the Aerosols usually cause blood pressure to be above normal; but the Anesthetic Gases can cause blood pressure to be below normal, even though they elevate the pulse rate)
- Body Temperature: up/down/normal
- Muscle Tone: normal or flaccid

#### $\underline{Cannabis}$

Select another volunteer to help with Cannabis.

• HGN: none

• VGN: none

• Lack of Convergence: **present** 

• Pupil Size: dilated or possibly normal

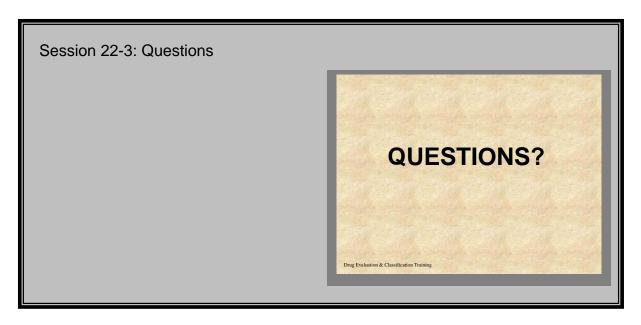
• Reaction to Light: **normal** 

• Pulse Rate: **up** 

• Blood Pressure: **up** 

Body Temperature: normal

Thank the "volunteer" for their help with Cannabis.



Solicit students' comments or questions about the drug categories.

# Drug Symptomatology Sources

Refer students to the addendum at the end of this session; there is a small portion of the available scientific literature dealing with drug influence symptomatology. The sources are considered to be reliable sources of drug symptomatology.

Note: Literature on LOC was approved for addition into the addendum by the IACP Technical Advisory Panel (TAP), November 2008.

Stress that not all symptoms associated with a drug category will be observed in all subjects in all cases. The excerpts from the references are consistent with DRE instruction and experience.

# COMPARISON OF DRE SYMPTOMATOLOGY WITH CROSS SECTION OF DRUG SYMPTOMATOLOGY SOURCES

#### **CNS DEPRESSANTS:**

DRE Symptomatology:

Nystagmus decreased pulse decreased blood pressure uncoordinated

disoriented sluggish

thick slurred speech drunk-like appearance

<u>The Pharmacological Basis of Therapeutics</u>, Seventh Edition, Gilman, A.; Goodman, I.; MacMillan Publishing Co. 1985, Barbiturates, pages 546-547:

Nystagmus Strabismus

difficulty in visual accommodation

vertigo ataxia gait positive Romberg sign Hypotonia Dysmetria Diplopia

sluggishness difficulty in thinking slowness, slurring of speech poor comprehension poor memory faulty judgement

emotional lability

<u>A Primer of Drug Action</u>, Julien, Robert M. W.H. Freeman and Company, New York, 8 Ed. 1997.

<u>Drug and Alcohol Abuse, A Clinical Guide to Diagnosis and Treatment,</u> (3rd Ed., Schuckit, M.D., Mark A. Plenum Medical Book Co, New York 1989, p.19.

<u>Encyclopedia of Drug Abuse</u>, O'Brien, Robert; Cohen, Sydney. M.D. Facts on File, INC New York (1984), page 36: barbiturates effects like alcohol (staggering, poor motor control).

<u>Drug Abuse and Dependence</u>, Grinspoon, Lester, MD; Bakalar, James B., Harvard Medical School Mental Health Review No. 1 (1990), page 11: sedative hypnotics same as alcohol and other depressants

<u>Drugs of Abuse</u>, Giannini, A. James, M.D.; Slaby, Andrew E. M.D., Ph.D. Medical Economics Books, Oradell, New Jersey (1989), page 72: Benzodiazepines same as barbiturate effects; pages 247; 292): Barbiturates:

Nystagmus depressed pulse

depressed blood pressure diminished concentration incoordination decreased reaction time

Manual of Drug and Alcohol Abuse, Guidelines for Teaching in Medical and Health Institutions, ed Arif, Awni. M.D., Westermeyer, Joseph, M.D.. Ph.D..D Plenum Medical Book Company, New York (1988), p. 135.

<u>Diagnostic and Statistical Manual of Mental Disorders</u> (Third Ed, Revised), American Psychiatric Association (1987), p. 159

Maladaptive behavioral changes, e.g., disinhibition of sexual or aggressive impulses, mood lability, impaired judgment, impaired social or occupational functioning.

slurred speech incoordination

unsteady gait impairment in attention or memory

#### **CNS STIMULANTS:**

DRE Symptomatology:

dilated pupils increased pulse rate increased temperature increased blood pressure

body tremors restlessness excited euphoric

talkative exaggerated reflexes anxiety grinding teeth redness to nasal area runny nose insomnia

increased alertness

The Pharmacological Basis of Therapeutics, Seventh Edition,

Gilman, A.; Goodman, I.; MacMillan Publishing Co. 1985, Cocaine 551-554

Medical Toxicology-Diagnosis and Treatment of Human Poisoning, Ellenhorn, Matthew J., Barceloux, Donald G. Elsevier Science Pub. Co. 1988, Amphetamines, Page 634:

Mild influence:

Mydriasis hyperreflexia restlessness talkativeness irritability insomnia tremor flushing Diaphoresis combativeness nausea vomiting

pallor dry mucous membranes

Moderate:

hyperactivity confusion hypertension Tachypnea

Tachycardia premature ventricular contraction

chest discomfort vomiting

abdominal pain Profuser Diaphoresis

mild temperature

elevation impulsivity repetitive behavior hallucinations

panic reactions

Serious:

delirium marked Hypertension/Tachycardia

Hyperreflexia convulsions

Hypotension coma

Cocaine, page 650-659

Early Stimulation:

euphoria Garrulity
excitement apprehension
irritable behavior Mydriasis
sudden headache nausea
vomiting dizziness
twitching of small muscles tics

tremor jerks

Cocaine Psychosis hallucinations

elevation of pulse increased respiration

Advanced:

convulsions Hyperreflexia

decreased consciousness increased pulse and blood pressure

Later Stages:

Hypotension Hypothermia

Dyspnea et al

<u>A Primer of Drug Action</u>, Julien, Robert M. W.H. Freeman and Company, New York, 1992, pages 120-123: Amphetamines and cocaine (CNSS):

dilation of pupils increased blood pressure

slight tremor restlessness

agitation possibly hallucinations

<u>Drug and Alcohol Abuse, A Clinical Guide to Diagnosis and Treatment,</u> (3rd Ed., Schuckit, M.D., Mark A. Plenum Medical Book Co, New York 1989, page 99: CNSS cause:

dilation of pupils rapid heart rate elevation of blood pressure tremor in hands increased body temperature restlessness

Encyclopedia of Drug Abuse, O'Brien, Robert; Cohen, Sydney. M.D. Facts on File, INC New York (1984), pages 25, 121: Amphetamine:

dilation of pupils increase heart rate

blood pressure flushing teeth grinding dry mouth

tremors lack of coordination

pages 64, 100, 121:

dilation of pupils increased heartbeat increased temperature similar to Amphetamine

<u>Drug Abuse and Dependence</u>, Grinspoon, Lester, MD; Bakalar, James B., Harvard Medical School Mental Health Review No. 1 (1990), pages 8 and 10 Cocaine and Amphetamine:

dilated pupils increased pulse increased blood pressure vasoconstriction

agitation tremors increased temperature

<u>Drugs of Abuse</u>, Giannini, A. James, M.D.; Slaby, Andrew E. M.D., Ph.D. Medical Economics Books, Oradell, New Jersey(1989), page 29 Amphetamines:

pupil dilation (Mydriasis) increased pulse rate

elevated blood pressure hyperactive talkative irritable restless Anorexia tremors urinary retention

teeth grinding (Bruxism) fidgety, jerky, random motions

illogical, loose thoughts

Page 295: Cocaine:

dilated pupils Tachycardia increased blood pressure vasoconstriction

Hyperpyrexia

Manual of Drug and Alcohol Abuse, Guidelines for Teaching in Medical and Health Institutions, ed Arif, Awni. M.D., Westermeyer, Joseph, M.D.. Ph.D..D Plenum Medical Book Company, New York (1988) page 142: Amphetamine:

increased pulse possibly increased temperature general increase in psychomotor activity

increased blood pressure increased wakefulness

page 145: Cocaine

Mydriasis (dilated pupils); may cause psychosis

euphoria agitation

<u>Diagnostic and Statistical Manual of Mental Disorders</u> (Third Ed, Revised), American Psychiatric Association (1987), p. 142.

#### **COCAINE:**

Maladaptive behavioral changes, e.g., euphoria, fighting, grandiosity, hyper-vigilance, psychomotor agitation, impaired judgment, impaired social or occupational functioning.

pupillary dilation Tachycardia

elevated blood pressure perspiration or chills

nausea or vomiting visual or tactile hallucinations

#### AMPHETAMINE:

Maladaptive behavioral changes, e.g., fighting, grandiosity, hyper-vigilance, psychomotor agitation, impaired judgment, impaired social or occupational functioning.

pupillary dilation Tachycardia

elevated blood pressure perspiration or chills

nausea or vomiting

#### HALLUCINOGENS:

DRE Symptomatology:

dilated pupils increased pulse rate increased blood pressure increased temperature

dazed appearancebody tremorsSynesthesiahallucinationsparanoiauncoordinatednauseadisorienteddifficulty in speechperspiring

poor perception of time/distance

<u>The Pharmacological Basis of Therapeutics</u>, Seventh Edition, Gilman, A.; Goodman, I.; MacMillan Publishing Co. 1985, LSD and Related Drugs, page 564

pupillary dilation increased blood pressure

Tachycardia Hyperreflexia

tremor nausea

Piloerection muscular weakness increased body temperature hallucinations
Hyper vigilance Synesthesia

loss of boundaries

Medical Toxicology-Diagnosis and Treatment of Human Poisoning, Ellenhorn, Matthew J., Barceloux, Donald G. Elsevier Science Pub. Co. 1988, LSD, pages 667-669:

pupillary dilation increased heart rate

increased body temperature Piloerection weakness tremor Hyperreflexia Ataxia

hallucinations depersonalization poor judgment mood swings

A Primer of Drug Action, Julien, Robert M.; W. H. Freeman and Company, New York, 1992

<u>Drug and Alcohol Abuse, A Clinical Guide to Diagnosis and Treatment,</u> (3rd Ed.), Schuckit, M.D., Mark A. Plenum Medical Book Co, New York 1989 page 160:

dilated pupils increased blood pressure faltered body images increased awareness

sensory input fine tremor

flushed face increased body temperature

Encyclopedia of Drug Abuse, O'Brien, Robert; Cohen, Sydney. M.D. Facts on File, Inc New York (1984), pages 100; 115 120, 153): Hallucinogens:

dilated pupils increased heart rate increased blood pressure increased temperature loss of appetite

profuse perspiration

hallucinations

Drug Abuse and Dependence, Grinspoon, Lester, MD; Bakalar, James B., Harvard Medical School Mental Health Review No. 1 (1990)

Drugs of Abuse, Giannini, A. James, M.D.; Slaby, Andrew E. M.D., Ph.D. Medical Economics Books, Oradell, New Jersey (1989), page 218: LSD:

Ataxia high blood pressure incoordination Hyperreflexia

Tachycardia

Manual of Drug and Alcohol Abuse, Guidelines for Teaching in Medical and Health Institutions, ed Arif, Awni. M.D., Westermeyer, Plenum Medical Book Company, New York (1988)

Diagnostic and Statistical Manual of Mental Disorders (Third Ed, Revised), American Psychiatric Association (1987), p. 145.

Maladaptive behavioral changes, e.g., marked anxiety or depression, ideas of reference, fear of losing one's mind, paranoid ideation, impaired judgment, impaired social or occupational functioning.

Perceptual changes occurring in a state of full wakefulness and alertness, e.g., subjective intensification of perceptions, depersonalization, derealization, illusions, hallucinations, Synesthesia

pupillary dilation Tachycardia palpitations sweating blurring of vision tremors

incoordination

#### DISSOCIATIVE ANESTHETICS (PHENCYCLIDINE)

DRE Symptomatology:

Nystagmus increased pulse

increased blood pressure increased temperature perspiring warm to the touch

blank stare early onset of nystagmus

"moon walking" difficulty in speech repetitive response repetitive speech increased pain threshold

cyclic behavior confused, agitated

hallucinations possibly violent and combative

<u>The Pharmacological Basis of Therapeutics</u>, Seventh Edition, Gilman, A.; Goodman, I.; MacMillan Publishing Co. 1985, PCP, page 565-567

Nystagmus elevated heart rate elevated blood pressure feeling of intoxication

staggering gait slurred speech

numbness of extremities sweaty
muscular rigidity blank stare
drowsiness hostile behavior

repetitive movements

Medical Toxicology-Diagnosis and Treatment of Human Poisoning, Ellenhorn, Matthew J., Barceloux, Donald G. Elsevier Science Pub. Co. 1988, PCP 768-777:

Nystagmus Miosis

depressed light reflexes blurred vision

diminished pain Ataxia

tremors muscle weakness

slurred speech drowsiness

increased pulse rate increased blood pressure

Amnesia anxiety/agitation

body image distortion euphoria

depersonalization disordered thought processes

hallucinations

<u>A Primer of Drug Action</u>, Julien, Robert M. W.H. Freeman and Company, New York, 1997, page 262: PCP:

increased blood pressure disinhibition mood swings muscle rigidity agitation delirium excitement disorientation hallucinations analgesia speech difficulty pain tolerance

elevated blood pressure

<u>Drug and Alcohol Abuse, A Clinical Guide to Diagnosis and Treatment,</u> (3rd Ed.), Schuckit, M.D., Mark A. Plenum Medical Book Co, New York 1989 p. 178

sweating muscle rigidity

fever convulsions increased blood pressure

Encyclopedia of Drug Abuse, O'Brien, Robert; Cohen, Sydney. M.D. Facts on File, INC New York (1984), page 100, 208: PCP:

Nystagmus increased blood pressure

increased pulse rate flushing mood swings hallucinations speech difficulties

violent behavior decreased responsiveness

<u>Drug Abuse and Dependence</u>, Grinspoon, Lester, M.D.; Bakalar, James B., Harvard Medical School Mental Health Review No. 1 (1990), page 25: PCP:

body image distortions increased blood pressure

Nystagmus muscle rigidity loss of muscle control incoherent speech

memory loss drooling blank stare

<u>Drugs of Abuse</u>, Giannini, A. James, M.D.; Slaby, Andrew E. M.D., Ph.D. Medical Economics Books, Oradell, New Jersey(1989) page 296: PCP:

Nystagmus disorientation hallucination extreme agitation loss of motor control disassociation from

automated speech environment

Nystagmus at rest

Manual of Drug and Alcohol Abuse, Guidelines for Teaching in Medical and Health Institutions, ed Arif, Awni. M.D., Westermeyer, Joseph, M.D. Ph.D.D Plenum Medical Book Company, New York (1988), page 156: PCP:

Ataxia tremors, muscular hypertonicity Hyperreflexia Ptosis Tachycardia

Horizontal Gaze, Vertical Gaze

and Rotary Nystagmus elevated blood pressure

mood swings

<u>Diagnostic and Statistical Manual of Mental Disorders</u> (Third Ed, Revised), American Psychiatric Association (1987), p. 155.

Maladaptive behavioral changes, e.g., belligerence, assaultiveness, impulsiveness, unpredictability, psychomotor agitation, impaired judgment, impaired social or occupational functioning.

Vertical or Horizontal Gaze Nystagmus increased blood pressure or heart rate numbness or diminished responsiveness to pain.

Ataxia Dysarthria (slurred speech) muscle rigidity seizures Hyperacusis

# **NARCOTICS**:

DRE Symptomatology:

constricted pupils decreased pulse rate decreased blood pressure decreased temperature

Ptosis (droopy eyelids) "on the nod"

drowsiness depressed reflexes

low, raspy speech dry mouth facial itching euphoria

fresh puncture marks

<u>The Pharmacological Basis of Therapeutics</u>, Seventh Edition, Gilman, A,; Goodman, I.; MacMillan Publishing Co. 1985, Opiods page 541-545

Medical Toxicology-Diagnosis and Treatment of Human Poisoning, Ellenhorn, Matthew J., Barceloux, Donald G. Elsevier Science Pub. Co. 1988; Heroin, pages 702-703. See also Methadone, Demerol, etc.:

<u>A Primer of Drug Action</u>, Julien, Robert M. W.H. Freeman and Company, New York, 1997: Morphine:

constructed pupils decreased blood pressure

drowsiness Dysphoria mental clouding sedation depressed respiration Analgesia

euphoria

<u>Drug and Alcohol Abuse, A Clinical Guide to Diagnosis and Treatment,</u> (3rd Ed., Schuckit, M.D., Mark A. Plenum Medical Book Co, New York 1989

Decrease pain (p.6)

Encyclopedia of Drug Abuse, O'Brien, Robert, Cohen, Sydney. M.D. Facts on File, INC New York (1984) page 100, 120, 123, 124: Narcotics:

constricted pupils reduced heart rate
Analgesia depressed appetite
euphoria going "on the nod"

<u>Drug Abuse and Dependence</u>, Grinspoon, Lester, MD; Bakalar, James B., Harvard Medical School Mental Health Review No. 1 (1990), page 14: Narcotics:

constricted pupils "nodding off"

dreamy state pain suppression

euphoria

<u>Drugs of Abuse</u>, Giannini, A. James, M.D.; Slaby, Andrew E. M.D., Ph.D. Medical Economics Books, Oradell, New Jersey (1989) page 293 - 294:

Miosis (constricted pupils) Bradycardia

Hypothermia (decreased heart beat) decreased temperature) euphoria/dysphoria

drowsiness lethargy confusion

flaccid muscle tone depressed respiration

Analgesia

Manual of Drug and Alcohol Abuse, Guidelines for Teaching in Medical and Health Institutions, ed Arif, Awni. M.D., Westermeyer, Joseph, M.D.. Ph.D..D Plenum Medical Book Company, New York (1988), page 132

Miosis (constricted pupils) low blood pressure itching flushing sweating

<u>Diagnostic and Statistical Manual of Mental Disorders</u> (Third Ed, Revised), American Psychiatric Association (1987), p. 152.

Maladaptive behavioral changes, e.g., initial euphoria followed by apathy, dysphoria, psychomotor retardation, impaired judgment, impaired social or occupational functioning.

pupillary constriction drowsiness

slurred speech impairment in attention or memory

**INHALANTS**: (Toluene)

DRE Symptomatology:

Nystagmus increased pulse rate increased blood pressure residue around nose odor on mouth nausea disorientation

slurred speech confusion

<u>The Pharmacological Basis of Therapeutics</u>, Seventh Edition, Gilman, A.; Goodman, I.; MacMillan Publishing Co. 1985, Inhalants, page 567

<u>Drug and Alcohol Abuse, A Clinical Guide to Diagnosis and Treatment,</u> (3rd Ed., Schuckit, M.D., Mark A. Plenum Medical Book Co, New York 1989. p. 185

decreased inhibitions floating sensation drowsiness light sensitivity

sneezing runny nose

Encyclopedia of Drug Abuse, O'Brien, Robert; Cohen, Sydney. M.D. Facts on File, INC New York (1984)

lowered inhibitions restlessness incoordination confusion disorientation nausea impaired judgment

<u>Drug Abuse and Dependence</u>, Grinspoon, Lester, MD; Bakalar, James B., Harvard Medical School Mental Health Review No. 1 (1990)

<u>Drugs of Abuse</u>, Giannini, A. James, M.D.; Slaby, Andrew E. M.D., Ph.D. Medical Economics Books, Oradell, New Jersey(1989), pages 265, 272, 297: Toluene:

nystagmus mental dulling

tremors cerebellar Ataxia
rambling speech irritability
light headedness tremors

CNS depression that mimics Ataxia

Narcotic Analgesics

blank stare euphoric mood

Manual of Drug and Alcohol Abuse, Guidelines for Teaching in Medical and Health Institutions, ed Arif, Awni. M.D., Westermeyer, Joseph, M.D.. Ph.D..D Plenum Medical Book Company, New York (1988)

brief euphoria giddy intoxication, similar to alcohol CNS depression (volatile solvents/toluene) dizziness Vertigo

<u>Diagnostic and Statistical Manual of Mental Disorders</u> (Third Ed, Revised), American Psychiatric Association (1987), p. 149.

Maladaptive behavioral changes, e.g., belligerence, assaultiveness, apathy, impaired judgment, impaired social or occupational functioning.

Nystagmus dizziness incoordination slurred speech unsteady gait lethargy

depressed reflexes psychomotor retardation tremor generalized muscle psychomotor retardation blurred vision or diplopia

stupor or coma weakness

euphoria

#### **CANNABIS**

DRE Symptomatology:

dilated pupils marked reddening of conjunctivae

odor of Marijuana debris in mouth body tremors eyelid tremors

relaxed inhibitions increased appetite paranoia disorientation

impaired perception of time and distance

<u>The Pharmacological Basis of Therapeutics</u>, Seventh Edition, Gilman, A.; Goodman, I.; MacMillan Publishing Co. 1985, Cannabis, pages 559-561

euphoria short term memory impairment temporal disintegration balance and stance impairment

information processing impairment increased hunger dry mouth additive to alcohol

Lower doses

affects perception, impairing well beyond when subject subjectively feels effects; alters all information processing; relatively simple motor skills unaffected

High doses:

anxiety hallucinations

increased heart rate increased systolic blood pressure marked reddening of Conjunctiva simple motor skills affected

Medical Toxicology-Diagnosis and Treatment of Human Poisoning, Ellenhorn, Matthew J., Barceloux, Donald G. Elsevier Science Pub. Co. 1988; Cannabis, page 678-681

reddening of Conjunctiva alteration in mood

motor coordination impairment euphoria relaxation sleepiness

temporal distortion decrease in balance, steadiness and

(time slows) muscle strength

impairment of motor tasks and reaction times requires higher

dosages

loss of short term memory elective attention systematic thinking impaired stimulated appetite

dry mouth

<u>A Primer of Drug Action</u>, Julien, Robert M. W.H. Freeman and Company, New York, 1997, Marijuana

reddening of Conjunctiva increased blood pressure dry mouth altered sensory perception

<u>Drug and Alcohol Abuse, A Clinical Guide to Diagnosis and Treatment,</u> (3rd Ed., Schuckit, M.D., Mark A. Plenum Medical Book Co, New York 1989, page 145: Cannabis:

red Conjunctiva euphoria relaxation dry mouth

increased heart rate possibly Nystagmus time distortion short term memory tremors

impairment in ability to do

multi-step tasks

decrease level of motor coordination

Encyclopedia of Drug Abuse, O'Brien, Robert; Cohen, Sydney. M.D. Facts on File, INC New York (1984), pages 100, 120: Marijuana:

red eye increased appetite

increased heart beat time and space distortions

dryness of mouth and throat increased heart rate lack of coordination increased pulse rate

Drug Abuse and Dependence, Grinspoon, Lester, MD; Bakalar, James B., Harvard Medical School Mental Health Review No. 1 (1990).page 19: Marijuana:

increased appetite faster heartbeat bloodshot eyes confusion agitation incoordination

hallucinations

Drugs of Abuse, Giannini, A. James, M.D.; Slaby, Andrew E. M.D., Ph.D. Medical Economics Books, Oradell, New Jersey (1989), page 296: Cannabis:

red Conjunctiva increased appetite

pleasant relaxation intensification of sensations

slowed time passivity

apathy Tachycardia (increased heart rate)

problems with motor coordination

Manual of Drug and Alcohol Abuse, Guidelines for Teaching in Medical and Health Institutions, ed Arif, Awni. M.D., Westermeyer, Joseph, M.D., Ph.D., Plenum Medical Book Company, New York (1988), page 147: Cannabis:

red Conjunctiva increased hunger

changes in time sense short-term memory loss

memory dry mouth

coordination Tachycardia (rapid heart beat) balance and stance elevated systolic pressure affected

Diagnostic and Statistical Manual of Mental Disorders (Third Ed, Revised), American Psychiatric Association (1987), p. 140.

Maladaptive behavioral changes, e.g., euphoria anxiety, suspiciousness, or paranoid ideation, sensation of slowed time, impaired judgment, social withdrawal.

red Conjunctiva increased appetite

Tachycardia (rapid heart) dry mouth

# **LACK OF CONVERGENCE:**

 $\frac{Clinical\ Procedures\ for\ Ocular\ Examination}{3^{rd}\ Edition,\ September\ 26,\ 2003.}$  Kurtz and Carlson; McGraw-Hill Medical,

<u>A Recognized Clinical Trial of Treatment for Convergence Insufficiency in Children,</u> Scheiman, Cotter, Cooper, et al, Arch Ophthalmology, Jan 2005.

# SESSION XXIII

# CURRICULUM VITAE PREPARATION AND MAINTENANCE

# SESSION XXIII CURRICULUM VITAE PREPARATION AND MAINTENANCE

Upon successfully completing this session the student will be able to:

- Describe and discuss the purpose of the DRE Curriculum Vitae.
- Identify the elements of a DRE Curriculum Vitae.
- Prepare a basic Curriculum Vitae summarizing their relevant training, education, experience, and accomplishments to date.
- Update and extend the Curriculum Vitae, as relevant achievements continue to expand.

#### CONTENT SEGMENTS

- A. Purpose of the Curriculum Vitae
- B. Preparation for Court Qualification
- C. Curriculum Vitae Content
- D. Guidelines for Curriculum Vitae Preparation and Maintenance

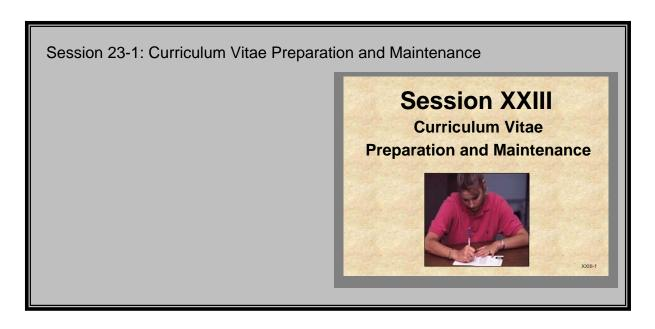
#### **LEARNING ACTIVITIES**

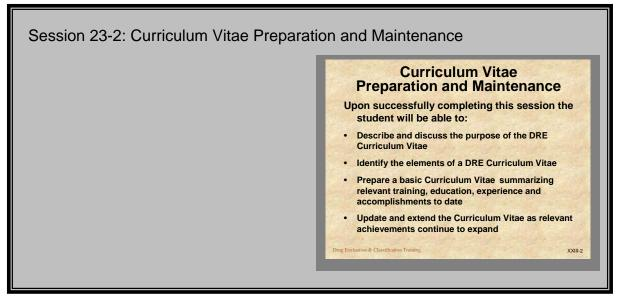
**Instructor Led Presentations** 

Group Work Session

Reading Assignments

#### I. CURRICULUM VITAE PREPARATION AND MAINTENANCE

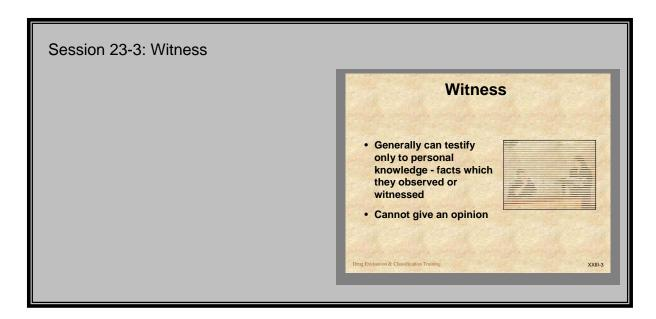




Briefly review the objectives, content segments and learning activities of this session.

# A. Purpose of the Curriculum Vitae

The basic purpose of the Curriculum Vitae is to record education, training, and experience in a single document for use in establishing qualifications when testifying in court.

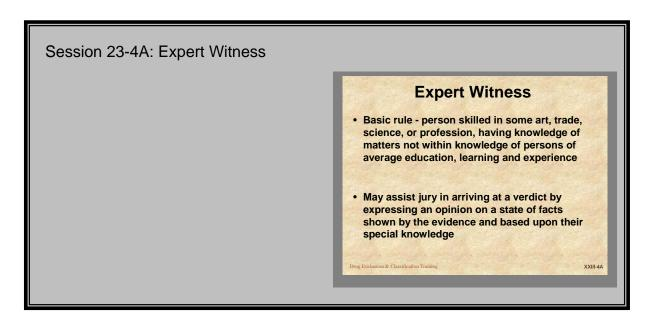


Generally a witness can testify only to personal knowledge.

 Point out that this generally consists of facts which they observed or witnessed.

Witness cannot give an opinion on a matter.

• Point out that opinions are allowed only if the witness is qualified as an expert.



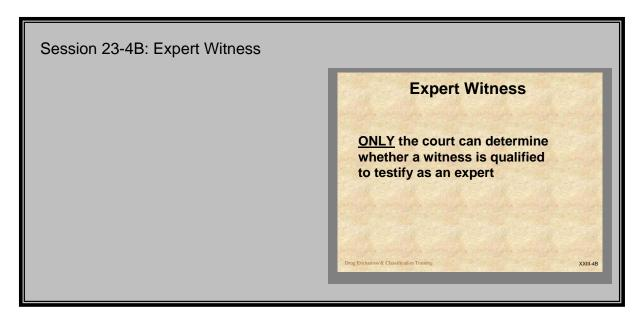
Basic rule is that a person skilled in some art, trade, science, or profession, having a knowledge of matters not within the knowledge of persons of average education, learning and experience, may assist the jury in arriving at a verdict by expressing

an opinion on a state of facts shown by the evidence and based upon his or her special knowledge.

• (People vs. Willis, 70 Cal APP. 465)

A witness is not qualified as an expert witness unless it is shown he or she is familiar with the subject upon which he or she is asked to give an opinion.

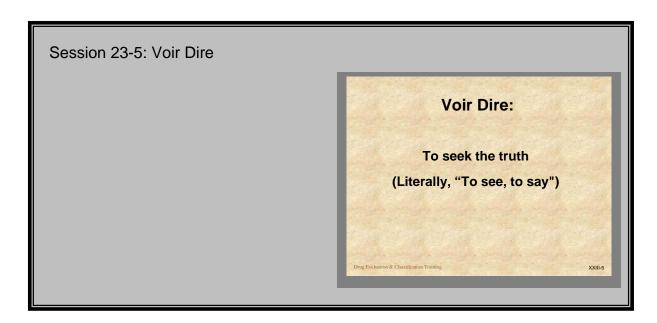
• (People vs. McLean, 56 Cal 2d 660)



Only the court can determine whether a witness is qualified to testify as an expert.

Where a witness is qualified to give expert testimony, any question as to degree of knowledge goes to weight rather than admissibility.

• (People vs. Perry, 44 Cal 2d 861)



Witnesses' qualification is achieved through Voir Dire Examination.

• Voir Dire – literally, French for "to see, to say;" loosely translated as "to seek the truth."

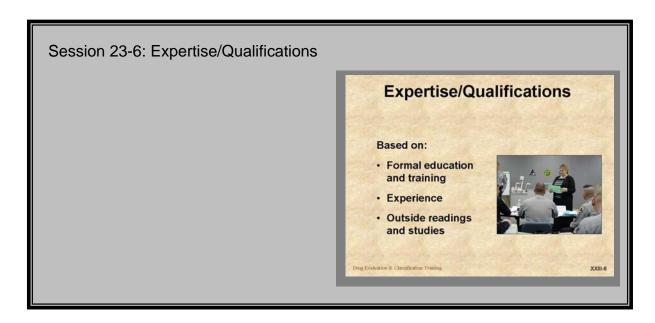
# B. Preparation for Court Qualification

Being qualified as an expert may be as simple as stating your occupation, or take several hours of exhausting questioning by both the prosecutor and the defense attorney.

Although knowledge only greater than what the public has is required to qualify you as an expert, you testimony will carry much more "weight" if you have good credentials.

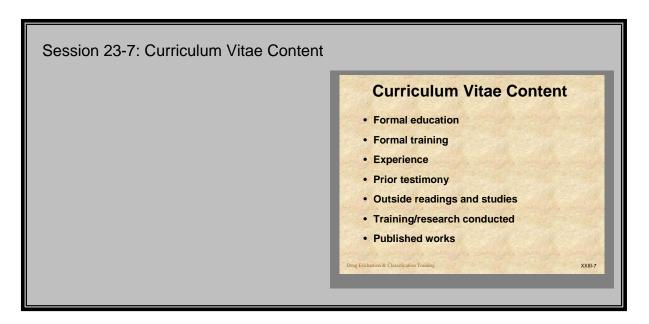
Accurate, up-to-date information is essential for an officer who is called upon to give his or her qualifications as an expert in any field.

• Point out that it is imperative that each officer maintain an ongoing Curriculum Vitae to establish their credentials as an expert.



Drug Recognition Experts will base their expertise on the following areas:

- Formal education and training.
- Relevant experience.
- Outside readings and studies.



# C. Curriculum Vitae Content

# Formal Education

High School(s) attended

- List dates highlight classes which provided knowledge in the area of drugs.
- Colleges and Universities attended
  - o List dates, instructor, subject(s) covered, credits, etc.
- University level courses
  - List dates, instructor, subject(s) covered, credits, etc.
- Specialized College
  - o List dates, length, major topics covered, etc. Highlight classes which provided knowledge or skills in the area of drugs.

# Formal Training

- Police Academy (recruit training).
- Specialized police training or in-service training.
  - o List dates, length, instructor(s), subject(s) covered, etc. Highlight training which provided knowledge or skills in the area of drugs.
- Other specialized training.
  - o Military training.
  - Lectures and seminars.
  - o List dates, length, instructor(s), subject(s) covered, etc. Highlight training which provided knowledge or skills in the area of drugs.

#### Experience

- Job experience years.
  - o List dates, division, duties, etc., include loans to specialized units.
- Assignments.
  - o List agencies, dates, assignments, etc.
- Prior law enforcement experience.
  - o List employer, dates, duties, assignments, etc. which provided experience in the area of drugs.
- Other job related experience.

Drug enforcement/ evaluation experiences:

- Total vehicle stops
- Total DWI investigations
- Total DWI arrests
- Total drug evaluations
- Total filings
- Total convictions

Point out that it is important to maintain accurate records of all enforcement activities; documentation of the ratio of stops to investigations and investigations to arrests is essential. Not all stops result in arrests; demonstrate that the officer is fair and impartial and that each case is decided on individual merits.

# **Prior Testimony**

- Municipal court
- Superior court
- Number of times qualified as an expert in drug cases
- Number of times qualified as an expert in other cases
  - For bulleted items above: list dates, courts, judges, charges, areas qualified, etc.

#### Outside Reading and Studies

- Drug related texts read.
  - o List title(s), author(s), subject(s), etc.
- Departmental training bulletins.
- Journals.
- Research papers.
- Drug related videos viewed.

# Training or Research Conducted (if applicable)

 List classes, briefings, training officer assignments, etc. where you served as an instructor or coach, etc. or conducted or participated in research, e.g. Alcohol Workshop.

# Published Works (if applicable)

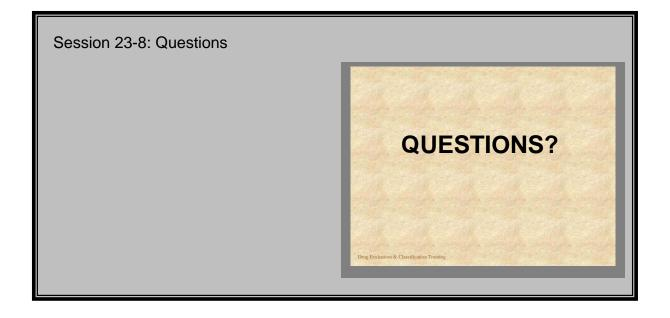
• List all relevant writings that you authored or co-authored, including departmental briefing papers, training manuals/bulletins, magazine articles, books, etc.

# D. Guidelines for Curriculum Vitae Preparation and Maintenance

Refer students to sample Curriculum Vitae's in their manuals and review steps for preparing the Curriculum Vitae and keeping it up-to-date.

- List information in chronological order.
- Review and update Curriculum Vitae frequently and record date of review.

Review the sample Curriculum Vitae's briefly with the students.



# SAMPLE CURRICULUM VITAE NUMBER ONE

# SHELTON POLICE DEPARTMENT

Traffic Division

The Curriculum Vitae of:

SERGEANT DAVID CARROLL REGAN Drug Recognition Expert

Latest update: 3/17/XX

#### Sgt. David C. Regan

#### Introduction

Sergeant David Carroll Regan is a supervisor in the Traffic Division, Shelton Police Department. He currently commands the special Impaired Driving Enforcement Activities Squad (IDEAS), a unit he was instrumental in forming. Sgt. Regan is a 15 year veteran of law enforcement. Prior to joining the Shelton Police Department ten years ago, he served for five years as a deputy with the Fairfield County Sheriff's Department.

Sergeant Regan has been assigned to the Traffic Division since his promotion to sergeant on 11/18/YY. His duties have included coordination of speed and DWI enforcement activities, the Joint Shelton-Derby Task Force for Sobriety Checkpoints, the Officer Friendly Program, the Motorcycle Safety Education Project, and general supervision of Traffic Division officers. He also serves as the Department's principal instructor for radar speed measurement, Standardized Field Sobriety Testing and Drug Recognition Expert training.

Sergeant Regan holds a Bachelor's Degree in the Administration of Justice from Fairfield University, and currently is a candidate for a Master's Degree in Police Science and Administration at the University of Stratford. He also holds an Instructor Certificate from the State Law Enforcement Training Board.

Sergeant Regan has served on two committees of the Governor's Task Force to Prevent Drunk Driving: The Standardized Field Sobriety Tests Committee and The Paperwork Reduction Committee. The one page Standard Notetaking Guide for Field Sobriety Testing that is employed by all departments statewide was designed by him.

#### Law Enforcement Experience

11/18/YY to Present Sergeant, Traffic Division

Shelton Police Department Supervisor, IDEAS Unit Drug Recognition Expert Program Coordinator

7/8/ZZ to 11/17/YY Patrol Officer First Class

Training and Operations Shelton Police Department

Unit Supervisor, Traffic Law Enforcement Training Branch

9/11/XX to 7/7/ZZ Patrol Officer

Third Precinct, Motorcycle Shelton Police Department

#### Sgt. David C. Regan

#### Law Enforcement Experience (continued)

11/5/MM to 9/10/XX Patrol Officer

First Precinct

Shelton Police Department

10/10/NN to 11/4/MM Deputy

Traffic Patrol

Fairfield County Sheriff's Department

#### **Special Police Training**

10/XX NHTSA/IACP

**DRE Instructor Training** 

(Certified as a DRE Instructor on 11/12/XX)

8/XX Drug Enforcement Administration

**Drug Interdiction Seminar** 

11/YY NHTSA/IACP

Drug Evaluation and Classification Training: DRE School

(Certified as a DRE on 1/28/XX)

10/YY NHTSA/IACP

Drug Evaluation and Classification Training: PRE School

3/YY Southeastern University Institute of Police Technology

Special Conference: Managing DWI Squads

4/ZZ International Association of Chiefs of Police

Instructor Training in Horizontal Gaze Nystagmus and

**Divided Attention Field Sobriety Tests** 

10/MM University of Stanford, Northern Police Institute

Standardized Field Sobriety Testing

6/NN Acme Scientific Instruments, Inc.

(Certified to perform inspection and repair of the Intoxotector J2Z

breath testing instrument on 6/22/NN)

# Sgt. David C. Regan

#### Court Qualification Record

8/VV Qualified as Drug Recognition Expert in a case involving

Phencyclidine impairment. (Judge Sally Grey, 8th District)

11/WW Qualified as Drug Recognition Expert in a case involving a

combination of CNS Stimulant and Narcotic Analgesic. (Judge Lewis

Buchanan, Superior Court)

3/WW Qualified as Drug Recognition Expert in a case involving Cannabis

impairment. (Judge Sally Grey, 8th District)

9/UU Qualified as Drug Recognition Expert in a case involving Narcotic

Analgesic impairment. (Judge Jerome Byrnes, 8th District)

#### **Specialized Readings**

<u>Title</u> <u>Author</u>

**Drug and Alcohol Abuse** Marc A. Schuckit, M.D.

A Primer of Drug Action Jerome Jaffee, Robert Petersen and Ray Hodgson

The Practitioner's Guide to

Psychoactive Drugs

**Drug Abuse: A Manual for Law** 

**Enforcement Officers** 

Smith, Kline & French (pub.)

Stephen C. Schoonover, M.D.

Ellen L. Bassuk, M.D. and

Licit and Illicit Drugs Edward M. Brecher

Chocolate to Morphine Andrew Weil, M.D. and Winifred Rosen

Cocaine Addiction U.S. Department of Health and Human Services

Marijuana Alert Peggy Mann

# SAMPLE Curriculum Vitae NUMBER TWO

# TRUMBULL POLICE DEPARTMENT

The Curriculum Vitae of:

OFFICER ANN MARIE REED Drug Recognition Expert

Latest Update: 4/25/YY

#### Officer Ann M. Reed

#### Introduction

Officer Ann Marie Reed is an eight year veteran with the Trumbull Police Department. She is currently assigned to the Special Operations Branch of the Administrative Division, where she serves as a Narcotics Enforcement Officer. Previously, she has served in the same Branch as a Vice Enforcement Officer, and as a patrol officer in the Department's first and second precincts.

Officer Reed is a graduate of Monroe College, with the Bachelor's Degree in Police Science and Administration. She is currently a candidate for the JD Degree at the Law School of the University of Bridgeport.

| т     | T1 C        | T .        |
|-------|-------------|------------|
| 1,210 | Enforcement | Experience |
| La w  | Lindicoment | LAPOTICITO |

5/12/VV to Present Narcotics Enforcement Officer and Drug Recognition Expert

Special Operations Branch Trumbull Police Department

3/26/WW to 5/11/VV Vice Enforcement Officer Special Operations Branch

Trumbull Police Department

9/23/XX to 3/25/WW Patrol Officer

First Precinct

Trumbull Police Department

8/28/NN to 9/22/XX Patrol Officer

Second Precinct

Trumbull Police Department

5/15/NN to 8/25/NN Trainee

Fairfield County Regional Police Academy

(Graduated 8/25/NN)

#### Special Police Training

2/YY University of Norwalk, Police Science Institute

Seminar: Packaging and Transport of Illicit Drugs

10/VV University of Norwalk, Police Science Institute

Seminar: Suppression of Drug-related Crime

3/VV NHTSA/IACP

Drug Evaluation and Classification Training: DRE School

(Certified as a DRE on 5/22/VV)

#### Officer Ann M. Reed

Special Police Training (Continued)

2/VV Fairfield County Regional Police Academy

Drug Evaluation and Classification Training: PRE-School

10/WW Fairfield County Regional Police Academy

Standardized Field Sobriety Testing

#### **Publications Authored**

Reed, Ann M. and Cockroft, Robert S., "Narcotics Enforcement Tactics for the Medium-sized Department"; <u>The Police Chief.</u> January 17, 19XX.

Reed, Ann M., <u>Procedures for Requesting Drug Recognition Expert Services</u>; Training Bulletin for the Trumbull Police Department. 6/VV.

Reed, Ann M., <u>Recognizing the Heroin Addict</u>; Training Bulletin for the Trumbull Police Department. 1/VV.

Court Qualification Record

11/WW Qualified as an expert witness for identification of Heroin impairment.

(Judge Michael Adkins, 7th District)

3/WW Qualified as a Drug Recognition Expert in a case involving a

combination of CNS Stimulant and Narcotic Analgesic. (Judge

Roberta Mayer, 7th District)

9/ZZ Qualified as an expert witness for identification of "track" marks.

(Judge Charles Peltier, 7th District)

Specialized Readings

<u>Title</u> <u>Author</u>

Signs and Symptoms Handbook Barbara McVan, M.D.

Drugs From A to Z Richard R. Lingeman

Guide to Psychoactive Drugs Richard Seymour and David E. Smith, M.D.

Addictions: Issues and Answers Robert M. Julien, M.D.

Report on Synthetic China Det. James Miller, LAPD

White: Fentanyl

# SESSION XXIV DRUG COMBINATIONS

# SESSION XXIV DRUG COMBINATIONS

Upon successfully completing this session the student will be able to:

- Explain the prevalence of polydrug use among drug impaired subjects and identify common combinations of drugs abused by those subjects.
- Describe the possible effects that combinations of drugs can produce on the major indicators of drug impairment.
- Define the terms "Null," "Overlapping," "Additive," and "Antagonistic" as they relate to polydrug effects.
- Identify the specific effects that are most likely to be observed in persons under the influence of particular drug combinations.

# **CONTENT SEGMENTS**

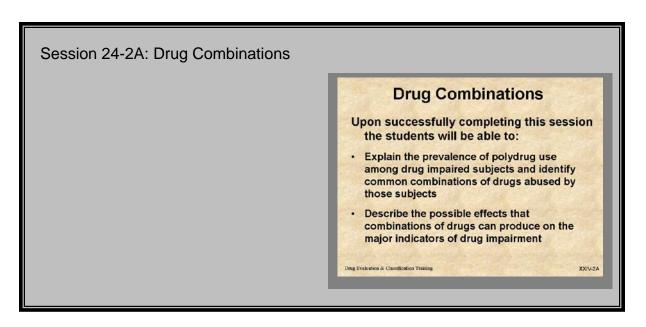
- A. The Prevalence of Polydrug Use
- B. Possible Effects of Drug Combinations
- C. Identifying Expected Indicators of Specific Combinations

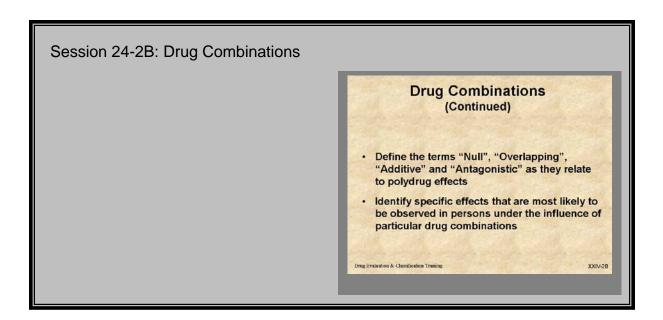
#### LEARNING ACTIVITIES

- Instructor-Led Presentations
- Interactive Discussions
- Workbook Exercise
- Video Presentations

# I. DRUG COMBINATIONS

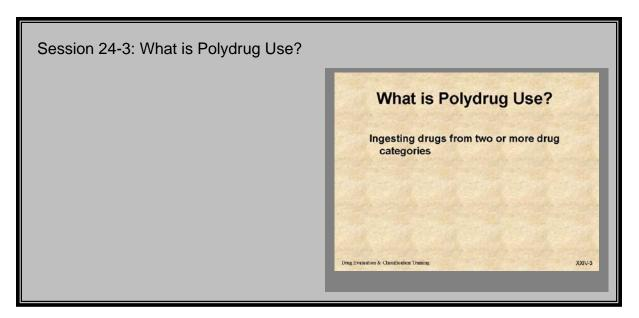






Briefly review the objectives, content and activities of this session.

# A. The Prevalence of Polydrug Use

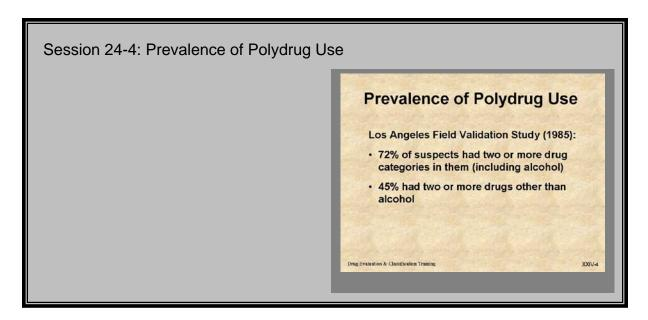


# **Polydrug**

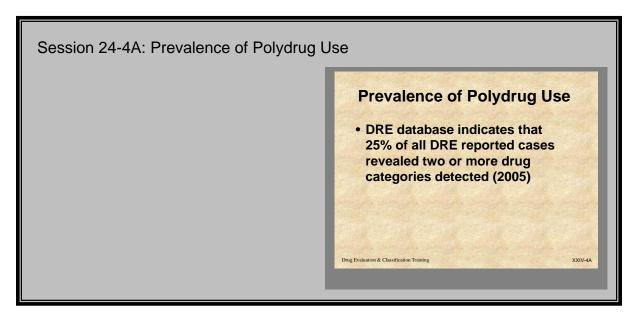
Polydrug use means ingesting drugs from two or more drug categories.

# Prevalence of Polydrug Use

It is actually more common for a DRE to encounter polydrug users than single drug users.



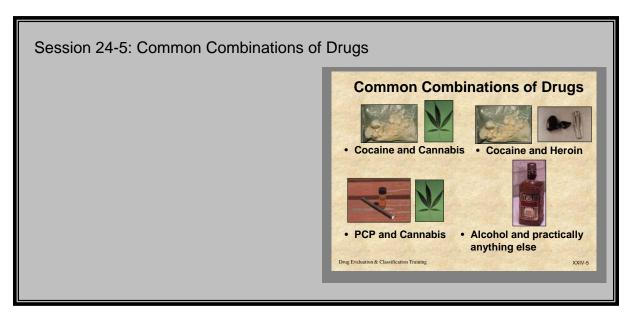
- In the Los Angeles Field Study (1985), 72% of the suspects had two or more drugs in them.
  - o Point out that 81 of the 173 suspects (47%) in the Los Angeles Field Study had alcohol in combination with one or more other drugs.
- If we discount alcohol, nearly half (45%) of the Field Study suspects had two or more other drugs in them.



# National DRE

• Data collected from the national DRE database from DREs throughout the U.S. indicates that approximately 25% of all cases with toxicology resulted in two or more drug categories detected.

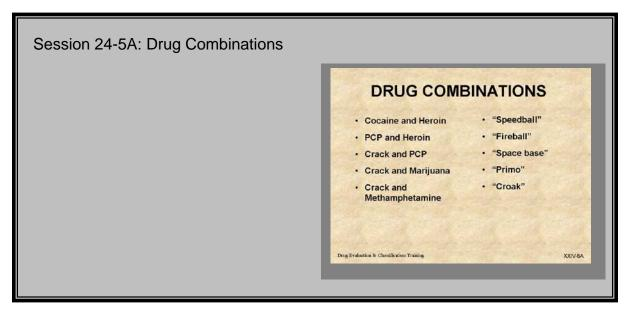
- Emphasize: Not all states are represented in the database therefore, the 25% may be low. DRE's nationwide are encouraged to enter their evaluations in the national DRE database. Contact your state coordinator.
- Solicit students' comments and questions about the prevalence of polydrug use.



# <u>Common Combinations</u>

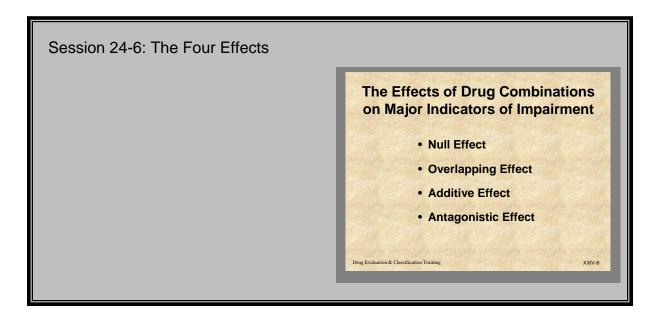
- Cocaine and Cannabis.
- Cocaine and Heroin.
- PCP and Cannabis.
- Many of the subjects you examine will be exhibiting the effects of two or more drugs acting together.

# B. Possible Effects of Drug Combinations

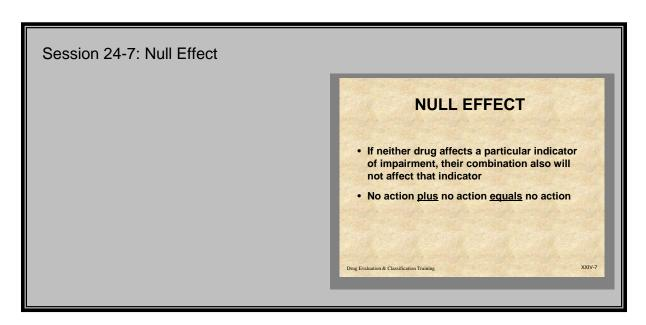


# Combos

• Let us examine the possible ways in which two or more drug categories might interact.

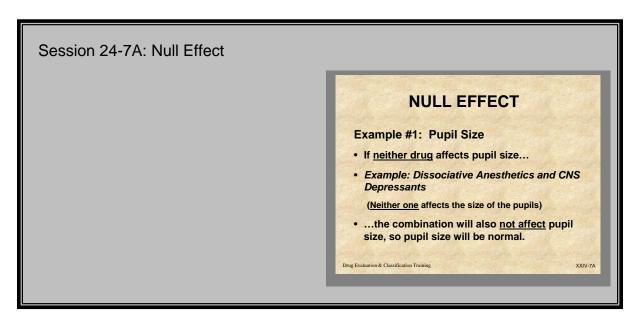


# Four Effects



# Null Effect

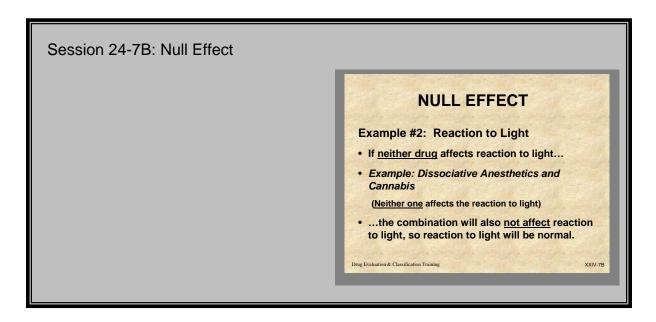
- The first effect is called the "Null Effect."
  - o Clarify: "Null Effect" is the combination of action plus no action equals no action.



# Example #1

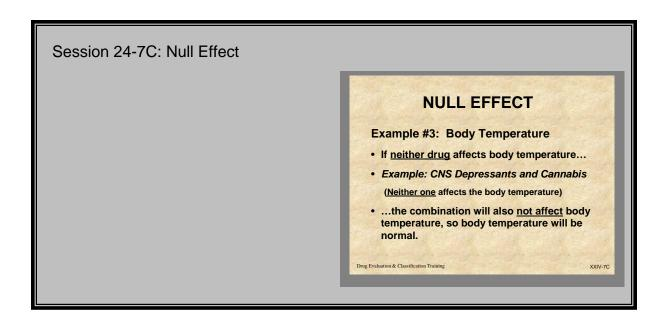
• Example #1: neither drug affects pupil size.

- Drug #1 leaves pupil size in the normal range.
- Drug #2 also leaves pupil size normal.
- The combination also will leave pupil size normal.
  - o Point out a general principle: if neither drug affects a major indicator, the combination of those two drugs also will not affect that indicator.
- Example #1 is called the Null Effect.
  - o Clarification of "Null Effect" the combination of no action plus no action equals no action.



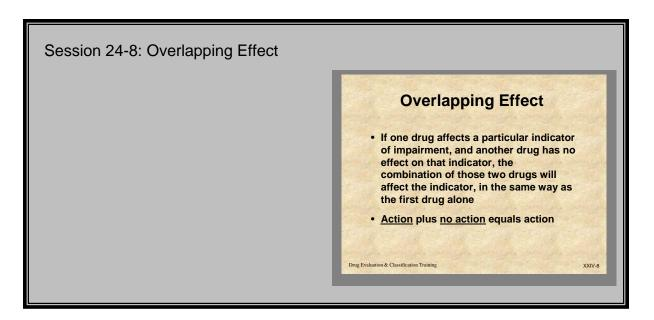
Another example of the Null Effect:

- Reaction to Light: neither drug affects reaction to light. Example: a Dissociative Anesthetic and Cannabis.
- Ask students to suggest a specific combination of drugs that will exhibit the Null Effect on Horizontal Gaze Nystagmus.



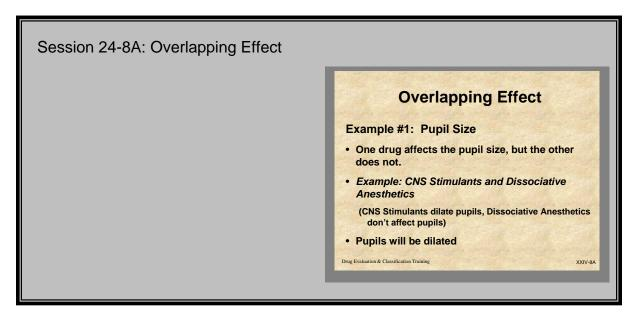
Another example of the Null Effect:

- Body Temperature: neither a CNS Depressant nor Cannabis usually affects body temperature; the combination of the two leaves body temperature normal.
- Solicit students' questions about the Null Effect.



#### Overlapping Effect

- The second effect is called the "Overlapping Effect."
- Clarify: "Overlapping Effect" action plus no action equals action.

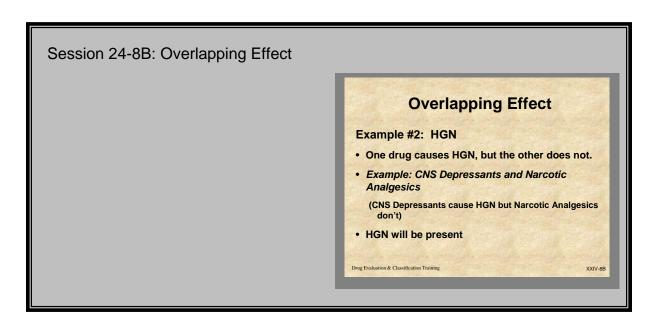


# Example #1

- Example #1: one drug affects pupil size, but the other does not.
- Example: CNS Stimulants and Dissociative Anesthetics. Stimulants dilate pupils, Dissociative Anesthetics do not affect pupil size.
- Therefore, pupils will be dilate

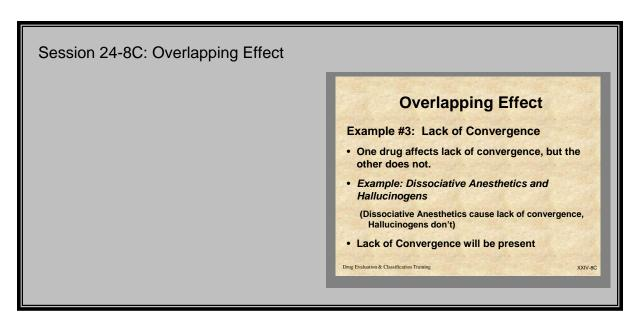
# Example #2

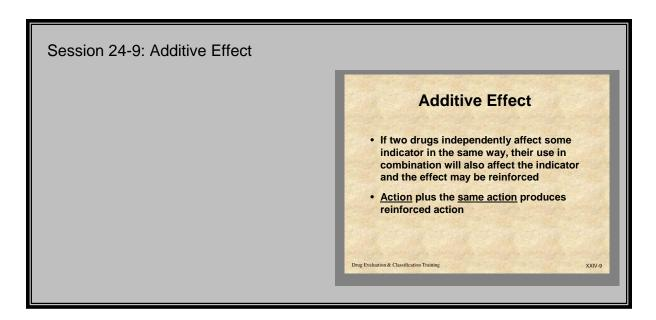
- Ask a student to give an example of a specific combination of drugs that will produce an "Overlapping Effect" on Horizontal Gaze Nystagmus.
- HGN: a CNS Depressant will cause HGN, but Cannabis will not cause HGN; a person under the combined influence of a CNS Depressant Cannabis will usually have HGN.



Another example of the "Overlapping Effect":

- Lack of Convergence. Dissociative Anesthetics cause Lack of Convergence, Hallucinogens do not.
- Ask a student to give an example of a specific combination of drugs that will produce an "Overlapping Effect" on lack of convergence.



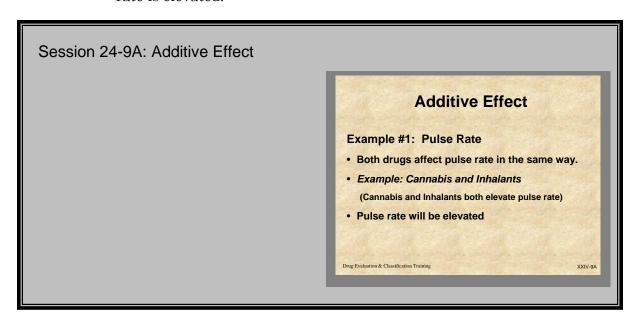


# Additive Effect

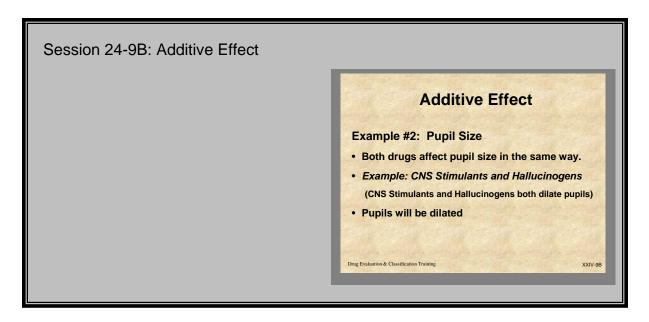
- The third effect is called the Addictive Effect.
- Clarification of the "Additive Effect" action plus the same action produces reinforced action.

# Example #1

• Pulse Rate. Cannabis and Inhalants both elevate pulse rate. Therefore, pulse rate is elevated.

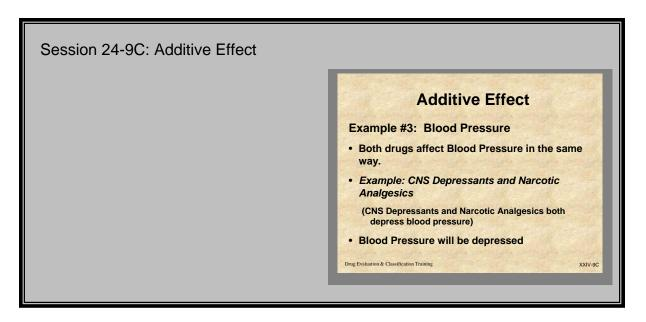


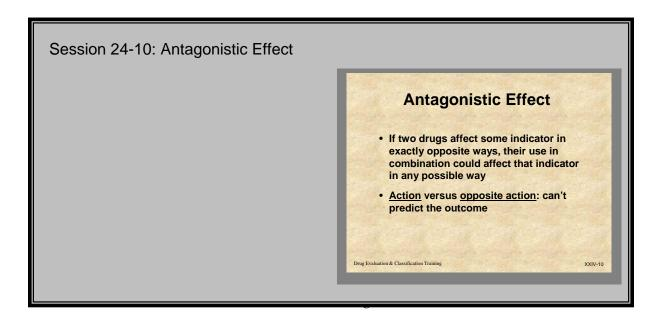
• Pupil Size. CNS Stimulants and Hallucinogens both dilate the pupils; therefore, pupils will be dilated.



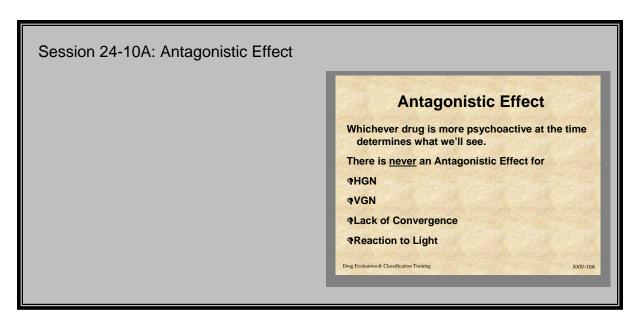
# Example #3

- Ask a student to give an example of a drug combination that will produce an additive effect on blood pressure.
- Blood Pressure. CNS Depressants and Narcotic Analgesics both depress blood pressure. Therefore, the blood pressure will be depressed.

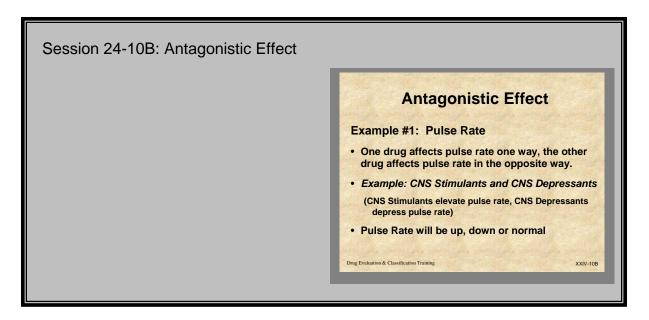




- Clarification of "Antagonistic Effect" action versus opposite action: can't predict the outcome.
- When two drugs produce an "Antagonistic Effect," they tend to try to cancel each other out. Normally, whichever drug is more psychoactive at the time determines what we'll see.
- There is never an Antagonistic Effect for HGN, VGN, Lack of Convergence and Reaction to Light.
- Point out that a common example is when a person takes a "speedball" (Heroin plus Cocaine), the two drugs try to cancel out their effects on pupil size.

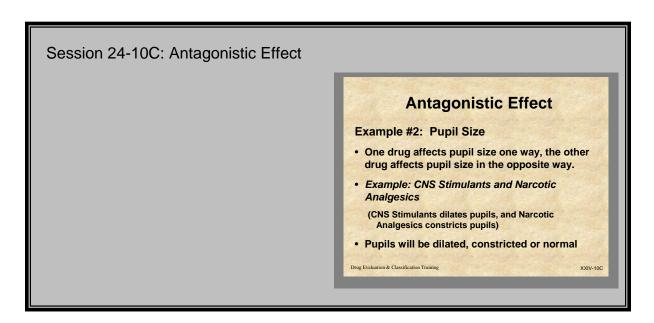


• Pulse Rate. CNS Stimulants elevate pulse rate, CNS Depressants depress pulse rate; therefore, pulse rate will be up, down or normal.

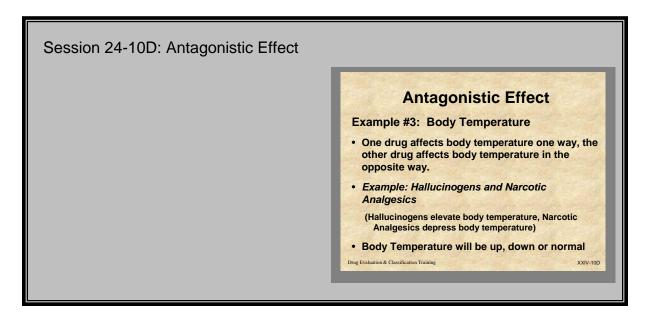


#### Example #2

• Pupil Size. CNS Stimulants dilate pupils, Narcotic Analgesics constrict pupils. Pupil size will be dilated, constricted or normal.



- Body Temperature. Hallucinations elevate body temperature, Narcotic Analgesics depress body temperature. Body temperature will be up, down or normal.
- With an "Antagonistic Effect," we just can't predict what we will see.

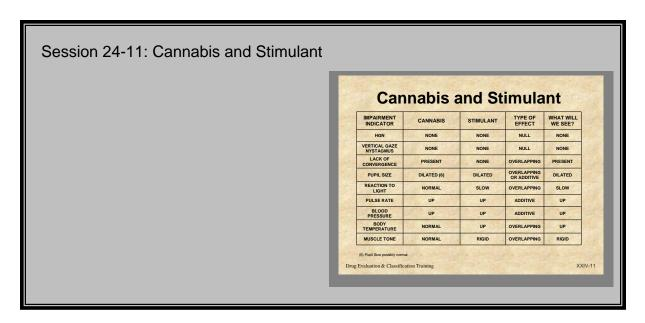


# **Summary**

When drugs from two or more drug categories are taken together, they tend to produce a combination of Null Effects, Overlapping Effects, Additive Effects and Antagonistic Effects.

Solicit students' questions about the Null, Overlapping, Additive and Antagonistic Effects.

Proceed to the following slides of drug combinations involving the input from the students.



# $\underline{HGN}$

Display only the title of XXIV-11 (Cannabis and a Stimulant in Combination): you will reveal this visual one line at a time.

- A specific example: consider a person who is under the influence of a combination of Cannabis and a CNS Stimulant.
- Ask students: "will you see HGN with this particular combination?"

# Reveal the first line of the visual.

- Neither Cannabis nor a Stimulant causes HGN.
- Point out that the combination of Cannabis and Stimulant produces a Null Effect on HGN.
- This is a case of no action plus no action equals no action.
- We will not see HGN with this combination.

#### VGN

• Ask students: "Will we see Vertical Gaze Nystagmus?"

# Reveal the second line of the visual.

- Neither Cannabis nor a stimulant causes VGN.
- This is another Null Effect.
- We won't see VGN.

#### LOC

#### Reveal the third line of the visual.

- Cannabis causes Lack of Convergence; a CNS Stimulant does not.
- Point out that the combination of Cannabis and Stimulant produces an Overlapping Effect on Lack of Convergence.
- This is a case of action plus no action equals action.
- We will see Lack of Convergence with this combination.

#### Pupil Size

• Ask students: "What will we see when we examine pupil size?"

#### Reveal the fourth line of the visual.

- CNS Stimulants dilate pupils; Cannabis either dilates pupils or leaves them alone.
- Point out that the combination of Cannabis and Stimulant produces either an Additive Effect or an Overlapping Effect on pupil size.
- This may be a case of action plus no action equals action.
- Or it may be a case of action plus same action reinforces action.
- In either case, we should see dilated pupils with this combination.

#### Reaction to Light

Ask students: "What should we see when we examine the pupils' reaction to light?"

# Reveal the fifth line of the visual.

- CNS Stimulants slow the pupils' Reaction to Light; Cannabis usually doesn't affect the pupils' reaction.
- Here we have another Overlapping Effect.
- We should observe a slowed reaction of the pupils.

#### Pulse Rate

• Ask students: "What should we see when we measure this person's pulse rate?"

#### Reveal the sixth line of the visual.

- Both Cannabis and CNS Stimulants usually elevate pulse rate.
- This is an Additive Effect.
- We will see a pulse rate higher than normal.

#### <u>Blood Pressure</u>

• Ask students: "What should we see when we measure this person's blood pressure?"

#### Reveal the seventh line of the visual.

- Cannabis usually causes blood pressure to be above normal; so does a CNS Stimulant.
- This is another Additive Effect.
- We should see a higher than normal blood pressure.

#### <u>Body Temperature</u>

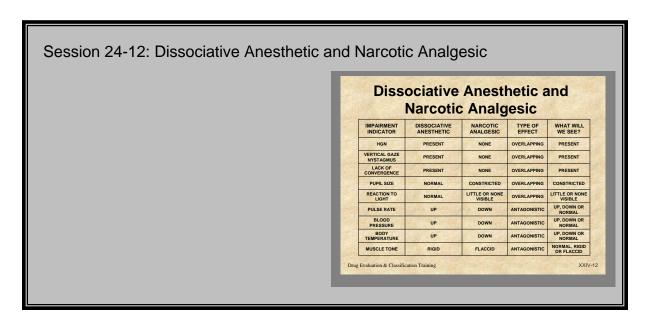
• Ask students: "What can we expect to find when we check this person's temperature?"

# Reveal the eighth line of the visual.

- Cannabis usually does not affect body temperature. But CNS Stimulants usually elevate temperature.
- Point out that Cannabis in combination with CNS Stimulant produces an Overlapping Effect on body temperature.
- This is another case of action plus no action equals action.
- We can expect to see an elevated temperature with this combination.

# Muscle Tone

- Cannabis usually does not affect muscle tone. CNS Stimulants cause muscle tone to be rigid.
- Point out that this particular combination produces no Antagonistic Effects.
- This is another case of action plus no action equals action.
- We can expect to see rigid muscle tone with this combination.



Dissociative Anesthetics and Narcotic Analgesics

Display only the title on XXIV-12 (Dissociative Anesthetic and Narcotic Analgesic).

• Another specific example: consider a person under the influence of a combination of a Dissociative Anesthetic and a Narcotic Analgesic.

## HGN

• Ask students: "What will we see when we examine this person for HGN?"

## Reveal the first line of the visual.

- A Dissociative Anesthetic causes HGN, Narcotic Analgesics do not.
- This is an Overlapping Effect.
- We can expect to see HGN with this suspect.

## VGN

## Reveal the second line of the visual.

- A Dissociative Anesthetic may cause Vertical Gaze Nystagmus, especially at high doses. A Narcotic Analgesic will not cause Vertical Gaze Nystagmus.
- This is another Overlapping Effect.
- We may see Vertical Gaze Nystagmus in this subject.

## LOC

## Reveal the third line of the visual.

- Ask students: "Can we expect to see a Lack of Convergence?"
- A Dissociative Anesthetic causes Lack of Convergence; Narcotic Analgesics do not.
- Another Overlapping Effect.
- We can expect to see Lack of Convergence.

## Pupil Size

• Ask students: "What are we likely to see when we check the size of this subject's pupils?"

## Reveal the fourth line of the visual.

- A Dissociative Anesthetic doesn't affect pupil size, but a Narcotic Analgesic constricts pupils.
- This is another Overlapping Effect.
- We can expect to see constricted pupils with this subject.

## Reaction to Light

• Ask students: "What are we likely to observe when we check the reaction of this subject's pupils to light?"

## Reveal the fifth line of the visual.

- A Dissociative Anesthetic doesn't affect pupil's Reaction to Light; but a Narcotic Analgesic usually produces "little to no" reaction to light.
- Point out that the combination of Dissociative Anesthetics and a Narcotic Analgesic produces Overlapping Effects on all major eye indicators of drug impairment.
- This, too, is an Overlapping Effect.
- We can expect "little to no" reaction in this subject's pupils.

## Pulse Rate

• Ask students: "What can we expect to find when we check this subject's pulse rate?

## Reveal the sixth line of the visual.

- A Dissociative Anesthetic usually causes pulse rate to be above normal; a Narcotic Analgesic usually produces a below normal pulse rate.
- This is our first Antagonistic Effect.
- We cannot predict what this subject's pulse rate will be.

- The pulse rate could be above normal, or below normal, or within the normal range.
- This subject's pulse rate will depend on many factors, including:
  - o How much of each drug was taken.
  - o How and when each drug was taken.
  - How tolerant the subject is of each drug.

## Blood Pressure

• Ask students: "What are we likely to find when we check this subject's blood pressure?"

## Reveal the seventh line of the visual.

- A Dissociative Anesthetic usually elevates blood pressure; a Narcotic Analgesic usually lowers blood pressure.
- This is another Antagonistic Effect.
- We can't predict what the blood pressure will be.
- It could be above normal, below normal, or within the normal range.

## **Temperature**

• Ask students: "What are we likely to find when we check this subject's temperature?"

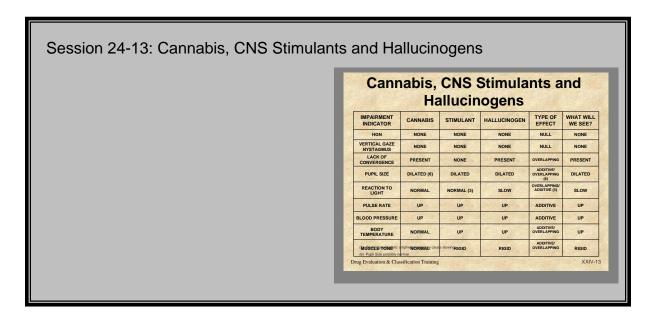
## Reveal the eighth line of the visual.

- A Dissociative Anesthetic usually elevates temperature; a Narcotic Analgesic usually lowers it.
- This, too, is an Antagonistic Effect.
- The temperature could be above normal, or below normal or within the normal range.
- Point out that the combination of a Dissociative Anesthetic and Narcotic Analgesics produce Antagonistic Effects on all three vital signs.

## Muscle Tone

- A Dissociative Anesthetic usually causes rigid muscle tone, a Narcotic Analgesic usually causes flaccid muscle tone.
- This would be an Antagonistic Effect.
- Muscle tone could be normal, rigid, or flaccid.

Solicit students' comments and questions about the combination of a Dissociative Anesthetic and a Narcotic Analgesic.



## Cannabis, Stimulant and Hallucinogens

• Another specific example: consider a person under the influence of Cannabis, a CNS Stimulant and a Hallucinogen.

## HGN

## Reveal the first line of the visual.

 None of the three categories causes HGN, this is an example of the Null Effect.

## VGN

## Reveal the second line of the visual.

 None of the three drug categories cause Vertical Gaze Nystagmus, another example of the Null Effect.

## LOC

## Reveal the third line of the visual.

- Cannabis causes a Lack of Convergence while CNS Stimulants and Hallucinogens do not.
- This is an example of an Overlapping Effect and Lack of Convergence will be present.

## Pupil Size

## Reveal the fourth line of the visual.

- Cannabis usually dilates pupils, CNS Stimulants and Hallucinogens also dilate the pupils.
- This is an example of an Additive or Overlapping Effect.
- Ask students: What effect will take place and the result.
  - o The pupils will be dilated.

## Reaction to Light

## Reveal the fifth line of the visual.

- Cannabis does not effect the Reaction to Light. CNS Stimulants will slow down the reaction. Most Hallucinogens, with some exceptions, will cause a normal Reaction to Light.
- This is an example of either an Overlapping or Additive Effect.
- Ask students: What effect would take place and the result.
  - We could probably see a slow Reaction to Light.

## Pulse Rate

## Reveal the sixth line of the visual.

- Cannabis will normally elevate the pulse rate as will CNS Stimulants and Hallucinogens.
- This is an example of an Additive Effect.
- Ask students: What effect would take place and the result.
  - o The result would be an elevated pulse rate.

## <u>Blood Pressure</u>

## Reveal the seventh line of the visual.

- All three drug categories will elevate blood pressure.
- This is an example of an Additive Effect.
- Ask students: What effect would take place and the result.
  - Blood pressure would be elevated with this combination.

## Body Temperature

## Reveal the eighth line of the visual.

- Cannabis usually causes a normal body temperature. CNS Stimulants and Hallucinogens elevate body temperature.
- This would be an example of an Additive or Overlapping Effect.
- Ask students: What effect would take place and the result.
  - o The body temperature would be elevated with this combination.

## Muscle Tone

## Reveal the ninth line of the visual.

- Cannabis causes a normal muscle tone, while CNS Stimulants and Hallucinogens will cause rigid muscle tone.
- This would be an example of an Additive or an Overlapping Effect.
- Ask students: What effect would take place and the effect.
  - o The muscle tone would be rigid with this combination.

## C. Identifying Expected Indicators of Specific Combinations

Direct the students' attention to the Cumulative Drug Symptomatology Matrix, found in Section XXIV of their Student's Manual. A copy also appears at the end of these lesson plans, for your reference.

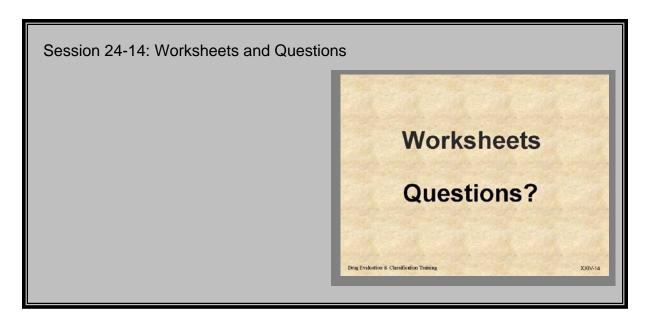
## Drug Symptomatology Matrix

The Matrix outlines the expected results of the drug influence evaluation for each category.

We will refer to the Matrix to help us interpret what we are likely to see when we examine drug combinations.

Remind students that we "never say never" and we "always avoid saying always" when it comes to signs and symptoms of drugs. The Matrix summarizes what we usually see but doesn't guarantee we will always see exactly that, or every indicator.

Show the video of subjects under the influence of specific drug combinations. Point out the Null, Overlapping, Additive and Antagonistic Effects exhibited by the subjects.



## Worksheet Exercises

- Assign the students to work in three member teams. Direct the students' attention to the three worksheets in their Student's Manual.
- Instruct the teams that they have only 15 minutes to fill out all three worksheets (5 minutes per worksheet).
  - o Worksheet #1: Dissociative Anesthetic and a Hallucinogen.
  - o Worksheet #2: Cannabis and CNS Depressant.
  - o Worksheet #3: CNS Depressant and CNS Stimulant.
- Solicit students' questions about this assignment.
- Tell the teams to start working. Terminate their work after 15 minutes.

## <u>Discussion of Worksheets</u>

- For each worksheet, select a team to lead the discussion. Critique and correct the students' analyses of the drug combinations, as appropriate.
- Solicit students' comments and questions about drug combinations.

## INDICATORS CONSISTENT WITH DRUG CATEGORIES

|                        | CNS<br>DEPRESSANTS     | CNS<br>STIMULANTS | HALLUCINOGENS | DISSOCIATIVE<br>ANESTHETICS | NARCOTIC<br>ANALGESICS    | INHALANTS              | CANNABIS    |
|------------------------|------------------------|-------------------|---------------|-----------------------------|---------------------------|------------------------|-------------|
| HGN                    | PRESENT                | NONE              | NONE          | PRESENT                     | NONE                      | PRESENT                | NONE        |
| VGN                    | PRESENT<br>(HIGH DOSE) | NONE              | NONE          | PRESENT                     | NONE                      | PRESENT (HIGH<br>DOSE) | NONE        |
| LACK OF<br>CONVERGENCE | PRESENT                | NONE              | NONE          | PRESENT                     | NONE                      | PRESENT                | PRESENT     |
| PUPIL SIZE             | NORMAL (1)             | DILATED           | DILATED       | NORMAL                      | CONSTRICTED               | NORMAL (4)             | DILATED (6) |
| REACTION TO<br>LIGHT   | SLOW                   | SLOW              | NORMAL (3)    | NORMAL                      | LITTLE TO<br>NONE VISIBLE | SLOW                   | NORMAL      |
| PULSE RATE             | DOWN (2)               | UP                | UP            | UP                          | DOWN                      | UP                     | UP          |
| BLOOD<br>PRESSURE      | DOWN                   | UP                | UP            | UP                          | DOWN                      | UP/DOWN (5)            | UP          |
| BODY<br>TEMPERATURE    | NORMAL                 | UP                | UP            | UP                          | DOWN                      | UP/DOWN/NORMAL         | NORMAL      |
| MUSCLE TONE            | FLACCID                | RIGID             | RIGID         | RIGID                       | FLACCID                   | NORMAL OR<br>FLACCID   | NORMAL      |

FOOTNOTE: These indicators are those most consistent with the category, keep in mind that there may be variations due to individual reaction, dose taken and drug interactions.

<sup>(1)</sup> Soma, Quaaludes and some anti-depressants usually dilate pupils.

<sup>(2)</sup> Quaaludes, ETOH and some anti-depressants may elevate.

<sup>(3)</sup> Certain psychedelic amphetamines may cause slowing.

<sup>(4)</sup> Normal, but may be dilated.

<sup>(5)</sup> Down with anesthetic gases, up with volatile solvents and aerosols.

<sup>(6)</sup> Pupil size possibly normal.

| MAJOR<br>INDICATORS             | CNS<br>DEPRESSANTS  | CNS<br>STIMULANTS  | HALLUCINOGENS  | DISSOCIATIVE<br>ANESTHETICS  | NARCOTIC<br>ANALGESICS   | INHALANTS  | CANNABIS  |
|---------------------------------|---|--|--|--|--|--|---|
| GENERAL<br>INDICATORS           | Disoriented Droopy eyes (Ptosis) Drowsiness Drunk-like behavior Gait ataxia Slow, sluggish reactions Thick, slurred speech Uncoordinated  *NOTE: With Methaqualone, pulse will be elevated and body tremors will be evident. Alcohol and Quaaludes elevate pulse. Soma and Quaaludes dilate pupils. | Anxiety Body tremors Dry mouth Euphoria Exaggerated reflexes Excited Eyelid tremors Grinding teeth (Bruxism) Increased alertness Insomnia Irritability Redness to nasal area Restlessness Runny nose Talkative | Body tremors Dazed appearance Difficulty w/speech Disoriented Flashbacks Hallucinations Memory loss Nausea Paranoia Perspiring Poor perception of time and distance Synesthesia Uncoordinated  NOTE: With LSD, piloerection may be observed (goose bumps, hair standing on end). | Blank stare Confused Chemical odor (PCP) Cyclic behavior (PCP) Difficulty w/speech Disoriented Early HGN Onset Hallucinations Incomplete verbal responses Increased pain threshold "Moon Walking" (PCP) Non-communicative Perspiring (PCP) Possibly violent (PCP) Sensory distortions Slow, slurred speech | Constricted pupils Depressed reflexes Drowsiness Droopy eyelids (Ptosis) Dry mouth Euphoria Facial itching Nausea "On the Nod" Puncture marks Slow, low, raspy speech Slowed breathing  NOTE: Tolerant users exhibit relatively little psychomotor impairment. | Bloodshot, watery eyes Confusion Disoriented Flushed face Intense headaches Lack of muscle control Non-communicative Odor of substance Possible nausea Residue of substance Slow, thick, slurred speech  **NOTE: Anesthetic gases cause below normal blood pressure; volatile solvents and aerosols cause above normal blood pressure. | Body tremors Disoriented Debris in mouth Eyelid tremors Impaired perception of time & distance Increased appetite Marked reddening of conjunctiva Odor of Marijuana Possible paranoia Relaxed inhibitions |
| DURATION OF<br>EFFECTS          | Barbiturates: 1-16 hours  Tranquilizers: 4-8 hours  Methaqualone: 4-8 hours   | Cocaine: 5-90 minutes  Amphetamines: 4-8 hours  Meth: 12 hours   | Duration varies widely from one hallucinogen to another.  LSD: 4-6 hours  Psilocybin: 2-3 hours  | PCP Onset: 1-5 minutes  Peak Effects: 15-30 minutes  Exhibits effects up to 4-6 hours  DXM: Onset 15-30 min. Effects 3-6 hours   | Heroin: 4-6 hours  Methadone: Up to 24 hours  Others: Vary   | 6-8 hours for most<br>volatile solvents  Anesthetic gases and<br>aerosols – very short<br>duration   | 2-3 hours – exhibit<br>effects<br>(Impairment may<br>last up to 24<br>hours, without<br>awareness effects.)   |
| USUAL METHODS OF ADMINISTRATION | Oral<br>Injected<br>(occasionally)  | Insufflation (snorting) Smoked Injected Oral   | Oral Insufflation Smoked Injected Transdermal  | Smoked (PCP) Oral Insufflation (PCP) Injected (PCP) Eye drops  | Injected Oral Smoked Insufflation  | Insufflation (Historically, have been taken orally.)   | Smoked<br>Oral  |
| OVERDOSE SIGNS                  | Shallow breathing Cold, clammy skin Pupils dilated Rapid, weak pulse Coma Shallow breathing   | Agitation Increased body temperature Hallucinations Convulsions  | Long intense "trip"  | Long intense "trip"  | Slow, shallow<br>breathing<br>Clammy skin<br>Coma<br>Convulsions   | Coma   | Fatigue<br>Paranoia   |

## D. Specific Examples of Drug Combinations: An Exercise for the Student

On the final five pages of this session, you will find examples of specific drug combinations. The expected results for the first two of these combinations (Cannabis and Stimulants, and Dissociative Anesthetic and Narcotic Analgesic) have been worked out for you. Study those examples, then complete the work sheets for the three remaining combinations.

# CANNABIS AND CNS STIMULANT IN COMBINATION

| I <del></del>                 |                              |                                   |                               |                     |
|-------------------------------|------------------------------|-----------------------------------|-------------------------------|---------------------|
| IMPAIRMENT<br>INDICATOR       | EFFECT DUE<br>TO<br>CANNABIS | EFFECT DUE<br>TO CNS<br>STIMULANT | TYPE OF<br>COMBINED<br>EFFECT | WHAT WILL<br>WE SEE |
| VERTICAL<br>GAZE<br>NYSTAGMUS | NONE                         | NONE                              | NULL                          | NONE                |
| LACK OF<br>CONV.              | PRESENT                      | NONE                              | OVERLAPPING                   | PRESENT             |
| PUPIL<br>SIZE                 | DILATED<br>OR NORMAL         | DILATED                           | OVERLAPPING<br>OR ADDITIVE    | DILATED             |
| REACTION TO<br>LIGHT          | NORMAL                       | SLOW                              | OVERLAPPING                   | SLOW                |
| PULSE<br>RATE                 | UP                           | UP                                | ADDITIVE                      | UP                  |
| BLOOD<br>PRESSURE             | UP                           | UP                                | ADDITIVE                      | UP                  |
| BODY<br>TEMP                  | NORMAL                       | UP                                | OVERLAPPING                   | UP                  |
| MUSCLE<br>TONE                | NORMAL                       | RIGID                             | OVERLAPPING                   | RIGID               |

# DISSOCIATIVE ANESTHETIC AND NARCOTIC ANALGESIC IN COMBINATION

|                                 | I                              |                           |                               | 1                            |
|---------------------------------|--------------------------------|---------------------------|-------------------------------|------------------------------|
| IMPAIRMENT<br>INDICATOR         | EFFECT DUE TO<br>PHENCYCLIDINE | EFFECT DUE<br>TO HEROIN   | TYPE OF<br>COMBINED<br>EFFECT | WHAT WILL<br>WE SEE          |
| HORIZONTAL<br>GAZE<br>NYSTAGMUS | PRESENT                        | NONE                      | OVERLAPPING                   | PRESENT                      |
| VERTICAL<br>GAZE<br>NYSTAGMUS   | PRESENT                        | NONE                      | OVERLAPPING                   | PRESENT                      |
| LACK OF<br>CONV.                | PRESENT                        | NONE                      | OVERLAPPING                   | PRESENT                      |
| PUPIL<br>SIZE                   | NORMAL                         | CONSTRICTED               | OVERLAPPING                   | CONSTRICTED                  |
| REACTION TO<br>LIGHT            | NORMAL                         | LITTLE OR<br>NONE VISIBLE | OVERLAPPING                   | LITTLE OR<br>NONE VISIBLE    |
| PULSE<br>RATE                   | UP                             | DOWN                      | ANTAGONISTIC                  | DOWN/<br>NORMAL/UP           |
| BLOOD<br>PRESSURE               | UP                             | DOWN                      | ANTAGONISTIC                  | DOWN/<br>NORMAL/UP           |
| BODY<br>TEMP                    | UP                             | DOWN                      | ANTAGONISTIC                  | DOWN/<br>NORMAL/UP           |
| MUSCLE<br>TONE                  | RIGID                          | FLACCID                   | ANTAGONISTIC                  | RIGID/<br>FLACCID/<br>NORMAL |

## WORKSHEET #1 KETAMINE AND LSD

| IMPAIRMENT<br>INDICATOR         | EFFECT DUE<br>TO<br>DISSOCIATIVE<br>ANESTHETICS | EFFECT DUE TO<br>HALLUCINOGEN<br>(Hall) | TYPE OF<br>COMBINED<br>EFFECT* | WHAT<br>WILL WE<br>SEE |
|---------------------------------|---|---|--------------------------------|------------------------|
| HORIZONTAL<br>GAZE<br>NYSTAGMUS |   |   |                                |                        |
| VERTICAL GAZE<br>NYSTAGMUS      |   |   |                                |                        |
| LACK OF<br>CONV.                |   |   |                                |                        |
| PUPIL<br>SIZE                   |   |   |                                |                        |
| REACTION TO<br>LIGHT            |   |   |                                |                        |
| PULSE<br>RATE                   |   |   |                                |                        |
| BLOOD<br>PRESSURE               |   |   |                                |                        |
| BODY<br>TEMP                    |   |   |                                |                        |
| MUSCLE<br>TONE                  |   |   |                                |                        |

<sup>\*</sup>Null; Overlapping; Additive; or, Antagonistic

## WORKSHEET #2 CANNABIS AND CNS DEPRESSANT

| IMPAIRMENT<br>INDICATOR         | EFFECT DUE<br>TO<br>CANNABIS | EFFECT DUE<br>TO<br>DEPRESSANT | TYPE OF<br>COMBINED<br>EFFECT* | WHAT WILL<br>WE SEE |
|---------------------------------|------------------------------|--------------------------------|--------------------------------|---------------------|
| HORIZONTAL<br>GAZE<br>NYSTAGMUS |                              |                                |                                |                     |
| VERTICAL GAZE<br>NYSTAGMUS      |                              |                                |                                |                     |
| LACK OF<br>CONV.                |                              |                                |                                |                     |
| PUPIL<br>SIZE                   |                              |                                |                                |                     |
| REACTION TO<br>LIGHT            |                              |                                |                                |                     |
| PULSE<br>RATE                   |                              |                                |                                |                     |
| BLOOD<br>PRESSURE               |                              |                                |                                |                     |
| BODY<br>TEMP                    |                              |                                |                                |                     |
| MUSCLE<br>TONE                  |                              |                                |                                |                     |

\*Null; Overlapping; Additive; or, Antagonistic

## WORKSHEET #3 CNS STIMULANT AND CNS DEPRESSANT

| IMPAIRMENT<br>INDICATOR         | EFFECT DUE<br>TO CNS<br>STIMULANT | EFFECT DUE<br>TO<br>DEPRESSANT | TYPE OF<br>COMBINED<br>EFFECT* | WHAT WILL<br>WE SEE |
|---------------------------------|-----------------------------------|--------------------------------|--------------------------------|---------------------|
| HORIZONTAL<br>GAZE<br>NYSTAGMUS |                                   |                                |                                |                     |
| VERTICAL GAZE<br>NYSTAGMUS      |                                   |                                |                                |                     |
| LACK OF<br>CONV.                |                                   |                                |                                |                     |
| PUPIL<br>SIZE                   |                                   |                                |                                |                     |
| REACTION TO<br>LIGHT            |                                   |                                |                                |                     |
| PULSE<br>RATE                   |                                   |                                |                                |                     |
| BLOOD<br>PRESSURE               |                                   |                                |                                |                     |
| BODY<br>TEMP                    |                                   |                                |                                |                     |
| MUSCLE<br>TONE                  |                                   |                                |                                |                     |

 $\hbox{*Null; Overlapping; Additive; or, Antagonistic}$ 

## SESSION XXV

PRACTICE: TEST INTERPRETATION

## SESSION XXV PRACTICE: TEST INTERPRETATION

Upon successfully completing this session the student will be able to:

- Analyze the results of completed drug influence evaluations and identify the category or categories of drugs affecting the individual examined.
- Describe the basis for the drug category identification.

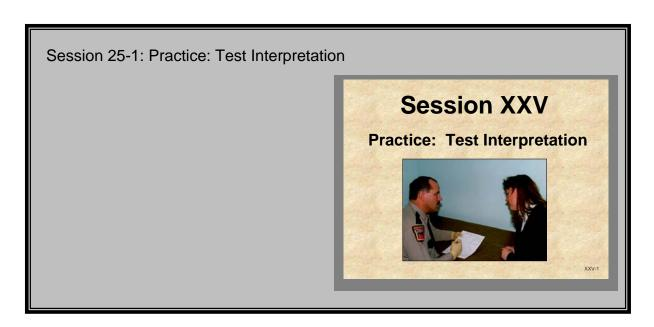
## **CONTENT SEGMENTS**

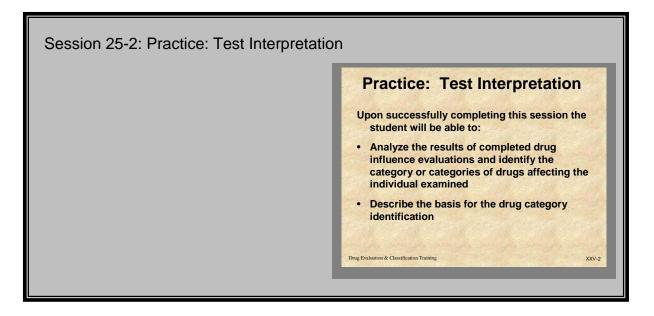
- A. Interpretation Demonstrations
- B. Interpretation Practice

## **LEARNING ACTIVITIES**

- Instructor Led Demonstrations
- Small Group Practice
- Participant Led Presentations

## I. ALCOHOL WORKSHOP





Briefly review the objectives, content and activities of this session.

## A. Interpretation Demonstrations

Case One: Subject Allen

Preliminary Examination:

• Review the results of the Preliminary Examination of Subject Allen.

 Ask students: "What category or categories of drugs would produce preliminary examination results consistent with this exemplar?" Probe to draw out the basis for students' responses.

## Eye Examinations:

- Review the results of the Eye Examinations of Subject Allen.
- Ask students to discuss the category or categories of drugs that would cause these eye examination results.

## Psychophysical Tests:

- Review the results of the Psychophysical Tests of Subject Allen.
- Ask students to discuss the category or categories of drugs that would produce these psychophysical results.

## Vital Signs Examinations:

- Review the results of the Vital Signs Examinations of Subject Allen.
- Ask students to discuss the category or categories of drugs that would produce these results.

## Dark Room Examinations:

- Review the results of the Dark Room Examinations of Subject Allen.
- Ask students to discuss the category or categories of drugs that would produce these results.

#### Other Evidence:

- Review the results of the examinations for injection sites and muscle tone, and of the final interview of Subject Allen.
- Ask students to comment on the category or categories of drugs that would be consistent with all of the evidence on this exemplar.

## Opinions of Evaluator:

 Point out that the evidence indicates that Subject Allen is under the influence of Cannabis.

Solicit students' questions concerning this demonstration.

## Case Two: Subject Brown

• Direct students to review the "Subject Brown" exemplar.

## Preliminary Examination:

- Review the results of the Preliminary Examination of Subject Brown.
- Ask students: "What category or categories of drugs would produce preliminary examination results consistent with this exemplar?" Probe to draw out the basis for students' responses.

## Eye Examinations:

- Review the results of the Eye Examinations of Subject Brown.
- Ask students to discuss the category or categories of drugs that would cause these eye examination results.

## Psychophysical Tests:

- Review the results of the Psychophysical Tests of Subject Brown.
- Ask students to discuss the category or categories of drugs that would produce these psychophysical test results.

## Vital Signs Examinations:

- Review the results of the Vital Signs Examinations of Subject Brown.
- Ask students to discuss the category or categories of drugs that would produce these results.

## Dark Room Examinations:

- Review the results of the Dark Room Examinations of Subject Brown.
- Ask students to discuss the category or categories of drugs that would produce these results.

#### Other Evidence:

- Review the results of the examinations for injection sites and muscle tone, and of the final interview of Subject Brown.
- Ask students to comment on the category or categories of drugs that would be consistent with all of the evidence on this exemplar.

## Opinions of Evaluator:

• Point out that the evidence indicates that Subject Brown is under the influence of a Dissociative Anesthetic and Cannabis.

Solicit students' questions concerning this demonstration.

## B. Hands-On Practice

## **Team Practice**

• Assign students to work in teams of 3 or 4 members.

Review and discussion of exemplars by teams.

- Tell teams that they are to review three exemplars (Subjects Cole, Davis, and Elliott). Team members are to discuss the evidence among themselves and reach a conclusion concerning the category or categories of drugs, if any.
- Teams will present their conclusions to the entire class.
- Allow teams approximately 15 minutes to review the three exemplars and reach their conclusions.

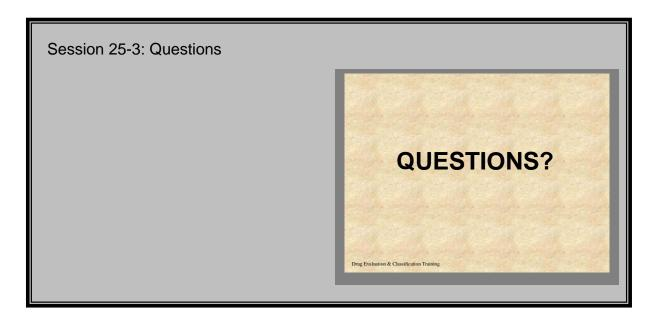
## Feedback of results:

Poll the teams to determine their conclusions concerning the category or categories of drugs present in each subject.

- Subject Cole
- Subject Davis
- Subject Elliott

## Session Wrap-Up

• Offer appropriate comments concerning the teams' performance.



• Solicit students' comments and questions concerning this practice session.

## DRUG CATEGORIES FOR INTERPRETATION PRACTICE

SUBJECT CATEGORY(IES)

Allen Cannabis

Brown Dissociative Anesthetics (PCP) and Cannabis

Cole Inhalants

Davis Narcotic Analgesic

Elliott Hallucinogen

|  |                               | DF   | RUG I              | NFL   | UENC                             | EEV                           | AL                | UAT   | ION  |                             |  |    |
|--|-------------------------------|--|--------------------|---|----------------------------------|-------------------------------|-------------------|---|--|-----------------------------|--|----|
| Evaluator<br>Tpr. Chris Erickson, Minn                   | esota S.P.                    |  | DRE 566            | 1   | Rolling 07-0                     |                               |                   | Session XXV - #1                                    |  |                             |  |    |
| Recorder/Witness Lt. Doug Thooft, Minneso                | ta State Pat                  | rol  | ☐ Fatal            |   | ury Prop                         |                               |                   |   | 779445                                     |                             |  |    |
| Arrestee's Name (Last, First, Mid<br>Allen, Thomas E.    | ddle)                         |  | Date of I<br>9/3/7 |   | Sex<br>M                         | Race<br>W                     |                   |   | ficer (Name                                |                             | State Patrol #3455   |    |
| Date Examined / Time /Location                           |                               |  | Breath R           |   |                                  | Refused                       |                   | , Detil .   |  | Chemical Test               |  |    |
|  | a Co. Jail                    |  | Results:           |   |                                  | rument #:                     |                   |   |  |                             | sts refused  |    |
| Miranda Warning Given<br>Given By: Tpr. Stanton          | ☐ Yes☐ No                     | Cookies  | e you eater        | ew hou  | ırs ago"                         | Coffee                        | e you t           | bu been drinking? How much? Time of last drink? N/A |  |                             |  |    |
|  | hen did you la<br>Don't remer |  |                    |   |                                  |                               |                   |   | Are you diabetic or epileptic?  ☐ Yes ⊠ No |                             |  |    |
| Do you take insulin?                                     | John Cromer                   |  | ou have any        | have any physical defects? Are you under the care of a doctor or dentist? |                                  |                               |                   |   |  |                             | ctor or dentist?   |    |
| ☐ Yes ⋈ No Are you taking any medication o               | r druge?                      |  |                    | Yes ⊠ No ☐ Yes ⊠ No ☐ Coordination:                                       |                                  |                               |                   |   |  | 01                          |  |    |
| ☐ Yes ⊠ No   | i diago:                      |  | 1000000            |   | ve, slow, o                      | lisintere                     | sted              |   |  |                             | ed, unsteady   |    |
| Speech: Slow, thick                                      |                               | Breath   | Odor: Sta          | le odo  | r                                |                               |                   | Face: No  | rmal                                       |                             |  |    |
| Corrective Lenses: ⊠ None ☐ Glasses ☐ Contacts, if so    | □ Hard                        | □ Soft   |                    | nal 🗆 l   | ned Conjunct<br>Bloodshot [      | ☐ Watery                      |                   | Blindness  None                                     | s:<br>□ Left [                             | ☐ Right                     | Tracking:  ⊠ Equal □ Unequal   |    |
| Pupil Size:  | ain)                          |  |                    |   | Vertical Nyst  ☐ Yes  ☑          |                               |                   |   | ollow stime<br>Yes \[ \] N                 |                             | Eyelids Normal  Droopy   |    |
| Pulse and time   | HGN                           | 20/7/12  | Left               | Eye   | Right Eye                        | _                             | C                 | onvergen  |  | 34                          | ONE LEG STAND  | 36 |
| 1. 90 / 2040   | Lack of Sm<br>Maximum I       |  |                    | No  | No                               | -                             | ~~~               | 56  |  |                             | (6) (8)26)   |    |
| 2. <u>88</u> / <u>2056</u><br>3. <u>90</u> / <u>2110</u> | Angle of Or                   | ACCORDONATE OF THE PARTY OF THE |                    | No<br>one   | None<br>None                     | $\dashv$                      | Right             | 2   |  |                             | 17   |    |
| Romberg Balance  | Walk and                      | 2332   |                    | one   |                                  | keep balanc                   |                   |   | left eve                                   | 1                           |  |    |
| Eyelid tremors<br>Circular sway                          | 2500=                         | DO 9   |                    |   | Misses I<br>Steps of<br>Raises a | alking<br>heel-toe<br>If line |                   | X<br>XX   | 2 <sup>nd</sup> Nine  X  X                 |                             | Sways while balancing (1<br>Uses arms to balance (2/1<br>Hopping (0/0)<br>Puts foot down (1/2) |    |
| Internal clock<br>43 estimated as 30 seconds             | Describe T                    | urn: As in   | structed,          | structed, but slow  |                                  |                               |                   | tt (explain): N/A Type of footwear: Sandal          |  |                             | footwear: Sandals  |    |
| Draw lines to spo  | ots touched                   |  | PUPII              | SIZE  | 2.5 - 5.0                        |                               | rknes:<br>0 – 8.5 |   | Direct<br>2.0 – 4.5                        | Nasal area                  | a:   |    |
|  |                               |  | Left               | Eye   | 7.0                              |                               | 9.0               |   | 6.0  | Clear                       | <u> </u>   |    |
| B ()   | \\ \                          | 4  | Righ               | t Eye   | 7.0                              |                               | 9.0               |   | 6.0  | Oral cav<br>Brownis         | ity:<br>h-green coating on tongue  |    |
| 2 7 3115   | 3/1                           | î  |                    | -   |                                  |                               | REBO              | UND DI  | LATION<br>(es 🖾 l                          |                             | REACTION TO LIGHT:   |    |
|  |                               | <u>7</u>   |                    |   | RIGH                             | T ARM                         |                   |   |  | LEFT                        |  |    |
| ~  | 1                             | ₹/<br>27   |                    |   | 2                                |                               | ,                 | _   |  | -                           | 73   |    |
|  | 1 2                           | 6/   |                    |   |                                  |                               | D                 | <u> </u>  |  | NEW YORK                    |  |    |
| Eyelid tremors   |                               |  |                    |   |                                  |                               | ~                 |   |  |                             |  |    |
| Blood pressure   | Tempe                         | rature   | -                  | ع   |                                  |                               | ~                 |   | _  | _                           |  |    |
| 152/92<br>Muscle tone:                                   | 98                            |  |                    | ,   | 2                                |                               | _                 | _   | _  |                             | 2  |    |
| Normal ☐ Flaccid Comments:                               |                               | Rigid  |                    |   |                                  |                               |                   | Nothing   | g observe                                  | ed                          |  |    |
| What drugs or medications have<br>"Nothing"              |                               | N/A  |                    |   |                                  |                               | Time o<br>No an   | swer  | No an                                      | swer                        | s used? (Location)   |    |
| Date / Time of arrest:<br>03/21/07 1940                  |                               |  |                    |   |                                  |                               |                   |   |  |                             |  |    |
| Officer's Signature:                                     | 2000                          |  | DRE#               |   | Reviewed/ap                      |                               | /date             | :   |  |                             |  |    |
|  | Rule Out<br>Medical           | ☐ Alcoho   | ı                  |   |                                  | CNS Stin                      |                   | 1.0   | ☐ Dissociate ☐ Narcotic                    | ive Anesthetic<br>Analgesic | ☐ Inhalant ☐ Cannabis  |    |

Suspect: Allen, Thomas E.

- **1. LOCATION:** The evaluation was conducted in the interview room at the Dakota Co. Jail.
- **2. WITNESSES:** Lt. Doug Thooft of the M.S.P. witnessed and recorded the evaluation.
- **3. BREATH ALCOHOL TEST:** Allen's breath test was 0.00%.
- 4. NOTIFICATION AND INTERVIEW OF THE ARRESTING OFFICER: Writer was on duty when contacted by Tpr. Stanton requesting a drug evaluation. Writer met Tpr. Stanton at the Dakota County Jail where she advised that she had arrested Allen for DUI after observing his vehicle without headlights and driving 15 mph under the posted speed limit. The suspect seemed disoriented and had slow, unsteady movements. He had poor balance and coordination and was unable to perform the SFST's as directed.
- 5. INITIAL OBSERVATION OF SUSPECT: Writer first observed the suspect in the interview room at the jail. He was seemed disinterested in what was going on around him. He had poor coordination and balance. His speech was slow and thick.
- 6. MEDICAL PROBLEMS AND TREATMENT: None noted or stated.
- 7. PSYCHOPHYSICAL TESTS: Romberg Balance: Suspect had an approximate 2" circular sway and estimated 30 seconds in 43 seconds. Walk & Turn: Suspect lost his balance during the instructions stage and raised his arms for balance. He stepped off the line twice, once during the first nine steps and once during the second nine steps. He also had lower body tremors when performing the test. One Leg Stand: Suspect swayed while balancing, used his arms for balance and put his foot down once while standing on his left foot and twice when standing on his right foot. Finger to Nose: Suspect missed the tip of his nose on four of the six attempts and exhibited eyelid tremors.
- **8. CLINICAL INDICATORS:** Suspect had a lack of convergence and his pupils were dilated. His pulse was at the high end of normal. His B/P was above normal range.
- **9. SIGNS OF INGESTION:** The suspect had a brownish-green coating on his tongue.
- 10. SUSPECT'S STATEMENTS: Suspect denied using drugs.
- 11. **DRE'S OPINION:** In my opinion Allen is under the influence of *Cannabis* and unable to operate a vehicle safely.
- **12. TOXICOLOGICAL SAMPLE:** The suspect provided a blood sample.
- 13. MISCELLANEOUS: Suspect had eyelid and body tremors throughout the evaluation.

|  |  | DR                 | RUGI   | NF   | LUENC                   | E EV   | ALI          | UATION              |                          |                   |             |                  |
|--|--|--------------------|--|--|-------------------------|--|--------------|---------------------|--------------------------|-------------------|-------------|------------------|
| Evaluator  |  |                    | DRE  | #  | Rolling                 | Log#   | T            |                     |                          |                   | 10020       |                  |
| Officer Petrona Cumming                              | gs, LAPD   |                    | 10176  |  | 07-0                    | 8-15   |              |                     | Session                  | XXV               | - #2        |                  |
| Recorder/Witness Sgt. Mike Delgadillo, LA            |  |                    | ☐ Fatal  |  | njury   Prop            |  |              | se # 07-776810      | 2                        |                   |             |                  |
| Arrestee's Name (Last, First, M                      | iddle)   |                    | Date of I  | -911   | Sex                     | Race   |              | sting Officer (Nar  |                          |                   |             |                  |
| Brown, Jerome A.  Date Examined / Time /Location     | n  | -                  | 4/6/7<br>Breath R  |  | M                       | B<br>st Refused I  |              | icer Helen Pal      | Chemical T               |                   | 7785        | DI 15            |
| 08/21/07 2210  | Parker Center  |                    | Results:   | 0.00   | Ins                     | trument #:   | #: 451130 Te |                     |                          | tests refus       |             | Blood            |
| Miranda Warning Given<br>Given By: Ofc. Pallares     |  | hat have<br>o resp | A STATE OF THE PARTY OF THE PAR | n today  | y? When?                | What have<br>No resp   |              |                     | How much?                | 1000              | ime of last | drink?           |
|  | When did you last sle  |                    | How long Are you sick or injured? Are y  |  |                         |  |              |                     | c or epileptic           |                   |             |                  |
|  | Eat? I had a ho  |                    | g" ☐ Yes ☐ No No response ☐ Yes ☐ No N   |  |                         |  |              |                     | o No resp                | onse              |             |                  |
| Do you take insulin?                                 |  |                    |  |  | ical defects?           |  |              | Are you under t     |                          |                   | dentist?    |                  |
| ☐ Yes ☐ No No respons  Are you taking any medication |  | Ш                  |  | es No "I didn't drink anything" Yes No No response Attitude: Coordination: |                         |  |              |                     |                          |                   |             |                  |
| ☐ Yes ☒ No Answered                                  |  |                    | 100000000000000000000000000000000000000  |  | non-respon              | nsive  |              |                     | Very po                  |                   | gering      |                  |
| Speech: Slow, repetitive at                          |  | Breath             |  |  | marijuana               |  | 1            | Face: Sweaty, bl    |                          | or, oraș          | 8011118     |                  |
| Corrective Lenses: None                              | ,  |                    |  |  | ened Conjunc            |  |              | Blindness:          |                          | Tracl             | king:       |                  |
| Glasses Contacts, if s                               | so Hard S  | oft                | ☐ Norn   | nal 🗵  | Bloodshot               | The state of the s |              | None ☐ Left         |                          |                   | *           | Unequal          |
| Pupil Size:  |  |                    |  |  | Vertical Nys<br>⊠ Yes [ | □ No   | 4            | Able to follow stin |                          | Eyel              |             | Normal<br>Droopy |
| Pulse and time                                       | HGN  |                    | Left   | Eye  | Right Ey                | e  | Co           | onvergence          |                          | ONE I             | LEG STA     | ND               |
| 1. 108 / 2218  | Lack of Smooth   |                    |  | es   | Yes                     | _  |              |                     |                          | (5                | 16/8/20     | 375)             |
| 2110 / _2230   | Maximum Devia  | tion               |  | es   | Yes                     | _ \  |              |                     | '                        | C                 | A)          | 3                |
| 3. 108 / 2242<br>Romberg Balance                     | Angle of Onset Walk and Turn   | toot               | 3  | 30   | 30                      |  | Right e      | ve Left eve         | _                        | 0                 | (R) (L      | ) (              |
| Romoerg Balance                                      | M M M  |                    | имм  | MA   | A Cannot                | keep balance   | . <u>X</u>   | X                   |                          |                   | UU          | (R)              |
| 1" 1" 3" 3"  |  |                    |  | 1  | 1                       | oo soon  |              |                     |                          |                   |             |                  |
| 00   | 000  | 0 10               | 300  | DE   | (a)                     |  | -            |                     | L R                      |                   |             |                  |
|  | Stops walking   Nine   2 <sup>nd</sup> Nine   Sways while balancing (2/2)                |                    |  |  |                         |  |              |                     |                          | alancing (2/2)    |             |                  |
|  | Stops walking X Sways with balancing (2/2)  Misses heel-toe X Uses arms to balance (2/3) |                    |  |  |                         |  |              |                     |                          |                   |             |                  |
|  | MMN  | M M                | МММ  | MN   | ИS                      |  | All          | Steps All Step      | s 🗆 🗆                    | Hoppi             | ng (0/0)    |                  |
|  |  |                    |  | Week C   | Steps o                 |  |              |                     |                          | Puts fo           | oot down    | (3/3)            |
| Very rigid   | An   | ns and             | d legs rig   | egs rigid Raises arms Constant Constant Actual steps taken 9 9             |                         |  |              |                     |                          | Ė                 |             |                  |
| Internal clock<br>55 estimated as 30 seconds         | Describe Turn:   | Stoppe             | ed, walke  |  |                         |  |              |                     | Type o                   | of footwe         | ear:        |                  |
| Draw lines to sp                                     |  |                    | PUPIL  | SIZE   |                         |  | rkness       | Direct              | Nasal :                  | ng shoes<br>area: |             |                  |
|  |  |                    | Left   | Evo  | 2.5 – 5.                |  | -8.5         | 2.0 - 4.5           | Clear                    |                   |             |                  |
| A 12   | 11 4   |                    | Leit   | Lyc  | 6.0                     |  | 7.5          | 5.0-7.5             | Oral ca                  |                   |             |                  |
|  | )) 4   |                    | Right  | Eve  | 60                      | <del></del>  | 7.5          | 5075                |                          | material          | in teeth    |                  |
| 1/   | - 4  |                    | , tugin  | -3-  | 6.0                     |  | 7.5          | 5.0-7.5             | 0.00                     |                   | m teem      |                  |
| 0000   | >, N V   |                    |  |  | -1                      | F  | REBOU        | UND DILATION        | -                        | REACT             | ION TO I    | JGHT:            |
| CH TH  | 14-11  |                    |  |  |                         |  |              |                     |                          | Norma             |             |                  |
| 1  | X A  |                    |  |  | RIGH                    | T ARM  |              |                     | LEF                      | T ARM             | I           |                  |
|  | 1  |                    |  | E  | 2                       |  | ,            | _                   | (                        |                   | 7           | 4                |
| 67 1   | 1 76   |                    |  |  |                         | _  | _            |                     | $\stackrel{\cdot}{\sim}$ |                   |             | 7                |
|  |  |                    |  |  | _                       |  | ZV)          |                     | With .                   | _                 |             |                  |
| Rigid arm  | IS   |                    |  |  |                         |  |              |                     | -                        | \                 |             |                  |
|  |  |                    |  |  |                         |  |              |                     |                          | _                 | $\sim$      |                  |
| Blood pressure                                       | Temperature  |                    | -  |  |                         |  | _            | _                   | >                        | _                 |             | 4                |
| 148/102  | 99.8   |                    |  | - 1  | 2                       | _  | _            |                     |                          | _                 | 5           | ?                |
| Muscle tone:   |  |                    | 1  |  |                         |  | Not          | ning observed       |                          |                   |             |                  |
| □ Normal □ Flaccid Comments:                         | ⊠ Rig  | d                  |  |  |                         |  | NOU          | ning observed       |                          |                   |             |                  |
| What drugs or medications have                       | you been using?  | How                | much?  |  |                         | T  | ime of       | use? Where          | were the dru             | igs used?         | (Location)  |                  |
| No response (blank stare)                            | FF. 975.   |                    | esponse  |  |                         | N  | lo rest      | oonse "I'm r        | ot saving"               |                   |             | or .             |
| Date / Time of arrest:<br>08/21/07 2130              | Time DRE was no<br>2145  | otilied:           |  | aluatio  | on start time:          | Evaluati<br>2305   | on com       | pletion time:       | Precinct/Sta             | tion:             |             |                  |
| Officer's Signature:                                 | 2173   |                    | DRE#   | 10   | Reviewed/ap             |  | / date:      |                     |                          |                   |             |                  |
| Opinion of Evaluator:                                |  | Alcohol            | 10176  |  |                         | CNS Stime  | ılant        | ☑ Dissocia          | tive Anesthetic          |                   | ☐ Inhalan   | nt               |
|  | Medical 🔲  | CNS Dep            | pressant   |  |                         | Hallucinog   | en           | ☐ Narcotic          |                          |                   | ☐ Cannat    |                  |

Suspect: Brown, Jerome A.

- **1. LOCATION:** The evaluation was conducted in the interview room at Parker Center.
- 2. WITNESSES: Sgt. Mike Delgadillo of the LAPD DRE Unit witnessed the evaluation.
- 3. BREATH ALCOHOL TEST: Brown's breath test was 0.00%.
- 4. NOTIFICATION AND INTERVIEW OF THE ARRESTING OFFICER: Writer was contacted by telephone by Officer Pallares requesting a drug evaluation. Writer and Sgt. Delgadillo contacted Officer Pallares at Parker Center where it was determined that the suspect had nearly hit an officer working a sobriety checkpoint detail. The suspect was non-responsive when contacted. He had a blank stare and was sweating profusely. He performed very poorly on the SFST's and was arrested for DUI.
- 5. INITIAL OBSERVATION OF SUSPECT: Writer first observed the suspect in the Parker Center interview room. He was looking straight ahead with a blank stare. When asked questions he responded slowly and at times did not respond at all. He was perspiring heavily and his speech was slow and thick. When he stood, he would stagger and nearly fell several times.
- **6. MEDICAL PROBLEMS AND TREATMENT:** None noted or stated.
- 7. **PSYCHOPHYSICAL TESTS:** Romberg Balance: Suspect had an approximate 3" side to side sway and estimated 30 seconds in 55 seconds. Walk & Turn: Suspect lost his balance during the instructions, stopped once while walking, missed heel to toe on every step and used his arms for balance. One Leg Stand: The suspect lost his balance while attempting this test and nearly fell and the test was stopped. He also swayed and used his arms for balance. Finger to Nose: Suspect missed the tip of his nose on each attempt and kept his finger in contact with his face on each attempt.
- 8. **CLINICAL INDICATORS:** Suspect had HGN, VGN, Lack of Convergence and Rebound Dilation. His pulse, blood pressure and temperature were above the normal ranges.
- **9. SIGNS OF INGESTION:** Suspect had a marijuana odor on his breath and green vegetable material in his teeth.
- 10. SUSPECT'S STATEMENTS: Suspect denied using any medication or drugs.
- 11. **DRE'S OPINION:** In my opinion Brown is under the influence of a *Dissociative Anesthetic and Cannabis* and unable to operate a vehicle safely.
- 12. TOXICOLOGICAL SAMPLE: The suspect provided a urine sample.
- 13. MISCELLANEOUS:

|  |  | DR           | RUG II            | VF   | LUENC                     | CE EV         | AL  | U         | ATION                   |                  |                                |
|--|--|--------------|-------------------|--|---------------------------|---------------|---|-----------|-------------------------|------------------|--------------------------------|
| Evaluator  |  |              | DRE #             | H  | Rolling                   | Log#          |   |           |                         | ecion V          | XV - #3                        |
| Officer Jon Gonzales, Lo<br>Recorder/Witness   | s Alamos Pl  | )            | 4184<br>Crash:    | ⊠ N  | 07-05<br>None             | -010          | Cas   | se #      | # 07-05-74480           | )                | Α V - #3                       |
| Christine Frank, Albuque<br>Arrestee's Name (Last, First, M  | rque P.D.  |              | ☐ Fatal Date of F |  | iury Pro                  | nerty<br>Race |   |           | ng Officer (Name        |                  |                                |
| Cole, Ricky Lee  | (ddie)   |              | 6/4/8             |  | M                         | W             |   |           | er Tim McCar            |                  | #5500                          |
| Date Examined / Time /Locatio  |  |              | Breath Re         |  | 10.71                     | st Refused [  |   |           |                         |                  |                                |
| 05-07-07, 0200 Albuqu  | ierque P.D.  | I What have  | Results:          |  | y? When?                  | trument #:    | 45704 Test or test<br>we you been drinking? How much? |           |                         |                  | s refused  Time of last drink? |
| Miranda Warning Given<br>Given By: Ofc. McCarson   | □ No   |              | ch "don           |  |                           | Mounta        |   |           |                         |                  |                                |
| Time now/ Actual   | When did you la  |              |                   |  |                           |               |   |           | Are you diabetic        | or epileptic?    |                                |
| the same of the sa | ast night  | 8-9 hou      |                   |  | Yes No                    |               |   |           | ☐ Yes ⊠ No              | a care of a door | tor or dentist?                |
| Do you take insulin?  ☐ Yes ⋈ No   |  |              | Yes ⊠ N           | have any physical defects?  Are you under the care of a doctor or dentifies   Yes ⋈ No  Yes ⋈ No |                           |               |   |           |                         | tor or definist? |                                |
| Are you taking any medication  | or drugs?  |              | Attitu            | ude:   |                           |               |   |           |                         | Coordination     |                                |
| ☐ Yes ⊠ No   |  | T            | h Odor: Rai       |  | wn, passive               | 9             |   | T.        | e: Flushed              | Poor, stum       | ibling                         |
| Speech: Slow, slurred  |  | Breati       |                   |  |                           |               |   | 00,000    |                         |                  | Tr. Alice                      |
| Corrective Lenses: ⊠ None ☐ Glasses ☐ Contacts, if   |  | □ Soft       |                   |  | ened Conjunc  ☑ Bloodshot | Watery        | /   |           | ndness:<br>None  Left   |                  | Tracking: ⊠ Equal □ Unequal    |
| Pupil Size:  | olain)   |              |                   |  | Vertical Ny:<br>☑ Yes     |               |   | Ab        | le to follow stim       |                  | Eyelids Normal Droopy          |
| Pulse and time   | HGN  |              | Left 1            | Eye  | Right Ey                  | /e            |   | 'on-      | vargança                |                  | ONE LEG STAND                  |
| 1. <u>102</u> / <u>0210</u>  | Lack of Sm   |              | t Y               | Zes .  | Yes                       |               |   | OHV       | vergence                |                  | (4(7(9(3(4)6)                  |
| 2. 104 / 0222  | Maximum I  |              |                   | čes<br>35  | Yes                       | -             | 3   | 2         |                         |                  | AND                            |
| 3. 104 / 0232<br>Romberg Balance   | 3. 104 / 0232 Angle of Onset  Romberg Balance Walk and Turn test   |              |                   |  | 35                        |               | Right   |           |                         | -                | OR L                           |
|  | S  |              | M M               |  | Canno                     | t keep balanc | e _2  | XX        |                         | -                |                                |
| 2" 2" 2" 2"  | (a)  | PO T         | toroto            | W-   | Starts                    | too soon      |   |           |                         | ٠                |                                |
|  | / /  | مرت المالية  | 13121             |  | 1=                        |               | 1"  | t Nin     | ne 2 <sup>nd</sup> Nine | L R              | Sways while balancing (2/1)    |
| IYY  | 4  | TO THE       | TENER!            | 200  | 100                       | walking       |   | XX        | X                       |                  | Uses arms to balance (2/1)     |
|  | \ '  | M            | мѕм               | SN   | A .                       | s heel-toe    | X   | XX        | X XXX                   | - O - F          | Hopping (0/0)                  |
|  |  |              |                   |  | 113576                    | off line      |   | Х         | X                       |                  | Puts foot down (3/3)           |
| Circular sway  |  |              |                   |  | Raises                    | steps taken   | _   | X         |                         | N                | early fell, test stopped       |
| Internal clock   | Describe   |              |                   |  |                           | not do tes    | t (exp  | 9<br>plai | in) 9                   |                  | footwear: Boots                |
| 45 estimated as 30 seconds  Draw lines to sp   | Very slow,   |              | PUPIL             | SIZI   | N/A E Room li             | ight Da       | rknes   | 22        | Direct                  | Nasal area       | :                              |
| Diaw intes to sp   | Jots toucher   | •            | 9708088           |  | 2.5 - 5                   | 5.0           | 0 - 8.5   |           | 2.0 - 4.5               | Runny n          | nose, paint smears on face     |
| A //   | 11   | A            | Left              | Lye  | 5.0                       |               | 6.5   |           | 4.0                     | Oral cavity      | v:                             |
|  | <b>→ )</b> ) 4   |              | Right             | t Eye  | 5.0                       |               | 6.5   | _         | 4.0                     | Clear            | ,                              |
| N=   | a h  |              |                   |  | 5.0                       |               |   |           |                         |                  |                                |
| 2 1 918  | J KI   | 1            |                   |  |                           |               | REBO  |           | ND DILATION  ☐ Yes ☑ N  |                  | EACTION TO LIGHT:<br>Jormal    |
|  | Sp 2   | V            |                   |  | RIGI                      | HT ARM        |   | -         |                         | LEFT             |                                |
| 少人至  | XX.  | 3/           |                   |  | ~                         |               | _   |           | _                       |                  |                                |
| (5)  | 1  | 6            |                   | E  |                           |               | 1   |           |                         | (                | -4                             |
|  |  |              |                   |  | K                         |               | S   | 1         |                         | ST.              |                                |
|  |  |              |                   |  |                           |               | -9  |           |                         | -                |                                |
| Swaying Opened eyes  |  |              |                   |  |                           | ^             |   |           | _                       | /                | $\sim$                         |
| Blood pressure   | Tempe  | erature      |                   |  | 5                         |               | 1   |           |                         | /                |                                |
| 142/98   | 98   |              |                   |  | 2                         | +             |   | 1         | \/-                     |                  | - A-                           |
| Muscle tone:  ☑ Normal ☐ Flaccid  Comments:  | 1 1  | Rigid        |                   |  |                           |               | Pain  | nt si     | mears on both           | hands            |                                |
| What drugs or medications hav "Nothing"  | e you been usin  |              | w much?           |  |                           |               | Time o  |           |                         |                  | s used? (Location)             |
| Date / Time of arrest:   | The second secon | was notified | i: Ev             |  | ion start time            |               |   |           | letion time:            | Precinct/Station | n:                             |
| Officer's Signature:   | 0145   |              | DRE#              | 200  | Reviewed/                 | approved by   | / date  | e:        |                         |                  |                                |
| Opinion of Evaluator:  | Rule Out   | ☐ Alcoho     | 4184              |  | L .                       | CNS Stin      | nulant  | Ш         | ☐ Dissociati            | ive Anesthetic   | ☐ Inhalant                     |
|  | Medical  | CNS D        |                   |  |                           | Hallucino     |   |           | ☐ Narcotic              |                  | Cannabis                       |

Suspect: Cole, Ricky L.

- 1. **LOCATION:** The evaluation was conducted at the Albuquerque Police Department.
- 2. WITNESSES: Christine Frank of the Albuquerque Police Department.
- **3. BREATH ALCOHOL TEST:** Cole's breath test was 0.00%.
- 4. NOTIFICATION AND INTERVIEW OF THE ARRESTING OFFICER: Writer was on-duty and was contacted by Officer McCarson requesting a drug evaluation. Officer McCarson advised he detained the suspect after observing him fail to stop at a red traffic light at Central Ave. and University Blvd. The suspect's speech was slow and slurred. He had gold and silver paint on his hands and clothing. He performed poorly on the SFST's.
- 5. INITIAL OBSERVATION OF SUSPECT: Writer first observed the suspect in the interview room at A.P.D. He appeared passive and withdrawn. He had poor balance and coordination. He swayed as he stood and stumbled several times when walking. Gold and silver paint smears were visible on his hands, face and shirt.
- **6. MEDICAL PROBLEMS AND TREATMENT:** None noted or stated.
- 7. PSYCHOPHYSICAL TESTS: Romberg Balance: The suspect swayed approximately 2" in a circular motion and estimated 30 seconds in 45 seconds. When asked how he estimated the 30 seconds the suspect stated, "Just guessed." Walk & Turn: The suspect lost his balance twice during the instructions, stopped walking twice on the first nine steps and once on the second nine steps. He missed heel to toe seven times and stepped off the line twice. One Leg Stand: The suspect was unable to maintain his balance and the test was stopped for safety reasons. Finger to Nose: The suspect was unable to touch the tip of his nose on any of the six attempts, repeatedly opened his eyes and swayed noticeably.
- 8. **CLINICAL INDICATORS:** The suspect had HGN, Vertical Gaze Nystagmus and Lack of Convergence. His pulse and blood pressure were above the normal ranges.
- **9. SIGNS OF INGESTION:** The suspect had a paint-like odor on his breath and paint smears on his hands and face.
- 10. SUSPECT'S STATEMENTS: Suspect denied using any medication or drugs.
- 11. **DRE'S OPINION:** In my opinion Cole is under the influence of an *Inhalant* and unable to operate a vehicle safely.
- **12. TOXICOLOGICAL SAMPLE:** The suspect provided a blood sample.
- 13. MISCELLANEOUS:

|   | DR                 | UG I                           | NF   | LUENC  | E EV                                    | AL               | U  | ATION   |   |   |  |
|---|--------------------|--------------------------------|--|--|---|------------------|--|---|---|---|--|
| Evaluator Sgt. Joe Marcantonio, East Brunswick P.J.   | D.                 | DRE :                          | 27/  | Rolling<br>07-10                               |   |                  | Session XXV- #4  |   |   |   |  |
| Recorder/Witness Ofc. James Angermeir, East Brunswick P   |                    | Crash:                         |  | lone   | erty                                    | Ca               | ise  | # 07-47745  |   |   |  |
| Arrestee's Name (Last, First, Middle)   |                    | Date of I                      | Birth  | Sex  | Race                                    |                  |  | ting Officer (Nam   | e, ID#) ermeir, East Brunswick P.D. #6698 |   |  |
| Davis, Paul Allen Date Examined / Time / Location   | -                  | 1/21/7<br>Breath Re            |  | M  | t Refused                               | _                | Hic  |   | Chemical Test                             |   |  |
| 10/02/07 1925 East Brunswick P.D.   |                    | Results:                       | 0.00   | Inst   | trument #:                              | 43210            |  |   | Test or tes                               | sts refused   |  |
|   | hat have<br>incake |                                | ı today  | y? When?<br>7AM                                | What hav<br>Nothins                     |                  | you been drinking? How much? Time of last drink?  N/A  N/A |   |   |   |  |
| Time now/ Actual When did you last sle  |                    |                                |  |  |   |                  | T  | Are you diabetic  |   |   |  |
| 11 PM/1930 "I don't remember  |                    |                                |  |  |   |                  |  | ☐ Yes ☑ No  |   | otor or dentiet?  |  |
| ☐ Yes ⊠ No  |                    |                                | have any physical defects?  Are you under the care of a doctor or dentist  es ⋈ No  Yes ⋈ No |  |   |                  |  |   | ctor or definist?                         |   |  |
| Are you taking any medication or drugs?  ☐ Yes ☐ No "I'm clean"   |                    | Attitude:<br>Cooperative, slow |  |  |   |                  |  |   | Coordination<br>Poor, unst                |   |  |
| Speech: Slow, low, raspy  | Breath             | Odor: No                       | _  | live, slow                                     |   | T                | Fa   | ace: Drowsy loc   |   | labic   |  |
| Corrective Lenses: ⊠ None ☐ Glasses ☐ Contacts, if so ☐ Hard ☐ So   | off                |                                |  | ened Conjunc                                   |   | v                |  | lindness:   | Right                                     | Tracking:  ☑ Equal ☐ Unequal  |  |
| Pupil Size: 🛛 Equal   | VII.               |                                | T  | Vertical Nys                                   | tagmus                                  |                  | 100  | ble to follow stim  | ulus                                      | Eyelids Normal  |  |
| Unequal (explain) Pulse and time HGN  |                    | Left                           | Eye  | ☐ Yes [<br>Right Ey                            |   |                  |  | ⊠ Yes □ ì   |   | ONE LEG STAND   |  |
| 1 56 / _ 1935 Lack of Smooth  | Pursuit            | 1                              | No   | No   |   |                  | Con  | vergence  |   | 0000 0000   |  |
| 2. 58 / 1950 Maximum Devia  | tion               | 1                              | No   | No   | $\Box$                                  |                  | -  | $\rightarrow$   |   |   |  |
| 3. 56 / 2005 Angle of Onset  Romberg Balance Walk and Turn  | Annt               | N                              | one  | None   |   | Right            | eve  | e Left eve  | -   |   |  |
|   | DE S               | M                              | 300  | Starts to Stops v Misses Steps o Raises Actual | arms<br>steps taken                     |                  | *N<br>XX<br>X<br>X<br>XX<br>9                              | 2nd Nine   2nd Nine   X   XX   XX   XX   XX   XX   XX   X |   | Sways while balancing (1/1) Uses arms to balance (2/3) Hopping (0/0) Puts foot down (3/3)  Test stopped |  |
| Internal clock 68 estimated as 30 seconds Describe Turn   | n: Los             |                                |  | N/A  | ot do tes                               |                  | TIA  |   |   | f footwear: Lace-up boots   |  |
| Draw lines to spots touched   |                    | PUPIL                          |  | 2.5 - 5.                                       |   | arkne<br>.0 – 8. |  | Direct<br>2.0 - 4.5                                       | Nasal are                                 | a;  |  |
| @ // \\ A   |                    | Left                           | Eye  | 1.5  |   | 1.5              |  | 1.5   | Oral cavi                                 | itv:  |  |
|   |                    | Right                          | t Eye  | 1.5  |   | 1.5              |  | 1.5   | Clear                                     | uy.   |  |
| 2 1 3 10 1  |                    |                                | 111  |  |   | REBO             | OU   | ND DILATION  ☐ Yes  | 400                                       | REACTION TO LIGHT: None visible   |  |
|   |                    |                                | LAAGE  | RIGH   | IT ARM                                  | ı                |  |   | LEFT                                      |   |  |
|   |                    |                                |  | 2  |   | <u></u>          | _  |   | (   |   |  |
| (5) 1 (6)   |                    |                                | -  |  | -                                       | 7                | _  |   |   | - 3   |  |
| SALES AND ADDRESS OF THE PARTY |                    |                                |  | _  | 1                                       | 7.50             | 2  |   | The same                                  |   |  |
| Kept leaning forward  |                    |                                |  | (1   |   |                  |  |   |   |   |  |
|   |                    |                                |  | 7  |   | _                | _  |   | >   |   |  |
| Blood pressure Temperature 110/60 97.5  | е                  |                                |  | 4  |   |                  | _  |   |   | 73  |  |
| Muscle tone:  ☐ Normal  Comments:   | gid                |                                | Old  | scarring                                       |   |                  |  | F   | resh oozing                               | puncture wound  |  |
| What drugs or medications have you been using? "I'm not using"  | How                | much?                          |  |  |   | Time No an       |  |   |   | s used? (Location)  |  |
| Date / Time of arrest: Time DRE was n   | otified:           | 13.9%                          |  | on start time:                                 | 100000000000000000000000000000000000000 | tion co          | omp  | pletion time:   | Precinct/Statio                           | on:   |  |
| 10/02/07  |                    | DRE#                           | 925  | Reviewed/a                                     | pproved by                              | y / date         | e:   |   |   |   |  |
|   | Alcohol<br>CNS De  |                                |  |  | CNS Stin                                |                  |  | ☐ Dissocia  | tive Anesthetic<br>Analgesic              | ☐ Inhalant ☐ Cannabis   |  |

Suspect: Davis, Paul M.

- 1. **LOCATION:** The evaluation was conducted in interview room at the E.B.P.D.
- 2. WITNESSES: Officer James Angermeir of the East Brunswick Police Department.
- **3. BREATH ALCOHOL TEST:** Davis' breath test was 0.00%.
- 4. NOTIFICATION AND INTERVIEW OF THE ARRESTING OFFICER: Writer was contacted by radio and advised to contact Officer Angermeir for a drug evaluation. Officer Angermeir advised that he had located the suspect slumped over behind the steering wheel of his vehicle parked along the shoulder of E. Main Street. The vehicle was in drive and his foot was on the brake. The suspect's speech was slow, low and raspy. His coordination was poor and he was very unstable on his feet. He performed poorly on the SFST's and was arrested for DUI.
- 5. INITIAL OBSERVATION OF SUSPECT: Writer first observed the suspect in the interview room at the P.D. He appeared drowsy and was having difficulty keeping his eyes open. His head was nodding forward and he had droopy eyelids. His voice was slow, low and raspy and his pupils appeared to be constricted.
- **6. MEDICAL PROBLEMS AND TREATMENT:** The suspect said he felt sick.
- 7. PSYCHOPHYSICAL TESTS: Romberg Balance: Suspect swayed approximately two inches side to side and two inches front to back. He estimated 30 seconds in 68 seconds. Walk & Turn: Suspect lost his balance twice during the instructions, stopped walking four times, missed heel to toe three times, stepped off the line three times and used his arms for balance. One Leg Stand: Suspect put his foot down numerous times on both the left and right foot and the tests were stopped for safety reasons. Finger to Nose: Suspect missed the tip of his nose on five of the six attempts. His movements were slow and his head was leaning forward towards his chest.
- 8. **CLINICAL INDICATORS:** Suspect's pupils were constricted and showed no visible reaction to light. His pulse, blood pressure and temperature were below the normal ranges.
- **9. SIGNS OF INGESTION:** Fresh oozing puncture mark on the back of the left hand.
- 10. SUSPECT'S STATEMENTS: The suspect made several references to being "clean."
- 11. **DRE'S OPINION:** In my opinion Davis is under the influence of a *Narcotic Analgesic* and unable to operate a vehicle safely.
- **12. TOXICOLOGICAL SAMPLE:** The suspect provided a blood sample.
- 13. MISCELLANEOUS:

|  |                 | DF          | RUGI                                    | NFI            | LUENC                     | CE EV        | AL            | UATION  |                         |                              |  |
|--|-----------------|-------------|---|----------------|---------------------------|--------------|---------------|---|-------------------------|------------------------------|--|
| Evaluator  |                 |             | DRE                                     | #              | Rolling                   | Log#         | T             | The National Control of the Control |                         | *****                        |  |
| Sgt. Jon Bonar, Fort War                           | yne P.D.        |             | 1550<br>Crash:                          |                | 07-0                      | 017          | -             |   | session X               | XXV - #5                     |  |
| Richie Tucker, Winchest                            | ter P.D.        |             |   |                | one<br>jury   Prop        | perty        | Ca            | se # 98445-07   |                         |                              |  |
| Arrestee's Name (Last, First, N                    | Aiddle)         |             | Date of I                               | Birth          | Sex                       | Race         |               | esting Officer (Nar   |                         |                              |  |
| Elliott, John B.                                   |                 |             | 6/1/8                                   | _              | M                         | W            |               | t. Fred Ilnicki, l  | Indianapolis            |                              |  |
| Date Examined / Time /Location 11/05/07 2210 Adu   |                 | C           | Breath R                                |                |                           | t Refused [  |               |   |                         | - Dicto                      |  |
| Miranda Warning Given                              | It Processing   |             | Results:                                |                |                           |              |               | ts refused  |                         |                              |  |
| Given By: Sgt. Ilnicki                             | □ No            | Tacos       | e you cate                              |                | lunch                     | "I don't     |               | been drinking?  | Time of last drink? N/A |                              |  |
|  | When did you la |             | ow long                                 |                | you sick or in            |              | GIIII         | Are you diabetic or epileptic?  |                         |                              |  |
| "Don't know"                                       | Today           | 2 hr        | S.                                      |                | Yes ⊠ No'                 |              | ,"            | ☐ Yes ☒ N   | 0                       |                              |  |
| Do you take insulin?                               |                 |             |   |                | cal defects?              |              |               | Are you under t   |                         | ctor or dentist?             |  |
| ☐ Yes ☒ No Are you taking any medication           | or drugg?       |             | Yes ⊠ l                                 |                | -                         |              |               | ☐ Yes ⊠ No  |                         |                              |  |
| ☐ Yes ⊠ No   | or drugs?       |             |   |                | l changes                 | (lanahina    | y/crv         |   | Poor, stun              |                              |  |
| Speech: Mumbled, incohere                          | ent             | Breat       | Odor: No                                |                | i changes                 | (laughing    |               | Face: Flushed, sv   |                         | loning                       |  |
|  |                 | Divin       |   |                |                           |              | _             |   | weaty                   |                              |  |
| Corrective Lenses:   ☐ Contacts, if                |                 | 7 804       |   |                | ned Conjunct<br>Bloodshot |              |               | Blindness:  ☑ None ☐ Left   | □ Right                 | Tracking:  ☑ Equal ☐ Unequal |  |
| Pupil Size: Equal                                  | SO LITRIGE      | 3011        |   |                | Vertical Nys              |              | +             | Able to follow stin   |                         | Eyelids Normal               |  |
| ☐ Unequal (ex                                      |                 |             |   |                | ☐ Yes                     |              |               | ✓ Yes 🔲   |                         | Droopy                       |  |
| Pulse and time                                     | HGN             |             | Left 1                                  | Eye            | Right Ey                  | e            |               |   |                         | ONE LEG STAND                |  |
| 1. 116 / 2218                                      | Lack of Smo     | oth Pursuit |   | No             | No                        | 1 -          |               | Convergence   |                         |                              |  |
| 2. 110 / 2224                                      | Maximum D       | eviation    | _                                       | No             | No                        | $\neg$       | _             | <b>→</b> ) (← )   |                         | 000                          |  |
| 3. 112 / 2235                                      | Angle of Ons    |             |   | one            | None                      |              | Right         | eveLeft eve   |                         | g 0                          |  |
| Romberg Balance                                    | Walk and T      | urn test    |   |                | Connot                    | keep balance |               | XXX   |                         |                              |  |
| 4" 4" 4" 4"  |                 |             |   | - 1            |                           |              |               | LAA   | _                       |                              |  |
| 00   | (900)           | P @ A       | (F)(B)(B)                               | DEK            | Starts to                 | oo soon      |               |   | - , p                   |                              |  |
|  |                 |             |   | - 1            |                           | 11.4         | 1 st          | Nine 2 <sup>nd</sup> Nine   | L R                     | Sways while balancing (1/0)  |  |
|  | (C)(E)(E)       | DUNA        | TO TO                                   | 000            | ~                         |              | _             |   |                         | Uses arms to balance (2/0)   |  |
|  | 1 ' ' '         |             |   |                |                           | heel-toe     |               |   |                         | Hopping (0/0)                |  |
|  | Test stopp      | ed – coul   | ld not sta                              | nd he          | el Steps o                | ff line      |               | 1   |                         | outs foot down (3/0)         |  |
| / / /  | to toe          |             |   |                | Raises                    | arms         |               |   |                         |                              |  |
|  |                 |             |   |                | Actual:                   | steps taken  |               |   |                         | Test stopped                 |  |
| Internal clock N/A estimated as 30 seconds         | Describe 7      | urn: N/A    |   |                |                           | ot do test   |               |   | Type of                 | footwear: Boots              |  |
| Draw lines to sp                                   | note touched    |             | PUPIL                                   | SIZE           | Room lig                  | alance thr   | rknes         |   | Nasal area              |                              |  |
| Dian into to sp                                    | ous touched     |             | 100000000000000000000000000000000000000 |                | 2.5 - 5.                  |              | - 8.5         |   | Clear                   | •                            |  |
|  |                 |             | Left                                    | Eye            | 6.5                       | 9            | 9.0           | 6.0   |                         |                              |  |
| B ((   | \) <b>1</b>     |             |   |                |                           |              |               |   | Oral cavity             | y:                           |  |
|  | (/ -            | 75          | Right                                   | Eye            | 6.5                       | 9            | 9.0           | 6.0   | Clear                   |                              |  |
| ON 5.6   | 3h.             |             |   |                |                           |              | TERC          | IND DIL 1816  |                         | N. CONTANTO V.               |  |
| (2) (1) 7) (1)                                     | 11/1            |             |   |                |                           | F            | CERO          | UND DILATION  Yes   |                         | EACTION TO LIGHT:<br>ormal   |  |
| ر الم  | P -             |             |   |                | RIGH                      | T ARM        |               | 23  | LEFT                    |                              |  |
| (4) X =  | 1 /3            | 7           |   |                | ~                         |              |               |   |                         |                              |  |
|  | / /             | \           |   |                | 7                         |              | )             |   | (                       | 73                           |  |
| 0 1  | 1 2             | 7           |   |                |                           |              | $\overline{}$ |   | ~                       |                              |  |
|  |                 |             |   |                | _                         |              | N)            | >   | 会がノ                     | _                            |  |
|  |                 |             |   |                |                           |              | _             |   | -                       |                              |  |
| Test stopped - ne                                  | early fell      |             |   |                |                           |              |               | AND THE PERSON NAMED IN   |                         |                              |  |
| Blood pressure                                     | Tempera         | iture       | 1                                       | ع              | =                         |              | ~             |   | _                       |                              |  |
| 156/102  | 99.             |             |   | -              | 2                         | _            | _             |   |                         | 2                            |  |
| Muscle tone:                                       |                 |             | Nothin                                  | g obs          | erved                     |              |               |   |                         | 2,004                        |  |
|  |                 | Rigid       |   | 5 505          |                           |              |               |   |                         |                              |  |
| What drugs or medications have                     | you been using  |             | much?                                   |                |                           |              |               | f use? Where  | were the drugs          | used? (Location)             |  |
| No answer, started laughing Date / Time of arrest: | Time DRE wa     |             | nswer                                   | almetic        | a start time              |              | I/A           | No ans  | wer - started la        | ughing                       |  |
| 11/05/07 2030 hrs.                                 | 2120            | as nouned:  |   | aluatior<br>10 | n start time:             | 2315         | on cor        | npletion time:  | Precinct/Station        | i.                           |  |
| Officer's Signature:                               |                 |             | DRE#                                    |                | Reviewed/ap               |              | / date:       |   |                         |                              |  |
| Online of Part                                     |                 | _           | 1550                                    |                |                           |              |               |   |                         |                              |  |
|  | Rule Out        | Alcohol     |   |                | 1000                      | CNS Stimu    |               |   | ive Anesthetic          | ☐ Inhalant                   |  |
|  | Medical         | CNS De      | pressant                                |                |                           | Hallucinog   | en            | ☐ Narcotic  | Analgesic               | Cannabis                     |  |

Suspect: Elliott, John B.

- 1. **LOCATION:** The evaluation was conducted at the Adult Processing Center (APC)
- 2. WITNESSES: Deputy Chief Richie Tucker of the Winchester Police Department witnessed and recorded the evaluation
- **3. BREATH ALCOHOL TEST:** Elliott's breath test was a 0.00%.
- 4. NOTIFICATION AND INTERVIEW OF THE ARRESTING OFFICER: The writer was on duty and contacted Sergeant Ilnicki requesting a drug evaluation. According to Sergeant Ilnicki, the suspect had just left a concert at the RCA Dome and was stopped for driving without headlights and for failure to yield the right of way. The suspect was acting very strange. He was highly emotional and his speech was incoherent at times. He performed poorly on the SFST's and was arrested for DUI.
- 5. INITIAL OBSERVATION OF SUSPECT: Writer first observed the suspect in the interview room at A.P.C. He had very poor balance and stumbled when he walked. He was very emotional. At times he was laughing uncontrollably and then would start crying for no reason. His speech was mumbled and mostly incoherent. His pupils appeared dilated.
- **6. MEDICAL PROBLEMS AND TREATMENT:** None noted or stated.
- 7. **PSYCHOPHYSICAL TESTS:** Romberg Balance: Suspect swayed approximately 4" front to back and 4" side to side until losing his balance and the test was stopped for safety reasons. Walk and Turn: The suspect could not maintain his balance in the instructions stage of the test had to be stopped for safety reasons. One leg Stand: Suspect could not stand on one foot and nearly fell each time. The test was stopped for safety reasons. Finger to Nose: The suspect was unable to complete this test and it was also stopped for safety reasons.
- 8. **CLINICAL INDICATORS:** The suspects pupils were dilated in all three lighting conditions, His pulse, blood pressure and temperature were above the normal ranges.
- 9. SIGNS OF INGESTION: none noted or stated.
- **10. SUSPECT'S STATEMENTS:** When asked about drug use, the suspect started laughing.
- **11. DRE'S OPINION:** In my opinion Elliot is under the influence of a *Hallucinogen* and unable to operate a vehicle safely.
- 12. TOXICOLOGICAL SAMPLE: The suspect provided a urine sample.
- 13. MISCELLANEOUS:

# SESSION XXVI PREPARING THE NARRATIVE REPORT

## SESSION XXVI PREPARING THE NARRATIVE REPORT

Upon successfully completing this session the student will be able to:

- Discuss the essential elements of the drug influence evaluation report.
- Prepare a clear and concise narrative description of the results of the drug influence evaluation.

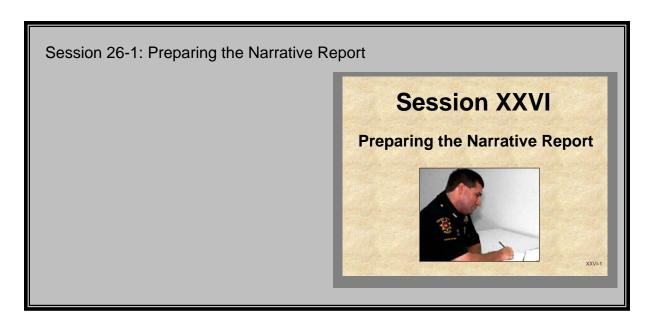
## **CONTENT SEGMENTS**

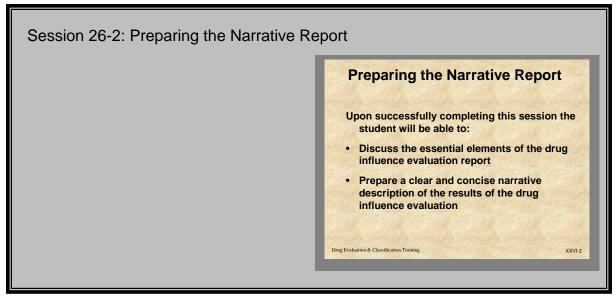
- A. Components of the Process
- B. Components of the Drug Evaluation Report
- C. Drug Evaluation Narrative Report Format
- D. Sample Report

## **LEARNING ACTIVITIES**

- Instructor Led Presentations
- Interactive Discussion

#### I. PREPARING THE NARRATIVE REPORT





Briefly review the objectives, content and activities of this session.

# A. The Importance of Documentation

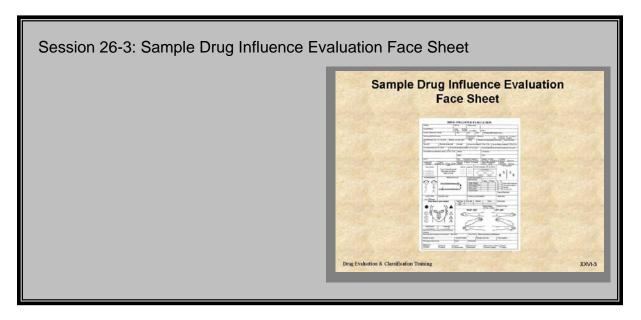
## The DRE Report

Successful prosecution depends on how clearly, completely and convincingly the DRE presents their observations, measurements, and conclusions.

A well written, clear, and convincing drug evaluation report increases the likelihood that the suspect will be convicted.

- A prosecutor is more likely to file the charge if the evidence is organized, clearly documented and compelling.
- Point out that prosecutor's decision is generally based on the offense/arrest report and, consequently, if they cannot find the information they need, they are more likely to plea bargain or dismiss the charge.
- The defense is less likely to contest the charge when the report is descriptive, detailed, and complete.
- Point out that evidence gathered during the drug influence evaluation is rarely challenged when it is well documented on the evaluation form and backed up by a detailed narrative report.

# B. Components of the Drug Influence Evaluation Report



# The Face Sheet

The Drug Influence Evaluation Face Sheet is part of your drug influence evaluation report; but it is not the entire report.

The Face Sheet contains some very important information.

#### **Examples**:

- Suspect's pulse rate was below normal on all three measurements.
- Suspect's eyes failed to converge.
- Suspect's pupils were constricted.

Point out some of the key information on the sample Face Sheet.

• But the Face Sheet does not contain all of the important information that is available concerning this suspect.

Most importantly, the Drug Influence Evaluation Face Sheet is a technical document.

- Trained DREs know how to complete and interpret the Face Sheet.
- Remind students that to assist with the interpretation of the information on the face sheet, boxes on the face sheet should not be left blank. It is recommended that "N/A" or "None Observed" be used.

Ask students to suggest some important information that might be available that wouldn't appear on the Face Sheet.

## Examples:

- Information obtained during the interview of the arresting officer.
- Elaborate or lengthy statements made by the suspect.
- Paraphernalia found in the suspect's possession.

Many prosecutors, judges, and jurors won't know how to interpret the face sheet.

- It is up to you to take all of the information you work so hard to obtain, and put it into a clear, plain English, written report so that the prosecutor, the judge, and the jury will understand what you observed and what it means.
- Remind students of the K.I.S.S. principle (Keep It Simple Stupid). While using very technical terminology is OK, the DRE must remember that it does no good to have a report that no one but them can understand.

As a DRE, you have a special ability to secure powerful, scientific evidence that can make the difference between success and failure in court.

It would be a shame to waste that special ability by submitting an inadequate written report.

To ensure that the information contained on the Face Sheet is systematic and standardized the results of the tests should be recorded as follows:

#### Lack of Convergence

• A dot should be made where the pupil is and draw an arrow to indicate the movement and where the pupil stops.

#### Romberg Balance

- The first figure indicates the sway from front to back and should be estimated in inches from center.
- Show the students an example.
- Remind them that in their student manuals are a complete description of the correct way to mark their evaluations.
- The second figure indicates the sway from side to side and is estimated in inches from center.
- Show the students an example.
- Remind to have them put the approximate number of inches from center the subject sways on either end of the arrows.
- Record actual elapsed time.

# Walk and Turn

Demonstrate how each clue is to be documented using flip-charts or dry erase board.

- The first two categories cannot keep balance and stops too soon are observed during the instruction stage.
- Indicate by a check mark the number of times the suspect stops, misses heel-to-toe, steps off line, or raises arms.
- Record the actual number of steps taken.
- If the subject stops walking, indicate where with a vertical slash mark and an "S" under that mark.
- If the subject steps off the line, indicate with half of a slash mark at an angle in the direction the stop was off the line.
- If the subject misses heel-to-toe, indicate with a vertical slash mark and an "M" under that mark.
- Describe turn.

# One Leg Stand

Demonstrate how each clue is to be documented using flip-charts or dry erase board.

- Indicate above the feet the number they were counting when they put their foot down.
- Check marks should be made to indicate the number of times the subject swayed, used arms, hopped, or put foot down.
- Indicate how far the subject counted in 30 seconds in the top area of the box above the foot raised.

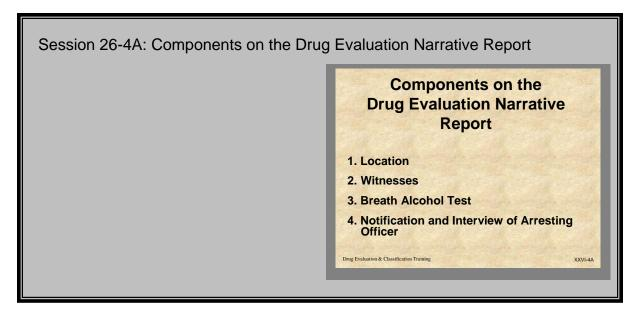
Demonstrate how each clue is to be documented using flip-charts or dry erase board.

# Finger to Nose

- A line should be drawn to the appropriate triangle or circle to indicate where the subject touched their nose.
- Suggestion If the DRE draws the line from the place where the subject touches to the triangle it enables them to draw a straighter line.

Solicit students' comments and questions about the Narrative Report.

### C. Drug Evaluation Narrative Report Format



# The Narrative Report

The typical Drug Evaluation Narrative Report format contains of 13 major components.

First item: Location (i.e. where the evaluation was conducted). Second item: Witnesses.

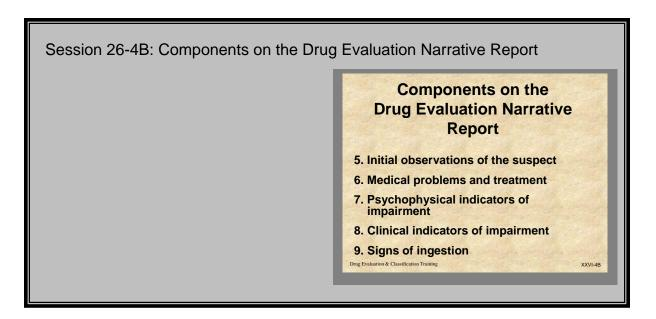
- List the person who served as the evaluator and the recorder with the complete agency name spelled out.
- Other officers who helped to conduct the evaluation.
- Others who observed the evaluation.
- Include any instructors who witnessed the evaluation.

Third item: the Breath Alcohol Test.

- Indicate BAC.
- Who administered the breath alcohol test.
- Time the test was administered.

Fourth item: Notification and Interview of the Arresting Officer.

- When were you first notified of the request for a drug evaluation?
- Summarize the information you were given at that time.
- Document any information provided by the arresting officer.
- Summary of your interview with the arresting officer and other witnesses.



Fifth item: Initial Observation of the Suspect.

- Where you first saw the subject.
- Noteworthy aspects of your initial observations.
- Findings of the Preliminary Examination of the subject.

Sixth item: Medical Problems and Treatment.

- Your observations of any apparent injury or illness affecting the subject.
- Subject's statements of injury or illness.
- Summary of any medical treatment provided to the subject.

Seventh item: Psychophysical Indicators of Impairment.

- Briefly summarize performance of the Romberg, Walk and Turn, One Leg Stand, and Finger to Nose tests.
- Include any relevant behaviors on the tests that are not included on the face sheet.

Eighth item: Clinical Indicators of Impairment.

#### Eye signs:

• Briefly summarize your observations of HGN, VGN, Lack of Convergence, pupil size, reaction to light, and appearance of the subject's eyes.

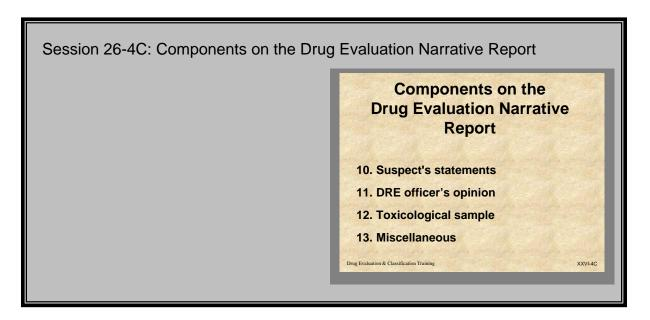
• Document any observations of eyelid tremors.

# Vital signs:

- Briefly summarize the suspect's pulse rate, blood pressure, and temperature.
- Document if body, leg, or eyelid tremors are present.

Ninth item: Signs of Ingestion.

- Results of examinations of oral and nasal cavities.
- Results of examinations for injection marks.
- Odors detected on subject's breath, hands, clothing, etc.
- Physical debris of drugs or drug paraphernalia found on subject's person.



Tenth item: Suspect's Statements.

- "Miranda" waiver and responses.
  - o Remind students to contact their local prosecutor's office for information on when to give Miranda during the evaluation.
- Volunteered or spontaneous statements.
- Statements made as a result of your interview.

o Include admission or denial of drug use, time, location drugs were used, and statements relating to the subject's perception of their impairment, if applicable.

Eleventh item: DRE's Opinion.

- Remind the students that anytime they have a positive BAC reading, they must list alcohol (ETOH) as part of the opinion.
- State the category or categories of drugs that you believe is/are affecting the subject.
- State your opinion concerning the subject's ability to operate a vehicle safely, if applicable to this case.

Twelfth item: Toxicological Sample.

- If available, show students a copy of a toxicology request form that they will be using.
- Remind the students that if they have a tracking number on the toxicology request form, that they should also include that number in the report.
- State the type of sample (urine, blood, etc.) obtained from the subject.
- State who drew the sample or observed the collection of the sample.
- State where the sample was taken and to whom it was given.
- If the subject refused to provide a sample, state that fact.

Thirteenth item: Miscellaneous.

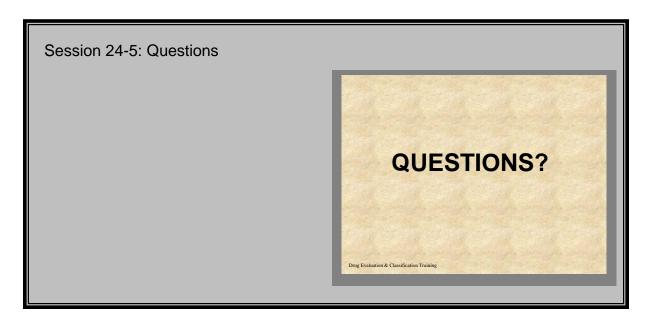
• Any other pertinent information such as drugs or drug paraphernalia found in the subject's possession.

# D. Sample Report

Direct the students' attention to the Sample Drug Evaluation Report (Richardson) in Session XXVI of their Student Manual.

A copy of this report is found at the end of this lesson plan, for your reference.

Briefly review all thirteen items of the report with the students.



Solicit their comments and questions about the report.

|   | DRUG INFLUENCE EVALUATION  Evaluator DRE # Rolling Log #     |                            |           |  |                 |   |         |                              |  |                                      |                               |                   |                         |    |  |
|---|--|----------------------------|-----------|--|-----------------|---|---------|------------------------------|--|--------------------------------------|-------------------------------|-------------------|-------------------------|----|--|
| Evaluator Det. Jeff Riddle, Phoenix, Police Dept.                           |  |                            |           | DRE# Rolling<br>7113 07-1  |                 |   | T       | Session XXVI                 |  |                                      |                               |                   |                         |    |  |
| Recorder/Witness Sgt. Paul White, Maricopa Co. S.O.                         |  |                            |           | Crash: ⊠ None ☐ Fatal ☐ Injury ☐ Pr                                  |                 |   | C       | Case # 07-10-17654           |  |                                      |                               |                   |                         |    |  |
| Arrestee's Name (Last, First, Middle)                                       |  |                            |           | Birth  | Sex             | Race Arres                                |         |                              | resting Officer (Name, ID#)  |                                      |                               |                   |                         |    |  |
| Richardson, John M.   |  |                            |           | 4  | M               |   |         |                              |  | en Nielsen, Phoenix P.D. #4458       |                               |                   |                         |    |  |
| Date Examined / Time /Location<br>10/21/07 2130 Maricopa Co. Jail           |  |                            |           | esults:<br>0.00  |                 | Test Refused [<br>Instrument #: 4         |         |                              |  | Chemical T<br>Test or                |                               | Urine ⊠<br>used □ | Blood [                 |    |  |
| Miranda Warning Given ⊠ Yes What have Given By: Officer Nielsen □ No Hambur |  |                            |           |  | ? When?<br>5 PM | What have you<br>Nothing                  |         |                              | en drinking? I   | low much?<br>N/A                     |                               | Time of 1<br>N/A  | last drink?             |    |  |
| Time now/ Actual When did you last sleep? Ho                                |  |                            |           |  | njured?         |   |         |                              |  |                                      | 14/71                         |                   |                         |    |  |
| 7 pm/9:40 pm Last night 4   |  |                            |           | hrs. ☐ Yes ⊠ No  |                 |   |         | ☐ Yes ⋈ No                   |  |                                      |                               |                   |                         |    |  |
|   |  |                            |           | ou have any physical defects?  |                 |   |         |                              | Are you under the care of a doctor or dentist?                             |                                      |                               |                   |                         |    |  |
| ☐ Yes ☒ No ☐  Are you taking any medication or drugs?                       |  |                            |           | Yes ⊠ No<br>Attitude:  |                 |   |         |                              | ☐ Yes ⋈ No Coordination:   |                                      |                               |                   |                         |    |  |
| ☐ Yes ⊠ No Long pause before answering                                      |  |                            |           | Cooperative, withdrawn   |                 |   |         |                              | Poor, trouble standing   |                                      |                               |                   |                         |    |  |
|   |  |                            |           | odor: Normal   |                 |   |         |                              | Face: Pale   |                                      |                               |                   |                         |    |  |
| Corrective Lenses:  ☐ None ☐ Glasses ☐ Contacts, if so ☐ Hard ☐ Soft        |  |                            |           | Redden<br>nal 🖾  |                 |   |         | lindness:<br>] None 🔲 Left [ | ☐ Right  | Tracking: ☑ Equal ☐ Unequal          |                               |                   |                         |    |  |
| Pupil Size:   Equal  Unequal (explain)                                      |  |                            |           | Vertical 1   |                 |   |         | Al                           | ble to follow stim  ☑ Yes □ N  |                                      | Ey                            |                   | ☐ Normal<br>☑ Droopy    |    |  |
| Pulse and time  |  |                            |           | Eye  |                 | Right Eye                                 |         |                              | ivergence  | 12                                   |                               |                   |                         | 15 |  |
| 158 /2142   |  |                            |           | No<br>No   |                 | No  |         |                              | TVergenee  |                                      | (                             | 3(7(9)            | (6/11)                  |    |  |
|   | 2. 56 / 2154 Maximum Deviation                               |                            |           |  |                 | No  |         |                              |  |                                      |                               |                   |                         |    |  |
| Romberg Balance   | 58 / 2207 Angle of Onset  Romberg Balance Walk and Turn test |                            |           |  | None            |   |         |                              | Left eve   | -                                    | OR P                          |                   |                         |    |  |
|   | M  | M Cannot ke                |           |  |                 | eep balance X                             |         |                              |  | U                                    |                               |                   |                         |    |  |
| 2" 2" 3" 3"   | 73   | Starts too soon            |           |  |                 |   |         |                              |  |                                      |                               |                   |                         |    |  |
|   |  |                            |           |  |                 | 1 <sup>st</sup> Nine 2 <sup>nd</sup> Nine |         |                              | L R  |                                      |                               |                   |                         |    |  |
| IYY   | 1000   | DO                         | ريف       | walking  |                 |   |         |                              | <ul> <li>☑ Sways while balancin</li> <li>☑ Uses arms to balance</li> </ul> |                                      |                               |                   |                         |    |  |
|   | M  | 1                          | M         | Misses heel-toe  |                 |   | XXX XXX |                              | ☐ Hopping (0/0) ☐ Puts foot down (3/2)                                     |                                      |                               |                   |                         |    |  |
|   |  | Steps o                    |           |  |                 |   |         |                              |  |                                      |                               |                   |                         |    |  |
|   |  |                            |           | Raises arms XXXX   |                 |   |         |                              |  |                                      |                               |                   |                         |    |  |
| Internal clock  | Head dropped forward   |                            |           |  |                 | Actual steps taken                        |         |                              |  |                                      | 9 9 Counted slowly            |                   |                         |    |  |
| 52 estimated as 30 seconds  |  |                            |           |  |                 |   |         |                              |  |                                      | ype of footwear: Tennis shoes |                   |                         |    |  |
| Draw lines to spots touched   |  |                            | PUPII     |  | 2.5 - 5         | 2.5 - 5.0 5.0 -                           |         | Direct 2.0 - 4.5 2.0 2.0     |  | Nasal area: Clear Oral cavity: Clear |                               |                   |                         |    |  |
|   |  |                            | Left      | Eye  | 2.0             |   |         |                              |  |                                      |                               |                   |                         |    |  |
|   |  |                            | Right Eye |  | 1 20            | _   | 2.0     |                              |  |                                      |                               |                   |                         |    |  |
|   |  |                            | Right Lye |  | 2.0             | 2.0                                       |         | 2.0 2.0                      |  |                                      |                               |                   |                         |    |  |
|   |  |                            |           |  |                 |   |         | ND DILATION                  |  |                                      |                               |                   |                         |    |  |
|   |  |                            |           | RIGHT A  |                 |   |         |                              | ☐ Yes 🔯 I  |                                      |                               |                   | None visible CARM Scars |    |  |
|   |  |                            |           |  |                 |   |         |                              |  | -                                    |                               |                   |                         |    |  |
|   |  |                            |           |  |                 |   |         |                              |  |                                      |                               |                   |                         |    |  |
|   |  |                            |           | 7.70   |                 |   |         |                              |  |                                      |                               |                   |                         |    |  |
| Switched hands on #5 and #6   |  |                            |           |  |                 |   |         |                              |  |                                      |                               |                   |                         |    |  |
|   |  |                            |           |  |                 |   |         |                              |  |                                      | $\sim$                        |                   |                         |    |  |
| Blood pressure Temperature  |  |                            |           | É  |                 |   |         |                              |  |                                      | 7                             | 1                 | = =                     |    |  |
| 114/68  |  | 2                          |           |  |                 |   |         |                              |  |                                      |                               |                   |                         |    |  |
| Muscle tone:  ☐ Normal ☐ Flaccid  |  | Three fresh puncture marks |           |  |                 |   |         |                              |  |                                      |                               |                   |                         |    |  |
|   |  |                            |           | much? Time of use?   |                 |   |         |                              |  |                                      |                               |                   |                         |    |  |
| "I don't do drugs" No a Date / Time of arrest: Time DRE was notified:       |  |                            |           | Evaluation start time: Evaluation completion time: Precinct/Station: |                 |   |         |                              |  |                                      |                               |                   |                         |    |  |
| 10/21/07 2025 hrs. Officer's Signature:                                     | 2115 hrs.  |                            | DRE#      | 130 hr   |                 | 2230                                      |         | e.                           |  |                                      |                               |                   |                         |    |  |
| 7113  |  |                            |           |  |                 |   |         |                              |  |                                      |                               |                   |                         |    |  |
|   | Rule Out<br>Medical  | Alcoho                     |           |  |                 | ☐ CNS Stin                                |         |                              | ☐ Dissociat ☐ Narcotic   | ive Anesthetic                       | С                             | ☐ Inh             |                         |    |  |

# DRUG INFLUENCE EVALUATION NARRATIVE

Suspect: Richardson, John.

- **1. LOCATION:** The evaluation was conducted in the DRE room at the Maricopa County Jail, Phoenix, Arizona.
- **2. WITNESSES:** The entire evaluation was witnessed and recorded by Sergeant Paul White of the Maricopa County Sheriff's Office.
- **3. BREATH ALCOHOL TEST:** The arresting officer, Officer Darren Nielsen of the Phoenix Police Department obtained an 0.00 BrAC reading from the suspect at 9:20 p.m., using the Intoxilyzer 5000, Serial #474501.
- 4. NOTIFICATION AND INTERVIEW OF THE ARRESTING OFFICER: At approximately 9:20 p.m., the writer was contacted by dispatch and requested to conduct a DRE evaluation for Officer Nielsen. Writer contact Officer Nielsen at the Maricopa County Jail where it was determined that Richardson (DOB 09/06/74) had been observed driving slowly and failed to stop at a red light. Officer Nielsen stated Richardson appeared sleepy and was "on the nod." Officer Neilsen also stated the suspect's voice was low in volume, raspy in tone and slow in tempo. His balance and coordination was poor and he was arrested for DUI after performing poorly on the SFST's.
- **5. INITIAL OBSERVATION OF SUSPECT:** Writer first observed the suspect in the M.C.S.O. DRE room. He moved very slowly, was unstable on his feet and when he walked across the room he stumbled and nearly fell. His head nodded forward repeatedly and he appeared to be "on the nod." When he answered questions from Officer Nielsen, his words were slowed and slurred. His eyelids were droopy and his pupils appeared to be constricted.
- **MEDICAL PROBLEMS AND TREATMENT:** The suspect claimed no illness or injury. No evidence of injury or illness was observed during the evaluation.
- 7. **PSYCHOPHYSICAL TESTS:** The suspect exhibited impairment throughout all portions of the psychophysical tests. Romberg Balance: The suspect exhibited a 2" front to back sway and a 3" side to side sway. The suspect had a slowed internal clock estimating 30 seconds in 52 seconds and his head repeatedly dropped forward towards his chest during the test. Walk and Turn: The suspect lost his balance during the instruction stage, missed hell to toe three times during the first nine steps and three times on the second nine steps. He turned incorrectly with a pivot and nearly fell. He also raised his arms almost continuously throughout the test. One Leg Stand: The suspect counted very slowly throughout the test making it to 1012 in 30 seconds while standing on his left foot and 1015 in 30 seconds while standing on his right foot. He also put his foot down three times while standing on his left foot and twice while standing on his right foot. Additionally, he swayed while trying to

balance and used his arms for balance throughout both tests. Finger to Nose: The suspect responded to commands very slowly and used the wrong hands on attempts #5 and #6. He did not touch the tip of his nose on any of the six attempts.

- **8. CLINICAL INDICATORS:** EYES: No clues of HGN or VGN were observed. Lack of Convergence was observed. The suspect's pupils were constricted in all three lighting conditions, there was no visible reaction to light and his eyelids were droopy. VITAL SIGNS: The suspect's pulse rates were below the normal range (58, 56, 58 BPM). His blood pressure was also below the normal range at 114/68.
- 9. SIGNS OF INGESTION: Three fresh puncture wounds were located on the suspect's left forearm. Numerous scar lines ("track marks") were observed on his left inside forearm. (Photographs attached) Muscle tone was flaccid and the suspect's arms felt cool to the touch.
- **10. SUSPECT'S STATEMENTS:** The suspect repeatedly denied using drugs stating, "I told you, I don't do drugs." He stated he was right-handed and the puncture wounds on his left forearm were thorn scratches from gardening.
- **11. DRE'S OPINION:** In my opinion, Richardson is under the influence of a Narcotic Analgesic and is unable to operate a vehicle safely.
- **12. TOXICOLOGICAL SAMPLE:** A urine sample was obtained from the suspect at 10:35 p.m., witnessed by the writer and Sgt. White. The sample was delivered to the Evidence Property Room pending analysis by the Forensic Laboratory.
- **MISCELLANEOUS:** Three syringes with needles were located by Officer Nielsen in Richardson's vehicle.

Rev. 03/08

# SESSION XXVII

PRACTICE: TEST ADMINISTRATION

# **SESSION XXVII** PRACTICE: TEST ADMINISTRATION

Upon successfully completing this session the student will be able to:

- Administer selected portions of the battery of examinations that constitute the drug influence evaluation.
- Describe the evaluation procedures.
- Document the results of the examinations.

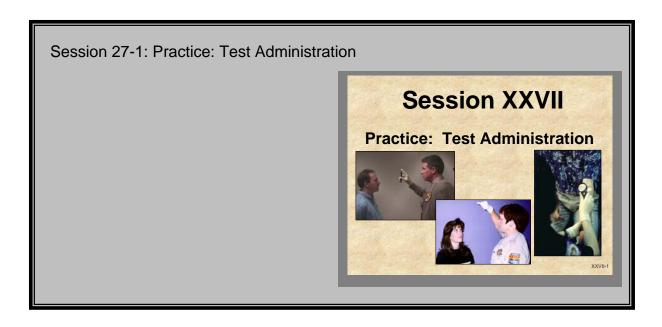
# **CONTENT SEGMENTS**

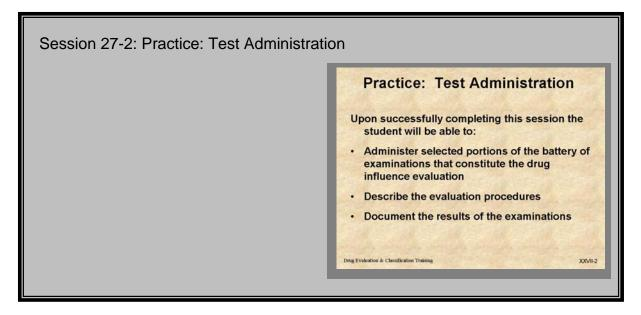
- A. Procedures for this Session
- B. Hands-On Practice
- C. Session Wrap-Up

# **LEARNING ACTIVITIES**

- Instructor Led Presentations
- Instructor Led Coaching
- Participant Led Coaching

#### I. PRACTICE: TEST ADMINISTRATION





Briefly review the objectives, content and activities of this session.

# A. Procedures for this Session

# Team Assignments

• Students will work in two or three member teams.

- Three member teams are preferable. However, no four member teams should be constructed. Thus, for example, if the class has 25 students, assign 7 three member teams and 2 two member teams.
- Make team assignments.
- At any given time, one member of the team will be engaged in conducting and recording examinations of another member.
- The third member of the team will help coach and critique the student who is conducting the examinations.
- Students will take turns serving as test administrator, test subject, and coach. Emphasize that students can help each other learn by pointing out errors of omission or commission.

# Drug Influence Evaluation

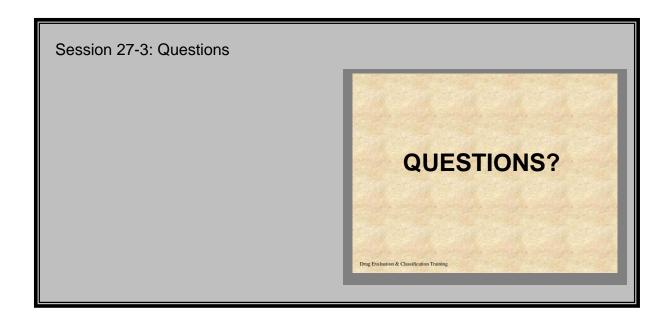
- For this practice session, each student will conduct a complete drug influence evaluation.
- Instruct students to review the standardized drug influence evaluation form in their manual.
- Begin with the Preliminary Examination.
- For practical purposes, not all 12-steps will be completed in this Session. Instructors should provide information to students regarding steps one and two.
  - o Ask all of the prescribed questions.
  - o Conduct the initial check of the eyes.
  - o Check the pulse for the first time.
- Point out that the student who is "coaching" should simultaneously take the subject's pulse along with the test administrator.
- Conduct the test of Horizontal Gaze Nystagmus, Vertical Gaze Nystagmus, and Lack of Convergence.
- Point out that, when conducting the HGN test, the "coach" should check the student administrator's ability to estimate angles of 30, 40, and 45 degrees. If available, a template should be used for this check.
- Administer the four divided attention psychophysical tests.
- Point out that it will not be necessary for the student (<u>subject</u>) actually to perform these tests (except for Finger to Nose). It will suffice for the student

<u>administrator</u>) simply to give the test instructions accurately and completely.

- o Romberg Balance test
- Walk and Turn test
- One Leg Stand test
- o Finger to Nose test
- Check the vital signs.
  - o Blood pressure
  - o Temperature
  - o Check the pulse for the second time
- Conduct the dark room examinations.
- Point out that, for this practice session, these examinations will not actually be given in the dark
- Check for muscle tone.
- Examine the student (subject's) neck, arms, and ankles for signs of injection.
  - o Check the pulse for the third time.
- Solicit students' questions concerning procedures for this practice session.

### B. Hands-On Practice

- Instruct students to begin their practice.
- Monitor the teams, and offer encouragement and constructive criticism, as appropriate.
- Make sure each student serves as the test administrator for at least one complete drug influence evaluation.



# SESSION XXVIII CASE PREPARATION AND TESTIMONY

# SESSION XXVIII CASE PREPARATION AND TESTIMONY

Upon successfully completing this session the student will be able to:

- Conduct a thorough pre-trial review of all evidence and prepare for testimony.
- Provide clear, accurate, and descriptive direct testimony concerning drug influence evaluations.
- Respond effectively and appropriately to cross examine in Drug Evaluation and Classification cases.

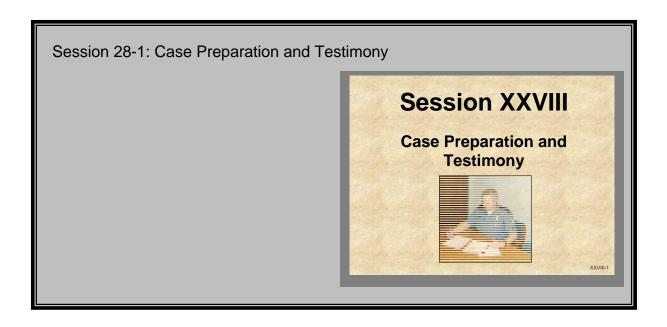
# **CONTENT SEGMENTS**

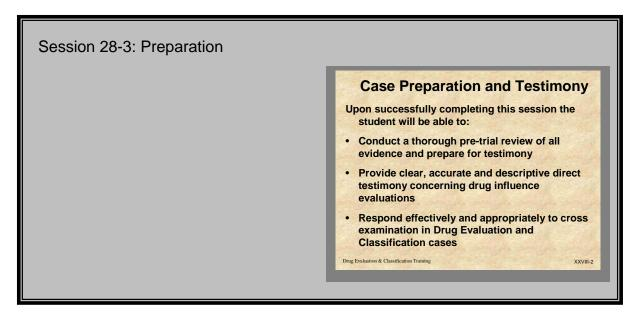
- A. Guidelines for Case Preparation
- B. Guidelines for Direct Testimony
- C. Typical Defense Tactics

## **LEARNING ACTIVITIES**

- Instructor Led Presentations
- Instructor Led Demonstrations
- Reading Assignments

#### I. CASE PREPARATION AND TESTIMONY





Give an overview of session objectives, content segments, and learning activities.

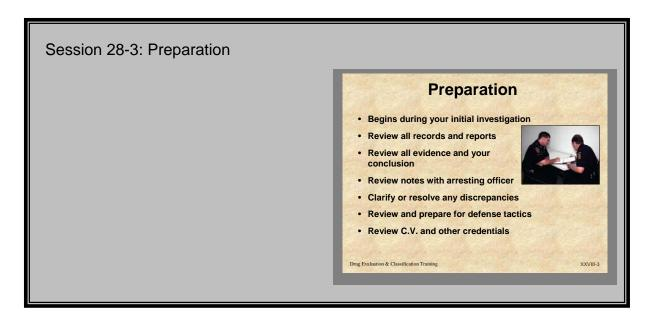
# A. Guidelines for Case Preparation

# Preparation

Preparation to present your case in court begins during your initial investigation.

The quality of your investigation and documentation will ultimately determine your ability to accurately present information during trial.

Point out that it is especially important to take complete and accurate notes
of your investigation and observations. Complete documentation of this
information is essential.



When you receive the trial notice you should:

- Schedule a pre-trial conference with the prosecutor.
- Review all records and reports associated with the case.
- Review all evidence and your conclusion.
- Review notes with arresting officer.
- Review any weak areas.
- Clarify or resolve any discrepancies.
- Review questions the prosecutors will be asking.
- Review tactics the prosecutors expect the defense to use.
- Review your curriculum vitae and credentials.

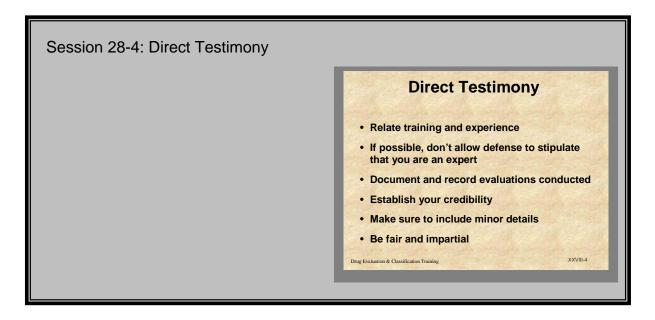
If a pre-trial conference is not possible, identify the main points of the case and discuss them with the prosecutor during the few minutes before the trial.

• It is very important to meet with prosecutors that have never been exposed to the DEC Program before trial to explain that it can not be treated like a

typical DUI trial. You must explain that there are different protocols for DUI vs. DRE cases.

• Excellent resources for prosecutors can be obtained through the National Traffic Law Center.

# B. Guidelines for Direct Testimony



#### Direct Testimony

Although knowledge only greater than what the public has is required to qualify as an "expert," your testimony will carry much more weight if you have good credentials.

Qualifications will be established during Voir Dire:

Voir Dire is a French expression literally meaning "to see, to say." Loosely, this would be rendered in English as "to seek the truth," or "to call it as you see it." In a law or court context, one application of voir dire is to question a witness to assess his or her qualifications to be considered an expert in some matter pending before the court.

When testifying, relate training and experience to the type of arrest being tried (e.g., DWI, Methamphetamine, Cocaine, etc.)

Being qualified as an expert in the past does not automatically qualify you as an expert in a particular court case.

• Highlight fact that you were <u>selected</u> to attend specialized DRE training, not just assigned randomly.

• Point out that officers should document all previous cases where they were qualified as an expert.

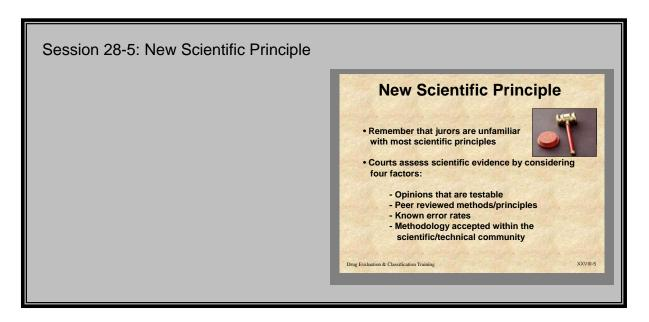
If possible, do not allow the defense to stipulate that you are an expert.

Document and record all evaluations conducted. Establish ratio of evaluations that resulted in a finding that the subject was not under the influence.

Highlight the number of times you have seen a person under the influence of the drug(s) in question and have observed the symptomatology, etc.

Ability to answer specific questions with confidence, skill and exactness will bolster a professional image in the eyes of the judge and/or jury.

## New Scientific Principle



• Point out that they aren't really new just not within the common realm of knowledge of the average person.

The scientific principles are unfamiliar to the jury or judge.

Your task is to establish that your hard work through training will be acceptable in the court.

American courts employ either the Frye or the Daubert standards for determining the admissibility of scientific evidence.

• Discuss the appropriate rule of evidence for your jurisdiction.

The landmark case "Frye vs. U.S."

• "Frye vs. U.S." 293F 1013 (D.C. Cir. 1923).

Frye requires that the scientific principle or theory used to support "evidence" be in conformity with a generally accepted explanatory theory, if the "evidence" is to be admissible.

• Point out it is not enough that qualified experts testify that a particular scientific technique is valid. The technique must be generally accepted by the relevant scientific community.

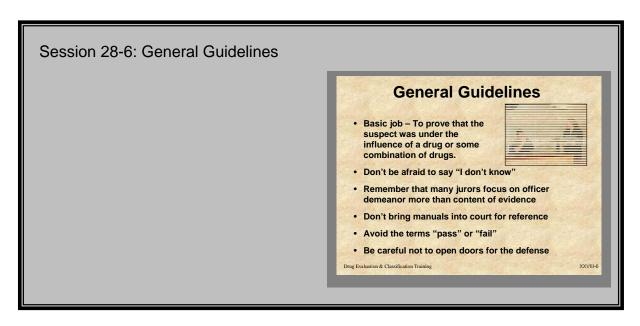
In Daubert, courts serve as a gatekeeper for all scientific evidence.

• Daubert vs. Merrell Dow Pharmaceuticals, Inc., 509 U.S. 579 (1993).

Courts assess evidence by considering four factors:

- Opinions are testable.
- Methods/principles have been subject to peer review.
- Known error rate can be identified.
- Opinions rest on methodology that is generally accepted within the relevant scientific/technical community.

### General Guidelines



Basic job is to prove that the subject was under the influence of a drug or some combination of drugs.

• Keep this in mind at all times.

Don't be afraid to say "I don't know."

 Point out that the officer is not expected to be an expert on all aspects of all drugs. Testify to only what you know. Remember, an expert witness can rely on hearsay to develop his or her expertise.

Avoid contact with the defense attorney if possible.

Don't be upset if prosecutor and defense attorney appear friendly to each other.

• Remind students that both sides have a specific role to play in the case at hand, but that does not preclude a personal or professional relationship.

Jury focuses on an officer's demeanor more than content of testimony.

Point out that an officer should be polite and courteous during testimony. Do
not become agitated as a result of defense questions. Do not take personal
issue with defense statements, stick to the facts.

Do not bring manuals or articles into court for reference.

Review materials before court to become familiar with contents.

Explain technical terms in layman's language.

• For example, HGN means an involuntary jerking of the eyes occurring as the eyes gaze to the side.

Pay attention to what evidence or testimony can be and is excluded.

• Point out that if the officer testifies on subject matter that was excluded, it could result in a mistrial.

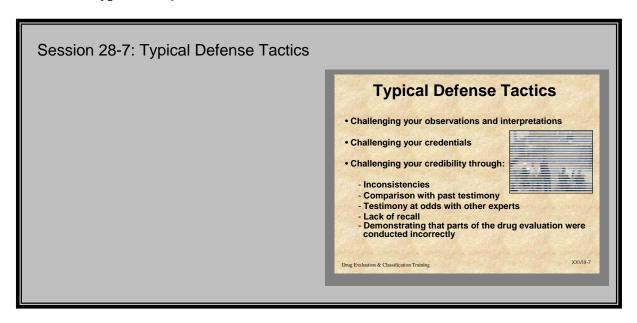
When describing subject's performance on SFST's, explicitly describe exactly what the subject did or neglected to do.

- Point out that the terms "pass" or "fail" should not be used. Describe actual performance. The defense will try to trip you up on this point...there are no passing and failing marks.
- Results of subject's performance are describable evidence.
- Be sure to emphasize that all evidence is taken into account before forming an opinion.

If defense attorney asks a "why" question, take the opportunity to explain in great detail if appropriate.

- Point out that this suggestion does not mean that the officer should embellish his or her testimony...be careful not to open any doors for the defense.
- See attachment for typical defense questions.

# C. Typical Defense Tactics



Point out that the defense attorney's job is to try and create a "reasonable doubt." Don't take it personally.

The defense relies on several factors to "impeach" or discredit your testimony.

The defense will challenge your observations and interpretations. They will attempt to show that the signs, symptoms and behaviors observed have other explanations.

Defense will challenge your credentials...a bona fide expert has both formal training resulting in a high degree of knowledge and experience in applying knowledge, resulting in a skill.

• Point out that if the defense can discredit your training and /or experience, your testimony will have little "weight" with the jury.

By demonstrating the officer lacks depth of knowledge in the drug field by contrasting his or her knowledge with the defense expert's knowledge.

• The trial tactic is to show that the officer does not have the expertise to accurately diagnose the cause of intoxication / impairment because of

inadequate formal training which lessens the value of his/her field experience and increases likelihood that he/she is mistaken in his/her conclusion.

Some examples of challenging your credibility are:

#### Inconsistencies:

- Arresting officer's and examining officer's testimony must be complimentary. Any differences must be explained.
- Get your facts straight and stick to them.

Comparison with past testimony:

• Try to get copies of transcripts of pervious trials to review your strong/weak points. If possible, review your testimony with the prosecutor.

Testimony that is at odds with other established experts:

• Do your homework...review the literature. Explain any differences if possible.

#### Lack of recall:

• Try to be prepared, but don't be afraid to say "I don't know." Be honest.

By demonstrating that the officer incorrectly performed part of the evaluation, resulting in an erroneous conclusion.

• Point out that the evaluation should be performed "by the book" each and every time it is conducted.

#### Role of Defense Expert

To impeach credibility of the arresting officer and/or the prosecution expert

• My expert vs. your expert. Usually they are 180 degrees apart in their opinions.

To present alternative conditions and states that could have produced the same or similar symptoms

# Typical Defense Questions

Pupillary examinations:

- Where the examination took place.
- How dark was the examining room.

- The size or power of the flashlight.
- Where the defendant was placed in relationship to the examiner.
- Where the flashlight was directed during the examination.
- Where the defendant was looking during the examination.
- How many times each pupil was checked.

Describe the difference between a fresh puncture wound and an old puncture wound.

 Point out that a fresh puncture wound is defined as under 12 hours after injection

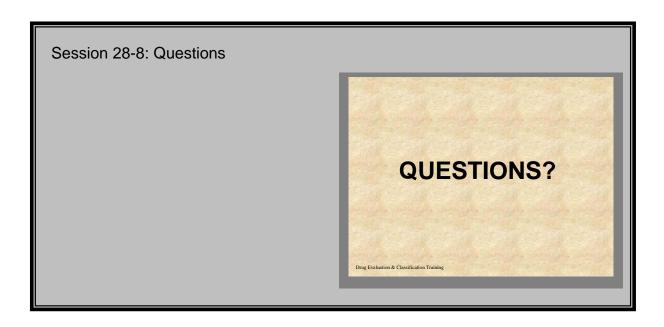
Are there any physical illnesses or conditions that manifest the same signs as heroin intoxication, and describe a few

• Point out that the list of possible answers is almost interminable.

How long does an occasional heroin user remain under the influence of the drug after injection?

Suggested role play to discuss the following questions:

- What is a DRE?
- What is involved in the DEC training program?
- How do you properly identify the category or categories?
- How do you explain the opinion?
- What are the components of a drug influence evaluation?



Solicit students' comments and questions concerning case preparation and testimony.

#### DRE DEFENSE CROSS EXAMINATION QUESTIONS

The following are representative of questions the defense may use to challenge the DRE's in court. (The defendant is identified as Miss Alicia Ann Ace.)

#### Missing Symptoms/Normals

This line of questions attempts to elicit the fact that the defendant did not have all of the expected signs or symptoms of the drug (s) in question.

Officer, you were taught that bruxism or grinding of the teeth is a sign of CNS Stimulant influence, isn't it? Miss Ace didn't have that sign, did she?

The defense may also focus on those signs or symptoms that were normal, and were therefore, not consistent with the drug in question.

Officer, you learned the normal range of temperature in DRE training, didn't you? And that range is 98.6 plus or minus one degree, isn't it? What was Miss Ace's temperature? (98) 98 is within normal ranges, isn't it? Miss Ace's temperature was normal, wasn't it? CNS Stimulants cause elevated temperature, don't they? Miss Ace's was not elevated, was it?

# **Alternative Explanations**

The defense elicits alternative explanations for the signs and symptoms of the drug (s) in question. These alternative explanations usually deal with medical conditions, stress, a traffic crash, etc.

Officer, an elevated pulse rate can be caused by things other than drugs, can't it? Excitement may cause it? Stress may cause it? Being involved in a traffic crash is stressful, isn't it? And being involved in a traffic crash may cause elevated pulse, right? Being interviewed in the early morning by three police officers is stressful? And that may also cause the pulse to be elevated, can't it?

#### **Defendant's Normals**

The defense attempts to emphasize the fact that not everyone is so-called normal, that normal is subjective.

Officer, you were taught the normal range for pulse in DRE training, weren't you? And you agree that not all people fall in that normal range, don't you? That there are people with pulse rates above normal that aren't on drugs, right? A person's pulse changes over time, doesn't it? You don't know what Miss Ace's normal pulse is, do you? It could be in the normal range, right? But it could be above or below the normal range - normally for her, isn't that so?

# **Doctor Cop**

The line of questioning challenges the credibility of the officer's teachers - that they are police officers, rather than medical professionals.

Officer, the teachers in this DRE school weren't doctors, were they? They weren't nurses either? Toxicologists? Pharmacologists? Paramedics? They were police officer, right?

#### Just a Cop

This line of questioning challenges the DRE's credentials - that they are "just a cop." This infers that the DRE evaluation is actually a medical evaluation that should be undertaken only by a medical professional.

Officer, you're not a doctor, are you? A toxicologist? A pharmacologist? A nurse? A physiologist? You don't have a degree in chemistry, do you? You're a police officer, right?

#### The Unknown

By causing the officer to state that they don't know how a sign or symptom is caused, the defense attacks the officer's credibility. This line of questioning challenges the officer's expertise, by implying that a real expert would know these things.

Officer, you don't know how CNS Stimulants dilate the pupil, do you? You don't know how alcohol supposedly causes Nystagmus, do you? You don't know how CNS Stimulants supposedly elevate the heart rate, do you?

#### **Guessing Game**

This tactic attacks the DRE's opinion as a subjective guess, a belief, rather than objective. Guesses can be wrong.

Officer, your opinion in a DRE case is subjective, isn't it? It's a belief on your part? You've made these beliefs in DRE cases in the past, haven't you? A sometimes toxicology didn't find the drug you predicted, isn't that so? And, in fact, sometimes, toxicology didn't find any drug, isn't that so? And so, sometimes your opinion is not correct, right? Sometimes, you guess wrong?

# ${\bf SESSION\,XXIX}$ ${\bf CLASSIFYING\,A\,SUSPECT\,(ROLE\,PLAY)}$

# SESSION XXIX CLASSIFYING A SUSPECT (ROLE PLAY)

Upon successfully completing this session the student will be able to:

- Conduct a complete drug influence evaluation using the systematic and standardized 12-step process.
- Compile a complete, clear and accurate report documenting the results of a drug influence evaluation using the 13-step component narrative report format.

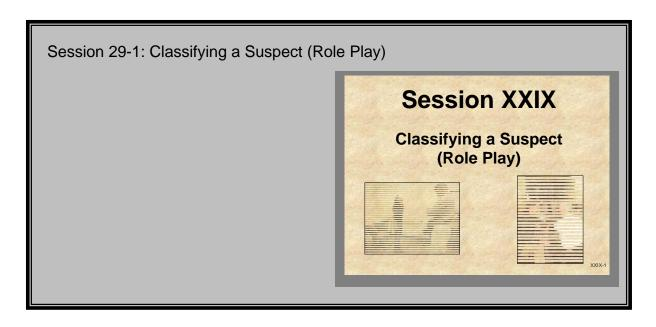
# **CONTENT SEGMENTS**

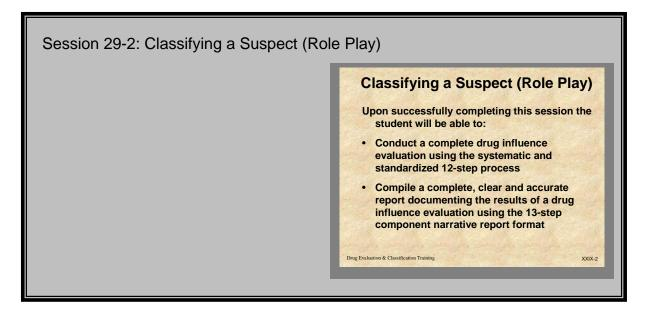
- A. Scenarios: Simulated Examinations
- B. Report Preparation Practice
- C. Report Review and Critique

# **LEARNING ACTIVITIES**

- Interviewing Practice
- Note-taking Practice
- Small Group Work Session
- Instructor-Led Presentations
- Participant-Led Presentations
- Participant-Led Critiques

# I. CLASSIFYING A SUSPECT (ROLE PLAY)





Briefly review the objectives, content and activities of this session.

# A. Scenarios: Simulated Examinations

# <u>Team Assignments</u>

• Assign the students to teams of 3-4 members.

• The total number of student teams should not be more than the number of "role players" participating in this session. Otherwise, one or more teams would be unoccupied during major portions of this segment.

#### Procedures

- Explain procedures to the students.
- Each team will examine as many as possible of the "role players," until the time scheduled for this segment elapses.
- Each examination will be carried out fully: nothing will be omitted except for the breath alcohol test.
- At certain points in the examination, the "role player" will inform the team what to record. Example: the "role players" will instruct the teams concerning the evidence to be recorded from the Horizontal Gaze Nystagmus test.
- All data will be recorded on the standard Drug Influence Evaluation Form.
- Some "role players" will be simulating the signs and symptoms of exactly one category of drugs. Clarification: "Role player Alpha" might be simulating a person who is under the influence of a CNS Stimulant only. "Role player Delta" might be simulating a person under the influence of an Inhalant only.
- Some "role players" may be simulating the signs and symptoms of two or more categories in combination. "Role player Bravo" might be simulating someone who is under the influence of both PCP and Marijuana.
- It is possible that one or more "role players" may be simulating persons who are not under the influence of any drugs.
- At the completion of each examination, the team will discuss the evidence obtained and reach a consensus concerning the category or categories of drugs present.
- Subsequently, each team will be assigned the responsibility of preparing and presenting a complete narrative report on one "role player."
- All students will participate in critiquing the reports.
- Verify that all teams understand the procedures.
- Solicit students' questions concerning the procedures.

#### Drug Evaluation and Classification Practice

• Assign a "role player" to each team. Example: "Alpha" to team #1, "Bravo" to team #2, "Charlie" to team #3, etc.

- As each team completes the entire evaluation, the team will hand over its "role player" to the next team. That is, team #1 hand off to team #2, team #2 to team #3, etc.
- Make sure that each team member fully participates, and conducts some portion of the evaluation of each "role player."
- Allow the practice to continue for approximately 2 hours, or until each team has completed the evaluation of at least three "role players" (whichever occurs later).

# B. Report Preparation Practice

#### <u>Team Assignments</u>

- Instruct each team to prepare a report based on the third "role player" evaluated by the team.
- Verify that each team understands who is to be the subject of the report.

#### Group Writing Exercise

 Team members may divide the report writing work among themselves in any way they see fit.

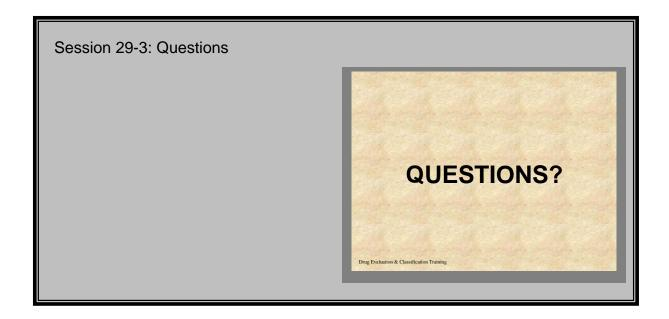
# C. Report Review and Critique

### Report Presentation

• Each team should appoint a speaker to read its report. The speaker should explain exactly what led the team to its conclusion concerning the category or categories of drugs.

# Report Critique

- Inquire whether other teams that evaluated this same "role player" reached a different conclusion about the drug category or categories.
- In turn, present and critique the other teams' reports.
- If necessary, this segment can be conducted simultaneously in two separate classrooms, with half of the teams present in each classroom, to allow all reports to be presented and critiqued within the allotted time.



# ROLE PLAY SCENARIOS

SUBJECT DRUG CATEGORY

Alpha Drug-free

Bravo Cannabis

Charlie Dissociative Anesthetic (PCP)

Delta Narcotic Analgesic

Echo Narcotic Analgesic and CNS Depressant

Foxtrot Cannabis

Golf CNS Stimulant

Hotel Dissociative Anesthetic and Cannabis

India Inhalant

Juliet Alcohol (ETOH) only (BAC = 0.06)

Kilo Narcotic Analgesic and ETOH (BAC = 0.05)

Lima CNS Stimulant and ETOH (BAC = 0.03)

#### GUIDELINES FOR ROLE PLAYERS

As a "role player", you have the important task of helping students practice the administration and interpretation of the drug influence evaluations. You will also be expected to coach the students as they are practicing. To help insure that you do the best possible job, please follow these guidelines carefully.

- 1. <u>Study</u> the exemplar for your assigned role play carefully and thoroughly. Become familiar with all of the information it contains. <u>You do not have to memorize the exemplar</u>. Instead, you will carry the exemplar with you, and you will refer to it as the students administer their tests to you. But you must be familiar with the exemplar to make sure that you give the students all of the information they need to classify "your" drug category or categories.
- 2. <u>Do not</u> attempt to "act" impaired. Let the information on the exemplar speak for itself.
- 3. <u>Start</u> by informing the students of your role play "name" (Alpha, Bravo, etc.). State your actual age. Instruct students to record your actual sex and race, and the actual date and time.
- 4. <u>Inform</u> the students of the BAC for your role.
- 5. For the Preliminary Examination:
  - a. Answer each question exactly as indicated on your exemplar.
  - b. Instruct students to record your answers exactly as you give them.
  - c. Allow students to conduct the preliminary examinations of your <u>eyes</u>. <u>Coach</u> them as necessary during the preliminary eye checks to make sure they conduct the checks properly. When they have finished, tell them to record the information given on your exemplar.
  - d. Allow students to conduct the first check of your <u>pulse</u>. Coach them as necessary during to make sure that they check pulse properly. When they have finished, tell them to record the information given on your exemplar.
- 6. For the Eye Examinations:
  - a. Allow the students to conduct the full tests of Horizontal Gaze Nystagmus, Vertical Gaze Nystagmus and Lack of Convergence. <u>Coach</u> them as necessary to make sure they conduct the tests properly.

b. As they complete each test, instruct them to record the information given on your exemplar.

#### 7. For the Psychophysical Tests:

- a. <u>Do not</u> actually perform the Romberg Balance test. Instead, allow the students to give you the balance test instructions, then comment on their performance in giving the instructions. Tell them to record the Romberg Balance test information given on your exemplar.
- b. <u>Do not</u> actually perform the Walk and Turn test. Instead, place your feet in the heel-to-toe stance for the "instructions stage" and allow the students to give you the Walk and Turn instructions. When the instructions are completed, comment on the students' performance in giving the instructions. Then, tell them to record the Walk and Turn information given on your exemplar.
- c. <u>Do not</u> actually perform the One Leg Stand test. Instead, allow the students to give you the One Leg Stand instructions (for <u>one</u> leg), then comment on their performance in giving the instructions. Tell them to record the One Leg Stand information given on your exemplar.
- d. You <u>will</u> have to perform the Finger-to-Nose test, since students give instructions throughout that test. <u>Try</u> to place your finger tips on the points indicated in the diagram on your exemplar. When the test is completed, <u>show</u> the diagram to the students and instruct them to replicate it on their record form.

#### 8. For the Vital Signs Examinations:

- a. Allow the students to conduct the full checks of blood pressure, temperature and pulse. <u>Coach</u> the students as necessary to make sure they conduct the tests properly.
- b. As they complete each test, instruct them to record the information given on your exemplar.

#### 9. For the Dark Room Examinations:

- a. Allow the students to conduct the full checks of pupil size, pupil reaction to light, nasal area and oral cavity. <u>Coach</u> them as necessary to make sure they conduct the checks properly.
- b. As they complete each check, instruct them to record the information given on your exemplar.

- 10. Examinations for Muscle Tone and Injection Sites:
  - a. Allow the students to conduct these examinations, and coach them as appropriate. Allow students to conduct the third check of your <u>pulse</u>. <u>Coach</u> them as necessary to make sure that they check pulse properly. When they have finished, tell them to record the pulse measurement shown on your exemplar.
  - b. Instruct them to record the information given on your exemplar.
- 11. <u>Give</u> the students the information (if any) contained on the reverse side of your exemplar. <u>Do not</u> make any other statements.
- 12. When you finish working with one team of students, move on to the next team.

# SESSION XXX

# TRANSITION TO THE CERTIFICATION PHASE OF TRAINING

# SESSION XXX TRANSITION TO THE CERTIFICATION PHASE OF TRAINING

Upon successfully completing this session the student will be able to:

- Demonstrate their mastery of the knowledge and skills the course was intended to help develop.
- Summarize the key topics covered.
- Offer comments and suggestions for improving the course.
- Receive assignments for Field Certification Training.
- Understand the steps involved in the DRE certification process.

# **CONTENT SEGMENTS**

- A. Summary
- B. Post Test
- C. Session Wrap-Up
- D. Certification Process, Training Assignments and Schedule
- E. Closing Remarks

# **LEARNING ACTIVITIES**

- Participant-Led Presentations
- Participants' Anonymous Critique of Course
- Knowledge Examination
- Instructor-Led Presentation

#### I. TRANSITION TO THE CERTIFICATION PHASE OF TRAINING





Briefly review the objectives, content and activities of this session.

# A. Summary

# The Seven Categories of Drugs

Ask students to name the seven categories. Make sure all categories are named.

- CNS Depressants
- CNS Stimulants

- Hallucinogens
- Dissociative Anesthetics
- Narcotic Analgesics
- Inhalants
- Cannabis

#### The Drug Evaluation and Classification Procedure

Ask students to name the components of the procedure. Make sure all components are named. Ask students to discuss the kinds of evidence/ information gleaned from each component.

- Breath Alcohol Test
- Interview of Arresting Officer
- Preliminary Examination
- Examinations of Eyes
- Divided Attention Tests
- Vital Signs Examinations
- Check for Muscle Tone
- Inspection for Injection Sites
- Statements and Observations
- Opinion of the Evaluator
- Toxicological Examination

#### Major Signs and Symptoms

- Instruct students to turn to the symptomatology chart in their manuals.
- Briefly summarize and review the major signs and symptoms associated with each drug category.

Solicit students' questions concerning the major content topics of the course.

Inform the students that the final exam in a "closed book" test. Instruct them to put all books and notes away.

#### B. Post-Test

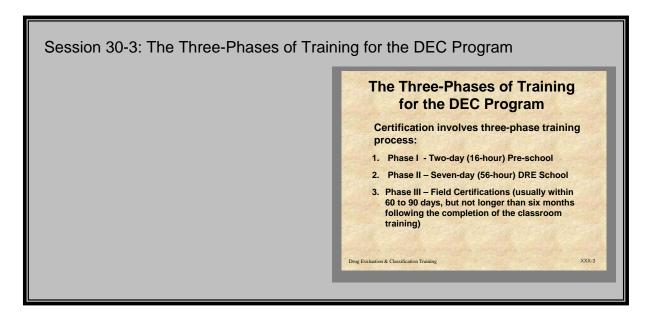
# Knowledge Examination

- Distribute post-test knowledge examinations.
- Allow students approximately 80 minutes to complete the knowledge examination.
- Collect the completed knowledge examination.
- Grade the knowledge exams

# C. Critique

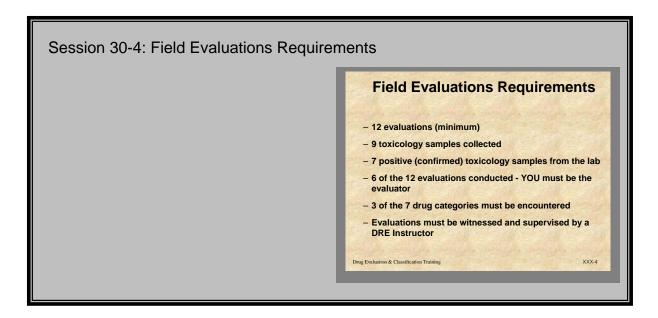
Hand-out critique forms to the students for completion.

# D. Certification Training Assignments and Schedule



Remind the students of the three phases of training needed to complete their certification process:

- Phase I Pre-School
- Phase II DRE School
- Phase III Field Certifications



Review with the students the IACP International Standards for DRE certification.

- IACP Standard 1.10 requires that the candidate DRE satisfactorily complete a minimum of twelve (12) evaluations, identifying subjects under the influence of at least three of the drug categories. All three must be supported by toxicology.
- The candidate DRE must also act as the evaluator for at least six evaluations.
- All evaluations, either administered or observed must be documented on the candidate's rolling log.
- Candidate DREs need to have toxicology samples from at least nine (9) subjects evaluated during the certification process.
- The candidate DRE cannot be certified unless the opinion concerning the drug category(s) is supported by toxicology 75 percent of the time or in at least seven (7) of the nine samples submitted for certification.
- Remind students that during certification all evaluations must be supervised by instructors to count towards minimum certification requirements.



# Field Certifications

Remind the students of what will be needed for the field certifications.

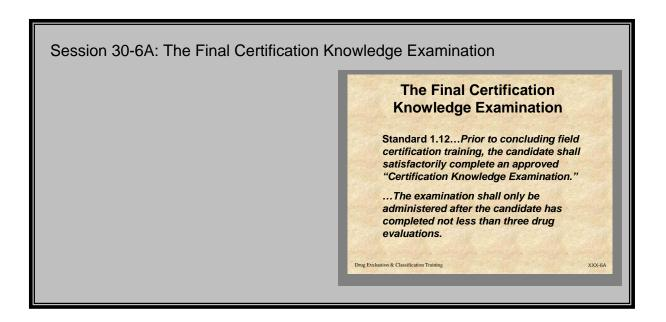
Should include the following:

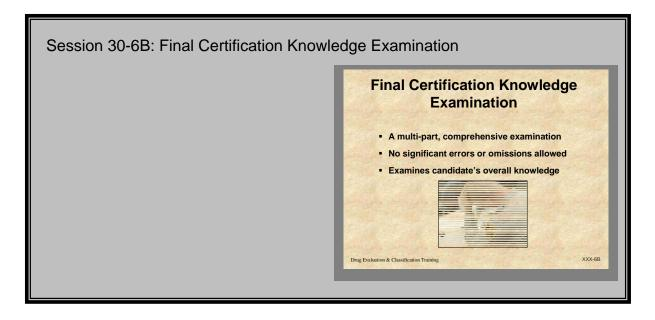
- DRE kits
- Certification Progress Log

- DRE Student Manual
- Rolling Log
- A "prepared mind"

Remind students that DRE field certifications must be completed as soon as possible following completion of the classroom training.

Remind the students that by the time they have completed field certification(s), they shall have prepared a Curriculum Vitae (C.V.).



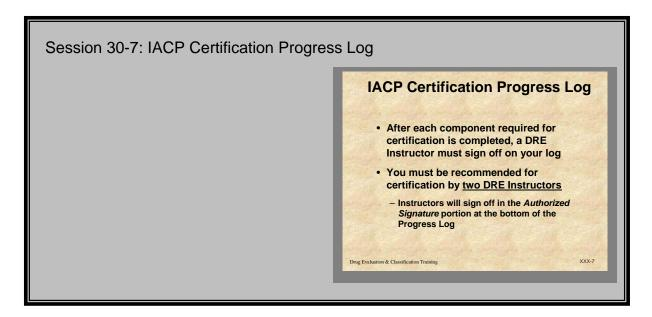


#### Final Certification Knowledge Examination

Prior to concluding the certification process, the candidate DRE must satisfactorily complete an IACP approved Final Certification Knowledge Examination.

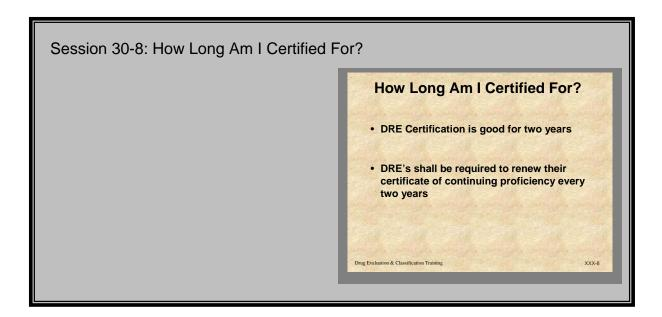
The Final Certification Knowledge Examination is a multi-part comprehensive examination where the student can not make significant errors or omissions.

Examination consists of five parts which tests the candidate DRE's knowledge of the drug symptomatology matrix, drug effects, drug combinations, and report writing skills.



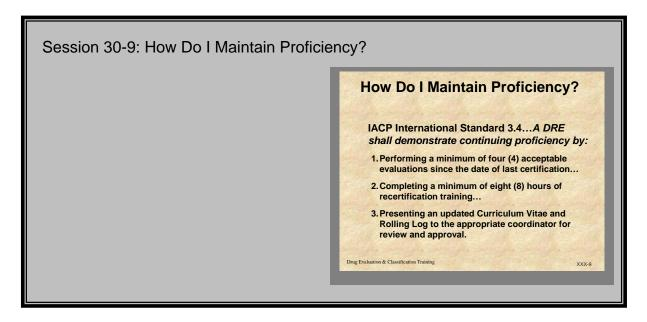
After each component required for certification is completed, a DRE Instructor must sign off on the DRE candidate's log.

The candidate DRE must be recommended for certification by two DRE instructors.



# **DRE** Certification

DRE certification is for a period of two years.



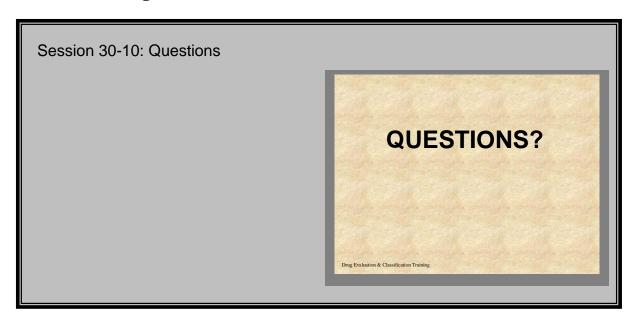
Once certified, DREs shall be required to renew their certificates of continuing proficiency every two years.

Continuing proficiency requires:

Performing a minimum of four (4) acceptable drug evaluations since the last date of certification;

- Completing a minimum of eight (8) hours of approved re-certification training; and
- Presenting an updated C.V. and Rolling Log to the appropriate coordinator for review.

# E. Closing Remarks



Solicit questions from students regarding the field certifications and certification process.



Closing remarks will be offered by appropriate representatives of the department of faculty.

#### INSTRUCTOR'S GUIDELINES FOR THE FINAL EXAMINATION

#### ADMINISTERING THE FINAL EXAMINATION

The IACP/NHTSA approved Final Examination (Form A) is administered at the completion of this training. Each student must receive one copy of the examination and an answer sheet. To guard against loss of a copy of the examination, do not simply hand over a large supply of examinations to the first row of students and ask them to "pass them back". Instead, instructors must physically hand a single copy to each individual student. EMPHASIZE THAT STUDENTS MUST WRITE NOTHING ON THE EXAMINATION ITSELF. When a student completes the test, make sure you collect their copy of the examination along with the answer sheet. Carefully inspect the copy of the examination to make sure nothing has been written on it. Destroy completely any copies that have been marked in any way.

#### GRADING THE EXAMINATION

The Final Examination contains 100 multiple choice questions. A student must correctly answer at least 80 questions to pass the examination and progress to Certification Training. A student who is totally correct on at least 80 questions passes. A student who answers 21 or more questions incorrectly fails.

#### WHAT DO WE DO WHEN A STUDENT FAILS?

The International Standards established for this program by IACP, and endorsed by NHTSA, grant every student who fails the Final Examination one additional attempt to pass. BUT PLEASE NOTE THAT SOME OF THE STATES AND LAW ENFORCEMENT AGENCIES PARTICIPATING IN THE DRUG EVALUATION AND CLASSIFICATION PROGRAM HAVE ADOPTED A MORE EXACTING STANDARD. For example, some agencies will not allow a "failed" student a second attempt unless he or she scored at least 70 on the first attempt.

All participating agencies have the right to set standards that are more stringent than those promulgated by IACP. Therefore, when a student fails the Final Examination, your first duty is to determine whether the student qualifies for a second attempt.

Assuming a "failed" student qualifies, the second attempt cannot occur sooner than two weeks following the completion of the school, and must occur not later than four weeks after the School end. In other words, there is an enforced waiting period of two weeks, to provide time for remedial study; then, there is a two week "window of opportunity". NO EXCEPTION CAN BE MADE TO THIS.

During the two week waiting period, the student is expected to study the manual and their class notes. Tutoring by certified DRE instructors is permissible and encouraged. However, if you tutor a "failed" student, be sure that you do not simply "teach the test". DO NOT GO OVER THE FINAL EXAMINATION WITH THE STUDENT. DO NOT LET HIM OR HER KNOW WHICH QUESTIONS WERE ANSWERED INCORRECTLY. <u>Do</u> use the available quizzes and other study guides to help tutor the student. These include the "Challenge Quiz" found at the end of the PRE-School Student's Manual; the Pre-test for this

School; the five quizzes that are used in this School; and, the "Self-Test for Review and Study" that is found at the end of Session XXVIII of the DRE School Student's Manual.

One thing that the "failed" student cannot do during the two-week waiting period is formally enroll in Certification Training. It is permissible for him or her to attend Certification Training events as an observer. But the "failed" student cannot administer any subject evaluations, nor can they serve as the recorder for any evaluations. And, of course, the "failed" student will receive absolutely no credit for any evaluations they observe.

The second attempt at the Final Examination must employ Form B Final Written Examination. If the student correctly answers at least 80 questions on the second attempt, they pass. If the score is 79 or lower, or if the two to four week "window" elapses and the student has not been re-tested, they irrevocably fail, and are no longer a participant in the Drug Evaluation and Classification Program. The only way that the student can be readmitted to the Program would be to enroll in another DRE School, complete it in its entirety, and pass the Final Examination.

# PROFICIENCY EXAMINATION CHECKLIST (For Use During Certification Training)

| Student's Name:                                   | Date:                                |  |  |  |  |  |  |
|---|--------------------------------------|--|--|--|--|--|--|
| Examiner:   |                                      |  |  |  |  |  |  |
| I. <u>Preliminary Examination</u>                 |                                      |  |  |  |  |  |  |
| 1. Did the student ask all preliminary examinat   | ion questions?                       |  |  |  |  |  |  |
| yes no  |                                      |  |  |  |  |  |  |
| (If No: What questions were deleted?              | (If No: What questions were deleted? |  |  |  |  |  |  |
| 0 Dild  |                                      |  |  |  |  |  |  |
| 2. Did the student properly estimate pupil size?  |                                      |  |  |  |  |  |  |
| yes no  |                                      |  |  |  |  |  |  |
| 3. Did the student properly assess the eyes' trac | king ability?                        |  |  |  |  |  |  |
| yes no  |                                      |  |  |  |  |  |  |
| 4. Did the student properly measure pulse rate?   |                                      |  |  |  |  |  |  |
| yes no  |                                      |  |  |  |  |  |  |
| II. Eye Examinations                              |                                      |  |  |  |  |  |  |
| 1. Did the student properly administer the Horiz  | zontal Gaze Nystagmus test?          |  |  |  |  |  |  |
| yes no  |                                      |  |  |  |  |  |  |
| (If No, explain deficiencies?                     |                                      |  |  |  |  |  |  |
|   |                                      |  |  |  |  |  |  |
| 2. Did the student properly administer the Verti  | cal Gaze Nystagmus test?             |  |  |  |  |  |  |
| yes no  |                                      |  |  |  |  |  |  |
| (If No, explain deficiencies?                     |                                      |  |  |  |  |  |  |
|   |                                      |  |  |  |  |  |  |

| 3.   | b. Did the student properly administer the test for Lack of Convergence? |  |  |  |
|------|--|--|--|--|
|      | yes no   |  |  |  |
|      | (If No, explain deficiencies?  |  |  |  |
|      |  |  |  |  |
| III. | Psychophysical Tests   |  |  |  |
|      | Did the student properly administer the Romberg Balance test?            |  |  |  |
| 1.   |  |  |  |  |
|      | yes no   |  |  |  |
|      | (If No, explain deficiencies?  |  |  |  |
|      |  |  |  |  |
| 2.   | Did the student properly administer the Walk and Turn test?              |  |  |  |
|      | yes no   |  |  |  |
|      | (If No, explain deficiencies?  |  |  |  |
|      |  |  |  |  |
| 3.   | Did the student properly administer the One Leg Stand test?              |  |  |  |
|      | yesno  |  |  |  |
|      | (If No, explain deficiencies?  |  |  |  |
|      | (II Ivo, explain deficielless.   |  |  |  |
| 1    | Did the student properly administer the Finger to Nose test?             |  |  |  |
| 4.   | Did the student properly administer the ringer to Nose test?             |  |  |  |
|      | yes no   |  |  |  |
|      | (If No, explain deficiencies?  |  |  |  |
|      |  |  |  |  |
| IV.  | <u>Vital Signs Examinations</u>  |  |  |  |
| 1.   | Did the student properly measure blood pressure?                         |  |  |  |
|      | yesno  |  |  |  |

|     | (If No, explain deficiencies?  |
|-----|--|
|     |  |
| 2.  | Did the student properly measure temperature?                                    |
|     | yes no   |
|     | (If No, explain deficiencies?  |
| 3.  | Did the student properly measure pulse?  |
|     | yesno  |
|     | (If No, explain deficiencies?  |
| V   | Dark Room Examinations   |
| 1.  | Did the student properly control the pen light for the two checks of pupil size? |
|     | yesno  |
|     | (If No, explain deficiencies?  |
| 2.  | Did the student accurately estimate pupil size?                                  |
|     | yesno  |
| 3.  | Did the student properly check the nasal area?                                   |
|     | yes no   |
| 4.  | Did the student properly the oral cavity?  |
|     | yes no   |
| VI. | Examinations of Muscle Tone  |
| 1.  | Did the student adequately inspect for muscle tone?                              |
|     | yesno  |

|    | (If No, explain deficiencies?  |
|----|--|
| VI | I. Examinations of Injection Sites and Third Pulse   |
| 1. | Did the student adequately inspect for injection sites?  |
|    | yes no   |
|    | (If No, explain deficiencies?  |
| 2. | Did the student properly measure pulse?  |
|    | yes no   |
|    | (If No, explain deficiencies?  |
|    | II. Evaluator's Opinion of Student's Proficiency  ffer appropriate, specific comments concerning the student's progress) |
|    |  |
|    |  |
|    |  |
|    |  |
|    |  |
|    |  |
|    |  |
|    |  |

| Course Location | Date |
|-----------------|------|

# DRE SCHOOL

# STUDENT'S CRITIQUE FORM

# 1. Rating The Various Segments Of The School

On a scale from 1 (="low") to 5 (="high"), please indicate how import each major topic or activity of this school was for you personally.

| Drugs In Society and In Vehicle Operation                       |  |
|---|--|
| Development and Effectiveness of the DEC Program                |  |
| Overview of the Drug Recognition Expert Procedures              |  |
| Physician's Desk Reference                                      |  |
| Eye Examinations: Explanation and Demonstrations by Instructors |  |
| Eye Examinations: Hands-on Practice by Students                 |  |
| Vital Signs: Explanations and Demonstrations by Instructors     |  |
| Vital Signs: Hands-on Practice by Students                      |  |
| Physiology and Drugs  |  |
| The Alcohol Workshop  |  |
| The "Practice: Test Interpretation" Sessions                    |  |
| The Sessions on the Individual Drug Categories                  |  |

| Overview of Signs and Symptoms   |
|--|
| Drug Combinations  |
| Curriculum Vitae Preparation and Maintenance   |
| Preparing the Narrative Report   |
| Case Preparation and Testimony   |
| The Mid-Course Review Session  |
| The Role Play Session (Instructors "simulating" drug impaired subjects)  |
| The Quizzes  |
| 2. Suggestions For Improving The School  |
| If you absolutely had to cut four hours out of this school, what topics or sessions would you reduce or eliminate? |
| If you could add four hours to the School, how would you recommend that the additional time be spent?              |
|  |

# 3. Specific Features Of The School

| the | following statements.                        |   |                     |  |
|-----|--|---|---------------------|--|
| 1.  | The DRE School is at least or                | ne day too long.                          |                     |  |
|     | Agree  | Disagree                                  | Not Sure            |  |
| 2.  | We spent too much time in hands-on practice. |   |                     |  |
|     | Agree  | Disagree                                  | Not Sure            |  |
| 3.  | Now that I've had the DRE S                  | School, I believe that the PRE-School rea | ally wasn't needed. |  |
|     | Agree  | Disagree                                  | Not Sure            |  |
| 4.  | Some of the instructors didn'                | t seem to be as well prepared as they sh  | ould have been.     |  |
|     | Agree  | Disagree                                  | Not Sure            |  |
| 5.  | I do not feel confident about                | my ability to estimate nystagmus onset    | angle accurately.   |  |
|     | Agree  | Disagree                                  | Not Sure            |  |
| 6.  | This School was much harde                   | r than I thought it would be.             |                     |  |
|     | Agree  | Disagree                                  | Not Sure            |  |

Please circle the appropriate word to indicate your agreement or disagreement with each of

| 7.  | We should have spent more time in hands-on practice.  |   |          |
|-----|---|---|----------|
|     | Agree   | Disagree                                    | Not Sure |
| 8.  | The instructors seemed to know their material, but some of them didn't get it acro very well. |   |          |
|     | Agree   | Disagree                                    | Not Sure |
| 9.  | We spent too much time on the   | he details of each drug category.           |          |
| 10. | Agree I am not confident that I can   | Disagree measure blood pressure accurately. | Not Sure |
|     | Agree   | Disagree                                    | Not Sure |
| 11. | I would have to say that the  | final examination was hard, but fair.       |          |
|     | Agree   | Disagree                                    | Not Sure |
| 12. | Some of the instructors "thre   | w the bull" a bit too much.                 |          |
|     | Agree   | Disagree                                    | Not Sure |

| 13. | Now that I've had the DRE School, I am more convinced than ever that the PRE-School is very important. |   |                |  |
|-----|--|---|----------------|--|
|     | Agree  | Disagree                                | Not Sure       |  |
| 14. | I am still very confused abou  | t drug combinations and their effects.  |                |  |
|     | Agree  | Disagree                                | Not Sure       |  |
| 15. | I am not confident that I can  | estimate pupil size accurately.         |                |  |
|     | Agree  | Disagree                                | Not Sure       |  |
| 16. | I would have to say that this  | School wasn't quite as hard as I though | t it would be. |  |
|     | Agree  | Disagree                                | Not Sure       |  |
| 17. | There were too many quizzes  | in this School.                         |                |  |
|     | Agree  | Disagree                                | Not Sure       |  |
| 18. | The final examination was m  | uch harder than it should have been.    |                |  |
|     | Agree  | Disagree                                | Not Sure       |  |

| 19.  | 9. We did not receive enough information about the effects, signs and symptoms of the various drug categories. |                              |                                 |
|--|--|------------------------------|---------------------------------|
|  | Agree  | Disagree                     | Not Sure                        |
| 20. I am confident that I will succeed in the Certification Stage of |  |                              | Stage of my training.           |
|  | Agree  | Disagree                     | Not Sure                        |
| 21.  | The DRE School is at least   | one day too short.           |                                 |
|  | Agree  | Disagree                     | Not Sure                        |
| 4.   | Rating of Instructors  |                              |                                 |
|  | a scale from 1 (="poor") to 5 (<br>n instructor.   | (="excellent"), please indic | eate your overall assessment of |
|  |  | Instructor Rating            |                                 |

|            |                                     | Instructo              | r Rating           |                           | _ |
|------------|-------------------------------------|------------------------|--------------------|---------------------------|---|
|            |                                     | Instructo              | r Rating           |                           |   |
|            |                                     | Instructo              | r Rating           |                           |   |
|            |                                     | Instructo              | r Rating           |                           |   |
|            |                                     | Instructo              | r Rating           |                           |   |
|            |                                     | Instructo              | r Rating           |                           |   |
|            |                                     | Instructo              | r Rating           |                           |   |
|            |                                     | Instructo              | r Rating           |                           |   |
| 5. Overa   | all Rating Of T                     | he School              |                    |                           |   |
|            | from 1 (="poor")<br>of this School: | to 5 (="excellent"), j | please indicate yo | our overall assessment of |   |
| 1          | 2                                   | 3                      | 4                  | 5                         |   |
| Please off | er any final co                     | mments or sugges       | stions that you    | feel are appropriate.     | - |
|            |                                     |                        |                    |                           |   |

# DRUG EVALUATION AND CLASSIFICATION PROGRAM

# **LOG OF DRUG INFLUENCE EVALUATIONS**

| Drug Recognition Expert   |                   |                   |      |                   | Page:                  |  |  |
|---------------------------|-------------------|-------------------|------|-------------------|------------------------|--|--|
| IACP Certification Number |                   |                   |      |                   |                        |  |  |
| CONTROL<br>NUMBER         | SUSPECT'S<br>NAME | BOOKING<br>NUMBER | DATE | OPINION<br>OF DRE | TOXICOLOGIC<br>RESULTS |  |  |
|                           |                   |                   |      |                   |                        |  |  |
|                           |                   |                   |      |                   |                        |  |  |
|                           |                   |                   |      |                   |                        |  |  |
|                           |                   |                   |      |                   |                        |  |  |
|                           |                   |                   |      |                   |                        |  |  |
|                           |                   |                   |      |                   |                        |  |  |
|                           |                   |                   |      |                   |                        |  |  |